Resource Management for OFDMA based Next Generation 802.11ax WLANs

Mehmet Karaca, Saeed Bastani, Basuki Endah Priyanto, Mohammadhassan Safavi and Björn Landfeldt

Abstract—Recently, IEEE 802.11ax Task Group has adapted OFDMA as a new technique for enabling multi-user transmission. It has been also decided that the scheduling duration should be same for all the users in a multi-user OFDMA so that the transmission of the users should end at the same time. In order to realize that condition, the users with insufficient data should transmit null data (i.e. padding) to fill the duration. While this scheme offers strong features such as resilience to Overlapping Basic Service Set (OBSS) interference and ease of synchronization, it also poses major side issues of degraded throughput performance and waste of devices' energy. In this work, for OFDMA based 802.11 WLANs we first propose practical algorithm in which the scheduling duration is fixed and does not change from time to time. In the second algorithm the scheduling duration is dynamically determined in a resource allocation framework by taking into account the padding overhead, airtime fairness and energy consumption of the users. We analytically investigate our resource allocation problems through Lyapunov optimization techniques and show that our algorithms are arbitrarily close to the optimal performance at the price of reduced convergence rate. We also calculate the overhead of our algorithms in a realistic set-up and propose solutions for the implementation issues.

I. INTRODUCTION

The increasing demand for high throughput wireless access is driven by the proliferation of mobile devices, an increasing demand for data-hungry services, and the growing trend of dense network scenarios. This has led to an unprecedented growth in the wireless local area network (WLAN) market, which has spurred a new wave of standardization activities, leading to the recently developed multi-gigabit IEEE 802.11ac [1] followed by IEEE 802.11ax ((High Efficiency WLAN (HEW)) [2] (see TGax Specification Framework) effort, with an ambitious target of achieving at least a four times increase of medium access control (MAC) throughput per station compared to 802.11ac. This target will be far-reached unless radical improvements are made in both physical layer as well as medium access control functionality. The mature experience of using 802.11 based WLANs indicates that a simple CSMA/CA mechanism is inefficient especially when the network density or the traffic volume increase [3], despite the fact that both cases will be inevitable properties of future WLAN deployment scenarios.

Orthogonal frequency division multiple access (OFDMA), as a multi-user (MU) transmission technique, has been approved as new technique for 802.11ax to improve the performance of dense 802.11 networks by offering multi-user diversity and a high spectral efficiency, thus providing substantially enhanced throughput and paving the way for the realization of multi-gigabit WLANs [2]. However, attaining the full advantages of OFDMA, especially in dense network scenarios requires that certain features are taken into consideration including low synchronization complexity and high resilience to interference from OBSS. These features are indeed addressed in the recent specification of IEEE 802.11ax standard [4] by proposing that a scheduling duration (e.g., Physical Layer Convergence Protocol (PLCP) Protocol Data Unit (PPDU) or Transmit Opportunity (TXOP) duration) should be announced to the users so that each user in a MU-OFDMA should end their transmission at the same time. However, the determination of scheduling duration has not been specified yet. Also, when the users do not have sufficient data to transmit 802.11ax mandates that the scheduled users to transmit null bits (i.e. padding) to fill this duration, which degrades throughput performance and waste of devices' energy caused by the padding bit transmissions. We note that padding overhead also occurs in other MU transmission techniques such as MU-MIMO in 802.11ac [5], where MAC padding bits should be introduced as well.

In this paper, we first propose two algorithms: in the first algorithm, the scheduling duration is fixed at every transmission time. On the other hand, in the second algorithm we allow that the scheduling duration can change over time depending on queue sizes and channel condition of users. Then, we develop resource allocation policies for the second algorithm in which we optimally determine the scheduling duration for the minimization of the padding overhead by taking into account airtime fairness and energy consumption of users. We also calculate how much overhead these policies will have in practice, and point out their implementation issues.

II. RELATED WORK

OFDMA has already been used in recent technologies including LTE [6]. However, its applications to 802.11-based WLANs is currently under investigation. In a majority of studies, including [7]–[11], enhancing the throughput has been the main focus. [7] proposed a hybrid CSMA/CA and OFDMA MAC protocol operating in separate phases of transmission

This work was sponsored by the European Celtic-Plus project CONVINCE and the EC FP7 Marie Curie IAPP Project 324515, "MeshWise"

Mehmet Karaca, Saeed Bastani, Mohammadhassan Safavi and Björn Landfeldt are with the Department of Electrical and Information Technologies, Lund University, Lund, Sweden. Email: {mehmet.karaca,saeed.bastani,mohammadhassan.safavi}@eit.lth.se, {bjorn.landfeldt}@eit.lth.se.

Basuki E. Priyanto is with Sony Mobile Communication AB, Lund, Sweden. Email: basuki.priyanto@sonymobile.com.

request and data transmission. In the request phase, the CSMA/CA mechanism is used, with the nodes contending in separate sub-channels allocated by the access point (AP). In a second phase, the AP schedules the winning stations in the time domain, and sends a scheduling frame to the nodes. Thus, OFDMA is only used during the transmission request phase. In contrast, in this paper we exploit OFDMA for data transmission to achieve transmission diversity. Kwon et al. [8] proposed another hybrid OFDMA and CSMA/CA MAC protocol which differs from [7] in two ways: first, it exploits OFDMA for resource allocation in the transmission phase. Second, no dedicated sub-channels are used in the contention phase. Wang et al. [9] proposed to trigger multiple contention threads in each node. In this approach, a node can simultaneously contend for all sub-channels and use as many sub-channels as it seizes. Both uplink and downlink traffic where addressed in [9] compared to [7], [8] where only uplink traffic was addressed. In another work, Jung et. al. [10] proposed GC-OFDMA, a group based hybrid OFDMA and CSMA/CA MAC protocol. Like [7], GC-OFDMA allows STAs to use CSMA/CA to contend on separate sub-channels. However, it differs from [7] in that the STAs are organized in different groups, and only STAs in the same group contend for transmission request, though on different sub-channels. Second, GC-OFDMA applies multiuser resource allocation in the data transmission phase.

In contrast with the new OFDMA scheme proposed by IEEE 802.11ax Task Group [2], the aforementioned research studies do not take into account the padding overhead whose effect can be significant without any good resource allocation. Moreover, to the best of our knowledge the literature is largely silent on the analysis of the effect of this overhead. In this paper, unlike previous studies, our work addresses new problems arising from padding overhead in MU transmission by particularly focusing on the new OFDMA implementation in IEEE 802.11ax.

III. SYSTEM MODEL AND RESEARCH PROBLEM

We consider a fully-connected WLAN topology where in total there are N users with uplink¹ data. We assume random channel gains between the AP and the STAs that are independent across time and STAs. In practice, there is only a discrete finite set of M Modulation and coding Schemes (MCS) available, only a fixed set of data rates $\mathcal{R} = \{r_1, r_2, \ldots, r_M\}$ can be supported.

In our model, we adopt OFDMA for uplink transmission in which the simultaneous transmission of multiple users with lower data rates is possible by dividing the available bandwidth into many sub-bandwidth (i.e., sub-channels). We assume that K users can be scheduled due to the total bandwidth limitation, and $K \leq N$. As an example, if the AP sets the channel bandwidth to 20 MHz for the current transmission, and the bandwidth of each sub-channel is 5 MHz then at most 4 users can be scheduled at that transmission time (i.e., K = 4).

We consider a group based transmission where there are Lgroups with K users² and each user is assigned to one of these groups. By taking into account the practical limitation, which we will explain later, we consider round-robin type scheduling algorithm that is simple to implement, and distributes the total resources evenly among the groups. In round-robin scheduling a group is scheduled at each scheduling time (e.g., every 10 ms) in a cycle order for uplink transmission. Then the users in the scheduled group transmit their data to the AP. We use the indicator variable $I^{g}(t)$, and $I^{g}(t) = 1$ if group q is scheduled for transmission in slot t, and $I^{g}(t) = 0$ otherwise, and $q \in$ $\{1, 2, \dots, G\}$. Each user maintains a separate queue. Packets arrive according a stationary arrival process that is independent across users and time slots. Let $A_k^g(t)$ be the amount of data arriving into the queue of user k in group g at time slot t, where $k \in \{1, 2, \dots, K\}$ and $g \in \{1, 2, \dots, G\}$. Let $Q_k^g(t)$ and $R_k^g(t) \in \mathcal{R}$ denote the queue length and transmission rate of user k in group q at time t, respectively. The queue length dynamics for user $k \in \{1, 2, \dots, K\}$ in group $g \in$ $\{1, 2, \cdots, G\}$ are given as

$$Q_k^g(t+1) = [Q_k^g(t) - R_k^g(t)T_s(t)I^g(t)]^+ + A_k^g(t), \quad (1)$$

where $[y]^+ = \max(y, 0)$, $T_s(t)$ is the length of the *scheduling duration* at time t. In other words, the transmission of any user cannot take longer than $T_s(t)$ seconds. For analytical simplicity, we assume that a user only transmits data information, and the MAC and PHY layers overhead are neglected. However we take into account these overhead in Sec IV-C. Let $T_k^g(t)$ be the time that is required for the user k to transmit all its data (i.e., $Q_k^g(t)$) to the AP at transmission time t. Then, we have,

$$T_{k}^{g}(t) = \frac{Q_{k}^{g}(t)}{R_{k}^{g}(t)}.$$
(2)

We note that our analysis and algorithms are group based, and since each group is independent of other groups, and we omit the group index g in the rest of the paper.

Fig. 1 depicts a reference model of OFDMA uplink (UL) scenario for an arbitrary group with K scheduled users at a time, which is similar to the one proposed in 802.11 ax WG [12]. We call this method as **Fixed PPDU (F-PPDU)** algorithm, where a Trigger Frame (TF) which indicates the group ID (or users IDs) that will be scheduled at that time, and also indicates the sub-channels that are assigned to each user in the group is sent by the AP. TF also announces the scheduling duration T_s which is fixed for each group at every scheduling time. Then, the user in the scheduled group transmit their uplink data to the AP. Note that T_s can be too long for some users with short transmission rate. Also, it may not be sufficient for the users with high arrival rate and/or bad channel conditions.

¹ Although the problem that we consider and the proposed algorithms are applicable to both downlink and uplink scenarios, we consider only uplink scheduling since it is more challenging than the downlink scheduling due to the necessity of the AP acquiring queue size information from the STAs.

²With this method, some users may not be assigned to any group since K must be integer value. To be fair, those users can be replaced with the users which are already assigned to a group in an ordered manner.

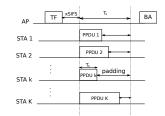


Fig. 1: UL OFDMA with fixed scheduling duration, T_s

As an example, for 802.11ac, the maximum transmission time is set to 5.484 ms regardless of MCS level [1].

The main problem with the reference model is that fixing scheduling duration for each group and at every time can cause significant channel under utilization (e.g., queue sizes of users are small) or communication interruption (e.g., delay due to the insufficient amount of time to send necessary amount of data). Moreover, the users with the transmission duration that is less than T_s must send padding bits until the end of the scheduling time. Basically there are two main reasons behind transmitting padding bits [12], [4]: first, users can be able to complete their transmission at the same time and, any synchronization issues can be easily mitigated, and sending Block acknowledgment (BA) can be implemented in practice. Second, if a user completes its transmission before the scheduling duration expires, and becomes silent (i.e., go to sleep mode) any other users from other WLANs (i.e., Overlapping Base Station Subsystem (OBSS) can sense the channel idle, and start their transmission which can collide with the ACK (acknowledgment) packet transmission of the user. Due to these two important problems, it is mandatory to transmit padding bits in OFDMA transmission for 802.11ax [4]. In practice, the padding bits are is a sequence of 0 bits, and do not contain any information. Therefore, sending these bits wastes capacity and causes STAs to expend valuable energy. It is also possible to use sub-channels with different number of sub-carriers instead of using a fixed number to align with the scheduling time. However, this method causes a user to achieve lower throughput, and also since only limited number of subchannel width is available, there is always a certain amount of padding overhead in practice [4]. Even so, the optimization of the scheduling duration with different size of sub-channels may be of independent interest.

We note that in F-PPDU algorithm, the AP is not aware of the queue sizes, and channel conditions of the uplink users. Hence, the performance of F-PPDU can be very poor in practice due to the fixed T_s and padding overhead. Next, we propose a new protocol to acquire these information, and to optimize the scheduling duration dynamically by taking into account user's requirements and energy consumption.

IV. MU-UL OFDMA WITH BUFFER STATUS

In order to optimize the scheduling duration, the AP has to acquire the queue backlog information from the scheduled users at each time t. To enable that we modify F-PPDU algorithm, and present a new protocol namely **Dynamic**-

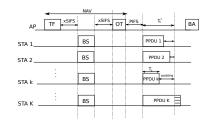


Fig. 2: UL OFDMA with optimized scheduling duration

PPDU (D-PPDU) as follow: the AP first sends a TF which now only indicates the ID of the group (i.e, the IDs of the scheduled users), and the dedicated sub-channel to each scheduled user. After receiving the TF, each user sends its buffer status (BS) information within the BS frame (i.e., $Q_k(t)$) by using its dedicated sub-channel. Also, the AP uses the BS frame to estimate the uplink transmission rate of user k (i.e., $R_k(t)$). Finally, the AP has both queue size and channel state information of each scheduled user at that time, and can determine the optimal scheduling duration denoted by $T_{\rm s}^{*}(t)$. After optimizing the scheduling duration, the AP sends the optimal scheduling duration within Optimal scheduling Time (OT) frame. Then, each user determines how much data it should transmit, and adjusts its transmission duration which must be shorter or equal than $T_s^*(t)$. Clearly, this new protocol introduces a certain level of overhead due to the frame exchanges, which we quantify at the end of this section. Next, we calculate the optimal scheduling duration that maximizes the total throughput for a given arbitrary group at a scheduling time t. For a given $T_s(t)$, some users can transmit only a portion of its buffer due to large queue sizes and/or low transmission rate whereas some user can transmit all the data in their buffer. Let $q_k(t)$ be the amount of data in bits that is transmitted by user k, which depends on $T_s(t)$, the current buffer size and transmission rate. Then, the total throughput is determined as follows:

$$D_{tot}(t) = \frac{q_1(t) + q_2(t) + \dots, q_K(t)}{T_s(t)} = \sum_{k=1}^{K} \frac{q_k(t)}{T_s(t)}$$
(3)

Let $T_{min}(t) = \min_k T_k(t)$ and $T_{max}(t) = \max_k T_k(t)$, where $T_k(t)$ is given in (2). By assuming that $T_{min}(t) \leq T_s(t) \leq T_{max}(t)$ for all t, then the following Lemma determines the optimal scheduling duration (e.g. PPDU duration) denoted as $T_s^*(t)$ that maximizes the total throughput at time t.

Lemma 1. For given $Q_k(t)$ and $R_k(t)$ for each user $k \in \{1, 2, \dots, K\}$ at time t, the optimal $T_s^*(t)$ that maximizes $D_{tot}(t)$ is equal to $T_{min}(t)$. i.e., $T_s^*(t) = T_{min}(t)$.

Proof: First we determine the throughput of a scheduled user k denoted by $D_k(t)$ for a given $T_s(t)$. If $T_s(t) > T_k(t)$, then all the data in the buffer of user k is transmitted (i.e., $q_k(t) = Q_k(t)$), and $D_k(t) = \frac{Q_k(t)}{T_s(t)}$. If $T_s(t) < T_k(t)$, then only $q_k(t) = Q_k \frac{T_s(t)}{T_k(t)}$ amount of bits³ can be transmitted

³ In practice only discrete number of bits can be transmitted, however, for simplicity we neglect this fact.

within $T_s(t)$ seconds, hence, by using (2) $D_k(t)$ is equal to the transmission rate, i.e., $D_k(t) = R_k(t)$. If $T_s(t) = T_k(t)$ user k can discharges its queue, and $D_k(t) = R_k(t)$.

First, let us assume that $T_s(t) = T_{max}(t)$, then all the scheduled users would be able to empty their queues. Thus, the overall throughput is given by,

$$D_{tot}^{1}(t) = \frac{Q_{1}(t) + Q_{2}(t) + \dots, Q_{K}(t)}{T_{max}(t)} = \sum_{k=1}^{K} \frac{Q_{k}(t)}{T_{max}(t)}$$

Now, let us assume that $T_s(t) = T_{min}(t)$, then a scheduled user k can transmit only $Q_k(t) \frac{T_{min}(t)}{T_k(t)}$ amount of bits, and the throughput of that user will be equal to $Q_k(t) \frac{T_{min}(t)}{T_k(t)T_{min}(t)} = \frac{Q_k(t)}{T_k(t)}$. In this case, the total throughput becomes

$$D_{tot}^{2}(t) = \frac{Q_{1}(t)}{T_{1}(t)} + \frac{Q_{2}(t)}{T_{2}(t)} + \dots, + \frac{Q_{K}(t)}{T_{K}(t)} = \sum_{k=1}^{K} \frac{Q_{k}(t)}{T_{k}(t)}$$

Clearly, $D_{tot}^2(t) > D_{tot}^1(t)$. Finally, let us assume $T_{min}(t) < T_s(t) < T_{max}(t)$. In this case, some of the scheduled users can empty their queues, some of them can only transmit a portion of the data in their queues. Without loss of generality, let $J_1 = \{Q_{a_1}(t), Q_{a_2}(t), \dots, Q_{a_A}(t)\}$ be the group of users which can discharge their queues, and let $J_2 = \{Q_{b_1}(t), Q_{b_2}(t), \dots, Q_{b_B}(t)\}$ be the group of users which can-not empty their queues. Then, the total throughput of group J_1 and group J_2 are given by $D_{J_1}(t) = \frac{Q_{a_1}(t) + Q_{a_2}(t) + \dots + Q_{a_A}(t)}{T_s(t)}$, and $D_{J_2}(t) = \frac{Q_{b_1}(t)}{T_{b_1}(t)} + \frac{Q_{b_2}(t)}{T_{b_2}(t)} + \dots + \frac{Q_{b_B}(t)}{T_{b_B}(t)}$, respectively. The overall throughput is equal to $D_{tot}^3(t) = D_{J_1}(t) + D_{J_2}(t)$. Clearly, $D_{tot}^2(t) > D_{tot}^3(t) > D_{tot}^1(t)$. Hence, the maximum overall throughput is achieved when $T_s^*(t) = T_{min}(t)$. This completes the proof.

A. Minimizing Padding Overhead

We note that if the AP sets $T_s^*(t) = T_{min}(t)$ at every time, only the users with low queue size and/or good channel conditions can empty their queue whereas the other users have to send their remaining data in the next scheduling time. This setting has two drawbacks: it causes unfairness in using airtime and some users experience longer delay. These drawbacks can be eliminated by setting $T_s(t)$ to large values for instance $T_s^*(t) = T_{max}(t)$. However, at this time we sacrifice the throughput since more padding overhead must be transmitted. Here, we are interested in the problem of minimizing the padding overhead while resolving the fairness and delay issues.

Let $H_k(t)$ be the padding overhead of user k in an arbitrary group at time t:

$$H_k(t) = \begin{cases} T_s(t) - T_k(t) & \text{; if } T_s(t) > T_k(t) \\ 0 & \text{; otherwise} \end{cases}$$
(4)

Let $H_{tot}(t)$ be the total padding overhead which is given as $H_{tot}(t) = \sum_{k=1}^{K} H_k(t)$. To overcome the fairness issue we first define our fairness parameter which measures the proportion of the time at which user k can empty its buffer (i.e., all data in the buffer is transmitted) as follows:

$$F_k(t) = \begin{cases} 1 & \text{; if } T_s(t) \ge T_k(t) \\ 0 & \text{; otherwise} \end{cases}$$
(5)

In other words, if $T_s(t) \ge T_k(t)$ then user k is able to transmit all its data at time t. If $T_s(t) < T_k(t)$, then user k cannot empty its buffer at that time. We define the time average total expected padding overhead for a given group as follows.

$$\bar{H}_{tot} = \limsup_{t \to \infty} \frac{1}{t} \sum_{\tau=0}^{t-1} \mathbb{E}[H_{tot}(\tau)], \tag{6}$$

where the expectation is taken over the random transmission rates (random arrival and channel conditions). Then we consider the following optimization problem which aims to minimize the total expected padding overhead while satisfying the minimum performance constraint in terms of the defined fairness denoted as C_k for each user k:

$$\min_{T_s(t)} \bar{H}_{tot}$$
s.t. $\mathbb{E}[F_k(t)] \ge C_k, \quad k \in \{1, 2, \dots, K\}$
(7)

where $0 < C_k \le 1$, and the long-run fraction of time that users complete transmitting all data should be at least C_k . As an example if $C_k = 0.6$ for user k, it means that 60% percent of the scheduled times, user k requires to be able to empty its buffer. It is worth noting that the scheduling duration is optimized for a given number of users due to the round-robin policy. One can also optimize the users to be scheduled. However, it requires the global queue size information from all users in the network, which may not be unaffordable in practice. Due to this reason and its simplicity we employ round-robin policy where only queue size information of a group is needed. We next present our solution to the optimization problem defined in (7). We recall that the dynamics in each groups evolve independently from other groups. Then, the optimal strategy to solve problem (7) is the same for each group.

Since the problem in (7) is a stochastic optimization problem with the expected objective and constraints one can use the techniques in [13]. In this work, we solve problem (7) using the stochastic network optimization tool of [14] which can provide more simplistic solutions [15]. First, for each of the constraints in (7), we construct a virtual queue such that the queue dynamics for user k in the group is given by

$$X_k(t+1) = [X_k(t) - F_k(t)]^+ + C_k,$$
(8)

 $k \in \{1, 2, \ldots, K\}$, where $[x]^+ \triangleq \max\{x, 0\}$. Note that stabilizing the queues in (8) is equivalent to satisfying the constraints in (7) since a queue is stable if the arrival rate is less than the service rate. Let $\mathbf{X}(t) = (X_1(t)X_2(t)\cdots X_K(t))$ be the vector of virtual queues of K users. In practice, it is upper-bounded by a constant value (i.e., $T_s(t) \leq T_s^{max}$ for all t, and the maximum PPDU duration is set to 5.484 ms with 802.11ac). Hence, $H_{tot}(t)$ is bounded such that $H_{tot}(t) \leq H_{max}$ for all $g \in \{1, 2, \ldots, G\}$. We define the following quadratic Lyapunov function and conditional Lyapunov drift:

$$L(\mathbf{X}(t)) \triangleq \frac{1}{2} \sum_{k=1}^{K} X_k^2(t), \tag{9}$$

$$\Delta(\mathbf{X}(t)) \triangleq \mathbb{E}\left[L(\mathbf{X}(t+1)) - L(\mathbf{X}(t))|\mathbf{X}(t)\right].$$
(10)

The following Lemma is useful in establishing the optimality of our algorithm.

Lemma 2. For every time slot t and any policy that determines $T_s(t)$, the following bound holds:

$$\Delta(\mathbf{X}(t)) + V\mathbb{E}[H_{tot}(t)|\mathbf{X}(t)] \leq B_1 + \sum_{k=1}^{K} X_k(t)C_k$$
$$+ \sum_{k=1}^{K} \mathbb{E}[H_k(t)V - X_k(t)F_k(t)|\mathbf{X}(t)]$$
(11)

where $B_1 = \frac{1}{2} \left(\sum_{k=1}^{K} C_k^2 + K \right)$ and V is a system parameter that characterizes a tradeoff between performance optimization and delay in the virtual queues.

Proof: We can write the following inequality by using the fact $([a]^+)^2 \leq (a)^2$, $\forall a$:

$$X_k^2(t+1) \le X_k^2(t) + C_k^2 + (1)^2 - 2X_k(t)[F_k(t) - C_k]$$

for $k \in \{1, 2, ..., k\}$. Therefore, the Lyapunov drift in (10) can be upper bounded as

$$\Delta_1(\mathbf{X}(t)) \le B_1 - \sum_{k=1}^K \mathbb{E}[X_k(t)(F_k(t) - C_k) | \mathbf{X}(t)] \quad (12)$$

where $B_1 = \frac{1}{2} \left(\sum_{k=1}^{K} C_k^2 + K \right)$. In addition, we define a cost function $\mathbb{E}[H_{tot}(t)|\mathbf{X}(t)]$ as the expected total padding overhead during time slot t. After adding the cost function multiplied by V to both sides of (12), and expanding and rearranging the terms follows (11).

Now, we present our D-PPDU algorithm which optimally solves the problem in (7).

D-PPDU Algorithm: At time slot t suppose that group g is scheduled according to the round-robin policy. Then, observe the virtual queue backlog $X_k(t)$ for each user k in the group and the transmission duration $T_k(t)$, and determine $T_s^*(t)$ solving the following minimization problem:

$$T_{s}^{*}(t) = (13)$$

$$\underset{T_{min}(t) \leq T_{s}(t) \leq T_{max}(t)}{\operatorname{argmin}} \left\{ \sum_{k=1}^{K} H_{k}(t) - \frac{X_{k}(t)}{V} F_{k}(t) \right\}.$$

Then, update the virtual queues according to the queue dynamics in (8).

It is worth noting that parameter V specifies a tradeoff between optimality and the average length of the virtual queues. Thus, for large virtual queues, the system experiences larger transient times to achieve the optimal performance and hence needs more time to adapt to possible changes in channel and arrival statistics [14], [15]. The structure of D-PPDU algorithm in (13) suggests that if $T_s^*(t)$ is unfavorable for a user k, then, consequently, the virtual queue size of that user will increase. In this case, at the next scheduling time the resulting optimal $T_s^*(t)$ will be larger to satisfy that user according to the policy in (13).

It is important to note that depending on the distribution of transmission duration it may not be always possible to satisfy the set of the constraints of the users. Clearly the feasibility depends on T_s^{max} . We here assume that $C_k, k \in \{1, 2, ..., K\}$ are feasible, and let the feasibility region of problem (7) be Λ and let $\epsilon \triangleq (\epsilon \ \epsilon \cdots \ \epsilon)$. Note that If the vector $\mathbf{C} = (C_1 \ C_2 \cdots C_K)$ is feasible (i.e., $\mathbf{C} \in \Lambda$), then there exists $\epsilon > 0$ such that $(\mathbf{C}+\epsilon) \in \Lambda$.

Next, we give our performance bound of D-PPDU algorithm.

Theorem 1. Let H_{tot}^* be the minimum padding overhead for problem (7). If **C** is strictly interior to Λ , then D-PPDU satisfies the following bound:

$$\Delta(t) + V\mathbb{E}[H_{tot}|\mathbf{X}(t)] \le B_1 - \epsilon \sum_{i=1}^N X_k(t) + VH_{tot}^*, \quad (14)$$

where $\mathbf{C} + \boldsymbol{\epsilon} \in \Lambda$. Then, applying the theorem in [14], the system is stable and the time average backlog satisfies:

$$\limsup_{T \to \infty} \frac{1}{T} \sum_{t=0}^{T-1} \sum_{k=1}^{K} \mathbb{E}[X_k(t)] \le \frac{B_1 + VH_{tot}^*}{\epsilon}$$
(15)

and

$$\limsup_{T \to \infty} \frac{1}{T} \sum_{t=0}^{T-1} \mathbb{E}[H_{tot}] \le H_{tot}^* + \frac{B_1}{V}$$
(16)

Proof: The proof is similar to the proof of Theorem in [14]. The proof involves showing that there exits a randomized algorithm that achieves the minimum padding overhead for a given ϵ , and satisfies the constraint without taking into account the virtual queue sizes. Next, since D-PPDU minimizes the right-hand side of the bound (11) all the time, then the proof shows that D-PPDU satisfies (14). Then by following the similar techniques to those in [14], the bounds (15) and (16) are found.

B. Energy Consideration

Energy consumption of wireless devices is an essential problem especially for uplink users with limited energy resources. However, at the same time uplink users aim to transmit as much data as possible to empty its buffer since usually the uplink traffic is low, and buffering data in the next transmission time can lead large delay. For this purpose, our objective is to investigate the policies that can capture a good tradeoff between the energy consumption for transmitting padding bits and the average number of time at which a user can discharger its buffer to avoid large delay. Our objective is to find an optimal policy that can determine scheduling duration dynamically by taking account this tradeoff. For given $T_s(t)$ we define the energy consumption of user k caused by transmitting both data and padding bits is equal to $E_k(t) = T_s(t) \times P$. Since $T_s(t)$ and P are upper bounded, $E_k(t) \leq E_{max}$ for each user at every scheduling time. By using the definition of $F_k(t)$ in (5), we define $S_{tot}(t)$ as $S_{tot}(t) = \sum_{k=1}^{K} F_k(t)$ and $S_{tot}(t) \leq K$. The time average expected $S_{tot}(t)$ is given as:

$$\bar{S}_{tot} = \liminf_{t \to \infty} \frac{1}{t} \sum_{\tau=0}^{t-1} \mathbb{E}[S_{tot}(\tau)], \qquad (17)$$

where the expectation is taken over the random transmission rates (random arrival and channel conditions). Then, we consider the following optimization problem:

$$\max_{T_s(t)} \quad \bar{S}_{tot}$$

s.t. $\mathbb{E}[E_k(t)] \le E_k^{tot}, \quad k \in \{1, 2, \dots, K\}$ (18)

where E_k^{tot} is the average energy consumption that a user k can spend during the overall transmission including the transmission of padding bits, and $E_{max}^{tot} = \max_k E_k^{tot}$. We construct a virtual queue such that the queue dynamics for user k in an arbitrary group is given by,

$$Y_k(t+1) = [Y_k(t) - E_k^{tot}]^+ + E_k(t),$$
(19)

where $k \in \{1, 2, ..., K\}$, and let $\mathbf{Y}(t) = (Y_1(t)Y_2(t)\cdots Y_K(t))$ be the vector of virtual queues. By following the same approach that we use for the derivation of D-PPDU the algorithm, we next give our Energy Aware D-PPDU (EAD-PPDU) algorithm.

EAD-PPDU Algorithm: At time slot t suppose that group g is scheduled according to the round-robin policy. Then, observe the virtual queue backlog $Y_k(t)$ for each user k in the group and the transmission duration $T_k(t)$, and choose $T_s^*(t)$ solving the following maximization problem:

$$T_{s}^{*}(t) = \operatorname*{argmax}_{T_{s}(t)} \left\{ \sum_{k=1}^{K} F_{k}(t) - \frac{Y_{k}(t)}{V} E_{k}(t) \right\}.$$
 (20)

We note that for problem (18) $T_s(t)$ can be less than $T_{min}(t)$ due to the total energy constraint. Next, we give our performance bound of EAD-PPDU algorithm.

Theorem 2. Let S_{tot}^* be the optimal solution for problem (18). Then EAD-PPDU satisfies the following bound:

$$\Delta(t) - V\mathbb{E}[S_{tot}(t)|\mathbf{Y}(t)] \le B_2 - \epsilon \sum_{k=1}^{K} Y_k(t) - VS_{tot}^*,$$
(21)

Then, applying the theorem in [14], the system is stable and the time average backlog satisfies:

$$\limsup_{T \to \infty} \frac{1}{T} \sum_{t=0}^{T-1} \sum_{k=1}^{K} \mathbb{E} \left[Y_k(t) \right] \le \frac{B_2 + VK}{\epsilon}$$
(22)

and

$$\liminf_{T \to \infty} \frac{1}{T} \sum_{t=0}^{T-1} \mathbb{E}[S_{tot}(t)] \ge S_{tot}^* - \frac{B_2}{V}$$
(23)

where $B_2 = \frac{1}{2} \left(K((E_{max})^2 + (E_{max}^{tot})^2) \text{ and } \epsilon \text{ can be defined} \right)$

as in [14].

Proof: The proof is similar to the proof of Theorem 1, and omitted for brevity.

Clearly, the expected $S_{tot}(t)$ can be pushed arbitrarily close to the optimum by choosing V sufficiently large. However, this leads to increasing bound on the average virtual queue size and the convergence time of the algorithm [15].

C. Overhead and Implementation Issues

The D-PPDU and EAD-PPDU algorithms described in previous sections have some implementation issues and overhead which we explain here.

In practice, the 802.11 devices use virtual carrier sensing mechanism which is called Network Allocation Vector (NAV) for collision avoidance. The NAV indicates how long the channel will be busy so that the receiving stations remains silent until the current transmission ends. The NAV is sent within 802.11 MAC layer frame headers. Since TF is also a MAC frame it should indicate the NAV as well. However, since the channel occupancy time (i.e., $T_s(t)$) can only be determined after receiving buffer state information it is not possible for the AP to indicate the duration of the whole transmission including the transmission duration of BS, OT frames, and the PPDU duration within the TF. In order to solve this problem, we propose that the TF indicates the NAV only until the end of the transmission of OT frame (see Fig.2). After the NAV expires the other user in the network can try to access to the channel which may collide with the transmission of OT frame. In order to eliminate this issue, we must guarantee that the OT frame is transmitted first. Note that other users which wait until the NAV expires have to wait DIFS (Distributed Coordination Function Inter Frame Space) then select a backoff timer. By using this fact, we propose a similar procedure to the Hybrid coordination function Controlled Channel Access (HCCA) introduced in 802.11e [16], in which OT frame is transmitted with PIFS (Point Coordination Function Inter Frame Space (IFS)) that is the IFS time for beacon packet transmission from the AP, and is less than DIFS and without any backoff. Then, the AP will access to the channel first to annovance the optimal scheduling duration.

F-PPDU and D-PPDU (also EAD-PPDU) algorithm introduce some overhead in terms of packet exchange and the protocol time, which we quantify here. Let T_{TF} , T_{BS} and T_{OT} be the transmission duration of a TF, BS and OT frames, respectively. We assume that these packets are transmitted with the basic rate (e.g., 6 Mbps for 802.11ac). Then, the total time required to transmit these frames is equal $T_{TF} + T_{BS} + T_{OT}$. In addition, the implementation of D-PPDU necessitates to add protocol time between the frame exchanges. From Fig. 2, the required protocol time is equal to 2(xSIFS) + PIFS. At a given time, the total required time with D-PPDU is equal to $T_s^*(t) + T_{TF} + T_{BS} + T_{OT} + 2(xSIFS) + PIFS$ whereas with F-PPDU it is equal to $T_s + T_{TF} + (xSIFS)$. As an example, if we only consider the total throughput maximization, for D-PPDU outperforms to F-PPDU at that time,

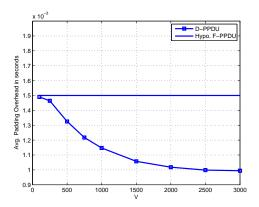


Fig. 3: Avg. padding overhead with D-PPDU and Hypothetical F-PPDU.

the following inequality must be satisfied: $T_s - T_{min}(t) > xSIFS + PIFS + T_{BS} + T_{OT}$ (i.e., $T_s^*(t) = T_{min}(t)$). As an example, xSIFS=16 μ s and PIFS=25 μ s with 802.11ac. By following the estimation in [12], transmitting a single user information requires roughly 2.6 μ s. Then, transmitting a TF which contains y number of users information (i.e., station ID and the associated resource block) requires (56 + y × 2.6) μ s, where 56 μ s is MAC and PHY preambles overhead. We assume that BS and OT frames contains only one user information, hence $T_{BS} = T_{OT}$ =(56 + 1 × 2.6)=58.6 μ s.

V. NUMERICAL RESULTS

We consider a WLAN where there is an AP serving N =100 uplink users. We assume that there are L = 20 identical groups in the network. Specifically, in each group there are K = 5 users, and the frame transmission duration of each user has a Gamma distribution [17] with a different mean and variance. Particularly, the mean of transmission duration (i.e., $T_k(t)$ increases as the user index increases (i.e., the first user has the lowest mean whereas the user 5 has the highest mean). A round-robin scheduling policy is employed staring from the first group. In practice, T_s is usually not continuous, hence in the simulation, we assume that there is a discrete set of T_s values available, which is given as $S_{T_s} = [0.05 : 0.05 :$ 12] milliseconds. We set $C_n = 0.65$ and P = 25 dBm (i.e, approximately 0.31 Watt) for all users. We assume that if a user cannot empty its buffer due to the short scheduling duration, the remaining data in the buffer is accumulated for the next scheduling time.

First, we evaluate the performance of F-PPDU algorithm as a solution the optimization problem (7). Since F-PPDU uses a fixed T_s first we find the optimal constant T_s . To do that we run a number of simulations for a given scenario with various values of T_s . Then, we pick the T_s value which has the minimum value and satisfy all the constraints in (7). We call this optimal value as Hypothetical value since it is impossible to find the optimal T_s in advance. Importantly, it also means that any other algorithms with a fixed and constant T_s will have worse performance than the Hypo. F-PPDU in which T_s is determined via an oracle (e.g., Hypo. F-PPDU has the highest

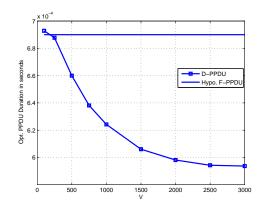


Fig. 4: Opt. PPDU Duration with D-PPDU and Hypothetical F-PPDU.

performance). We observe that the total padding overhead sum over all the scheduled users and the optimal PPDU duration with Hypo. F-PPDU are found as 1.5 and 0.69 ms.

Next, we evaluate the performance of D-PPDU with increasing values of V since, according to Theorem 1, as V increases the padding overhead should decrease. Figure 3 depicts the total average padding overhead caused by Hypo. F-PPDU and D-PPDU algorithms. In our first simulation, we find that it is equal to 1.5 ms with Hypo. F-PPDU. As V increases from 100 to 3000, it can be seen that the total average padding overhead decreases, and converges to around 1 ms, which means D-PPDU outperforms Hypo- F-PPDU. The reason is that even though Hypo. F-PPDU satisfies all the constraints, and it is not opportunistic in the sense that it is not capable of exploiting the opportunities to further reduce the PPDU duration. Specifically, depending on the current situation of the constraints (i.e., the size of the virtual queues $X_n(t)$) D-PPDU may prefer not to allocate long PPDU duration even if the constraints may not be satisfied at that time instant. Figure 4 shows the optimal PPDU duration T_s^* with Hypo. F-PPDU and D-PPDU. It is equal to 0.69 ms in Hypo. F-PPDU. As V increases T_s^* decreases, and reaches to its optimal value which is approximately equal to 0.59 ms. From the energy point of view, with fixed transmit power, it can be concluded that D-PPDU algorithm can achieve 16% energy gain compared to Hvpo. F-PPDU algorithm. Since Hypo. F-PPDU cannot be achieved in practice, the gain will be higher compared to any other algorithm with a fixed T_s .

Figure 5 depicts the average $F_k(t)$ values of the users in an arbitrary group. We recall that since all groups are identical it holds for other groups as well. When V (e.g., $V \leq 500$) is small, the resulting T_s is high and all the constraints associated with these five users are satisfied at the point higher than the minimum requirements (i.e., $\mathbb{E}[F_k(t)] > C_k$). However, with high values of V the constraint of the user 5 is satisfied as equality (i.e., $\mathbb{E}[F_5(t)] = 0.65$), and other users achieves a performance level higher than their minimum requirements. This is also intuitive in the sense that the optimal algorithm with the fairness consideration aims to minimize the overhead of the user with the maximum PPDU duration.

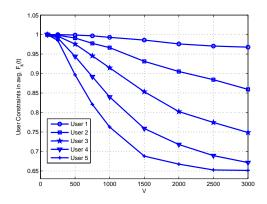


Fig. 5: Avg. user constraints with F-PPDU vs. V.

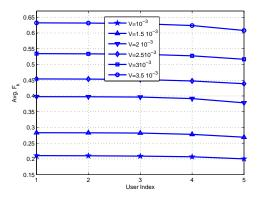


Fig. 6: Avg. F_k vs. V for various user index

Lastly, we evaluate the performance of EAD-PPDU algorithm. We use a different set of V values to facilitate the comparability of the two terms in (20) since the unit of energy is on the order of 10^{-3} , and the size of the virtual queues does not grow fast enough, which affects the convergence time significantly. We observe that the increase in the objective function in problem (18) with higher values of V is small, however, the convergence time is more than ten times higher compared to the current set of V values. Specifically, the number of iterations used with this current V values is 10^5 , however, as V increases (e.g. V = 100) it requires more than 10^6 iterations. Figure 6 depicts the average number of times the users empty their buffers, and their energy constraints with respect to increasing values of V. The average number of time the user 1 can empty its buffer is highest whereas the user 5 has the lowest one since user 1 has the lowest transmission duration on average. Also, as V increases, all the users have more opportunity to empty their buffers as we verify in Theorem 2. We also observe that all constraints in (18) are satisfied.

VI. CONCLUSION

In this paper, we have developed two resource allocation policies for the utilization of OFDMA for 802.11 networks, and have investigated their efficacy. We first highlighted the facts that fixed scheduling duration is necessary, and consequently the padding bits are unavoidable. Then, by taking into account the padding overhead, energy and fairness issues, and using Lyapunov optimization technique we have developed optimal algorithms by exploiting the time-varying transmission duration of users and realizing the benefits of transmission with dynamic scheduling duration. Numerical results show that our first policy minimizes the padding overhead in addition to providing airtime fairness required by the users. Our second policy can maximizes user's satisfaction in terms of airtime depending on their energy budget. Possible extension of this paper includes investigating randomized algorithms with dynamic scheduling duration, and reducing protocol overhead.

REFERENCES

- "IEEE P802.11ac. Specification Framework for TGac. IEEE 802.11-09/0992r21." IEEE Std 802.11ac-2013, Jan 2013.
- [2] IEEE 802.11 Task Group AX. Status of Project IEEE 802.11ax High Efficiency Wlan (HEW). Webpage, accessed July 2015. [Online]. Available: http://www.ieee802.org/11/Reports/tgax_update.htm
- [3] G. Bianchi, "Performance analysis of the IEEE 802.11 distributed coordination function," *Selected Areas in Communications, IEEE Journal* on, vol. 18, no. 3, pp. 535–547, 2000.
- [4] "IEEE 802.11-15/0843r1," https://mentor.ieee.org/802.11/dcn/15/11-15-0132-10-00ax-s
- [5] M. X. Gong, B. Hart, and S. Mao, "Advanced wireless lan technologies: Ieee 802.11 ac and beyon," in ACM Mobile Computing and Communications Review (MC2R), 2014.
- [6] "3GPP TS 36.201-820:. Evolved universal terrestrial radio access (E-UTRA); long term evolution (LTE) physical layer; general description." 3GPP Std., 2008.
- [7] Y. P. Fallah, S. Khan, P. Nasiopoulos, and H. Alnuweiri, "Hybrid ofdma/csma based medium access control for next-generation wireless lans," in *Communications, 2008. ICC'08. IEEE International Conference* on. IEEE, 2008, pp. 2762–2768.
- [8] H. Kwon, H. Seo, S. Kim, and B. G. Lee, "Generalized csma/ca for ofdma systems: protocol design, throughput analysis, and implementation issues," *Wireless Communications, IEEE Transactions on*, vol. 8, no. 8, pp. 4176–4187, 2009.
- [9] J. Wang, G. Kang, and P. Zhang, "A two-dimensional medium access control protocol based on ofdma and csma/ca," in *Wireless Telecommunications Symposium (WTS)*, 2011. IEEE, 2011, pp. 1–5.
- [10] J. Jung and J. Lim, "Group contention-based ofdma mac protocol for multiple access interference-free in wlan systems," *Wireless Communications, IEEE Transactions on*, vol. 11, no. 2, pp. 648–658, 2012.
- [11] H. Lou, X. Wang, J. Fang, M. Ghosh, G. Zhang, and R. Olesen, "Multiuser parallel channel access for high efficiency carrier grade wireless lans," in *Communications (ICC), 2014 IEEE International Conference* on. IEEE, 2014, pp. 3868–3870.
- [12] "IEEE 802.11-15/0843r1," https://mentor.ieee.org/.../11-15-0843-01-00ax-ul-mu-ofdma
- [13] X. Liu, E. K. P. Chong, and N. B. Shroff, "A framework for opportunistic scheduling in wireless networks," *Comput. Netw.*, vol. 41, no. 4, pp. 451–474, Mar. 2003.
- [14] L. Georgiadis, M. J. Neely, and L. Tassiulas, "Resource allocation and cross-layer control in wireless networks," *Foundations and Trends in Networking*, vol. 1, no. 1, pp. 1–149, 2006.
- [15] M. Karaca, K. Khalil, E. Ekici, and O. Ercetin, "Optimal scheduling and power allocation in cooperate-to-join cognitive radio networks," vol. 21, no. 6, pp. 1708–1721, Dec. 2013.
- [16] "Draft Supplement to Part 11: Wireless Medium Access Control (MAC) and physical layer (PHY) specifications: MAC Enhancements for Quality of Service (QoS),," *IEEE 802.11e/D4.0*, Nov 2002.
- [17] Y.-H. Zhu, S. Luan, V. C. M. Leung, and K. Chi, "Enhancing timerbased power management to support delay-intolerant uplink traffic in infrastructure ieee 802.11 wlans," *IEEE Trans. Veh. Technol.*, vol. 64, no. 1, pp. 386–399, Jul. 2015.