Reinforcement Learning approach for Real Time Strategy Games Battle city and S3

Harshit Sethy^a, Amit Patel^b

^aCTO of Gymtrekker Fitness Private Limited, Mumbai, India, Email: hsethy1@gmail.com

^bAssistant Professor, Department of Computer Science and Engineering, RGUKT IIIT Nuzvid, Krishna-521202 India, Email: amtptl93@gmail.com

In this paper we proposed reinforcement learning algorithms with the generalized reward function. In our proposed method we use Q-learning and SARSA algorithms with generalised reward function to train the reinforcement learning agent. We evaluated the performance of our proposed algorithms on two real-time strategy games called BattleCity and S3. There are two main advantages of having such an approach as compared to other works in RTS. (1) We can ignore the concept of a simulator which is often game specific and is usually hard coded in any type of RTS games (2) our system can learn from interaction with any opponents and quickly change the strategy according to the opponents and do not need any human traces as used in previous works.

Keywords: Reinforcement learning, Machine learning, Real time strategy, Artificial intelligence.

1. INTRODUCTION

Existence of a good artificial intelligence (AI) technique in the background of a game is one of the major factor for the fun and re-play ability in commercial computer games. Although AI has been applied successfully in several games such as chess, backgammon or checkers when it comes to real-time games the pre-defined scripts which is usually used to simulate the artificial intelligence in chess, backgammon etc [11]. does not seem to work. This is because in real-time games decisions has to be made in real-time as well as the search space is huge and as such they do not contain any true AI for learning [2]. Traditional planning approaches are difficult in case of RTS games because they have various factors like huge decision spaces, adversarial domains, partiallyobservable, non-deterministic and real-time, (real time means while deciding the best actions, the game continues running and states change simultaneously).

1.1. Real Time Strategy Games

Today game developing companies have started showing more interest in RTS games. Unlike turn based strategy games, where one has the ability to take ones own time, in real time strategy games, all movement, construction, combat etc., are all occurring in real time. In a typical RTS game, the screen contains a map area which consists of the game world with buildings, units and terrain. There are usually several players in an RTS game. Other than the players there are various game entities called participants, units and structures. These are under the control of the players and the players need to save their assets and/or destroy assets of the opponent players by making use of their control over the entities. We are using 2 RTS games (1) BattleCity and (2) S3 game for our evaluation. A snapshot of two RTS games called BattleCity and S3 are given in Figure 1.

1.2. BattleCity Game

BattleCity is a multidirectional shooter video game, which can be played using two basic actions Move and Fire. The player, controlling a tank, must destroy enemy tanks or enemy base and also protect its own base. Player can move tank in four directions (left, right, up and down) and fire bullets in whichever direction the tank last moved, while bases are static. There are three types of obstacle. (1) Brick wall tank can destroy it by firing this type wall. (2) Marble wall tank cant destroy it by firing. (3) Water

bodies tank can fire through it. Tank cant pass through any of above obstacle. Only brick wall can be destroyed by tank so after destroying tank can pass through it.

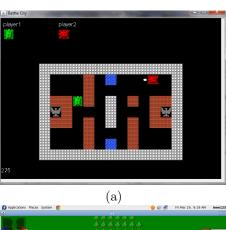




Figure 1. (a)Snapshot of a BattleCity Game (b)Snapshot of an S3 Game

1.3. S3 Game

S3 is a real-time strategy game where each players goal is to remain alive after destroying the rest of the players. Four basic actions in this game are *Harvest*: i.e., to gather resources (gold and wood), *Build*: to build buildings (Barrack, Blacksmith, Tower etc), *Train*: to produce troops (archers, footmen, catapults, knights), *Attack*: for attacking enemy.

This paper is structured as follows. Apart from introduction, there are five more sections. In section 2 highlights the review of related works. In section 3 we discuss about reinforcement learning techniques in real-time-strategy games and outline the various learning algorithms used in reinforcement learning. In section 4 we outline implementation details related to the proposed reinforcement learning algorithms with the generalized reward function for two real-time-strategy games (1) BattleCity and (2) S3 game. Section 5 discusses about the experimental result related to our proposed work for BattleCity and S3. We conclude with section 6.

2. Related Work

One of the major works using *Online case-based planning* [6] techniques for Real Time Strategy Games was published in [9]. On-line case-based planning revises case based planning for strategic real-time domains involving on-line planning.

In [8] a case-based planning system called Darmok2 is introduced that can play RTS games. They introduced a set of algorithms that can be used to learn plans, represented as petri-nets, from one or more human demonstrations. Another work by the same authors which uses Darmok2 but addresses the issues of plan acquisition, on-line plan execution, interleaved planning and execution and on-line plan adaptation is [7].

In [3] the authors summarize their work in exploring the use of the first order inductive learning (FOIL) algorithm for learning rules which can be used to represent opponent strategies.

In [13] the authors improve Darmok2 using information related to sensors of the game. We refer to that work as PR-Model in this paper. PR-model is capable of learning how to play RTS games by observing human demonstrations. Using human traces PR-model makes plans to play games. Prioritize the plan according to the feedback of the game and feedbacks are decided using some rule which depends on the sensors of the game.

Drawbacks of all case based learning [4] approaches as mentioned above are (1) It requires expert demonstrations for making plans (2) after training is done, no further learning takes place (3) to cover large state spaces it would require large number of rules in the plan base (4) no exploration for optimal solution. Only follows human traces. Stefan Wender [5] uses Reinforcement Learning for City Site Selection in the Turn-Based Strategy Game Civilization IV. Civilization IV is the strategy game it is a turn-based game while Battle City is Real time game.

Stefan Wender [5] uses Reinforcement Learning for City Site Selection in the Turn-Based Strategy Game Civilization IV. Civilization IV is the strategy game similar to S3 but it is a turn-based game while S3 is Real time multi agent game.

In this paper we aim to do away with the hard coded simulator and propose a learning approach based on Reinforcement Learning [1](RL) wherein sensor information from the current game-state is used to select the best action. Reinforcement learning is used because of its advantages over previous strategies. Specifically (1) RL cuts out the need to manually specify rules. RL agents learn simply by playing the game against other human players or even other RL agents (2) for large state spaces, RL can be combined with a function approximator such as a neural network, to approximate the evaluation function (3) RL agent always explores for optimal solution to reach the goal (4) RL has been applied widely to many other fields, such as robotics, board games ,turn based games and single agent games with great results, but hardly ever on RTS multi-agent games.

3. Reinforcement Learning

Reinforcement Learning [1] is the field of Machine Learning which deals with what to do, how to map situations to actions so as to maximize a numerical reward signal. The learner does not know which actions to take, as in most forms of machine learning, but instead must discover which actions gives the most reward by applying them. In the most interesting and challenging cases, actions may affect not only the immediate

reward but also the next situation and, through that, all subsequent rewards.

With comparing reinforcement learning [12] to RTS game environment an AI player learns by interacting with the environment and observing the feed-backs of these interactions. This is same as the fundamental way in which humans (and animals) learn. As a human, we can perform actions and observe the results of these actions on the environment. The same way RL-agent interacts with the environment and observes the result and assign the reward or penalty to state or state-action pair according to the desirability of the resultant state.

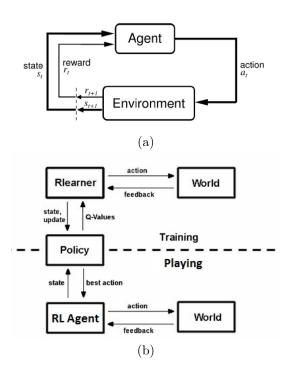


Figure 2. (a)Reinforcement Learning (b) Architecture for the Reinforcement Learning

3.1. Reinforcement Learning Architecture

RL Architecture has two main characteristics; one is learning and the other is playing with

the learnt experiences. Initially RLearner has no Knowledge about the game. So it does random actions and observe the resultant state using some sensor information of the game and give feedback (in the form of reward which is further used to calculate the Q-Values for the state-action pairs or Q-Table) of that action to the previous state according to the desirability of the current state. Q-Values of the state-action pairs are known as Q-Table which define a policy. After every action policy updates Q-Values for the state action pairs (Q-Table) this policy is used to predict the best action while playing the game. RL agent learns while playing so it again gives feedback and the whole process it going on till the end of the game.

3.2. Basic components of RL

Reinforcement learning contains five basic components which are as listed below.

- 1. a set of environment states S
- 2. a set of actions A
- 3. rules of transitioning between states
- 4. rules that determine the scalar immediate reward of a transition (Reward Functions)
- 5. rules that describe what the agent observes (Value Functions)

3.2.1. Reward Function

The scalar value which represents the degree to which a state or action is desirable is known as reward. This scalar reward is assigned to the action for the particular transition and the resultant state of the game. If the resultant state is desirable and safe then positive scalar value as reward will be assigned to that action otherwise if state is not safe or undesirable then some negative scalar value as negative reward will be assigned to that action. We are using 2 types of Reward function (1) Conditional Reward function (2) Generalised Reward function.

3.2.2. Value Function

Value Functions are used for mapping from states or from state-action pairs to real numbers, where the value of a state represents the longterm reward achieved starting from that state (or state-action), and executing a particular policy. It estimates how good a particular action will be in a given state, or what the return for that action is expected to be. There are two type of value functions.

- 1. $V^{\pi}(s)$ is the value of a state 's' under policy π . The expected return when starting in s and following π thereafter.
- 2. $Q^{\pi}(s, a)$ is the value of taking action 'a' in state 's' under a policy π . The expected return when starting from s taking the action a and thereafter following policy π .

There are two methods to define these value functions:

Monte Carlo [1] Method: In this method
the agent would need to wait until the final
reward was received before any state-action
pair values can be updated. Once the final
reward is received, the path taken to reach
the final state would need to be traced back
and each value updated.

$$V(s_t) \leftarrow V(s_t) + \alpha [R_t - V(s_t)] \tag{1}$$

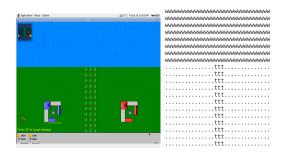
where s_t is the state visited at time t, R_t is the reward after time t and α is a constant parameter.


2. Temporal Difference [1] Method: It is used to estimate the value functions after each step. An estimate of the final reward is calculated at each state and the state-action value updated for every step of the way. This reflects a more realistic assignment of rewards to actions compared to MC, which updates all actions at the end directly. TD Learning is nothing but the combination of dynamic programming with the Monte Carlo method. The formula related to TD learning is given as

$$V(s_t) \leftarrow V(s_t) + \alpha [r_{t+1} + \gamma V(s_{t+1}) - V(s_t)](2)$$

where r_{t+1} is the observed reward at time t+1.

3.3. Sensor representation for S3 and BattleCity Game








Figure 3. Snapshot of S3, BattleCity Games and there current 2D maps

We are using two types of sensor information for assigning reward in battle city game which are explained as follows;

- 1. EnemyInline: If enemy position is directly in line with player without any block or wall then sensor is represented by number 2. If there is a wall or block between enemy and player then sensor is represented by number 1. If enemy position is not in line with player then sensor is 0.
- 2. EnemyBaseInline: This sensor information is represented in the same way as above but instead of taking into consideration position

of enemy, position of enemy-base is taken into account. If enemy-base position is directly in line with player without any block or wall then sensor is represented by number 2. If there is a wall or block between enemy-base and player then sensor is represented by number 1. If enemy-base position is not in line with player then sensor is 0.

Sensor information for S3 game

- 1. Get the current map and store it in a two dimensional array.
- 2. Gold and Wood sensors are retrieved from current game-state.
- Number of peasant and footmen entities for both enemies and player are retrieved from entities state.
- 4. Update two dimensional array with static entities like goldmine position with 'g', and buildings with 'b'.

So far we have outlined our method of obtaining sensor information related to two real-time strategy games, BattleCity and S3.

3.4. Action Selection Policies

We have the following action selections policies which can be used to select desired action according to the behavior of that particular policy

- 1. ϵ —**greedy**: Most of the time the action with the highest estimated reward is chosen, called the greediest action. But, with a small probability ϵ , an action is selected at random to ensure optimal actions are discovered.
- 2. ϵ -soft: Very similar to ϵ -greedy. The best action is selected with probability $1-\epsilon$ and the rest of the time a random action is chosen uniformly.
- 3. softmax : One drawback of the above methods is that they select random actions with some probability. So there is a case when the worst possible action is selected as the second best. Softmax remedies this

by assigning a rank or weight to each of the actions, according to their action-value estimate. So the worst actions are unlikely to be chosen.

3.5. Steps while learning

- 1. The Rlearner observes an input Game state.
- 2. The Rlearner then creates a new policy based on the dimensions of the world.
- 3. Set the parameters $(\alpha, \gamma, \epsilon)$ and number of episodes) for the Rlearner and start learning.
- 4. Start running epochs. You can optionally run each epoch individually.

One epoch contains following steps.

- 1. An action is determined by a decision making function (e.g. ϵ -greedy).
- 2. The action is performed.
- The Rlearner receives a scalar reward or reinforcement from the environment according to reward function.
- 4. Information about the reward given for that state / action pair is recorded.
- 5. Update the Q-values in Q-table According to Learning Algorithm(e.g. Q-learning or SARSA).

4. Proposed learning algorithm

In this section we outline our proposed learning algorithms which we integrated into the two RTS games Battlecity and S3. We also provide the implementation details related to selection of parameters and reward functions.

4.1. Parameters

This section contains the information regarding the reward algorithms and its parameters which we use for the two game BattleCity and S3.

• Learning Rate α : The learning rate $0 < \alpha < 1$ determines what fraction of the old estimate will be updated with the new

estimate. $\alpha=0$ will stop the RL-agent from learning anything while $\alpha=1$ will completely change the previous values with the new one.

- **Discount Factor** γ : The discount factor $0 < \gamma < 1$ determines what fraction of the upcoming reward values will be considered for evaluation. For $\gamma = 0$ all the upcoming rewards are ignored. For $\gamma = 1$ means the RL-Agent will consider the current and upcoming rewards as equal weightage.
- Exploration Rate ϵ : In action selection policies there is one policy called as ϵ greedy method which uses the exploration rate $0 < \epsilon < 1$ for determining the ratio between the exploration and exploitation. We are using ϵ greedy method for selecting the best action and to maintain the balance between exploration and exploitation.

4.2. Reward function for BattleCity

Algorithm 1: Reward function is for calculating reward after performing action on current state. According to the result of the action reward or penalty are assigned. In steps 1 to 9 get the positions (x-y co-ordinates) of the player, enemy and enemy base on the map. In steps 10 to 16 if game is over and winner is the RL-Agent (player) then add the reward to the total reward (newReward) else deduct penalty from the total reward. In steps 17 to 18 if enemy is in line with the RL-Agent deduct penalty from total reward so it always tries not to be in line with enemy. In steps 19 to 21 if enemy base is in line with the RL-Agent then calculate the distance between the enemy base and RL-Agent and deduct from 2 times of reward and add to total reward. So it pushes the RL-Agent to come closer to the enemy base. Steps 22 to 24 gives the generalized reward function which makes the RL-Agent quickly attack the enemy base and prevent attack by the enemy.

%

4.3. Reward function for S3

Algorithm 2: In step 1 to 6 get the sensors related to total gold, total wood and size of troops

Algorithm 1: calcReward for BattleCity

```
Input: state:- contains positions of entities, reward, penalty
   sensorsList:- contains sensors of game domain.
   gameState:- contains state of game is running or not
   Output: Reward
 1 Player_x = \text{null}, Player_y = \text{null}, Enemy_x = \text{null}, Enemy_y = \text{null};
 2 EnemyBase_x = null, EnemyBase_y = null, winner = null;
 \mathbf{3} \ newReward = 0, distance = 0;
 4 Player_x = getPositionx(state,player);
 5 Player_y = getPositiony(state, player);
   Enemy_x = getPositionx(state, enemy);
 7 Enemy_u = getPositiony(state,enemy);
   EnemyBase_x = getPositionx(state, enemybase);
 9 EnemyBase_y = getPositiony(state,enemybase);
10 if gameState == "end" then
       winner = getWinner();
11
12
       if winner == "player" then
13
          newReward = newReward + reward;
14
15
          newReward = newReward - penalty;
16
   else
       if sensorList/EnemyInline/==2 then
17
18
         newReward = newReward - penalty;
      if sensorList/EnemyBaseInline/==2 then
19
          distance = \sqrt[2]{(EnemyBase_x - Player_x)^2 + (EnemyBase_y - Player_y)^2};
20
21
          newReward = newReward + 2 \times reward - distance;
       newReward = newReward - 4 \times distance;
22
       distance = \sqrt[2]{(Enemy_x - Player_x)^2 + (Enemy_y - Player_y)^2};
23
       newReward = newReward + 4 \times distance;
\mathbf{24}
25 return newReward;
```

of the player and enemy. In steps 7 to 11 if game is over and winner is the RL-Agent (player) then add the reward to the total reward (newReward) else deduct penalty from the total reward. In steps 12 to 14 and 17 to 18 if gold and wood for player is greater than enemy than add reward to the total reward otherwise deduct penalty from total reward so it always tries to increase the gold and wood with compare to enemy. In steps 21 to 22 if Player troop is bigger than the Enemy troop then add the twice of reward to the total reward (newReward) else deduct twice of penalty from the total reward. So it pushes the RL-Agent to Attack or build the army to increase the size of troop as compared to the enemy. In step 25

Return the total reward.

5. Experimental Results

In the previous section we have discussed how we successfully applied reinforcement learning in two real-time strategy games called BattleCity and S3. In this section we outline the experimental results related to reinforcement learning in BattleCity and S3.

5.1. BattleCity:

We evaluated the performance of RL-Agent with the help of various maps (e.g. *Bridge-26x18*, *Bridge-metal-26x18*, *Bridges-34x26*) as well as

Algorithm 2: calcReward for S3

```
Input: state:- contains positions of entities, reward, penalty
   Global access to: sensorsList:- contains sensors of game domain
   gameState:- contains state of game is running or not
   Output: Reward
 1 Player_g = 0, Player_w = 0, Enemy_g = 0, Enemy_w = 0 EnemyTroopLength = 0, PlayerTroopLength = 0,
   winner = null\ newReward = 0\ Player_g = player.getGold();
 2 Player_w = player.getWood();
 3 Enemy_g = enemy.getGold();
 4 Enemy_w = enemy.getWood();
 5 EnemyTroopLength = enemyTroop.size();
 6 PlayerTroopLength = playerTroop.size();
  if gameState == "end" then
      winner = getWinner() if winner == "player" then
 8
       newReward = newReward + reward
 9
10
11
         newReward = newReward - penalty
12 else
13
      if Player_g > Enemy_g then
       newReward = newReward + reward
14
15
         newReward = newReward - penalty
16
      if Player_w > Enemy_w then
17
         newReward = newReward + reward
18
      else
19
         newReward = newReward - penalty
20
      \mathbf{if}\ PlayerTroopLength > EnemyTroopLength\ \mathbf{then}
21
         newReward = newReward + 2*reward
22
      else
23
         newReward = newReward - 2*penalty
24
25 return newReward
```

with two types of opponents called AI-Random and AI-Follower in each map. We observed that the Reinforcement Learning Agent won more than 90% games when played against both opponents (AI-Random and AI-Follower) in simple maps and about 80% to 90% when played against AI-Random in complex maps and 60% to 80% when played against AI-Follower in complex maps. Statistics about the performance of the SARSA[1], Q-Learning[1] and Darmok2 in the various maps are represented below in the form of graphs. We observed that performance of RL-Agent under SARSA Learning algorithm is better

than other techniques and also RL-agent trained by SARSA algorithm takes less time to win the game.

We performed our evaluation for BattleCity game against two opponents AI-Random and AI-Follower with three different maps. AI-Random is the built-in AI which selects random action always and AI-Follower is tough to compete because it always follows the opponent and fires at it. It is clear from the experimental results that reinforcement learning agent with the SARSA [1] algorithm performs better than other techniques like Q-Learning [1] and online case based learn-

ing based on Darmok2 [10]. Statistics related to performance are given below in the form of graphs. Statistics are represented using two types of graphs. One is time (in milliseconds) taken to win the game versus episodes. X-axis represents the number of episode and Y-axis represents the time in milliseconds. The other is number of games won versus episode. Here also X-axis represents the number of episodes and Y-axis represents the total number of games won till that episode.

5.1.1. Map: Bridge-26x18

This map size is 26x18 (refer Figure 4) so total state space for this map is total combination of the x-y co-ordinates of the player and enemy which is 26^2x18^2 . This map has a marble wall in between which the tank cannot destroy by firing. So this is an advantage for the tank to hide from opponents and attack when opponents enters their side.

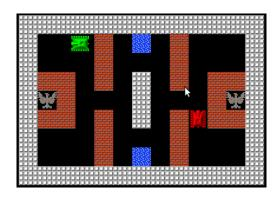


Figure 4. Map:Bridge-26x18

5.1.2. Map: Bridges-34x24

This is the most complex map (refer Figure 9) among all on which we have performed our evaluation because of its size and the structure. It is a 34x24 map and it has 34^2x24^2 search spaces. It contains many brick wall and water bodies. Brick wall can be destroyed by firing. Its size and water bodies makes it a difficult and complex map.

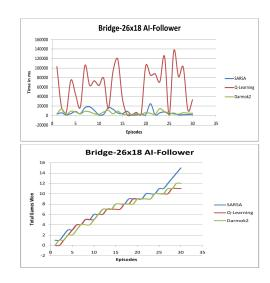


Figure 5. Map: Bridge-26x18 Against AI-Follower

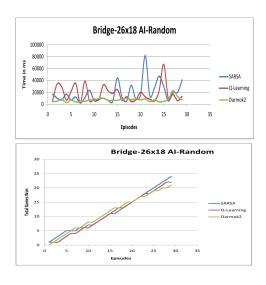


Figure 6. Map: Bridge-26x18 Against AI-Random

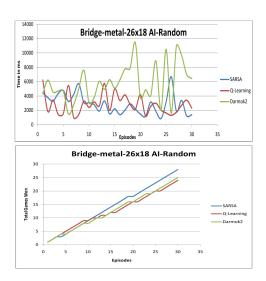


Figure 7. Map: Bridge-metal-26x18 Against AI-Random

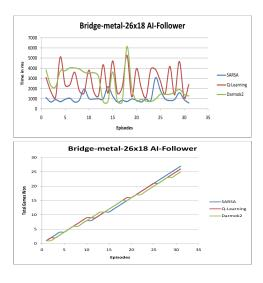


Figure 8. Map: Bridge-metal-26x18 Against AI-Follower

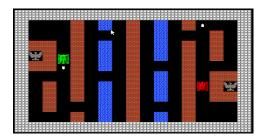


Figure 9. Map:Bridge-Metal-34x24

In time versus episodes graph (refer Figure 10 and 11) the plot (refer Figure 6 and 5) is showing that time to win the game for all strategies varies for every episodes. This map has more water bodies so it is difficult to learn a strategy to win quickly. Against AI-random the performance of all the strategies are close while in case of AI-follower SARSA performs well and wins more game in compared to Q-learning and Darmok2.

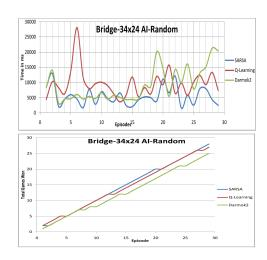


Figure 10. Map: Bridges-34x24 Against AI-Random

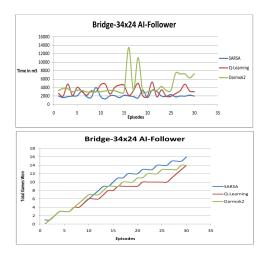


Figure 11. Map: Bridges-34x24 Against Al-Follower

5.2. S3

The maps related to S3 are more complex than that of Battlecity. We evaluated our approach on various maps against several builtin AI player. In our experiments we built RL agent for S3 game using relative reward function with the Q-learning and SARSA approach as discussed earlier. RL-agent learn by playing 10 games against built-in-ai called ai-catapult-rush for the simple map NWTR1 (refer Figure 12) using two approaches Q-Learning and SARSA. The state-action pair values (Q-Values) are updated while playing (or Learning as discussed earlier RL-Agent also learns while playing). Using this updated Q-Values RL-Agent plays games against ai-catapult-rush as well as another type of builtin-ai called ai-rush.

• ai-catapult-rush is the built-in-ai that builds barracks and lumber-mills at the starting, this has two peasants for harvesting gold, and two for harvesting wood. Then it starts building catapults nonstop and also attacks after a while. After sometime it increases the number of peasants to 3, and starts building the second barrack. It also looks for goldmines where there gold

is still available. Also, it sends catapults to attack enemies.

• ai-rush is the built-in-ai that builds a barrack at the starting. There are two peasants at the starting for harvesting gold and wood. After building the barrack ai-rush trains the footmen. When there are two trained footmen it starts attacking.



Figure 12. Snapshot of an S3 Game Map:GOW

For our experiment we used three type of maps (refer Figure 3, 1 and 12) according to difficulty level (easy-NWTR2, medium-NWTR6 and difficult-GOW). We performed our experiments with five games against two built-in-ai wherein the two approaches are Q-Learning and SARSA for each map. The comparison statistics are given in Table 1. We observed that RL-agent with SARSA wins most of the games. Q-Learning and the previous approach (Darmok2) [10] performs almost the same but not better than SARSA. For S3 also SARSA gives the best results.

Table 1 shows the results comparison. By analyzing the results shown in Table 1 we can see that in most of the maps SARSA has won or drawn the game. The maps where it has lost we found that the built-in-ai was a quick attacker and RL-agent was not able to produce enough number

Table 1 Comparison of SARSA and Q-Learning with Darmok2 $\,$

map	Approach	Epoch 1	Epoch 2	Epoch 3	Epoch 4	Epoch 5
		against ai-catapult				
NWTR2	SARSA	won	won	won	won	won
NWTR2	Q-Learning	lost	won	won	draw	won
NWTR2	Darmok2	won	draw	won	won	lost
NWTR6	SARSA	lost	draw	won	won	won
NWTR6	Q-Learning	won	lost	draw	lost	won
NWTR6	Darmok2	won	lost	won	lost	won
GOW	SARSA	draw	lost	won	draw	won
GOW	Q-Learning	lost	lost	won	lost	won
GOW	Darmok2	won	lost	won	lost	draw
		against ai-rush				
NWTR2	SARSA	won	won	won	won	won
NWTR2	Q-Learning	won	draw	won	won	won
NWTR2	Darmok2	won	won	won	lost	won
NWTR6	SARSA	won	draw	won	won	won
NWTR6	Q-Learning	lost	lost	won	won	won
NWTR6	Darmok2	won	draw	won	lost	won
GOW	SARSA	draw	won	won	won	won
GOW	Q-Learning	lost	won	draw	won	won
GOW	Darmok2	won	lost	won	lost	won

of troops to defend while the enemy was attacking. The RL agent was basically trying to find a way to enter through the wall of trees. In some maps we have shown the results as drawn. This means that resources like wood and gold of both player and enemy got finished and only peasants were left out at both the sides and they cannot do anything without the gold and wood.

When compared to previous research on Darmok2 [10], where pre-prepared strategies are used to play the game and plan adaption module is used to switch strategies in this research RL-Agent quickly switches the strategies while playing, even though we used a simple map for training the RL-Agent.

6. Conclusions

In this paper we proposed a reinforcement learning model for real-time strategy games. In order to achieve this end we make use of two reinforcement learning algorithms SARSA and Q-Learning. The idea is to get the best action using one of the RL algorithms so as to not make use of the *traces* generated by the players. In previous

works on real-time strategy games using "on line case based learning" human traces form an important component in the learning process. In the proposed method we are not making use of any previous knowledge like traces and therefore we follow an unsupervised approach. This research is with regard to getting the best action using two algorithms (SARSA and Q-Learning) which comes under Reinforcement Learning without the traces generated by the player as proposed in the previous work "on line case based learning" using Darmok2. Another major contribution of our work is the reward function. Rewards are calculated by two types of reward functions called conditional and generalized reward function. The sensor information related to game is used for calculating the rewards. The reward values are further used by the two RL algorithms

SARSA and Q-Learning. These algorithms make policies according to the reward for the state-action pair. RL agent choose the action using these policies. We evaluated our approach successfully in two different game domains (BattleCity and S3) and observed that reinforcement learning performs better than previous ap-

proaches in terms of learning time and winning ratio. In particular SARSA algorithm takes lesser time to learn and start winning very quickly than Q-Learning and that too for complex maps.

REFERENCES

- R. S. Sutton and A. G. Barto, Reinforcement Learning: An Introduction. A book publisher MIT Press; 1998.
- 2. Katie Long Genter. Using first order inductive learning as an alternative to a simulator in a game arficial intelligence. under-graduate thesis. In *Georgia Institute of Technology*, pages 1–2, May 2009.
- Katie Long Genter, Santiago Ontañón, and Ashwin Ram. Learning opponent strategies through first order induction. In: FLAIRS Conference, pages 1–2, 2011.
- P. P. Gomez-Martin, D. Llanso, M. A. Gomez-Martin, Santiago Ontañón, and Ashwin Ram. Mmpm: a generic platform for case-based planning research. In: ICCBR 2010 Workshop on Case-Based Reasoning for Computer Games, pages 45-54, July 2010.
- 5. Stefan Wender and Ian Watson. Using Reinforcement Learning for City Site Selection in the Turn-Based Strategy Game Civilization IV. In: Computational Intelligence and Games (CIG-2008), pages 372-377, 2008.
- Janet L. Kolodner. An introduction to casebased reasoning. In: Artificial Intelligence Review, pages 3-34, 1992.
- Santi Ontañón, Kinshuk Mishra, Neha Sugandh, and Ashwin Ram. On-line casebased planning. In: Computational Intelligence, pages 84-119, 2010.
- 8. Santiago Ontañón, K.Bonnette, P.Mahindrakar, M. A. Gomez-Martin, Katie Long Genter, J.Radhakrishnan, R.Shah, and Ashwin Ram. Learning from human demonstrations for real-time case-based planning. In: STRUCK-09 Workshop, colocated with IJCAI, pages 2-3, 2011.
- 9. Neha Sugandh, Santiago Ontañón, and Ashwin Ram. On-line case-based plan adaptation for real-time strategy games. In : Association for the Advancement of Artificial Intelligence

- (AAAI-2008), pages 1-2. AAAI Press, 2008.
- Santiago Ontañón Villar. D2 documentation. pages 1-6, May 2010, http://heanet.dl.sourceforge.net/project/darmok2/D2Documentation.pdf.
- Marc Ponsen and Pieter Spronck Improving Adaptive Game AI with Evolutionary Learning In Computer Games: Artificial Intelligence, Design and Education, pages 389-396, 2004.
- Bhaskara Marthi, Stuart Russell, David Latham and Carlos Guestrin Concurrent hierarchical reinforcement learning Turn-Based Strategy Game Civilization IV. In International Joint Conference on Artificial Intelligence, Edinburgh, Scotland, pages 1652-1653, 2005.
- 13. Pranay M. Game AI: Simulator Vs Learner in Darmok2. In *University of Hyderabad as M. Tech. thesis*, 2013.



Harshit Sethy is the Cofounder and Chief Technology Officer of Gymtrekker Fitness Private Limited, Mumbai, India. He received his Masters degree in Artificial Intelligence from University of Hyderabad.



Amit Patel is currently the Assistant Professor, Rajiv Gandhi University of Knowledge Technologies, IIIT Nuzvid, Krishna. He obtained his Bachelor of Technology from Uttar Pradesh Technical University. He received his

Masters degree in Artificial Intelligence from University of Hyderabad, Hyderabad.