Scattering on magnetic skyrmion in the non-adiabatic approximation

K. S. Denisov, ^{1,2,*} I. V. Rozhansky, ^{1,2,3} N. S. Averkiev, ¹ and E. Lähderanta ² Inffe Institute, 194021 St.Petersburg, Russia ² Lappeenranta University of Technology, FI-53851 Lappeenranta, Finland ³ Peter the Great Saint-Petersburg Polytechnic University, 195251 St. Petersburg, Russia (Dated: August 8, 2021)

We present a theory of electron scattring on a magnetic skyrmion for the case when exchange interaction is moderate so that adiabatic approximation and Berry phase approach is not applicable. The theory explains the appearance of a topological Hall current in the systems with magnetic skyrmions, of a special importance its applicability to dilute magnetic semiconductors with a weak exchange interaction.

PACS numbers: 75.50.Pp, 72.10.Fk, 72.20.My, 72.25.Dc, 72.25.Rb, 73.20.Mf, 73.50.Bk, 74.25.Ha,

The last decade has been marked by the discovering of numerous magnetic systems with exotic magnetic order: the steady magnetic skyrmions forming magnetic structures of different shapes^{1,2}, Kagome lattices³ or individual skyrmions located apart from each other⁴. Skyrmion⁵ is a special vortex configuration of spins. The skyrmion is distinguished from a various rotational fluctuations of magnetization by possessing nontrivial topological invariant Q called winding number (1). Since $Q \neq 0$, the magnetic skyrmion exhibits a number of properties, specific only for the topologically non-trivial structure. Moreover, the topological protection makes the skyrmion structure resistant to a smooth disorder, therefore a skyrmion is considered as a promising candidate for information storage unit^{6,7}. This has drawn a special attention to systems with a small number of magnetic skyrmions^{4,8}. The key tool for probing of a single magnetic skyrmion is the topological Hall effect $(THE)^{9,10}$, the state of each magnetic skyrmion can be read out by measuring the Hall-voltage. The topological Hall response with the discrete features indicating the flipping magnetization of every single skyrmion was experimentally demonstrated¹¹. However, extracting THE contribution from the total Hall response meets certain $difficulties^{11,12}$ originating from the lack of theoretical description of THE in various regimes.

Unlike other mechanisms of the anomalous Hall effect (AHE)¹³ THE is not based on spin-orbit interaction of the free charge carriers, it originates from the nontrivial spatial configuration of magnetization⁹. Phenomenologically the skyrmion is often regardered as a source of effective magnetic field acting on electrons. However, theoretically, this approach is justified only in adiabatic (Berry phase) approximation^{9,14} valid in systems with strong exchange interaction. The adiabatic approach is valid when the oscillation frequency ω_{ex} between two itinerant electron spin sublevels split by the exchange interaction with magnetic centers exceeds the inverse time τ_{sk}^{-1} of electron flight through the skyrmion core. In the adiabatic regime there are no quantum transitions between spin subleves and the axis of electron spin quantization moves adiabatically following the direction of the local magnetization and acquires a real-space Berry phase^{15,16} which can be treated as effective magnetic field. Although the adiabatic approximation is commonly used to treat THE, it is not applicable for the important case of relatively weak exchange interaction $\omega_{ex}\tau_{sk} \leq 1$. This case is related to the spin-flip scattering of electron on magnetic impurities and it is typical for some spin-glass systems 17,18 and dilute magnetic semiconductors (DMS)¹⁰. Nowadays DMSs are considered as very promising materials for semiconductor spintronics as they provide various options for control and detection of electron spin polarization within the semiconductor element base. An experimental manifestation of THE in DMS has been also reported recently¹⁵. Therefore, a valid theoretical description of THE for the systems with weak exchange interaction is highly necessary. Our present work fills this gap in the theory of THE by considering the scattering on skyrmion in non-adiabatic regime with account for spin-flip transitions. Our main finding is that an electron scattering on skyrmion produces an electrical current in the same perpendicular direction regardless the electron spin. Thus, the topological Hall current is not coupled to the carrier spin polarization. This behavior completely differs from the other mechanisms of AHE, which contribute in electrical Hall response only if the carriers are spin polarized. In addition to the magnetic field-like effect the skyrmion causes transverse spin-flip processes. Therefore the resulting effect on a carrier cannot be merely to an effective magnetic field, there is the additional spin-Hall contibution, which can be detected by spin accumulation at the edges of the sample.

Our approach is to calculate the cross-section of an itinerant electron on an ensemble of magnetic impurities forming a skyrmion. We do not account for spinorbit interactions splitting the free electron states. We are not interested in the effect of itinerant electron on the magnetic system so we neglect the transitions between magnetic impurity spin states and describe the *i*-th magnetic impurity with a classical magnetic moment $\mathbf{I}_i = I\mathbf{m}_i$, aligned along the direction \mathbf{m}_i determined by the skyrmion structure. We describe the spatial configu-

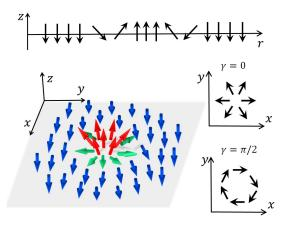


FIG. 1: The profiles of the magnetic skyrmion with the winding number Q=1 and orientation $J_z=-1$, the helicity $\gamma=0$ and $\pi/2$.

ration of magnetic moments forming the skyrmion as:

$$\mathbf{m}(\mathbf{r}) = \begin{pmatrix} \sin \Theta(r) \cos \Phi(\varphi) \\ \sin \Theta(r) \sin \Phi(\varphi) \\ \cos \Theta(r) \end{pmatrix}, \tag{1}$$

where $\mathbf{r} = (\mathbf{r}, \varphi)$ is the 2D radius vector, Φ, Θ are parameters of the skyrmion structure. The skyrmion is a spatially localized twisted spin configuration. Inside its core with size a the spins are in opposite direction with the outside ones. This implies that $\Theta(r)$ must satisfy $\cos\Theta(r\to 0)\cos\Theta(r\to \infty)$ < 0, which can be described for instance by $\Theta(r) = \pi e^{-r/a}$. We will denote skyrmion orientation as $J_z = \text{sign}(\cos\Theta(r \to \infty))$, there are two modifications of a skyrmion characterized by $J_z = \pm 1$. For a skyrmion with non-zero topological invariant (winding number) Q the parametric function $\Phi(\varphi)$ (1) has the form $\Phi = Q\varphi + \gamma$, where Q is the winding number taking integer values and γ is known as helicity. A skyrmion with Q > 0 has full rotation symmetry whereas the one with Q < 0 does not have it. The three parameters Q, J_z, γ fully define a magnetic skyrmion. For example, a skyrmion with Q = +1, $J_z = -1$, and $\gamma = 0, \pi/2$ is shown in Fig.1. The magnetic impurities forming a skyrmion usually also form a magnetic order outside its core. Since we neglect spinorbit splitting of the free carriers spectra, the magnetic impurities outside r > a don't contribute to AHE so will not account for those while considering the Hall current

We consider the contact exchange interaction between an electron and magnetic impurities in the form:

$$\hat{V}_{ex} = -\alpha_e \sum_{i} \delta(\mathbf{r} - \mathbf{R}_i) \hat{\mathbf{s}} \mathbf{I}_i, \tag{2}$$

where α_e is the exchange constant (we assume ferromagnetic exchange interaction, i.e. $\alpha_e > 0$), the sum is over all magnetic centers, \mathbf{R}_i is the position of *i*-th magnetic center, $\hat{\mathbf{s}}$ is the electron spin operator. The magnetic impurity spin \mathbf{I}_i acts on an electron as a magnetic field

and allows for spin-flip processes (if not aligned with the electron spin). Let us consider the 2D elastic scattering of an electron on the skyrmion core. The initial state is a plane-wave characterized with momentum \mathbf{p} and spin index α , $|\mathbf{p}, \alpha\rangle$, the final state is $|\mathbf{p}', \beta\rangle$. The differential scattering cross-section is given by:

$$d\sigma_{\alpha\beta}(\theta) = \frac{m^2}{2\pi\hbar^3 p} \left| F_{\alpha\beta}(\mathbf{p}, \mathbf{p}') \right|^2 d\theta, \tag{3}$$

where $F_{\alpha\beta}(\mathbf{p}, \mathbf{p}')$ is the scattering amplitude, θ is the scattering angle, m is the electron effective mass, $p = |\mathbf{p}| = |\mathbf{p}'|$. $F_{\alpha\beta}(\mathbf{p}, \mathbf{p}')$ is to be calculated by means of perturbation theory with respect to the exchange constant α_e . The spatial correlation of the magnetic moments forming the skyrmion manifests itself in the second order of perturbation theory, which takes into account the particle propagation between two subsequent scatterers. The scattering amplitude in this approximation is given by:

$$F_{\alpha\beta}(\mathbf{p}, \mathbf{p}') = V_{\alpha\beta}(\mathbf{p}' - \mathbf{p}) + \int V_{\alpha\gamma}(\mathbf{p}' - \mathbf{q}) G_{\gamma\delta}^{0}(\mathbf{q}, \varepsilon) V_{\delta\beta}(\mathbf{q} - \mathbf{p}) \frac{d\mathbf{q}}{(2\pi\hbar)^{2}}, \quad (4)$$

where $G_{\alpha\beta}^0(\mathbf{q},\varepsilon) = \delta_{\alpha\beta} \left(\varepsilon - q^2/2m - i0\right)^{-1}$ is the free electron Green's function, $\varepsilon = p^2/2m$, $V_{\alpha\beta}(\mathbf{q})$ is the matrix element of the perturbation:

$$V_{\alpha\beta}(\mathbf{q}) = -\frac{\alpha_e I}{2} \sum_{i} e^{-i\mathbf{q}\mathbf{R}_i/\hbar} \left(\mathbf{m}_i \sigma\right)_{\alpha\beta}.$$
 (5)

We consider the scattering on a symmetrical skyrmion with positive Q. In this case the differential cross section depends only on the scattering angle θ . Taking modulus squared of $F_{\alpha\beta}$ given by (4) to be substituted into (3) one gets terms with different powers of α_e . The terms of the order of α_e^2 are the Born approximation and describe the uncorrelated scattering on individual centers. To get the effect of the non-complanar skyrmion spin structure at least three impurity spins are to be considered. Such a three-spin interaction is the interference of first and second-order processes, the corresponding terms in the differential cross section appear in the order of α_e^3 . Analysis of the α_e^3 terms reveals two distinct contribution to the differential cross section. The first one denoted as $d\sigma_{\alpha\beta}^{A}$ ("asymmetrical") is specific for the non-complanar spatial configurations of magnetization, turns to zero for a configuration with all spins aligned. In the order of α_e^3 there is also a contribution described by scalar product of electron and impurity spins, which also exists for a trivial non-skyrmion case of all impurity spins aligned. All such terms up to the order of α_e^3 are absorbed into $d\sigma_{\alpha\beta}^{S}$ ("symmetrical"), so the differential cross section is the sum of the two contributions:

$$d\sigma_{\alpha\beta}(\theta) = d\sigma_{\alpha\beta}^{S}(\theta) + d\sigma_{\alpha\beta}^{A}(\theta). \tag{6}$$

Although $d\sigma_{\alpha\beta}^{S}$ contribution obviously dominates by means of total cross section (as it contains lower order

 α_e^2), it does not provide the asymmetry of the scattering in perpendicular direction required for the Hall response, thus in our further considerations of THE we focus only on $d\sigma_{\alpha\beta}^A$ term.

The explicit expression for $\Sigma_{\alpha\beta} \equiv d\sigma_{\alpha\beta}^A/d\theta$ is found to be:

$$\Sigma_{\alpha\beta} = A \operatorname{Im} \left[\int d\mathbf{r}_1 d\mathbf{r}_2 G_0(r_{12}, \varepsilon) e^{-i\mathbf{p}_2 \mathbf{r}_1 + i\mathbf{p}_1 \mathbf{r}_2} \hat{K}_{\alpha\beta}(\mathbf{r}_1, \mathbf{r}_2) \right],$$
(7)

where $A = m^2(\alpha_e I n_m)^3/8\pi\hbar^3 p$, n_m is the sheet density of the magnetic centers, $G_0(r_{12}, \varepsilon)$ is the Green's function in the coordinate - energy representation,

$$\hat{K}(\mathbf{r}_1, \mathbf{r}_2) = \hat{I}g_z(\mathbf{r}_1, \mathbf{r}_2) + \hat{\sigma}_x(g_x(\mathbf{r}_1, \mathbf{r}_2) + g_y(\mathbf{r}_1, \mathbf{r}_2))$$

$$g_i(\mathbf{r}_1, \mathbf{r}_2) = \int d\mathbf{r} \left[\mathbf{m}(\mathbf{r} + \mathbf{r}_1) \times \mathbf{m}(\mathbf{r} + \mathbf{r}_2) \right]_i \mathbf{m}_i(\mathbf{r})$$
 (8)

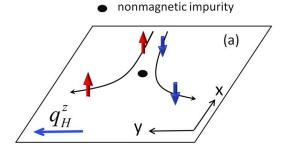
 $\hat{\sigma}_x$ is the Pauli matrix, \hat{I} is the unity matrix, $g_i(\mathbf{r}_1, \mathbf{r}_2)$ is the spin-chirality correlation function of the magnetization, i = x, y, z. It is the function g_i that describes the geometrical properties of the magnetic skyrmion. It contains vector product of magnetic moments (8) and turns to zero for the topologically trivial case of aligned spins.

It appears that the contribution to the cross section $\Sigma_{\alpha\beta}$ (7) favours asymmetrical scattering. Indeed, because of $g_i(\mathbf{r}_1, \mathbf{r}_2) = -g_i(\mathbf{r}_2, \mathbf{r}_1)$ we conclude, that $\Sigma_{\alpha\beta}$ is odd with respect to the scattering angle: $\Sigma_{\alpha\beta}(\theta) = -\Sigma_{\alpha\beta}(-\theta)$. This leads to different scattering rates for scattering to the upper and lower half-planes. This other important properties following from (7) are:

$$\Sigma_{\uparrow\uparrow}(\theta) = \Sigma_{\downarrow\downarrow}(\theta) \qquad \Sigma_{\uparrow\downarrow}(\theta) = \Sigma_{\downarrow\uparrow}(\theta).$$
 (9)

So, regardless of its spin an electron is mostly scattered to a preferred perpendicular direction. From this point of view, the skyrmion effect on the charge transport is similar to an effective magnetic field acting on a spinless particle with the field direction determined by the skyrmion orientation J_z . This is consistent with the adiabatic approximation description. Besides the orbital transverse effect, the magnetic skyrmion also causes spin conversion in the perpendicular direction described by $\Sigma_{\uparrow\downarrow}$. This is the topological spin Hall effect (TSHE) which is not described by the adiabatic approximation.

Let us discuss the phenomenology of the Hall effect for the media containing magnetic skyrmions. An external electric field E_x applied along along x-axis produces an electrical current $j_x^{(0)}$, the perpendicular Hall current j_y is given by $j_y = \rho_{yx} E_x$. The transverse resistivity ρ_{yx} contains, in general, three contributions: $\rho_{yx} = \rho_{yx}^N + \rho_{yx}^4 + \rho_{yx}^T$, where ρ_{yx}^N is the ordinary Hall coefficient, ρ_{yx}^A is the anomalous Hall effect contribution, ρ_{yx}^T is due to the topological Hall effect. The normal Hall coefficient ρ_{yx}^N can usually be determined from resistance measurements in strong magnetic field. The other



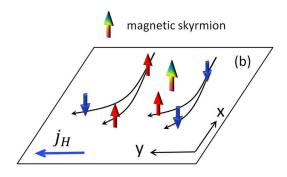


FIG. 2: Different mechanisms of the ρ_{yx} . (a) AHE - skew-scattering. (b) THE - scattering on magnetic skyrmion

two contributions ρ_{yx}^A and ρ_{yx}^T arise from the the internal magnetization. As our theory shows there is a fundamental difference between the two. The microscopic mechanism underlying an anomalous Hall effect (AHE) is separation of electrons with opposite spins by scattering in the opposite perpendicular directions Fig.2(a). When the number of spin-up and spin-down electrons is different, the imbalance in the up and down scattering produces an electrical current in the perpendicular direction. Thus, the observation of AHE essentially requires spin-polarization of the carriers in the sample. On the contrary, the considered THE is driven by the skyrmion orientation $\rho_{yx}^T \sim J_z$ and it is irrelevant to the electron spin polarization. This opens a way to detect the THE experimentally. The systems with $\omega_{ex}\tau_{sk} \leq 1$ have a long spin relaxation time (and large spin diffusion length) compared with strong ferromagnets, this makes it possible to inject the carriers with a certain spin polarization. The topological contribution would manifest itself by the suppressed ρ_{ux} dependence on spin polarization and, in particular, by the appearance of the Hall voltage even for non-polarized carriers. The scattering on a magnetic skyrmion considered above also leads to the topological spin Hall effect (TSHE). The spin-flip terms $\Sigma_{\uparrow\downarrow}$, $\Sigma_{\downarrow\uparrow}$ give rise to the perpendicular spin current $q_y \sim J_z S_z$. This TSHE is in contrast with other known mechanisms of spin-Hall effect where transverse spin current exists independently of the carrier spin polarization.

The expression (7) can be explicitly calculated for a simplified limiting case when the electron wave-length

 λ_F is small compared with the skyrmion size $a \gg \lambda_F$. In this case it is reduced to:

$$\Sigma(\theta) = \frac{(m\alpha_e I n_m)^3 (\pi a)^2}{4\hbar p^5} J_z Q \sin \theta \tag{10}$$

where $\Sigma(\theta) \equiv \Sigma_{\uparrow\uparrow} + \Sigma_{\downarrow\uparrow} = \Sigma_{\downarrow\downarrow} + \Sigma_{\uparrow\downarrow}$ is the cross section (7) summed over spin projections of the final state.

The non-adiabatic approximation considered in this paper is of particular importance for systems with a weak exchange interaction. Let us discuss one example of such system - a II-VI semiconductor macrostructure with a quantum well (QW) doped with Mn or Fe atoms. These magnetic centers are isovalent and therefore electrically neutral in II-VI semiconductors so they interact with mobile charge carriers only by means of exchange interaction. Formation of skyrmions by an artificial triangular lattice of magnetic nano cylinders in a semiconductor QW was earlier proposed in 10, We propose another mechanism of skyrmion formation in a thin semiconductor QW with spin-orbital interaction. Magnetic skyrmion can be formed on the basis of a bound magnetic polaron. An electron coupled to a donor impurity acquires a spin polarization in the presence of background magnetic impurities due to an effective exchange field (bound magnetic polaron). In the presence of Rashba spin-orbit interaction¹⁹ this exchange field gives rise to the nontrivial internal spin configuration²⁰ and the magnetic polaron acquires non-zero winding number Q. Regardless particular mechanism of a magnetic skyrmion or similar topological magnetic structures formation in a semiconductor QW, this system requires the non-adiabatic approach. Indeed, the exchange splitting of an electron state is about $\Delta \sim 2$ meV for typical sheet density of the magnetic centers $n_m \approx 10^{12}~{\rm cm}^{-2}$, so the corresponding quantum transitions frequency is $\omega_s = \Delta/\hbar \approx 2 \cdot 10^{12}~{\rm s}^{-1}$ To estimate the Fermi velocity we take Fermi energy $E_F \approx 10$ meV and the effective mass in CdMnTe $m^* = 0.11 m_0, \ m_0$ being the free electron mass, that makes $v_F \approx 2 \cdot 10^7~{\rm cm/s}.$ With that it takes the time $\tau_{sk} = \approx 2 \cdot 10^{-13}$ for the electron to pass the magnetic skyrmion core of a size of $a \approx 30$ nm. With $\omega_s \tau_{sk} \sim 0.5$ the non-adiabatic approximation is essential for this system.

Considering the AHE and THE in real samples one should along with the magnetic centers account for non-magnetic scatterers. If the conductance of a sample is limited by the non-magnetic scatterers their presence inside the skyrmion core can destroy the coherent scattering on magnetic centers 17,18 . However, for the dilute magnetic semiconductors and other systems with longitudinal conductivity limited by the magnetic impurities or static potential disorder (with a spatial scale exceeding a) the suppression of THE is not expected.

To summarize, we have described the topological Hall effect and spin Hall effect due to elastic scattering of itinerant carriers on a magnetic skyrmion in the non-adiabatic approximation $\omega_s \tau_{sk} \leq 1$. We emphasize that unlike anomalous Hall effect the topological Hall electrical current does not depend on electron spin polarization.

This work has been carried out under the financial support of a Grant from the Russian Science Foundation(Project no.14-12-00255).

- * Electronic address: denisokonstantin@gmail.com
- ¹ H.-B. Braun, Advances in Physics **61**, 1 (2012).
- N. Nagaosa and Y. Tokura, Nature Nanotechnoloy 8, 899 (2013).
- ³ S. Mhlbauer, B. Binz, F. Jonietz, C. Pfleiderer, A. Rosch, A. Neubauer, R. Georgii, and P. Bni, Science **323**, 915 (2009).
- ⁴ W. Jiang, P. Upadhyaya, W. Zhang, G. Yu, M. B. Jungfleisch, F. Y. Fradin, J. E. Pearson, Y. Tserkovnyak, K. L. Wang, O. Heinonen, et al., Science 349, 283 (2015).
- ⁵ T. Skyrme, Nucl. Phys. **31**, 556 (1962).
- ⁶ J. Zang, M. Mostovoy, J. H. Han, and N. Nagaosa, Phys. Rev. Lett. **107**, 136804 (2011).
- ⁷ T. Schulz, R. Ritz, A. Bauer, M. Halder, M. Wagner, C. Franz, C. Pfleiderer, K. Everschor, M. Garst, and A. Rosch, Nat. Phys. 8, 301 (2012).
- ⁸ N. Romming, C. Hanneken, M. Menzel, J. E. Bickel, B. Wolter, K. von Bergmann, A. Kubetzka, and R. Wiesendanger, Science **341**, 636 (2013).
- ⁹ J. Ye, Y. B. Kim, A. J. Millis, B. I. Shraiman, P. Majumdar, and Z. Tešanović, Phys. Rev. Lett. 83, 3737 (1999).
- ¹⁰ P. Bruno, V. K. Dugaev, and M. Taillefumier, Phys. Rev. Lett. **93**, 096806 (2004).
- $^{11}\,$ N. Kanazawa, M. Kubota, A. Tsukazaki, Y. Kozuka, K. S.

- Takahashi, M. Kawasaki, M. Ichikawa, F. Kagawa, and Y. Tokura, Phys. Rev. B **91**, 041122 (2015).
- Y. Li, N. Kanazawa, X. Z. Yu, A. Tsukazaki, M. Kawasaki, M. Ichikawa, X. F. Jin, F. Kagawa, and Y. Tokura, Phys. Rev. Lett. 110, 117202 (2013).
- ¹³ N. Nagaosa, J. Sinova, S. Onoda, A. H. MacDonald, and N. P. Ong, Rev. Mod. Phys. **82**, 1539 (2010).
- Y. Lyanda-Geller, S. H. Chun, M. B. Salamon, P. M. Goldbart, P. D. Han, Y. Tomioka, A. Asamitsu, and Y. Tokura, Phys. Rev. B 63, 184426 (2001).
- ¹⁵ L. N. Oveshnikov, V. A. Kulbachinskii, A. B. Davydov, B. A. Aronzon, I. V. Rozhansky, N. S. Averkiev, K. I. Kugel, and V. Tripathi, Scientific Reports 5, 17158 (2015).
- ¹⁶ C. Franz, F. Freimuth, A. Bauer, R. Ritz, C. Schnarr, C. Duvinage, T. Adams, S. Blügel, A. Rosch, Y. Mokrousov, et al., Phys. Rev. Lett. **112**, 186601 (2014).
- ¹⁷ G. Tatara and H. Kawamura, J. Phys. Soc. of Japan **71**, 2613 (2002).
- ¹⁸ K. Nakazawa and H. Kohno, J. Phys. Soc. of Japan 83, 073707 (2014).
- ¹⁹ K. V. Kavokin, Phys. Rev. B **69**, 075302 (2004).
- ²⁰ K. S. Denisov and N. S. Averkiev, JETP Letters **99**, 467 (2014).