THE BERGMAN ANALYTIC CONTENT OF PLANAR DOMAINS

MATTHEW FLEEMAN AND ERIK LUNDBERG

ABSTRACT. Given a planar domain Ω , the *Bergman analytic content* measures the $L^2(\Omega)$ -distance between \bar{z} and the Bergman space $A^2(\Omega)$. We compute the Bergman analytic content of simply-connected quadrature domains with quadrature formula supported at one point, and we also determine the function $f \in A^2(\Omega)$ that best approximates \bar{z} . We show that, for simply-connected domains, the square of Bergman analytic content is equivalent to *torsional rigidity* from classical elasticity theory, while for multiply-connected domains these two domain constants are not equivalent in general.

1. INTRODUCTION

Recall that, for a bounded domain Ω in \mathbb{C} , the Bergman space $A^2(\Omega)$ is the Hilbert space of functions holomorphic in Ω that satisfy $\int_{\Omega} |f(z)|^2 dA(z) < \infty$. Extending previous studies on the approximation of \bar{z} in analytic function spaces, in [6] the authors introduced the notion of *Bergman analytic content*, defined as the $L^2(\Omega)$ -distance between \bar{z} and the space $A^2(\Omega)$. They showed that the best approximation to \bar{z} is 0 if and only if Ω is a disk, and that the best approximation is $\frac{c}{z}$ if and only if Ω is an annulus centered at the origin.

D. Khavinson and the first author in [5] reduced the problem of finding the best approximation to that of solving a Dirichlet problem in Ω with boundary data $|z|^2$. Using this fact, we will determine the best approximation and Bergman analytic content when Ω is a simply-connected, one-point quadrature domain.

Recall that a bounded domain $\Omega \subset \mathbb{C}$ is called a *quadrature domain* if it admits a formula expressing the area integral of any test function $g \in A^2(\Omega)$ as a finite sum of weighted point evaluations of g and its derivatives:

(1.1)
$$\int_D g(z) dA(z) = \sum_{m=1}^N \sum_{k=0}^{n_m} a_{m,k} g^{(k)}(z_m),$$

where the points $z_m \in \Omega$ and constants $a_{m,k}$ are each independent of g. This class of domains is C^{∞} -dense in the space of domains having a C^{∞} -smooth boundary [2, Thm. 1.7], and the restricted class of quadrature domains for which N = 1 in (1.1) has the same density property. When Ω is a simply-connected quadrature domain with N = 1, the conformal mapping $\phi : \mathbb{D} \to \Omega$ is a polynomial, and by making a translation we may assume that the quadrature formula is supported at $\phi(0) = 0$.

Theorem 1.1. Let $\Omega \subset \mathbb{C}$ be a simply-connected quadrature domain with quadrature formula supported at a single point (say the origin), and let $\phi : \mathbb{D} \to \Omega$ be the (polynomial) conformal map from the unit disk

$$\phi(z) = \sum_{k=1}^{n} a_k z^k.$$

Then the Bergman analytic content $\lambda_{A^2}(\Omega)$ of Ω is given by:

(1.2)
$$\lambda_{A^2}(\Omega) = \pi^{1/2} \left[\sum_{m=1}^{2n-1} \frac{|c_m|^2}{m+1} - \sum_{k=1}^{n-1} k \left| \sum_{j=1}^{n-k} a_{k+j} \overline{a_j} \right|^2 \right]^{1/2},$$

where

$$c_m := \sum_{k+j=m+1} k a_k a_j \qquad 1 \le k, j \le n.$$

Moreover, the best approximation f to \bar{z} is the derivative f = F' of $F = P \circ \phi^{-1}$, where

$$P(\zeta) = \frac{1}{2} \sum_{k=1}^{n} |a_k|^2 + \sum_{k=1}^{n-1} \sum_{j=1}^{n-k} a_{k+j} \overline{a_j} \zeta^k.$$

In [5], the authors characterized domains for which the best approximation to \bar{z} is a polynomial, showing in particular that the only quadrature domain with this property is a disk. On the other hand, Theorem 1.1 reveals that for a large class of quadrature domains the best approximation f has a primitive F that becomes a polynomial in the right coordinate system.

Let Ω be a domain in the plain, bounded by finitely many Jordan curves $\Gamma_0, \ldots, \Gamma_n$, with Γ_0 the outer boundary curve. Then the *torsional rigidity* of Ω equals

(1.3)
$$\rho(\Omega) := \int_{\Omega} |\nabla \nu|^2 \, dA,$$

where ν solves the Dirichlet problem

$$\begin{cases} \Delta \nu = -2 & \text{in } \Omega \\ \nu|_{\Gamma_0} = 0 & , \\ \nu|_{\Gamma_i} = c_i & i = 1, \dots, n \end{cases}$$

where the constants c_i are not known *a priori* but are determined from the conditions

$$\int_{\Gamma_i} \partial_n \nu ds = 2a_i, \qquad i = 1, \dots, n,$$

where ∂_n denotes differentiation in the direction of the outward normal, ds is the arclength element, and a_i is the area enclosed by Γ_i (cf. [1, pp. 63-66]). The function ν is referred to as the "stress function" in elasticity theory, and the torsional rigidity measures the resistance to twisting of a cylindrical beam with cross section Ω . In [5] the inequality

(1.4)
$$\sqrt{\rho(\Omega)} \le \lambda_{A^2}(\Omega)$$

was shown to hold for simply-connected domains. We show that this is an equality for simply-connected domains.

Theorem 1.2. Suppose Ω is a bounded, simply-connected domain. Then $\lambda_{A^2}(\Omega)^2 = \rho(\Omega)$.

Theorem 1.2 led us to notice that some of the methods and examples in the current paper overlap with classical studies of torsional rigidity [7, Ch. 22], and while the explicit formulas in Theorem 1.1 appear to be new, our proof based on conformal mapping is very similar to the procedure described in [7, Sec. 134]. The square of Bergman analytic content is not in general equivalent to torsional rigidity. This follows from explicit computations for doubly-connected domains such as the annulus (see Section 4).

As an extension of Theorem 1.1, it would be interesting to determine the best approximation to \bar{z} and the Bergman analytic content for general quadrature domains. Since the problem again reduces to solving a Dirichlet problem with data $z\bar{z}$, the procedure developed in [3] for solving the Dirichlet problem with rational (in z and \bar{z}) data seems promising.

Outline. We prove Theorem 1.1 in Section 2 and Theorem 1.2 in Section 3. We discuss examples in Section 4. In Section 5, we revisit the class of domains considered in [5] for which the best approximation to \bar{z} is a monomial.

Acknowledgement. We wish to thank Dmitry Khavinson for helpful discussions and valuable feedback. We would also like to acknowledge Jan-Fredrik Olsen who expressed Theorem 1.2 as a conjecture during conversations at the conference "Completeness problems, Carleson measures, and spaces of analytic functions" at Mittag-Leffler.

2. Proof of Theorem 1.1

By the definition of Bergman analytic content, we have $\lambda_{A^2}(\Omega) = \|\overline{z} - f\|_2$, where f is the projection of \overline{z} onto $A^2(\Omega)$. By the Pythagorean theorem we then have that

$$\lambda_{A^2}(\Omega) = \left(\int_{\Omega} |\overline{z}|^2 dA(z) - \int_{\Omega} |f(z)|^2 dA(z)\right)^{1/2}$$
$$= \left(\int_{\mathbb{D}} |\overline{\phi}\phi'|^2 dA - \int_{\mathbb{D}} |f \circ \phi|^2 |\phi'|^2 dA\right)^{1/2}$$

,

where we have changed variables $z = \phi(\zeta)$, $dA(z) = |\phi'(\zeta)|^2 dA(\zeta)$. The first term $\int_{\mathbb{D}} |\overline{\phi}\phi'|^2 dA = \int_{\mathbb{D}} |\phi\phi'|^2 dA$ is simply the square of the Bergman norm of a polynomial $\phi\phi'$:

(2.1)
$$\int_{\mathbb{D}} \left| \overline{\phi} \phi' \right|^2 dA = \pi \sum_{m=1}^{2n-1} \frac{|c_m|^2}{m+1},$$

where

$$c_m := \sum_{k+j=m+1} k a_k a_j \qquad 1 \le k, j \le n,$$

are the coefficients in the expansion of the product $\phi \cdot \phi'$.

In order to compute $\int_{\Omega} |f(z)|^2 dA(z)$, we first find f explicitly. By [5, Thm. 1], f = F', where $u = \operatorname{Re}(F)$ solves the Dirichlet problem

$$\begin{cases} \Delta u &= 0\\ u|_{\partial\Omega} &= \frac{|z|^2}{2} \end{cases}$$

Changing coordinates using the conformal map ϕ , we obtain a harmonic function $\tilde{u} = u \circ \phi$ that solves the following Dirichlet problem in the unit disk:

$$\begin{cases} \Delta \tilde{u} = 0\\ \tilde{u}|_{\mathbb{T}} = \frac{\phi \overline{\phi}}{2} \end{cases}$$

Now, on \mathbb{T} we have that $\phi \overline{\phi} = P(\zeta) + \overline{P(\zeta)}$, where

$$P(\zeta) = \frac{1}{2} \sum_{k=1}^{n} |a_k|^2 + \sum_{k=1}^{n-1} \sum_{j=1}^{n-k} a_{k+j} \overline{a_j} \zeta^k.$$

Since this is a harmonic polynomial, we have that $\tilde{u}(\zeta) = \operatorname{Re}(P(\zeta))$. Thus, $F \circ \phi = P$, and so by the chain rule $(f \circ \phi)(\phi') = p$, where

$$p(\zeta) = P'(\zeta) = \sum_{k=1}^{n-1} k \sum_{j=1}^{n-k} a_{k+j} \overline{a_j} \zeta^{k-1}.$$

9

Calculating the Bergman norm of this polynomial, we find that

(2.2)
$$\int_{\Omega} |f(z)|^2 dA(z) = \int_{\mathbb{D}} |f \circ \phi|^2 |\phi'|^2 dA = \sum_{k=1}^{n-1} k \left| \sum_{j=1}^{n-k} a_{k+j} \overline{a_j} \right|^2.$$

Combining (2.1) and (2.2), the result follows.

3. Proof of Theorem 1.2

Recall that if Ω is a simply connected domain, the torsional rigidity $\rho = \rho(\Omega)$ is given by equation (1.3)

(3.1)
$$\rho = \int_{\Omega} |\nabla \nu|^2 dA,$$

where ν is the unique solution to the Dirichlet problem

$$\begin{cases} \Delta \nu &= -2\\ \nu|_{\partial \Omega} &= 0 \end{cases}.$$

4

Consider the function $u(z) := \nu(z) + \frac{|z|^2}{2}$. Then u solves the Dirichlet problem stated in the proof of Theorem 1.1:

$$\begin{cases} \Delta u &= 0\\ u|_{\partial\Omega} &= \frac{|z|^2}{2} \end{cases}.$$

Thus, $u = \operatorname{Re}(F)$, where f = F' is the best approximation to \overline{z} .

Letting ν denote the torsion function, we have:

$$\begin{split} \rho(\Omega) &= \int_{\Omega} |\nabla \nu|^2 dA \\ &= \int_{\Omega} |2\partial_z \nu|^2 dA \\ &= \int_{\Omega} \left| 2\partial_z u - 2\partial_z \frac{|z|^2}{2} \right|^2 dA \\ &= \int_{\Omega} |F' - \bar{z}|^2 dA \\ &= \int_{\Omega} |\bar{z} - f|^2 dA \\ &= \int_{\Omega} |z|^2 - |f|^2 dA \\ &= \lambda_{A^2}(\Omega)^2, \end{split}$$

and this completes the proof.

4. Examples

4.1. Epicycloids. Let us consider the one-parameter family of domains Ω with conformal map $\phi : \mathbb{D} \to \Omega$, given by $\phi(z) = z + az^n$, with $0 \le a \le 1/n$.

Applying Theorem 1.1, we immediately obtain:

$$\lambda_{A^2}(\Omega) = \sqrt{\frac{\pi \left(1 + 4a^2 + na^4\right)}{2}}.$$

When a = 1/n the domain develops cusps (the case n = 4 is plotted in Figure 4.1). The case n = 2 and a = 1/2 is a cardioid (cf. [8, Sec. 58]).

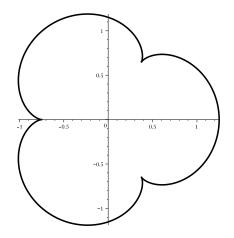


FIGURE 4.1. The epicycloid domain when n = 4, a = 1/4.

4.2. The annulus. The following example shows that Theorem 1.2 does not hold in general for multiply-connected domains. Let $\Omega = \{z : r < |z| < R\}$ be the annulus. The best approximation to \bar{z} in $A^2(\Omega)$ is $f(z) = \frac{C}{z}$, where

$$C = \frac{R^2 - r^2}{2(\log R - \log r)}$$

(cf. [5] and [6]). Following the proof in Section 2, we have that

(4.1)
$$\lambda_{A^2}(\Omega)^2 = \int_{\Omega} |z|^2 - |f|^2 dA.$$

Integrating in polar coordinates we get that

$$\int_{\Omega} |z|^2 dA = \frac{\pi}{2} (R^4 - R^2).$$

and

$$\int_{\Omega} \left| \frac{C}{z} \right|^2 dA = 2\pi C^2 \int_r^R \frac{1}{\rho} d\rho$$
$$= \frac{\pi}{2} \frac{(R^2 - r^2)^2}{\log R - \log r}.$$

Thus, we have that

$$\lambda_{A^2}(\Omega)^2 = \frac{\pi}{2} \left(\left(R^4 - r^4 \right) - \frac{(R^2 - r^2)^2}{\log R - \log r} \right),$$

which is smaller than the torsional rigidity [1, p. 64] of Ω :

$$\rho(\Omega) = \frac{\pi}{2} \left(R^4 - r^4 \right).$$

So we find that neither Theorem 1.2 nor the inequality (1.4) hold for multiply-connected domains.

4.3. The annular region bounded by a pair of confocal ellipses. We consider the region G between two confocal ellipses that is the image of an annulus $\Omega := \{z \in \mathbb{C} : r < |z| < R\}$ under a Joukowski map $\phi(z) = z + \frac{1}{z}$.

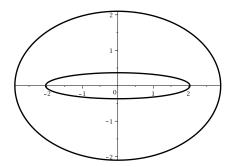


FIGURE 4.2. The annular region G when r = 1.2, R = 2.5.

Following the proof in Section 2, the projection of \overline{z} to the Bergman space is given by f = F', where $u = \operatorname{Re}(F)$ solves the Dirichlet problem

$$\begin{cases} \Delta u &= 0\\ u|_{\partial G} &= \frac{|z|^2}{2} \end{cases}.$$

The function $\tilde{u} = u \circ \phi$ is harmonic and solves the following Dirichlet problem in the annulus $\Omega := \{\zeta \in \mathbb{C} : r < |\zeta| < R\}$:

$$\begin{cases} \Delta \tilde{u} = 0\\ \tilde{u}|_{\partial \Omega} = \frac{\phi \overline{\phi}}{2} \end{cases}$$

We make the ansatz

$$2\tilde{u}(\zeta) = A + B\log|\zeta| + C(\zeta^2 + \bar{\zeta}^2) + D\left(\frac{1}{\zeta^2} + \frac{1}{\bar{\zeta}^2}\right).$$

The boundary condition gives:

$$2\tilde{u}(\zeta) = |\zeta|^2 + \frac{1}{|\zeta|^2} + \frac{\zeta}{\bar{\zeta}} + \frac{\bar{\zeta}}{\zeta}, \quad \text{on } \partial\Omega.$$

Using polar coordinates to parameterize the two circular boundary components $z = re^{i\theta}$ and $z = Re^{i\theta}$, we obtain two equations:

$$A + B\log r + 2\left(Cr^2 + \frac{D}{r^2}\right)\cos(2\theta) = r^2 + \frac{1}{r^2} + 2\cos(2\theta),$$

$$A + B\log R + 2\left(CR^2 + \frac{D}{R^2}\right)\cos(2\theta) = R^2 + \frac{1}{R^2} + 2\cos(2\theta),$$

which implies the system of equations for A, B, C, D

$$Cr^{2} + \frac{D}{r^{2}} = 1,$$

 $CR^{2} + \frac{D}{R^{2}} = 1,$
 $A + B \log R = R^{2} + \frac{1}{R^{2}},$
 $A + B \log r = r^{2} + \frac{1}{r^{2}}.$

Solving this (linear in A, B, C, D) system, we obtain:

$$\begin{split} A &= \frac{-\log r}{\log R - \log r} \left(R^2 + \frac{1}{R^2} \right) + \frac{\log R}{\log R - \log r} \left(r^2 + \frac{1}{r^2} \right), \\ B &= \frac{1}{\log R - \log r} \left(R^2 + \frac{1}{R^2} - r^2 - \frac{1}{r^2} \right), \\ C &= \frac{1}{R^2 + r^2}, \\ D &= \frac{r^2 R^2}{R^2 + r^2}. \end{split}$$

We have

$$(f \circ \phi)\phi' = \frac{B}{2\zeta} + C\zeta - \frac{D}{\zeta^3},$$

and thus the square of the Bergman norm of f is

$$\begin{split} \int_{G} |f(z)|^{2} dA(z) &= \int_{\Omega} |f \circ \phi|^{2} |\phi'|^{2} dA \\ &= \int_{\Omega} \left| \frac{B}{2\zeta} + C\zeta - \frac{D}{\zeta^{3}} \right|^{2} dA \\ &= \frac{\pi}{2} \left(B^{2} (\log R - \log r) + C^{2} (R^{4} - r^{4}) + D^{2} \left(\frac{1}{r^{4}} - \frac{1}{R^{4}} \right) \right). \end{split}$$

The square of the Bergman norm of \bar{z} is

$$\begin{split} \int_{G} |z|^{2} dA(z) &= \int_{\Omega} |\phi\phi'|^{2} dA \\ &= \int_{\Omega} \left| \left(\zeta + \frac{1}{\zeta} \right) \left(1 - \frac{1}{\zeta^{2}} \right) \right|^{2} dA(\zeta) \\ &= \int_{\Omega} \left| \zeta - \frac{1}{\zeta^{3}} \right|^{2} dA(\zeta) \\ &= \frac{\pi}{2} \left(R^{4} - r^{4} + \frac{1}{r^{4}} - \frac{1}{R^{4}} \right). \end{split}$$

Thus, $\lambda_{A^2}(G)^2 = \int_G |z|^2 dA(z) - \int_G |f(z)|^2 dA(z)$ is given by:

$$\frac{\pi}{2} \left(R^4 - r^4 + \frac{1}{r^4} - \frac{1}{R^4} - \frac{1}{\log R - \log r} \left(R^2 + \frac{1}{R^2} - r^2 - \frac{1}{r^2} \right)^2 - 2\frac{R^2 - r^2}{R^2 + r^2} \right).$$

5. Domains for which the best approximation is a monomial

The domains defined by $C\operatorname{Re}(z^n) - |z|^2 + 1 > 0$ represent an interesting class of examples (cf. [5]). These are the domains for which the best approximation to \overline{z} is a monomial, namely, $\frac{Cn}{2}z^{n-1}$. However, as indicated in Figure 5.1, there are values of C for which the set $\{z : C\operatorname{Re}(z^n) - |z|^2 + 1 > 0\}$ does not have a bounded component, and \overline{z} is no longer in $L^2(\Omega)$. Here we address the question of what range of C leads to a bounded component.

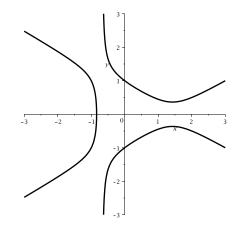


FIGURE 5.1. The region $\{z : \frac{1}{2} \operatorname{Re}(z^3) - |z|^2 + 1 > 0\}$ does not have a bounded component.

Proposition 5.1. The set $\{z : CRe(z^n) - |z|^2 + 1 > 0\}$ has a bounded component whenever

$$C \le \frac{2(n-2)^{\frac{n-2}{2}}}{n^{\frac{n}{2}}}.$$

Proof. Take $z = re^{i\theta}$ and let $f(r, \theta) := C \cos(n\theta)r^n - r^2 + 1$ be the defining function of the domain in polar coordinates. We will show that when

$$C \le \frac{2(n-2)^{\frac{n-2}{2}}}{n^{\frac{n}{2}}}$$

we have $f(R,\theta) \leq 0$ for all θ , where $R = (\frac{2}{nC})^{1/(n-2)}$. Since the region $\{z : C \operatorname{Re}(z^n) - |z|^2 + 1 > 0\}$ clearly contains the origin, this ensures that it has a component entirely contained in the disk |z| < R.

It is enough to show that $f(R, 0) \leq 0$ since we have $f(R, \theta) \leq f(R, 0)$.

The function $F(r) := f(r, 0) = Cr^n - r^2 + 1$, has derivative $F'(r) = Cnr^{n-1} - 2r$, with a critical point at $R = (\frac{2}{nC})^{1/(n-2)}$, which by the first derivative test is a local minimum. Plugging this critical point into F, we find that

$$C\left(\frac{2}{nC}\right)^{n/(n-2)} - \left(\frac{2}{nC}\right)^{2/(n-2)} + 1 \le 0$$

precisely when

$$C \le \frac{2(n-2)^{\frac{n-2}{2}}}{n^{\frac{n}{2}}}$$

References

- [1] Bandle, C., Isoperimetric Inequalities and Applications, Pitman, London, 1980.
- [2] S.R. Bell, Quadrature domains and kernel function zipping, Ark. Mat. 43 (2005), 271-287.
- [3] S.R. Bell, The Dirichlet and Neumann and Dirichlet-to-Neumann problems in quadrature, double quadrature, and non-quadrature domains, Analysis and Mathematical Physics 5 (2015), 113-135.
- [4] P.J. Davis The Schwarz function and its applications, The Mathematical Association of America, New York, The Carus Mathematical Monographs, No. 17., 1974.
- [5] M. Fleeman, D. Khavinson, Approximating \overline{z} in the Bergman space, Contemp. Math., to appear. preprint available at: arXiv:1509.01370v1.
- [6] Z. Guadarrama, D. Khavinson, Approximating z̄ in Hardy and Bergman norms, Banach Spaces of Analytic Function, Contemp. Math., 454, pp. 43-61, Amer. Math. Soc., Providence, RI, 2008.
- [7] N.I. Muskhelishveli, Some Basic Problems of the Mathematical Theory of Elasticity, Springer Science+Business Media Dordrecht, 1977.
- [8] I.S. Sokolnikoff, Mathematical Theory of Elasticity, 2nd Ed., McGraw-Hill, New York, 1956.