FFLO Excitonic State in the Three-Chain Hubbard Model for Ta2NiSe5

Takemi Yamada¹*, Kaoru Domon², and Yoshiaki Ōno²

¹CFIL, Niigata University, Ikarashi, Nishi-ku, Niigata, 950-2181, Japan ²Department of Physics, Niigata University, Ikarashi, Nishi-ku, Niigata, 950-2181, Japan

The three-chain Hubbard model for Ta_2NiSe_5 , known as a candidate material for an excitonic insulator, is investigated over the wide range of the energy gap D between the twofold degenerate conduction bands and the nondegenerate valence band including both semiconducting (D>0) and semimetallic (D<0) cases. In the semimetallic case, the difference in the band degeneracy inevitably causes the imbalance of each Fermi wavenumber, resulting in a remarkable excitonic state characterized by the condensation of excitons with finite center-of-mass momentum q, the so-called Fulde-Ferrell-Larkin-Ovchinnikov (FFLO) excitonic state. With decreasing D corresponding to increasing pressure, the obtained excitonic phase diagram shows a crossover from BEC ($D \ge 0$) to BCS ($D \le 0$) regime, and then shows a distinct phase transition at a certain critical value $D_c(<0)$ from the uniform (q=0) to the FFLO $(q \ne 0)$ excitonic state, as expected to be observed in Ta_2NiSe_5 under high pressure.

Recently, Ta₂NiSe₅ has attracted much attention as a strong candidate for the excitonic insulator (EI) which is characterized by the condensation of excitons and has been argued since about half a century ago. 1-3) Its resistivity indicates that it is a narrow-gap semiconductor with a quasi-onedimensional (1D) structure, where Ni and Ta atoms are arranged in 1D chains.^{4,5)} A structural transition from the orthorhombic to monoclinic phase occurs at $T_c=328 \text{ K.}^{5)}$ below which the magnetic susceptibility shows a gradual drop, and flattening of the valence band top has been observed in the ARPES experiments.^{6,7)} Several theoretical studies^{8–10)} have revealed that the transition can be interpreted as excitonic condensation from a normal semiconductor to the excitonic insulator from a mean-field analysis for the three-chain Hubbard model with electron-phonon coupling^{8,9)} and from a variational cluster approximation for the extended Falicov-Kimball model.10)

Usually, excitonic condensations have been discussed in a narrow-gap semiconductor or a semimetal with slight band overlapping with nondegenerate conduction and valence bands for simplicity, 1-3) where each Fermi wavevector in the semimetallic case coincides to each other as shown in Fig. 1(a). However, the band structure calculation⁸⁾ revealed that twofold degenerate conduction bands exist in Ta₂NiSe₅, originating from two Ta 5d orbitals, while the nondegenerate valence band originates from hybridized Ni 3d and Se 4p orbitals as shown in Fig. 1(c). The difference in the band degeneracy inevitably causes the imbalance of each Fermi wavenumber in the semimetallic case, as shown in Fig. 1(b), where one can expect that the condensation of excitons with finite center-of-mass momentum q takes place, analogous to that of Cooper pairs in Fulde-Ferrell-Larkin-Ovchinnikov (FFLO) superconductivity under an external magnetic field, where the Zeeman splitting causes the imbalance of the Fermi wavenumber for each spin. In fact, several authors have recently discussed the possibility of the FFLO excitonic state in the electron-hole bilayer systems with density imbalance. The purpose of this letter is to clarify what kind of excitonic phase (EP) exists in the semimetallic case of the three-chain Hubbard model for Ta₂NiSe₅, which has not been discussed in the previous theoretical studies that might be realized in experiments under high pressure. The several authors have a superiments under high pressure.

The three-chain Hubbard model for $Ta_2NiSe_5^{8)}$ consists of the twofold degenerate conduction (c) bands from Ta 5d orbitals and the nondegenerate valence (f) band from hybridized Ni 3d and Se 4p orbitals as schematically shown in Figs. 1(b) and 1(c). Its Hamiltonian is explicitly given by

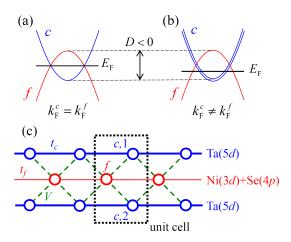


Fig. 1. (Color online) Semimetallic band structures with a negative energy gap D for total electron number n=2 in the cases that both conduction (c) and valence (f) bands are nondegenerate where $k_F^c = k_F^f$ (a), and the c band is twofold degenerate while the f band is nondegenerate where $k_F^c \neq k_F^f$ (b), as expected to be realized in Ta₂NiSe₅ under high pressure. (c) Schematic representation of the three-chain Hubbard model for Ta₂NiSe₅. ⁸⁾

^{*}E-mail address: takemi@phys.sc.niigata-u.ac.jp

 $H = H_0 + H'$ with

$$H_0 = \sum_{k\sigma} \sum_{\alpha=1,2} \epsilon_k^c c_{k\alpha\sigma}^{\dagger} c_{k\alpha\sigma} + \sum_{k\sigma} \epsilon_k^f f_{k\sigma}^{\dagger} f_{k\sigma}, \tag{1}$$

$$H' = V \sum_{i\alpha} \sum_{\sigma\sigma'} \left(c_{i-1\alpha\sigma}^{\dagger} c_{i-1\alpha\sigma} + c_{i\alpha\sigma}^{\dagger} c_{i\alpha\sigma} \right) f_{i\sigma'}^{\dagger} f_{i\sigma'}, \qquad (2)$$

where $c_{k\alpha\sigma}(c_{i\alpha\sigma})$ and $f_{k\sigma}(f_{i\sigma})$ are the annihilation operators for c and f electrons with wavenumber k (site i), spin $\sigma = \uparrow, \downarrow$ and chain degrees of freedom for the c electron $\alpha = 1, 2$. The noninteracting c(f) band dispersion is given by

$$\epsilon_k^{c(f)} = 2t_{c(f)}(\cos k - 1) + (-)D/2,$$

where t_c and t_f are the c and f hopping parameters and set to $t_c = -0.8$ eV and $t_f = 0.4$ eV, respectively, which have been determined in Ref. 8) so as to fit the energy band from the first-principles calculation for Ta₂NiSe₅. D is the energy gap between the c and f bands at k = 0, describing both semiconducting (D > 0) and semimetallic (D < 0) cases. As D is considered to be a decreasing function of pressure, we vary D as a parameter instead of fixing D to 0.2 eV as in Ref. 8) so as to reproduce the first-principles energy band at ambient pressure. In Eq. (2), we consider the intersite c-f Coulomb interaction V which is crucial for the excitonic order as shown below, while we neglect the on-site Coulomb interaction, which can be effectively included in D and/or the chemical potential μ within the mean-field approximation by excluding the magnetic and density-wave-type orders. 8)

Now, we discuss the excitonic order within the mean-field approximation in which H' in Eq. (2) is replaced by

$$H'_{\mathrm{MF}} = \sum_{ka\sigma} \sum_{\alpha=1,2} \left(\Delta(k,q) c^{\dagger}_{k\alpha\sigma} f_{k+q\sigma} + \mathrm{H.c.} \right) + \mathrm{const.}$$

Here the excitonic order parameter $\Delta(k,q) = -\frac{V}{N} \sum_{k'} (1 + e^{i(k-k')}) \langle f_{k'+q\sigma}^{\dagger} c_{k'\alpha\sigma} \rangle$ becomes finite when the condensation of excitonic c-f pairs with center-of-mass momentum q takes place and is assumed to be independent of σ and α for simplicity. Diagonalizing $H_{\rm MF} = H_0 + H_{\rm MF}'$ to yield the mean-field band dispersion

$$E_{k+}^{\text{MF}} = \epsilon_{+}(k,q) \pm \sqrt{\epsilon_{-}^{2}(k,q) + 2|\Delta(k,q)|^{2}}$$
 (3)

with $\epsilon_{\pm}(k,q) = (\epsilon_k^c \pm \epsilon_{k+q}^f)/2$, we obtain the gap equation to determine $\Delta(k,q)$ as

$$\Delta(k,q) = \frac{V}{N} \sum_{k'} (1 + e^{i(k-k')}) \Delta(k',q) g(k',q)$$
 (4)

with $g(k,q) = \frac{1}{2} (f(E_{k,-}^{\text{MF}}) - f(E_{k,+}^{\text{MF}})) / \sqrt{\epsilon_{-}^2(k,q) + 2|\Delta(k,q)|^2}$, where $f(\epsilon) = 1/(e^{(\epsilon-\mu)/k_BT} + 1)$. In Eq. (4), $\Delta(k,q)$ can be rewritten as

$$\Delta(k,q) = \Delta_q^{(0)} + \Delta_q^{(1)} e^{ik} = \Delta_q (1 + e^{ik} e^{-i\phi_q}), \tag{5}$$

where Δ_q is the magnitude of the order parameter and ϕ_q is the relative phase between the nearest-neighbor c-f pair with the c-site to the right of the f-site $\Delta_q^{(0)}$ and that to the left $\Delta_q^{(1)}$. Substituting Eq. (5) into Eq. (4), we obtain the following self-

consistent equations to determine Δ_q and ϕ_q :

$$\chi^{(0)}(q) + |\chi^{(1)}(q)| = 1/V,$$
 (6)

$$\tan \phi_q = \text{Im } \chi^{(1)}(q) / \text{Re } \chi^{(1)}(q),$$
 (7)

where $\chi^{(n)}(q) = \frac{1}{N} \sum_k e^{ikn} g(k,q)$. When we set $q = \phi_q = 0$ in Eqs. (6) and (7), the solution coincides with that in Ref.,⁸⁾ where the semimetallic case (D < 0) responsible for the finite $q(\phi_q)$ solution is not considered.

Generally, Eqs. (6) and (7) yield self-consistent solutions of Δ_q and ϕ_q for various values of q. Therefore, we determine the most stable solution by minimizing the free energy

$$\delta F_q(n, T, \Delta_q, \phi_q) = F_q^{\text{MF}}(n, T, \Delta_q, \phi_q) - F_0(n, T)$$

$$= -\frac{T}{N} \sum_{l} \ln \left(\frac{1 + e^{-(E_{ks}^{\text{MF}} - \mu)/k_B T}}{1 + e^{-(E_{ks}^{\text{MF}} - \mu_0)/k_B T}} \right) + (\mu - \mu_0)n + \frac{8|\Delta_q|^2}{V}$$

w.r.t. the wavenumber q, where F_0 , E_{ks}^0 , and μ_0 are the free energy, the energy band, and the chemical potential for the normal state with $\Delta_q = \phi_q = 0$, respectively, s is the band index, and μ and μ_0 are determined so as to fix the number of electrons per unit cell to $n = n^c + n^f$. Note that the self-consistent Eqs. (6) and (7) can be reproduced by the stationary conditions $\partial \delta F_q / \partial \Delta_q = 0$ and $\partial \delta F_q / \partial \phi_q = 0$ for a given q. In the present study, we set n = 2 and V = 0.4 eV and vary T and D as parameters. Here and hereafter, the energy is measured in units of eV.

Figure 2(a) shows the excitonic phase diagram on the D-Tplane, where the excitonic order with $\Delta_q \neq 0$ is realized for $D \stackrel{<}{_{\sim}} 0.1$ below the transition temperature T_c . In the semiconducting case with a narrow gap between the c and f bands for $0 < D \lesssim 0.1$, the transition from the semiconductor to the EI, i. e., the BEC of excitons, takes place as previously reported in Ref. 8) When the gap D decreases, T_c rapidly increases with increasing carrier density, as expected in the BEC regime. T_c still increases with decreasing D in the semimetallic case with slightly overlapping c and f bands for $-0.06 \stackrel{<}{_{\sim}} D < 0$, where the exciton binding energy $\sim \Delta_q$ is larger than the Fermi energy measured relative to the band edge $\sim |D|/2$. On the other hand, in the semimetallic case with relatively larger c-f band overlapping for $D \lesssim -0.06$ where Δ_q is smaller than |D|/2, the transition from the semimetal to a BCS-like excitonic condensation takes place. In this case, T_c gradually decreases with increasing the band overlapping |D|. Thus, the system shows a BCS-BEC crossover at $D \sim -0.06$, where T_c shows a maximum as shown in Fig. 2(a).

In the semimetallic case with the different c-f band degeneracy, where the band overlapping causes the imbalance of the Fermi wavenumber $k_{\rm F}^c \neq k_{\rm F}^f$, one can expect that the condensation of excitons with finite center-of-mass momentum q takes place, analogous to that of Cooper pairs in FFLO superconductivity under an external magnetic field, where the Zeeman splitting causes the imbalance of the Fermi wavenumber for each spin $k_{\rm F}^\uparrow \neq k_{\rm F}^\downarrow$. In fact, the FFLO excitonic state with $q \neq 0$ is stabilized in a wide parameter region for the semimetallic case as shown in Fig. 2(b), where the wavenum-

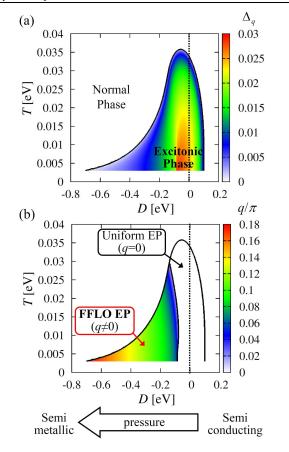


Fig. 2. (Color online) Excitonic phase diagrams of the three-chain Hubbard model for Ta₂NiSe₅ as functions of the energy gap D and temperature T for n=2 and V=0.4 eV, where the magnitudes of the order parameter Δ_q (a) and wavenumber q/π (b) are shown.

ber q for which the free energy δF_q becomes minimum is plotted on the D-T plane. The FFLO EP ($q \neq 0$) is observed for $D \lesssim -0.08$, while the uniform EP (q=0) is observed for $D \gtrsim -0.14$, and the phase boundary between the two is located at $-0.14 \lesssim D \lesssim -0.08$ depending on T.

In Figs. 3(a)-(c), we plot the magnitude of the excitonic order parameter Δ_q , its relative phase ϕ_q , and the wavenumber q for which the free energy δF_q becomes minimum as functions of D for several values of T. In the EP, Δ_q becomes finite and increases (decreases) with decreasing D in the BEC (BCS) regime and then shows a peak in the crossover region. In the FFLO EP, both q and ϕ_q become finite and monotonically increase with decreasing D towards the phase boundary with the normal phase. When approaching the transition from the EP to the normal phase, Δ_q continuously becomes zero, indicating a second-order phase transition. When approaching the transition from the FFLO EP to the uniform EP, both ϕ_a and q continuously become zero at relatively high temperatures of T = 0.01 - 0.03, where the transition is the secondorder, while discontinuously become zero at T = 0.005 where Δ_q also shows a discontinuous jump indicating the first-order phase transition. Detailed calculations indicate that the transi-

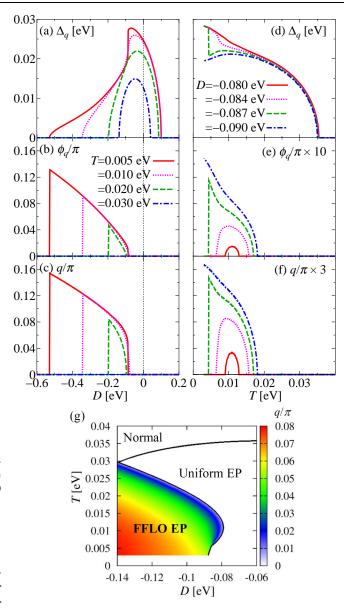


Fig. 3. (Color online) *D*-dependence of the magnitude of the excitonic order parameter Δ_q (a), its relative phase ϕ_q (b), and the wavenumber q/π (c) for several values of *T*. *T*-dependence of Δ_q (d), ϕ_q (e), and q/π (f) for several values of *D*. (g) Enlargement of Fig. 2(b) around the phase boundary between the uniform and FFLO EPs.

tion between the uniform and FFLO EPs is second-order for $T \stackrel{>}{\sim} 0.006$ but first-order for $T \stackrel{<}{\sim} 0.006$, as shown in Fig. 3(g), where a remarkable reentrant transition is observed at the phase boundary between the uniform and FFLO EPs as mentioned in detail below.

To observe the reentrant transition explicitly, we plot the T-dependence of Δ_q , ϕ_q , and q for several values of D in the narrow region of the uniform-FFLO phase boundary with $-0.09 \leq D \leq -0.08$ in Figs. 3(d)-(f), respectively. For D=-0.09, both ϕ_q and q monotonically increase with decreasing T below the critical temperature T=0.018 at which

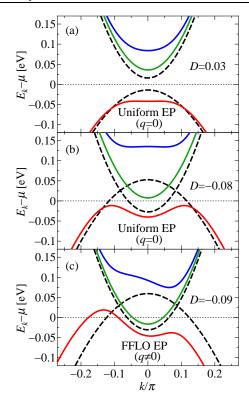


Fig. 4. (Color online) Energy band structures near the chemical potential μ as functions of wavenumber k/π around the Brillouin zone center at T=0.005 eV: (a) EI in the uniform EP for D=0.03 eV, (b) that for D=-0.08 eV and (c) excitonic semimetal in the FFLO EP for D=-0.09 eV.

the second-order phase transition between the uniform and FFLO EPs takes place. For D=-0.08 (-0.084), when T decreases, we observe the reentrant transition at T=0.013 (0.016) from the uniform EP to the FFLO EP and at T=0.009 (0.006) from the FFLO EP to the uniform EP, where both transitions are found to be the second-order. On the other hand, for D=-0.087, when T decreases, we observe the second-order phase transition from the uniform EP to the FFLO EP at T=0.017 but the first-order transition from the FFLO EP to the uniform EP at T=0.004, where Δ_q also shows a discontinuous jump. Around the first-order phase transition, we also confirmed that the free energy δF_q has a double minimum with respect to q (not shown).

A significant difference between the uniform and FFLO excitonic states is the corresponding band dispersion given by Eq. (3), which yields a more explicit form upon using Eq. (5) as

$$E_{k,\pm}^{\rm MF} = \epsilon_{+}(k,q) \pm \sqrt{\epsilon_{-}^{2}(k,q) + 4\Delta_{q}^{2}(1 + \cos(k - \phi_{q}))}. \tag{8}$$

In Figs. 4(a)-(c), the energy band structures near the chemical potential μ are plotted as functions of wavenumber k/π around the Brillouin zone center at T=0.005 eV in the following three specific cases. Figure 4(a) shows the energy band of the EI in the uniform EP with $\Delta_q=0.022$ and $\phi_q=q=0$ for

the semiconducting case with D = 0.03, where the flattening of the valence band top is observed, as shown in the previous theory, 8) which well accounts for the ARPES experiments on Ta₂NiSe₅.^{6,7)} For the EI in the semimetallic case with slight band overlapping with D = -0.08, where $\Delta_q = 0.028$ and $\phi_q = q = 0$ (uniform EP), the valence band top shows a double peak structure [see Fig. 4(b)]. This is caused by the strong hybridization of c and f bands due to the excitonic condensation with large Δ_q . In contrast, in the FFLO EP for D = -0.09eV, where $\Delta_q = 0.020$, $\phi_q/\pi = 0.013$, and $q/\pi = 0.053$, we observe the semimetallic band structure with a marked asymmetry with respect to k = 0 [see Fig. 4(c)]. This is caused by the hybridization of c and f bands with a wavenumber shift q due to the imbalance of the Fermi wavenumber $k_{\rm F}^{\rm J} - k_{\rm F}^{\rm c}$ and also by the nontrivial wavenumber shift due to the relative phase of the order parameter ϕ_q as shown by Eq. (8). Note that the transition between the EI in the uniform EP and the excitonic semimetal in the FFLO EP is first-order at the low temperature T = 0.005 eV as shown in Figs. 3(a)-(g).

In addition to the FFLO state with q > 0 and $\phi_q > 0$ mentioned above, another degenerate FFLO state exists with -q and $\phi_{-q} = -\phi_q$, where the dispersion $E_{k,\pm}^{\rm MF}$ with -q is equivalent to E_{-k+}^{MF} with q as can be seen from Eq. (8). The two degenerate states are categorized into the Fulde-Ferrell (FF) type, in which the order parameter has a homogeneous magnitude but a modulated complex phase factor. This degeneracy may be resolved by various effects in real materials such as surface, impurity, and lattice distortion, resulting in the Larkin-Ovchinnikov (LO) type states in which the order parameter is real and spatially modulated. In fact, in the electron-hole bilayer system with density imbalance, the LO type state has been found to be stabilized in a finite-size system¹³⁾ compared with the FF type state, which was revealed by momentum space calculations^{11,12)} similar to those in the present study. Therefore, discussing the possibility of the LO type excitonic states in the present model will be an interesting future problem.

Here, we briefly discuss the effect of the orthorhombic-to-monoclinic structural transition in Ta₂NiSe₅, which was found to be induced in the EI by taking account of the coupling g between the electron and the uniform shear distortion δ of the chain.⁸⁾ Then, we consider the effect of the same electron-lattice coupling and obtain some preliminary results: the FFLO state is suppressed by δ as it resolves the conduction band degeneracy but survives up to a critical value δ_c , for example, $g\delta_c \sim 0.01$ eV for D = -0.1 eV. Therefore, we expect that the FFLO state with small monoclinic distortion will be realized in semimetallic Ta₂NiSe₅ under high pressure, where the monoclinic phase is suppressed by pressure and finally disappears at a critical pressure.¹⁴⁾ Detailed results with the explicit inclusion of the electron-lattice coupling will be reported in a subsequent paper.

In summary, we have investigated the three-chain Hubbard model for Ta_2NiSe_5 over the wide range of the energy gap D between the twofold degenerate c band and the nondegen-

erate f band and have obtained the excitonic phase diagram on the D-T plane, where the second-order phase transition from the normal phase to the excitonic phase occurs at T_c . There is a peak of T_c in the crossover region between the BEC $(D \stackrel{>}{_{\sim}} 0)$ and BCS $(D \stackrel{<}{_{\sim}} 0)$ regimes. In the semimetallic case with $D < D_c < 0$, where the band overlapping is larger than a critical value $|D_c|$, the imbalance of the c and f Fermi wavenumber due to the difference in the band degeneracy results in the remarkable FFLO excitonic state. This state is characterized by the condensation of excitons with finite center-of-mass momentum q corresponding to the Fermi wavenumber imbalance. The band structure of the FFLO state is asymmetric with respect to k = 0 owing to the wavenumber shift q together with the relative phase of the order parameter ϕ_a , in contrast to the uniform excitonic state with $q = \phi_q = 0$ realized in the semiconducting (D > 0) and slightly band overlapping semimetallic ($D_c < D < 0$) cases. In these cases, flattening or a double peak structure of the valence band top is observed. With decreasing D, corresponding to increasing pressure, the system shows a first-order phase transition from the uniform state to the FFLO state at low temperatures while a second-order phase transition at relatively high temperatures. A reentrant uniform-FFLO-uniform transition is also observed as a function of T for a fixed D around D_c .

In the semiconducting case with D>0, our results regarding the EI are the same as the previous results in Ref., where the orthorhombic-to-monoclinic structural transition in Ta₂NiSe₅ at ambient pressure was well accounted for by the transition from the semiconductor to the EI, which shows the flattening of the valence band top as observed in the ARPES experiments below the transition. The present results for the semimetallic case with D<0 including the FFLO excitonic state have been obtained from a straightforward extension of the semiconducting case and are therefore expected to be realized in Ta₂NiSe₅ under high pressure as D is considered to be a decreasing function of pressure. In fact, Ta₂NiSe₅ becomes semimetallic under high pressure and also shows the orthorhombic-to-monoclinic structural transition, which is suppressed by pressure and finally disappears at the criti-

cal pressure around which superconductivity is observed. (14) Our preliminary calculation with the random phase approximation revealed that the superconductivity occurs due to the enhanced excitonic fluctuation towards the excitonic phase boundary. Explicit results for the superconductivity as well as detailed results for the FFLO excitonic state including thermodynamic, transport, and optical properties will be reported in subsequent papers.

Acknowledgments One of us (Y. Ō) would like to express his sincere thanks to Professor H. Fukuyama for directing his attention to the present problem and for helpful suggestions. We would also like to thank Y. Ohta, T. Kaneko, K. Sugimoto, and J. Ishizuka for valuable comments and discussions. This work was partially supported by a Grant-in-Aid for Scientific Research from the Ministry of Education, Culture, Sports, Science and Technology.

- R. Knox: in "Solid State Physics", ed. F. Seitz and D. Turnbull (Academic Press, New York, 1963), Suppl. 5, p. 1.
- 2) D. Jérome, T. M. Rice, and W. Kohn: Phys. Rev 158 (1967) 462.
- 3) B. I. Halperin and T. M. Rice: Rev. Mod. Phys 40 (1968) 755.
- 4) S. A. Sunshine and J. A. Ibers: Inorg. Chem. 24 (1985) 3611.
- F. J. DiSalvo, C. H. Chen, R. M. Fleming, J. V. Waszczak, R. G. Dunn, S. A. Sunshine, and J. A. Ibers: J. Less-Common Met. 116 (1986) 51.
- Y. Wakisaka, T. Sudayama, K. Takubo, T. Mizokawa, M. Arita, H. Namatame, M. Taniguchi, N. Katayama, M. Nohara, and H. Takagi: Phys. Rev. Lett 103 (2009) 026402.
- Y. Wakisaka, T. Sudayama, K. Takubo, T. Mizokawa, N. L. Saini, M. Arita, H. Namatame, M. Taniguchi, N. Katayama, M. Nohara, and H. Takagi: J. Supercond. Nov. Magn. 25 (2012) 1231.
- T. Kaneko, T. Toriyama, T. Konishi, and Y. Ohta: Phys. Rev. B 87 (2013) 035121.
- K. Sugimoto, T. Kaneko, and Y. Ohta: Phys. Rev. B 93 (2016) 041105(R).
- 10) K. Seki, Y. Wakisaka, T. Kaneko, T. Toriyama, T. Konishi, T. Sudayama, N. L. Saini, M. Arita, H. Namatame, M. Taniguchi, N. Katayama, M. Nohara, H. Takagi, T. Mizokawa, and Y. Ohta: Phys. Rev. B 90 (2014) 155116.
- 11) P. Pieri, D. Neilson, and G. Strinati: Phys. Rev. B 75 (2007) 113301.
- K. Yamashita, K. Asano, and T. Ohashi: J. Phys. Soc. Jpn 79 (2009) 033001.
- 13) J.-X. Zhu and R. Bishop: Phys. Rev. B 81 (2010) 115329.
- 14) K. Matsubayashi: private communication .