ERBlox: Combining Matching Dependencies with Machine Learning for Entity Resolution

Zeinab Bahmani^a, Leopoldo Bertossi^{a,*}, Nikolaos Vasiloglou^b

^aCarleton University, School of Computer Science, Ottawa, Canada ^bLogicBlox Inc., Atlanta, GA 30309, USA

Abstract

Entity resolution (ER), an important and common data cleaning problem, is about detecting data duplicate representations for the same external entities, and merging them into single representations. Relatively recently, declarative rules called *matching dependencies* (MDs) have been proposed for specifying similarity conditions under which attribute values in database records are merged. In this work we show the process and the benefits of integrating four components of ER: (a) Building a classifier for duplicate/non-duplicate record pairs built using machine learning (ML) techniques; (b) Use of MDs for supporting the blocking phase of ML; (c) Record merging on the basis of the classifier results; and (d) The use of the declarative language LogiQL -an extended form of Datalog supported by the LogicBlox platform- for all activities related to data processing, and the specification and enforcement of MDs.

Keywords: Entity resolution, matching dependencies, support-vector machines, classification, Datalog 2010 MSC: 00-01, 99-00

1. Introduction

Entity resolution (ER) is a common and difficult problem in data cleaning that has to do with handling unintended multiple representations in a database of the same external objects. This problem is also known as deduplication, reference reconciliation, merge-purge, etc. Multiple representations lead to uncertainty in data and the problem of managing it. Cleaning the database reduces uncertainty. In more precise terms, ER is about the identification and fusion of database records (think of rows or tuples in tables) that represent the same real-world entity [13, 25]. As a consequence, ER usually goes through two main consecutive phases: (a) detecting duplicates, and (b) merging them into single representations.

Preprint submitted to Journal of LATEX Templates

^{*}Corresponding author

Email address: bertossi@scs.carleton.ca (Leopoldo Bertossi)

For duplicate detection, one must first analyze multiple pairs of records, comparing the two records in them, and discriminating between: *pairs of duplicate records* and *pairs of non-duplicate records*. This classification problem is approached with machine learning (ML) methods, to learn from previously known or already made classifications (a training set for supervised learning), building a *classification model* (a classifier) for deciding about other record pairs [16, 25].

In principle, in ER every two records (forming a pair) have to be compared through the classifier. Most of the work on applying ML to ER work at the record level [41, 16, 17], and only some of the attributes, or their features, i.e. numerical values associated to them, may be involved in duplicate detection. The choice of relevant sets of attributes and features is application dependent.

With a classifier at hand, ER may be a task of quadratic complexity since it requires comparing every two records. To reduce the large number of two-record comparisons, *blocking techniques* are used [45, 9, 32, 50]. Commonly, a single record attribute, or a combination of attributes, the so-called *blocking key*, is used to split the database records into blocks. Next, under the assumption that any two records in different blocks are unlikely to be duplicates, only every two records in a same block are compared for duplicate detection.

Although blocking will discard many record pairs that are obvious nonduplicates, some true duplicate pairs might be missed (by putting them in different blocks), due to errors or typographical variations in attribute values or the rigidity and low sensitivity of blocking keys. More interestingly, similarity between blocking key values alone may fail to capture the relationships that naturally hold in the data and could be used for blocking. Thus, entity blocking based only on similarities of blocking key values may cause low recall. This is a major drawback of traditional blocking techniques.

In this work we consider different and coexisting entities, for example Author and Paper. For each of them, there is a collection of records. For entity Author, records may have the form $\mathbf{a} = \langle name, \ldots, affiliation, \ldots, paper title, \ldots \rangle$; and for Paper entity, records may be of the form $\mathbf{p} = \langle title, \ldots, author name, \ldots \rangle$.¹

Records for different entities may be related via attributes in common and referential constraints, something the blocking mechanism could take advantage of. Blocking can be performed on each of the participating entities, and the way records for an entity, say Author, are placed in blocks may influence the way the records for another entity, say Paper, are assigned to blocks. This is called "collective blocking". Semantic, *relational* information, in addition to that provided by blocking keys for single entities, can be used to state relationships between different entities and their corresponding similarity criteria. So, blocking decision making forms a collective and intertwined process involving several entities. In the end, the records for each individual entity will be placed in blocks associated to that entity.

In our work, collective blocking is based on blocking keys and the enforcement

 $^{^1\}mathrm{For}$ all practical purposes, think of records as database tuples in a single table.

of semantic information about the *relational closeness* of entities Author and Paper, which is captured by a set of *matching dependencies* (MDs) [27]. So, we propose "MD-based collective blocking".

After records are divided in blocks, the proper duplicate detection process starts, and is carried out by comparing every two records in a block, and classifying the pair as "duplicates" or "non-duplicates" using the trained ML model at hand. In the end, records in duplicate pairs are considered to represent the same external entity, and have to be *merged* into a single representation, i.e. into a single record. This second phase is also application dependent. MDs were originally proposed to support this kind of task, and their use in blocking is somehow unexpected.

Matching dependencies are declarative logical rules that tell us under what conditions of similarity between attribute values, any two records must have certain attribute values merged (or matched), i.e. made identical [26, 27]. For example, the MD:

$$Dept_B[Dep] \approx Dept_B[Dep] \rightarrow Dept_B[City] \doteq Dept_B[City]$$
 (1)

tells us that, for any two records for entity (or relation or table) $Dept_B$ that have similar values for attribute Dep, their values for attribute City should be merged, i.e. made the same.

MDs as introduced in [27] do not specify how to merge values. In [11], MDs were extended with *matching functions* (MFs). For a data domain, a MF specifies how to assign a value in common to two values. In this work, we adopt MDs with MFs. In the end, the enforcement of MDs with MFs should produce a duplicate-free instance (cf. Section 2 for more details).

MDs have to be specified in a declarative manner, and at some point enforced, by producing changes on the data. For this purpose, we use the *LogicBlox* platform, a data management system developed by the LogicBlox² company, that is centered around its declarative language, *LogiQL* [31]. *LogiQL* supports relational data management and, among several other features [3], an extended form of Datalog with stratified negation [15]. This language is expressive enough for the kind of MDs considered in this work.³

In this paper, we describe our ERBlox system. It is built on top of the LogicBlox platform, and implements entity resolution (ER) applying LogiQL for the specification and enforcement of MDs, and built-in ML techniques for building the classifier. More specifically, ERBlox has four main components or modules:

(a) MD-based collective blocking: This phase is just about clustering together records that might be duplicates of each other. Additional comparisons between two records between will be performed within block, and never with records from different blocks. Blocking can be used before learning

 $^{^2}$ www.logicblox.com

³For arbitrary sets of MDs, we need higher expressive power [11], such as that provided by answer set programming [4].

a classifier, to ascribe labels (duplicate/non-duplicate or ± 1) to pairs of records that will become training examples, or after the classifier has been learned, with new records in the database that have to be checked for duplication with other records in the database.⁴ It may be the case that two records in a same block may end up not being considered as duplicates of each other. However, through blocking the number of pairwise record comparisons of is reduced.

- (b) ML-based classification model construction: At this point any supervised technique for classification, i.e. for building the mathematical model for classification, could be used. This is the proper machine learning phase. We used the support-vector machine (SVM) approach [21, 48].
- (c) Duplicate detection: Having the new records in the database (as opposed to training examples) already clustered in blocks, this phase is about applying the classification model obtained in the previous phase to new pairs of records, obtaining for each pair the outcome ±1. The classifier could be applied to any two records, or -if blocking techniques have been applied to the database- only to two records in a same block. In our case, we did the latter.
- (d) *MD-based duplicate merging:* The output of the preceding phase is just a set of record-pairs with their newly created labels, ± 1 , indicating that they are duplicates of each other, or not. This last phase merges duplicates into single records. In our case, when and how to merge is specified by matching dependencies, which invoke matching functions to find the values in common to be used in the records created by merging.

The blocking phase, (a) above, uses MDs to specify the blocking strategy. They express conditions in terms of blocking key similarities and also relational closeness -the semantic knowledge- to assign two records to a same block, by making their block identifiers identical. Then, under MD-based collective blocking different records of possibly several related entities are simultaneously assigned to blocks through the enforcement of MDs (cf. Section 5 for details). This is a non-traditional, novel use of MDs, whereas their intended use is the application to proper merging phase, (d) above, [26].

It is important to emphasize that, in our work, MDs *are not* used for the whole ER process, but only in two of the phases above. In principle, the whole ER process could be based only on MDs. However, this would be a complete different problem, in particular, a completely different machine learning problem: the MDs for this application would have to be learned from scratch (implicitly learning similarity relationships and a classifier). Learning MDs is a rather unexplored area of research (cf. [43, 44] for some work in this direction), which is somehow closer to the areas of *rule learning* [29] and discovery of database

⁴In our case, the training data already came with labels. So, blocking was applied to the unlabeled records before, but independently, from the learning and execution of the classifier.

dependencies [40]. With our approach we can leverage, at a particular phase of the ER process, available machine learning techniques that are fully integrated with database management systems, as in the case of *LogicBlox*.

The sets of MDs used in (a) and (d) are different, and play different roles. In both cases, they are application-dependent, and have a canonical representation in the system, as Datalog rules. The MDs are then enforced by applying (running) those rules. Although in general a set of MDs may lead to alternative final instances through its enforcement [11], in our application of MDs both sets of MDs lead to a single instance.

In the case of (a), this means that, for each entity, a unique set of disjoint blocks is generated. The reason is that the combination of the set of MDs and the initial database instance falls into a newly identified, well-behaved class, the *SFAI class*, that we introduce in this work. (The main ideas and intuitions around it are presented in the main body of this paper, but more specific details are given in Appendix A.) In the case of (d), the set of "merge" MDs also leads to a single, duplicate-free instance (as captured by the classifier and the merge MDs). This is because the MDs in the set turn out to be *interaction-free* [11](cf. also Appendix A).

We use LogiQL to declaratively implement the two MD-based components of *ERBlox*. As shown in [4, 6] in general, sets of MDs can be expressed by means of *answer-set programs* (ASPs) [14]. However, both classes of MDs used by *ERBlox* can be expressed by computationally efficient fragments of ASPs, namely Datalog with stratified negation [15], which is supported by LogiQL.

On the machine learning side (item (b) above), the problem is about building and implementing a model for the detection of pairs of duplicate records. The classification model is trained using record-pairs known to be duplicates or non-duplicates. We independently used three established classification algorithms: SVM, *k-nearest neighbor* (K-NN) [20], and *non-parametric Bayes classifier* (NBC) [8]. We used the *Ismion*⁵ implementation of them due to the in-house expertise at LogicBlox. Since the emphasis of this work is on the use of *LogiQL* and MDs, we will refer only to our use of SVM.

For experimentation with the ERBlox system, we used as dataset a snapshot of Microsoft Academic Search (MAS)⁶ that includes 250K authors, 2.5M papers, and a training set. We also used, independently, datasets from DBLP and Cora Citation. The experimental results show that our system improves ER recall and precision over traditional, *standard* blocking techniques [33], where just blocking-key similarities are used. Actually, MD-based collective blocking leads to higher precision and recall on the given datasets.

Our work also shows the integration under a single system of different forms of data retrieval, storage and transformation, on one side, and machine learning techniques, on the other. All this is enabled by the use of optimized Datalog-rule declaration and execution as supported by the *LogicBlox* platform.

⁵http://www.ismion.com

⁶http://academic.research.microsoft.com. As of January 2013.

This paper is structured as follows. Section 2 introduces background on: matching dependencies (including a brief description of the new SFAI class), classification, and collective blocking. A general overview of the *ERBlox* system is presented in Section 3. Specific details about the components of our methodology and *ERBlox* are given and discussed in Sections 4, 5, 6, and 7. Experimental results are shown in Section 8. Sections 9 and 10 present related work and conclusions, respectively. In Appendix A we provide the definitions and more details about relational MDs, the SFAI class, and other classes with the *unique clean instance* property.⁷ This paper is a revised and extended version of [5].

2. Preliminaries

2.1. Matching dependencies

We consider an application-dependent relational schema \mathcal{R} , with a data domain U. For an attribute A, $Dom(A) \subseteq U$ is its domain. We assume predicates do not share attributes, but different attributes may share a domain. An instance D for \mathcal{R} is a finite set of ground atoms of the form $R(c_1, \ldots, c_n)$, with $R \in \mathcal{R}, c_i \in U$. The *active domain* of an instance D, denoted Adom(D), is the finite set of all constants from U that appear in D.

We assume that each entity is represented by a relational predicate, and its tuples or rows in its extension correspond to records for the entity. As in [11], we assume records have unique, fixed, global record identifiers (rids), which are positive integers. This allows us to trace changes of attribute values in records. When records are represented as tuples in a database, which is usually the case, we talk about global tuple identifiers (tids). Record and tuple ids are placed in an extra, first attribute for $R \in \mathcal{R}$ that acts as a key. Then, records take the form $R(t, \bar{c})$, with t the identifier. Sometimes we leave tids and rids implicit. If \mathcal{A} is a sublist of the attributes for a predicate R, $R[\mathcal{A}]$ denotes the restriction of an R-tuple (or the predicate R) to attributes in \mathcal{A} .

MDs are formulas of the form [26, 27]:

$$\varphi \colon \bigwedge_{j} R_1[X_1^j] \approx_j R_2[X_2^j] \longrightarrow \bigwedge_{k} R_1[Y_1^k] \doteq R_2[Y_2^k], \tag{2}$$

where attributes (treated as variables) X_1^j and X_2^j (also Y_1^k, Y_2^k) are comparable, in the sense that they share the same data domain Dom_j on which a binary similarity (i.e., reflexive and symmetric) relation \approx_j is defined. R_1, R_2 could be the same predicate. The MD in (2) states that, for every pair of tuples (one in relation R_1 , the other in relation R_2) where the left-hand side (LHS) of the arrow is true, the attribute values in them on the right-hand side (RHS) have to be made identical. We can consider only MDs with a single identity atom

 $^{^7\}mathrm{The}$ material in Appendix A is all new, but, although important for ERBlox, departs from the main thread of the paper.

(with \doteq) in the RHSs. Accordingly, an explicit formulation of the MD in (2) in classical predicate logic is:⁸

$$\varphi \colon \forall t_1 t_2 \; \forall \bar{x}_1 \bar{x}_2 (R_1(t_1, \bar{x}_1) \land R_2(t_2, \bar{x}_2) \land \bigwedge_j x_1^j \approx_j x_2^j \longrightarrow y_1 \doteq y_2), \quad (3)$$

with $x_1^j, y_1 \in \bar{x}_1, x_2^j, y_2 \in \bar{x}_2$. The t_i are used as variables for tuple IDs. We usually leave the universal quantifiers implicit. $LHS(\varphi)$ and $RHS(\varphi)$ denote the sets of atoms on the LHS and RHS of φ , respectively. $LHS(\varphi)$ contains, apart from similarity atoms, atoms $R_1(t_1, \bar{x}_1)$ and $R_2(t_2, \bar{x}_2)$, which contain all the variables in the MD, including those in the $RHS(\varphi)$. So, similarity and identity atoms in φ involve one variable from predicate R_1 , and one from predicate R_2 .

Example 1. Consider Paper(PID, Title, Year, CID, JID, Keyword, Bl#), a relational predicate representing records for entity Paper. It includes a first attribute for a tuple identifier, and a last indicating the block the tuple (record) has been assigned to. The MD

$$Paper(pid_1, x_1, y_1, z_1, w_1, v_1, bl_1) \land Paper(pid_2, x_2, y_2, z_2, w_2, v_2, bl_2) \land x_1 \approx_{Title} x_2 \land y_1 = y_2 \land z_1 = z_2 \longrightarrow bl_1 \doteq bl_2,$$
(4)

involves a similarity relation on the *Title* attribute, and equality as similarity relation on attributes *Year* and *CID*. The MD specifies that, when the conditions expressed in the LHS are satisfied, the two block values have to be made the same, i.e. the two records should be (re)assigned to the same block.

A dynamic, chase-based semantics for MDs with matching functions (MFs) was introduced in [11], and we briefly summarize it here. Given an initial instance D, the set Σ of MDs is iteratively enforced until they cannot be be applied any further, at which point a resolved instance has been produced.

In order to enforce (the RHSs of) MDs, there are binary matching functions (MFs) \mathfrak{m}_A : $Dom(A) \times Dom(A) \to Dom(A)$; and $\mathfrak{m}_A(a, a')$ is used to replace two values $a, a' \in Dom(A)$ that have to be made identical. For example, for an attribute Address, we might have a MF $\mathfrak{m}_{Address}$, such that $\mathfrak{m}_{Address}$ ("MainSt., Ottawa", "25 Main St.") := "25 MainSt., Ottawa".

MFs are idempotent, commutative, and associative, and then induce a partialorder structure $\langle Dom(A), \preceq_A \rangle$, with: $a \preceq_A a' :\Leftrightarrow \mathfrak{m}_A(a, a') = a'$ [11, 10]. It always holds: $a, a' \preceq_A \mathfrak{m}_A(a, a')$. Actually, the relationship $a \preceq_A a'$ can be thought in terms of *information contents*: a' is at least as informative as a.⁹ This partial order allows to define a partial order \sqsubseteq on instances [11]. Accordingly, when MDs are applied, a chain of increasingly more informative (or less uncertain) instances is generated: $D_0 \sqsubseteq D_1 \sqsubseteq \cdots \sqsubseteq D_{clean}$. In this work, MFs are treated as built-in relations.

⁸Similarity symbols can be treated as regular, built-in, binary predicates, but the identity symbol, \doteq , would be non-classical.

 $^{^9}$ Of course, this claim assumes that MFs locally assign an at least as informative value as both of the two input values. MFs are application dependent.

Given a database instance D and a set of MDs Σ , there may be several resolved instances for D and Σ [11]. However, there is a unique resolved instance if one of the following holds [11, 6]:

- (a) MFs used by Σ are similarity-preserving, i.e., for every $a, a', a'': a \approx a'$ implies $a \approx \mathfrak{m}_A(a', a'')$. When MDs use similarity-preserving MFs, we also say that the MDs are similarity-preserving.
- (b) Σ is *interaction-free*, i.e. no attribute (with its predicate) appears both in a RHS and a LHS of MDs in Σ .

For example, the set $\Sigma_1 = \{R[A] \approx T[B] \rightarrow R[C] \doteq T[D], T[D] \approx S[A] \rightarrow T[A] \doteq S[B]\}$ is not interaction-free due to the presence of attribute T[D]. $\Sigma_2 = \{R[A] \approx T[B] \rightarrow R[C] \doteq T[D], T[A] \approx S[A] \rightarrow T[C] \doteq S[C]\}$ is interaction-free.

(c) The combination of Σ and the initial instance D is similarity-free attribute intersection (we say it is SFAI), if Σ is interaction-free, or, otherwise, for every pair of interacting MDs φ_1, φ_2 in Σ , and, for every $t_1, t_2, t_3 \in D$, it holds $LHS(\varphi_1)$ is not true in instance $\{t_1, t_2\}$ or $LHS(\varphi_2)$ is not true in instance $\{t_2, t_3\}$.

Consider, for example, predicate R(A, B, C), the instance D below, and the set Σ of interacting MDs:

$$\begin{array}{ll} \varphi_1 \colon & R\left[A\right] \approx R\left[A\right] \; \longrightarrow \; R\left[B\right] \doteq R\left[B\right], \\ \varphi_2 \colon & R\left[B\right] \approx R\left[B\right] \; \longrightarrow \; R\left[C\right] \doteq R\left[C\right]. \end{array}$$

R(D)	A	В	C	
t_1	a_1	b_1	c_1	
t_2	a_2	b_2	c_2	
t_3	a_3	b_3	c_3	

Assume that the only similarities that holds in the data domain Uare $a_1 \approx_A a_2$ and $b_1 \approx_B b_4$, with $b_4 \in Dom(B) \smallsetminus Adom(D)$.

Since φ_2 is not applicable in D (i.e. there is no pair of tuples making it true), the combination of Σ and D is SFAI. Notice that $b_1 \approx_B b_4$ does not matter, because there is no tuple in D with b_4 as value for R[B].

With general sets of MDs, different orders of MD enforcements may result in different clean instances, because tuple similarities may be broken during the chase with interacting, non-similarity-preserving MDs, without reappearing again [11]. With SFAI combinations, two similar tuples in the original instance D -or becoming similar along a chase sequence- may have the similarities broken in a chase sequence, but they will reappear later on in the same and the other chase sequences. Thus, different orders of MD enforcements cannot lead in the end to different clean instances.

The SFAI class had not been investigated before. It is a semantic class, as opposed to syntactic, in that there is a dependency upon the initial instance. See Appendix A for more details on this class. The three classes above have the unique clean instance (UCI) property, i.e. iteratively and exhaustively enforcing them leads to a single clean, stable instance. Even more, in these three cases, the single clean instance can be computed in polynomial time in data, i.e. in polynomial time in |D|, the size of the initial instance, leaving the set of MDs as a fixed, external parameter for the computational problem that here receives database instances as inputs.¹⁰

In this work, for collective-blocking purposes, we will introduce and use a new class of MDs, that of *relational MDs*, that extends the class of "classical" MDs introduced earlier in this section. Actually, the three UCI classes of classical MDs listed above can be extended to relational MDs, and preserving the UCI property (cf. Appendix A for more details).

Relational MDs, the SFAI class, and the UCI property are all relevant for this work. However, a detailed analysis of them is somehow beyond the scope of this work. For this reason, and in order not to break the natural flow of the presentation, we provide in Appendix A, mainly for reference, some more details about all these subjects.

2.2. Classification with support-vector models

The support-vector machines technique (SVM) [48] is a form of kernel-based learning. SVM can be used for classifying vectors in an inner-product vector space \mathcal{V} over \mathbb{R} . Vectors are classified in two classes, say with labels 0 or 1. The classification model is a hyper-plane in \mathcal{V} : vectors are classified depending on the side of the hyperplane they fall.

The hyper-plane has to be learned through an algorithm applied to a training set of examples, say $E = \{(\mathbf{e}_1, f(\mathbf{e}_1)), (\mathbf{e}_2, f(\mathbf{e}_2)), (\mathbf{e}_3, f(\mathbf{e}_3)), \dots, (\mathbf{e}_n, f(\mathbf{e}_n))\}$. Here, $\mathbf{e}_i \in \mathcal{V}$, and for the real-valued *feature* (function) $f: f(\mathbf{e}_i) \in \{0, 1\}$.

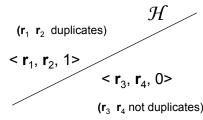


Figure 1: Classification hyperplane

The SVM algorithm finds an optimal hyperplane, \mathcal{H} , in \mathcal{V} that separates the two classes in which the training vectors are classified. Hyperplane \mathcal{H} has an equation of the form $\mathbf{w} \bullet \mathbf{x} + b$, where \bullet denotes the inner product, \mathbf{x} is a vector variable, \mathbf{w} is a weight-vector of real values, and b is a real number. Now, a new

 $^{^{10}}$ In data management it is common to measure computational complexity (in our case, time complexity) in terms of the size of the underlying dataset, which is usually much larger than that of any other ingredient, such as a query, a set of integrity constrains, a set of view definitions, etc. If we bring the sizes of the latter into the complexity analysis, we talk of *combined complexity* [1].

vector \mathbf{e} in \mathcal{V} can be classified as positive or negative depending on the side of \mathcal{H} it lies. This is determined by computing $h(\mathbf{e}) := sign(\mathbf{w} \bullet \mathbf{e} + b)$. If $h(\mathbf{e}) > 0$, \mathbf{e} belongs to class 1; otherwise, to class 0.

It is possible to compute real numbers $\alpha_1, \ldots, \alpha_n$, the coefficients of the "support vectors", such that the classifier h can be computed through: $h(\mathbf{e}) = sign(\sum_i \alpha_i \cdot f(\mathbf{e}_i) \cdot \mathbf{e}_i \bullet \mathbf{e} + b)$ [28].

As Figure 1 shows, in our case, we need to classify *pairs of records*, that is our vectors are of *record-pairs* of the form $\mathbf{e} = \langle r_1, r_2 \rangle$. If $h(\mathbf{e}) = 1$, the classifier returns as output $\langle r_1, r_2, 1 \rangle$, meaning that they two records are duplicates (of each other). Otherwise, it returns $\langle r_1, r_2, 0 \rangle$, meaning that the records are nonduplicates (of each other). For the moment we do not need more than this about the SVM technique.

2.3. Collective blocking

Entity-resolution (and other machine learning tasks) use blocking techniques, to group together input values for further processing. In the case of ER, records that might be duplicates of each other are grouped under a same block, and only records within the same block are compared. Any two records in different blocks will never be declared as duplicates.

Commonly, a single attribute in records, or a combination of attributes, called a *blocking key*, is used to split records into blocks. If two records share the same (or have similar) values for the blocking-key attributes, they are put into the same block. For example, we could block employee records according to the name and the city. If two of them share (or have similar) name and city values, they go to the same block. Additional analysis, or the use of a classifier, will eventually determine if they are duplicates or not.

Blocking keys are rather rigid, and "local", in that they are applied to records for a single entity (other entities may have other blocking keys). Their use may cause low recall. For this reason, it may be useful to apply blocking techniques that take advantage of *additional semantics* and/or *domain knowledge*. Actually, collective blocking creates blocks for different entities by exploiting the relational relationships between entities. Records for different entities are separately, but simultaneously blocked, in interaction. Accordingly, this approach can be called *semantic collective blocking*.

Example 2. Consider two entities, Author and Paper. For each of them, there is a set of records. For Author, they are of the form $\mathbf{a} = \langle name, \ldots, affiliation, \ldots, paper title, \ldots \rangle$, with $\{name, affiliation\}$ the blocking key; and for Paper, records are the form $\mathbf{p} = \langle title, \ldots, author name, \ldots \rangle$, with title the blocking key.

We can block together two Author records on the basis of the similarities of their values for the blocking key, in this case of authors' names and affiliations. (This blocking policy can be specified by means of an MD of the form (4) in Example 1.) However, if two Author records, say $\mathbf{a_2}, \mathbf{a_5}$, have similar names, but not similar affiliations, they will not be assigned to the same block.

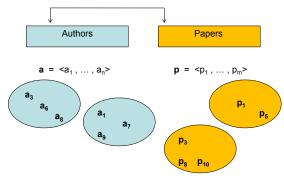


Figure 2: Collective blocking

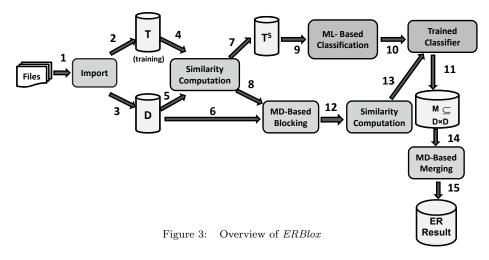
An alternative approach, could create and assign blocks of Author records, and also blocks of Paper records, at the same time, separately for each entity, but in an intertwined process. In this case, the same Author records $\mathbf{a_2}$, $\mathbf{a_5}$, that were assigned to different blocks, may be the authors of papers, represented as Paper records, say $\mathbf{p_3}$, $\mathbf{p_8}$, resp., which have been already be put in the same block (of papers) on the basis of similarities of paper titles (cf. Figure 2). With this additional information, we might assign $\mathbf{a_2}$ and $\mathbf{a_5}$ to the same block.

The additional knowledge comes in two forms: (a) *semantic knowledge*, about the relational relationships between records for different entities, in this case, the reference of paper titles appearing in Author records to paper titles in Paper entities, and (b) "procedural" knowledge that tells us about blocks certain entities have been assigned to. As we will see, MDs allow us to express both, simultaneously. In this case, we will be able to express that "if two papers are in the same block, then the corresponding Author records that have similar author names should be put in the same block too". So, we are blocking Author and Paper entities, separately, but collectively and in interaction. Similarly, and the other way around, we could block Papers records according to the blocking results for their authors (Author records).

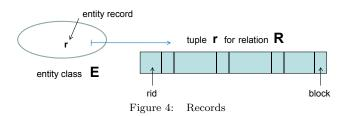
3. Overview of ERBlox

A high-level description of the components and workflow of ERBlox is given in Figure 3. In the rest of this section, numbers in boldface refer to the edges in that figure. ERBlox's main four components are: 1. MD-based collective blocking (path 1, 3, 5, {6,8}), 2. Classification-model construction (all the tasks up to 12, inclusive), 3. Duplicate detection (continues with edge 13), and 4. MD-based merging (previous path extended with 14, 15). All the tasks in the figure, except for the classification model construction (that applying the SVM algorithm), are supported by LogiQL.¹¹

 $^{^{11}{\}rm The}$ implementation of in-house developed ML algorithms as components of the LogicBlox platform is ongoing work.



The initial input data is stored in structured text files, which are initially standardized and free of misspellings, etc. However, there may be duplicates. The general LogiQL program supporting the above workflow contains rules for importing data from the files into the extensions of relational predicates (tables). This is edge **1**. This results in a relational database instance T containing the training data (edge **2**), and instance D to be subject to ER (edge **3**).



Entity records are represented as relational tuples as shown in Figure 4. However, we will keep referring to them as records, and they will be generally denoted with r, r_1, \ldots

The next tasks require similarity computation of pairs of records $\langle r_1, r_2 \rangle$ in T and (separately) in D (edges 4 and 5). Similarity computation is based on two-argument similarity functions on the domain of a record attribute, say $f_i: Dom(A_i) \times Dom(A_i) \rightarrow [0, 1]$, each of which assigns a numerical value to (the comparison of) two values for attribute A_i , in two different records.

These similarity functions, being real-valued functions of the objects under classification, correspond to *features* in the general context of machine learning. They are considered only for a pre-chosen subset of record attributes. Weight-vectors $w(r_1, r_2) = \langle \cdots, w_i(f_i(r_1[A_i], r_2[A_i])), \cdots \rangle$ are formed by applying predefined weights, w_i , on real-valued similarity functions, f_i , on a pair of of values for attributes A_i (edges 4 and 5), as in Figure 5. (For more details on similarity computation see Section 4.)

Some record-pairs in the training dataset T are considered as duplicates and

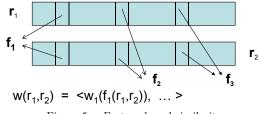


Figure 5: Feature-based similarity

others as non-duplicates, which results (according to path 4, 7) in a "similarityenhanced" training database T^{s} of tuples of the form $\langle r_{1}, r_{2}, w(r_{1}, r_{2}), L \rangle$, with label $L \in \{0, 1\}$. Label L indicates if the two records are duplicates (L = 1) or not (L = 0). These labels are consistent with the corresponding weight vectors. The classifier is trained using T^{s} , leading, through the application of the SVM algorithm, to the classification model (edges 9, 10) to be used for ER.

Blocking is applied to instance D, pre-classifying records into blocks, so that only records in a same block will form input pairs for the trained classification model. Accordingly, two records in a same block may end up as duplicates (of each other) or not, but two records in different blocks will never be duplicates.

We assume each record $r \in D$ has two extra, auxiliary attributes: a unique and global (numerical) record identifier (rid) whose value is originally assigned and never changes; and a block number that initially takes the rid as value. This block number is subject to changes.

For the records in D, similarity measures are used for blocking (see sub-path 5, 8). To decide if two records, r_1, r_2 , go into the same block, the weight-vector $w(r_1, r_2)$ can be used: it can be read off from it if their values for certain attributes are similar enough or not. However, the similarity computations required for blocking may be different from those involved in the computation of the weight-vectors $w(r_1, r_2)$, which are related to the classification model. Either way, this similarity information is used by the *blocking-matching dependencies*, which are pre-declared and domain-dependent.

Blocking-MDs specify and enforce (through their RHSs) that the blocks (block numbers) of two records have to be made identical. This happens when certain similarities between pairs of attribute values appearing in the LHSs of the MDs hold. For example, (4) is a blocking-MD that requires the computation of similarities of string values for attribute *Title*. The similarity-atoms on the LHS of a blocking-MD are considered to be true when the similarity values are above thresholds that have been predefined for blocking purposes only.

Example 3. (ex. 2 cont.) With schema {*Author*(*AID*, *Name*, *PTitle*, *ABlock*), *Paper*(*PID*, *PTitle*, *Venue*, *PBlock*) (including ID and block attributes), the following is a relational MD that captures a blocking policy that is similar to (but

more refined than) that in Example 2:

$$\varphi: \quad Author(t_1, x_1, y_1, bl_1) \land \quad Paper(t_3, y'_1, z_1, bl_4) \land y_1 \approx y'_1 \land$$

$$Author(t_2, x_2, y_2, bl_2) \land \quad Paper(t_4, y'_2, z_2, bl_4) \land y_2 \approx y'_2 \land$$

$$x_1 \approx x_2 \land y_1 \approx y_2 \longrightarrow bl_1 \doteq bl_2, \quad (5)$$

with Author-atoms as "leading atoms" (they contain the identified variables on the RHS). It contains similarity comparisons involving attribute values for both relations Author and Paper. It specifies that when the Author-tuple similarities on the LHS hold, and their papers are similar to those in corresponding Paper-tuples that are in the same block (equality as an implicit similarity is captured by the join variable bl_4), then blocks bl_1, bl_2 have to be made identical. This blocking policy uses relational knowledge (the relationships between Author and Paper tuples), plus the blocking decisions already made about Paper tuples.

We can see from (5) that information about classifications in blocks of records for the entity at hand (Author in this case) and for others entities (Paper in this case) may simultaneously appear as conditions in the LHSs of blocking-MDs. Furthermore, blocking-MDs may involve in their LHSs inter-entity similarity conditions, such as $y_1 \approx y'_1$ in (5)). All this is the basis for our "semanticallyenhanced" collective blocking process.

The *MD*-based collective blocking stage (steps 5, 8, 6) consists in the enforcement of the blocking-MDs on D, which results in database D enhanced with information about the blocks to which the records are assigned. Pairs of records with the same block form *candidate duplicate record-pairs*.

We emphasize that some blocking-MDs, such as (5), are more general than those of the form (2) introduced in [27] or Section 2.1: In their LHSs, they may contain regular database atoms, from more that one relation, that are used to give context to the similarity atoms in the MD, to capture additional relational knowledge. MDs of this kind are called *relational MDs*, and extend the so-called *classical MDs* of Section 2.1. (Cf. Appendix A for more details on relational MDs.)

A unique assignment of blocks to records is obtained after the enforcement of the blocking-MDs. Uniqueness is guaranteed by the properties of the class of MDs we use for blocking. Actually, blocking-MDs will turn out to have the UCI property (cf. Section 2.1). (More details on this are given in Sections 5 and Appendix A.)

After the records have been assigned to blocks, record-pairs $\langle r_1, r_2 \rangle$, with r_1, r_2 in the same block, are considered for the duplicate test. At this point, we proceed as we did for the training data: the weight-vectors $w(r_1, r_2)$, which represent the record-pairs in the "feature vector space", are computed and passed over to the classifier (edges **11**, **12**).¹²

The result of applying the trained ML-based classifier to the record-pairs is a set of triples $\langle r_1, r_2, 1 \rangle$ containing records that come from the same block and

 $^{^{12}}$ Similarity computations are kept in appropriate program predicates. So, similarity values computed before blocking can be reused at this stage, or whenever needed.

are considered to be duplicates. Equivalently, the output is a set $M \subseteq D \times D$ containing pairs of duplicate records (edge **13**). The records in pairs in M are merged by enforcing an application-dependent set of (merge-)MDs (edge **14**). This set of MDs is different from that used for blocking.

Since records have kept their *rids*, we define a "similarity" predicate \approx_{id} on the domain of *rids* as follows: $r_1[rid] \approx_{id} r_2[rid]$ iff $\langle r_1, r_2 \rangle \in M$, i.e. iff the corresponding records are considered to be duplicates by the classifier. We informally denote $r_1[rid] \approx_{id} r_2[rid]$ by $r_1 \approx r_2$. Using this notation, the merge-MDs are usually and informally written in the form: $r_1 \approx r_2 \rightarrow r_1 \doteq r_2$. Here, the RHS is a shorthand for $r_1[A_1] \doteq r_2[A_1] \wedge \cdots \wedge r_1[A_m] \doteq r_2[A_m]$, where A_1, \ldots, A_m are all the record attributes, excluding the first and last, i.e. ignoring the identifier and the block number (cf. Figure 4). Putting all together, merge-MDs take the official form:

$$r_1[rid] \approx_{id} r_2[rid] \longrightarrow r_1[A_1] \doteq r_2[A_1] \land \dots \land r_1[A_m] \doteq r_2[A_m].$$
(6)

Merging at the attribute level, as required by the RHS, uses the predefined and domain-dependent matching functions \mathfrak{m}_{A_i} .

After applying the merge-MDs, a single duplicate-free instance is obtained from D (edge **15**). Uniqueness is guaranteed by the fact that the classes of merge-MDs that we use in our generic approach turn out to be interactionfree. (More details are given in Section 7 and Appendix A. See also the brief discussion in Section 2.1.)

More details about the ERBlox system and our approach to ER are found in the subsequent sections.

4. Datasets and Similarity Computation

We now describe some aspects of the MAS dataset that are relevant for the description of the *ERBlox* system components,¹³ and the way the initial data is processed and created for their use with the LogiQL language of LogicBlox.

4.1. Data files and relational data

In the initial, structured data files, entries (non-relational records) for entity Author relation contain author names and their affiliations. The entries for entity Paper contain: paper titles, years of publication, conference IDs, journal IDs, and keywords. Entries for the PaperAuthor relationship between Paper and Author entities contain: paper IDs, author IDs, author names, and their affiliations. The entries for the Journal and Conference entities contain both short names of the publication venue, their full names, and their home pages.

The dataset is preprocessed by means of Python scripts, in preparation for proper ERBlox tasks. This is necessary because the data gathering methods

 $^{^{13}\}mathrm{We}$ also independently experimented with the DBLP and Cora Citation datasets, but we will concentrate on MAS.

in general, and for the MAS dataset in particular, are often loosely controlled, resulting in out-of-range values, impossible data combinations, missing values, etc. For example, non-word characters are replaced by blanks, some strings are converted into lower case, etc. Not solving these problems may lead to later execution problems and, in the end, to misleading ER results. This preprocessing produces updated structured data files. As expected, there is no ER at this stage, and in the new files there may be many authors who publish under several variations of their names; also the same paper may appear under slightly different titles, etc. This kind of cleaning will be performed with *ERBlox*.

Next, from the data in (the preprocessed) structured files, relational predicates and their extensions are created and computed, by means of a generic Datalog program in LogiQL [3, 31]. For example, these rules are part of the program:

$$_{-file_in(x1, x2, x3)} \longrightarrow string(x1), string(x2), string(x3).$$
(7)

(8)

 $lang: physical: filePath[`_file_in] = "author.csv".$

 $+author(id1, x2, x3) \leftarrow _file_in(x1, x2, x3), string: int64: convert[x1] = id1.$ (9)

Here, (7) is a predicate schema declaration, in this case of the "_file_in" predicate with three string-valued attributes. It is used to automatically store the contents extracted from the source file "author.csv", as specified in (8). In LogiQL in general, metadata declarations use " \rightarrow ". (In LogiQL, each predicate's schema has to be declared, unless it can be inferred from the rest of the program.) Derivation rules, such as (9), use " \leftarrow ", as usual in Datalog. It defines the author predicate, and the "+" in the rule head inserts the data into the predicate extension. The rule also makes the first attribute a tuple identifier.

Figure 6 shows three relational predicates that are created and populated in this way: Author(AID, Name, Affiliation, Bl#), Paper(PID, Title, Year, CID, JID, Keyword, Bl#), PaperAuthor(PID, AID, Name, Affiliation). The (partial) tables show that there may be missing attribute values.

4.2. Features and similarity computation

From the general description of our methodology in Section 3, a crucial component is *similarity computation*. It is needed for: (a) blocking, and (b) building the classification model. Similarity measures are related to *features*, which are numerical functions of the data, more precisely of the values of some specially chosen attributes. Feature selection is a fundamental task in machine learning [22, 46]; going in detail into this subject is beyond the scope of this work. Example 4 shows some specific aspects of this task as related to our dataset.

In relation to blocking, in order to decide if two records, r_1, r_2 in D, go into the same block, similarity of values for certain attributes are computed, those that are appear in similarity conditions in the LHSs of blocking-MDs. All is needed is whether they are similar enough or not, which is determined by predefined numerical thresholds.

Author	A	ID	Name		Affiliatio	n			Bl#	
	6	359	Jean-Pie	rre Olivier de	Ecole de	es Haute	s		659	
	25	546	Olivier d	e Sardan	Recherch	he Scien	tifique		2546	
	6	612	Matthias	Roeckl	German	German Aerospace Center				
	49	994	Matthias	Roeckl	Institute				4994	
	<u> </u>	I				0		I		
- D			1.11			V	CID		-	
Paper	PI.		litle		-	Year	CID	JID	_ ···	
	12	-		tities in West A	frica	1998	179			
	20	05 Il	lness ent	tities in Africa		1998	179			
	76	$59 \mid L$	LR Simi	ilation Environr	nent m3	2007	146			
	19	$05 \mid L$	OLR Simi	lation Environr	nent	2007	146			
					· · · [Keywo	 Bl#			
					ŀ	West A	123			
						Africa,			205	
							tion m3		769	
						Simula			195	
					L	Sintata	00010		100	
PaperAuth	or	PID	AID	Name		Affilia				
		123	659	Jean-Pierre C	Dlivier de	Ecole	des Hau	ıtes		
		205	2546	Olivier de Sai	rdan	Reche	rche Sci	entifiqu	e	
		769	612	Matthias Roed	ckl	Germ	an Aero	space C	Center	
	195 4994 Matthias Roeci				ckl	Institu	ute of C	ommur	ication	

Figure 6: Relation extensions from MAS using LogiQL rules

For model building, similarity values are computed to build the weightvectors, $w(r_1, r_2)$, for records r_1, r_2 from the training data in T. The numerical values in those vectors depend on the values taken by some selected record attributes (cf. Figure 5).

Example 4. (ex. 2 cont.) Bibliographic datasets, such as MAS, have been commonly used for evaluation of machine learning techniques, in particular, classification for ER. In our case, the features chosen in our work for the classification of records for entities Paper and Author from the MAS dataset (and the other datasets) correspond to those previously used in [47, 17]. Experiments in [35] show that the chosen features enhance generalization power of the classification model, by reducing over-fitting.

In the case of Paper-records, if the "journal ID" values are null in both records, but not their "conference ID" values, "journal ID" is not considered for feature computation, because it does not contribute to the recall or precision of the classifier under construction. Similarly, when the "conference ID" values are null. However, the values for "journal ID" and "conference ID" are replaced by "journal full name" and "conference full name" values that are found in Conference- and Journal-records, resp. Attributes *Title*, *Year*, *ConfFullName* or *JourFullName*, and *Keyword* are chosen for feature computation.

For feature computation in the case of Author-records, the *Name* attribute is split in two, the *Fname* and *Lname* attributes, to increase recall and precision of the classifier under construction. Accordingly, features are computed for attributes *Fname*, *Lname* and *Affiliation*.

Once the classifier has been built, also weight-vectors, $w(r_1, r_2)$ are computed as inputs for the classifier, but this time for records from the data under classification (in D).¹⁴

Notice that numerical values, associated to similarities, in a weight-vector $w(r_1, r_2)$ for r_1, r_2 under classification, could be used as similarity information for blocking. However, the attributes and features used for blocking may be different from those used for weight-vectors. For example, in our experiments with the MAS dataset, the classification of Author-records is based on attributes *Fname*, *Lname*, and *Affiliation*. For blocking, the latter is reused as such (cf. MD (13) below), but also the combination of *Fname* and *Lname* is reused, as attribute *Name* in MDs (cf. MDs (13) and (15) below).

There is a class of well-known and widely applied similarity functions that are used in data cleaning and machine learning [19]. For our application with *ERBlox* we used three of them, depending on the attribute domains for the MAS dataset. Long-text-valued attributes, in our case, e.g. for the *Affiliation* attribute, their values are represented as lists of strings. For computing similarities between these kinds of attribute values, the "TF-IDF cosine" measure was used [42]. It assigns low weights to frequent strings and high weights to rare strings. For example, affiliation values usually contain multiple strings, e.g. "Carleton University, School of Computer Science". Among them, some are frequent, e.g. "School", and others are rare, e.g. "Carleton".

For attributes with "short" string values, such as author names, "Jaro-Winkler" similarity was used [34, 51]. This measure counts the characters in common in two strings, even if they are misplaced by a short distance. For example, this measure gives a high similarity value to the pair of first names "Zeinab" and "Zienab". In the MAS dataset, there are many author first names and last names presenting this kind of misspellings.

For numerical attributes, such as publication year, the "Levenshtein distance" was used [37]. The similarity of two numbers is based on the minimum number of operations required to transform one into the other.

As already mentioned in Section 3, these similarity measures are used, but differently, for blocking and the creation and application of the classification algorithm. In the former case, similarity values related to LHSs of blocking-MDs are compared with user-defined thresholds, in essence, making them boolean variables. In the latter case, they are used for computing the similarity vectors, which contain numerical values (in \mathbb{R}). Notice that similarity measures are *not* used beyond the output of the classification algorithm, in particular, not for MD-based record merging.

Similarity computation for ERBlox is done through LogiQL-rules that define the similarity functions. In particular, similarity computations are kept in extensions of program-defined predicates. For example, if the similarity value for the pair of values, a_1, a_2 , for attribute *Title* is above the threshold, a tuple

¹⁴In our experiments, we did not care about null values in records under classification. Learning, inference, and prediction in the presence of missing values are pervasive problems in machine learning and statistical data analysis. Dealing with missing values is beyond the scope of this work.

 $Title-Sim(a_1, a_2)$ is created by the program.

5. MD-Based Collective Blocking

As described in Section 3, the *Block* attribute, *Bl*, in records takes integer numerical values; and before the blocking process starts (or blocking-MDs are enforced), each record in the instance D has a unique block number that coincides with its *rid*. Blocking policies are specified by blocking-MDs, all of which use the same matching function for identity enforcement, given by:

For
$$i, j \in \mathbb{N}$$
, with $j \le i$, $\mathfrak{m}_{Bl}(i, j) := i$. (10)

A blocking MD that identifies block numbers (i.e. makes them identical) in two records (tuples) for database relation R (cf. Figure 4) takes the form:

$$R(\bar{x}_1, bl_1) \wedge R(\bar{x}_2, bl_2) \wedge \psi(\bar{x}_3) \longrightarrow bl_1 \doteq bl_2.$$

$$(11)$$

Here, bl_1 , bl_2 are variables for block numbers, R is a database predicate (representing an entity), the lists of variables \bar{x}_1, \bar{x}_2 stand for all the attributes in R but Bl#, for which variables bl_i are used. The MD in (11) is relational when formula ψ in it is a conjunction of relational atoms plus comparison atoms via similarity predicates; including implicit equalities of block numbers (but not \approx -similarities between block numbers). The variables in $\psi(\bar{x}_3)$ may appear among those in \bar{x}_1, \bar{x}_2 (in R) or in another database predicate or in a similarity atom. We assume that $(\bar{x}_1 \cup \bar{x}_2) \cap \bar{x}_3 \neq \emptyset$. (Cf. Appendix A for more details on relational MDs.)

An example is the MD in (5), where the leading R_1, R_2 -atoms are Author tuples, the extra conjunction contains Paper atoms, non-block-similarities, and an implicit equality of blocks through the shared use of variable bl_4 . There, ψ is $Paper(t_3, y'_1, z_1, bl_4) \land y_1 \approx y'_1 \land Paper(t_4, y'_2, z_2, bl_4) \land y_2 \approx y'_2 \land x_1 \approx$ $x_2 \land y_1 \approx y_2$.

Example 5. These are some of the blocking-MDs used with the MAS dataset. The first two are *classical* blocking-MDs, and the last two are properly *relational* blocking-MDs:

$$\begin{aligned} Paper(pid_{1}, x_{1}, y_{1}, z_{1}, w_{1}, v_{1}, bl_{1}) &\wedge Paper(pid_{2}, x_{2}, y_{2}, z_{2}, w_{2}, v_{2}, bl_{2}) &\wedge (12) \\ & x_{1} \approx_{Title} x_{2} &\wedge y_{1} = y_{2} &\wedge z_{1} = z_{2} &\longrightarrow bl_{1} \doteq bl_{2}. \end{aligned}$$

$$Author(aid_{1}, x_{1}, y_{1}, bl_{1}) &\wedge Author(aid_{2}, x_{2}, y_{2}, bl_{2}) &\wedge (13) \\ Paper(pid_{1}, x_{1}, y_{1}, z_{1}, w_{1}, v_{1}, bl_{1}) &\wedge Paper(pid_{2}, x_{2}, y_{2}, z_{2}, w_{2}, v_{2}, bl_{2}) &\wedge (14) \\ PaperAuthor(pid_{1}, aid_{1}, x'_{1}, y'_{1}) &\wedge PaperAuthor(pid_{2}, aid_{2}, x'_{2}, y'_{2}) &\wedge \\ Author(aid_{1}, x'_{1}, y'_{1}, bl_{3}) &\wedge Author(aid_{2}, x'_{2}, y'_{2}, bl_{3}) &\wedge x_{1} \approx_{Title} x_{2} \\ &\longrightarrow bl_{1} \doteq bl_{2}. \end{aligned}$$

 $\begin{aligned} Author(aid_{1}, x_{1}, y_{1}, bl_{1}) &\wedge Author(aid_{2}, x_{2}, y_{2}, bl_{2}) &\wedge x_{1} \approx_{Name} x_{2} \wedge \end{aligned} (15) \\ PaperAuthor(pid_{1}, aid_{1}, x_{1}, y_{1}) &\wedge PaperAuthor(pid_{2}, aid_{2}, x_{2}, y_{2}) \wedge \\ Paper(pid_{1}, x'_{1}, y'_{1}, z'_{1}, w'_{1}, v'_{1}, bl_{3}) \wedge Paper(pid_{2}, x'_{2}, y'_{2}, z'_{2}, w'_{2}, v'_{2}, bl_{3}) \\ &\longrightarrow bl_{1} \doteq bl_{2}. \end{aligned}$

In informal terms, (12) requires that, for every two Paper entities $\mathbf{p}_1, \mathbf{p}_2$ for which the values for attribute *Title* are similar, and with the same publication year and conference ID, the values for attribute Bl# must be made identical. According to (13), whenever there are similar values for name and affiliation in Author, the corresponding authors should go into the same block.

The relational blocking-MDs in (14) and (15) collectively block Paper and Author entities. According to (14), a blocking-MD for Paper, if two authors are in the same block, their papers \mathbf{p}_1 , \mathbf{p}_2 having similar titles must be in the same block too. Notice that if papers \mathbf{p}_1 and \mathbf{p}_2 have similar titles, but they do not have same publication year or conference ID, we cannot block them together using (12) alone. The blocking-MD (15) for Author is similar to that discussed in Example 3.

For the application-dependent set, Σ^{Bl} , of blocking-MDs we adopt the chasebased semantics [11], which may lead, in general, to several, alternative final instances. In each of them, every record is assigned to a unique block, but now records may share block numbers, which is interpreted as belonging to the same block. In principle, there might be two final instances where the same pair of records is put in the same block in one of them, but not in the other one. However, with a set of the relational blocking-MDs of the form (11) acting on an initial instance D (created with *LogicBlox* as described above), the chasebased enforcement of the MDs results in a single, final instance, D^{Bl} . This is because the combination of the blocking-MDs with the initial instance D turns out to belong to the SFAI class, which has the UCI property (cf. Section 2.1 and Appendix A).

That the initial instance and the blocking-MDs form a SFAI combination is easy to see. In fact, initially the block numbers in tuples (or records) are all different, they are the same as their tids. Now, the only relevant attributes in records (for SFAI membership) are "block attributes", those appearing in RHSs of blocking-MDs (cf. (11)). In the LHSs of blocking-MDs they may appear only in implicit equality atoms. Since all initial block numbers in D are different, no relevant similarity holds in D.

Due to the SFAI property of blocking-MDs in combination with the initial instance, MD enforcement leads to a single instance that can be computed in polynomial time in data, which gives us the hope to use a computationally well-behaved extension of plain Datalog for MD enforcement (and blocking). It turns out that the representation and enforcement of these MDs can be done by means of Datalog with stratified negation [15, 1], which is supported by LogiQL. Stratified Datalog programs have a unique stable model, which can be computed in a bottom-up manner in polynomial time in the size of the

extensional database.¹⁵

In LogiQL, blocking-MDs take the form as Datalog rules:

$$R[\bar{X}_1] = Bl_2, \quad R[\bar{X}_2] = Bl_2 \quad \longleftarrow \quad R[\bar{X}_1] = Bl_1, \quad R[\bar{X}_2] = Bl_2, \quad (16)$$

$$\psi(\bar{X}_3), \quad Bl_1 < Bl_2,$$

subject to the same conditions as for (11). The condition $Bl_1 < Bl_2$ in the rule body corresponds to the use of the MF \mathfrak{m}_{Bl} in (10).

An atom of the form $R[\bar{X}] = Bl$ not only declares Bl as an attribute value for R, but also that predicate R is functional on X [3]: Each record in R can have only one block number.

In addition to the blocking-MDs, we need some auxiliary rules, which we introduce and discuss next. Given an initial instance D and a set of blocking-MDs Σ^{Bl} , the LogiQL-program $\Pi^{Bl}(D)$ that specifies MD-based collective blocking contains the following rules:

- **1.** For every atom $R(rid, \bar{x}, bl) \in D$, the fact $R[rid, \bar{x}] = bl$. That is, initially, the block number, bl, is functionally assigned the value rid.
- **2.** Facts of the form A-Sim (a_1, a_2) , where $a_1, a_2 \in Dom(A)$, the finite attribute domain of an attribute A. They state that the two values are similar, which is determined by similarity computation. (Cf. Section 4.2) for more on similarity computation.)
- **3.** Rules for the blocking-MDs, as in (16).
- 4. Rules specifying older versions of entity records (in relation R) after MDenforcement:

$$R$$
-OldVer $(r, \bar{x}, bl_1) \leftarrow R[r, \bar{x}] = bl_1, R[r, \bar{x}] = bl_2, bl_1 < bl_2.$

Here, variable r stands for the *rid*. Since for each *rid*, r, there could be several atoms of the form $R[r, \bar{x}] = bl$, corresponding to the evolution of the record identified by r through an MD-based chase sequence, the rule specifies as old those versions of the record with a block number that is smaller than the last one obtained for it.

5. Rules that collect the records' latest versions, to form blocks:

$$R$$
-Block $[r, \bar{x}] = bl \leftarrow R[r, \bar{x}] = bl, not R$ -Old $Ver(r, \bar{x}, bl).$

The rule collects R-records that are not old versions.¹⁶

 $^{^{15}\}mathrm{General}$ sets of MDs can be specified and enforced by means of disjunctive, stratified answer set programs, with the possibly multiple resolved instances corresponding to the stable models of the program [4]. These programs can be specialized, via an automated rewriting mechanism, for the SFAI case, obtaining residual programs in Datalog with stratified negation [6]. ¹⁶LogiQL, uses "!" instead of *not* for Datalog negation [3].

Program $\Pi^{Bl}(D)$ as above is a Datalog program with stratified negation (there is no recursion through negation). In computational terms, this means that the program computes old version of records (using negation), and next definitive blocks are computed. As expected from the SFAI property of blocking-MDs in combination with the initial instance, the program has and computes a single model, in polynomial time in the size of the initial instance. From it, the final block numbers of records can be read off.

Example 6. (ex. 5 cont.) We consider only blocking-MDs (12) and (14). The portion of $\Pi^{Bl}(D)$ that does the blocking of records for the Paper entity has the following rules (we follow the numbering used in the generic program):

2. Facts such as:

Title-Sim("Illness entities in West Africa", "Illness entities in Africa"). Title-Sim("DLR Simulation Environment m3", "DLR Simulation Environment").

3. $Paper[pid_1, x_1, y_1, z_1, w_1, v_1] = bl_2, Paper[pid_2, x_2, y_2, z_2, w_2, v_2] = bl_2 \leftarrow Paper[pid_1, x_1, y_1, z_1, w_1, v_1] = bl_1, Paper[pid_2, x_2, y_2, z_2, w_2, v_2] = bl_2, Title-Sim(x_1, x_2), y_1 = y_2, z_1 = z_2, bl_1 < bl_2.$

$$\begin{split} Paper[pid_{1}, x_{1}, y_{1}, z_{1}, w_{1}, v_{1}] &= bl_{2}, Paper[pid_{2}, x_{2}, y_{2}, z_{2}, w_{2}, v_{2}] = bl_{2} \leftarrow \\ Paper[pid_{1}, x_{1}, y_{1}, z_{1}, w_{1}, v_{1}] &= bl_{1}, Paper[pid_{2}, x_{2}, y_{2}, z_{2}, w_{2}, v_{2}] = bl_{2}, \\ Title-Sim(x_{1}, x_{2}), PaperAuthor(pid_{1}, aid_{1}, x'_{1}, y'_{1}), bl_{1} < bl_{2}, \\ PaperAuthor(pid_{2}, aid_{2}, x'_{2}, y'_{2}), Author[aid_{1}, x'_{1}, y'_{1}] = bl_{3}, \\ Author[aid_{2}, x'_{2}, y'_{2}] = bl_{3}. \end{split}$$

- **4.** $Paper-OldVer(pid, x, y, z, w, v, bl_1) \leftarrow Paper[pid, x, y, z, w, v] = bl_1,$ $Paper[pid, x, y, z, w, v] = bl_2, \ bl_1 < bl_2.$
- **5.** $Paper-Block[pid, x, y, z, w, v] = bl \leftarrow Paper[pid, x, y, z, w, v] = bl,$ not Paper-OldVer(pid, x, y, z, w, v, bl).

By restricting the model of the program to attributes PID and Block# of predicate Paper-Block, we obtain blocks: $\{123, 205\}, \{195, 769\}, \ldots$ That is, the papers with *pids* 123 and 205 are blocked together; similarly for those with *pids* 195 and 769, etc.

The execution of the blocking-program $\Pi^{Bl}(D)$ will return in the end, for each entity-relation R a list of subsets of the extension of R in D. These subsets are blocks of R-records. Pairs of records in a same block will be inputs to the classification model, which has to be independently constructed first.

6. Classification Model Construction

For both, the classification model construction and duplicate detection that uses it, weight-vectors for record-pairs have to be computed. The numerical values for these vectors come from features related to similarity comparisons between attribute values for two records r_1, r_2 . Only a subset of record attributes are chosen, those attributes that have strong discriminatory power, to achieve maximum classification recall and precision (cf. Section 4.2).

The input to the SVM algorithm (that will produce the classification model) is a set of tuples of the form $\langle r_1, r_2, w(r_1, r_2), L \rangle$, where r_1, r_2 are records (for the same entity) in the training dataset $T, L \in \{0, 1\}$, and $w(r_1, r_2)$ is the computed weight-vector for the record-pair. In the LogiQL program, that input uses two defined predicates. Predicate TrainLabel has two arguments: One for pairs of rids, r_1r_2 , together, which is called "the vector id" for vector $w(r_1, r_2) = \langle w_1, \ldots, w_n \rangle$, and another to represents label L associated to $w(r_1, r_2)$. Predicate TrainVector contains one argument for vector ids, and n arguments to represent entries w_i in the weight-vectors $w(r_1, r_2)$.

Several ML techniques are accessible from (or within) the *LogicBlox* platform, through the *BloxMLPack* library that provides a generic Datalog interface. Then, *ERBlox* can call a SVM-based classification model constructor, through the general *LogiQL* program.

In particular, the BloxMLPack wraps calls to the machine learning library in a predicate-to-predicate mapping called mlpack, and manages marshalling the inputs and outputs to the machine learning library from/to LogiQL predicates. This is done via special rules in LogiQL that come in two modes: the learning mode (when a model is being learned, in our case, a SVM classification model), and the evaluation mode (when the model is applied, for record-pair classification in our case) [36, 3]. We do not give here the formal syntax and semantics for these rules, but just the gist by means of an example.

Assume that we want to train a SVM-model for Author-record classification. For invoking SVM from LogiQL, a relation InputMatrix[j, i] is needed. It contains tabular data where each column (j) represents a feature of Author-records, while each row *i* represents a vector id for which the tuple $TrainVector(i, w_1, w_2, w_3)$ exists. So, InputMatrix[j, i] represents the value of the feature *j* in the weight-vector *i*. The following rules are used in LogiQl to populate relation InputMatrix: (They involve predicates Feature("Fname"), Feature("Lname"), and Feature("Affiliation"), associated to the three chosen attributes for Authorrecords. They appear in quotes, because they are constants, i.e. attribute names.)

$$\begin{split} InputMatrix[``Fname", i] &= w_1, \ InputMatrix[``Lname", i] &= w_2, \\ InputMatrix[``Affiliation", i] &= w_3 &\longleftarrow \ TrainVector(i, w_1, w_2, w_3), \\ Feature(``Fname"), \ Feature(``Lname"), \ Feature(``Affiliation"). \end{split}$$

The following learning rule learns a SVM model for Author, and stores the resulting model in the predicate SVMsModel(model):

$$SVMsModel(m) \leftarrow mlpack \ll m = SVM(\bar{p}), train \gg InputMatrix[j,i] = v,$$

 $Feature(j), TrainLabel(i,l).$

Here, the head of the rule defines a predicate where the ML algorithm outputs its results, while the body of the rule lists a collection of predicates that supplies data for the ML algorithm. In the above rule, the required parameters \bar{p} for running the SVM algorithm are specified by the user. The above rule is in the training mode.

7. Duplicate Detection and MD-Based Merging

The input to the trained classifier is a set of tuples of the form $\langle r_1, r_2, w(r_1, r_2) \rangle$, where r_1, r_2 are record (ids) in a same block for a relation R, and $w(r_1, r_2)$ is the weight-vector for the record-pair $\langle r_1, r_2 \rangle$. The output is a set of triples of the form $\langle r_1, r_2, 1 \rangle$ or $\langle r_1, r_2, 0 \rangle$.

Using LogiQL rules, the triples $\langle r_1, r_2, 1 \rangle$ form the extension of a defined predicate *R*-Duplicate.

Example 7. (ex. 6 and 4 cont.) Considering the previous Paper-records, the input to the trained classifier consists of: $\langle 123, 205, w(123, 205) \rangle$, with w(123, 205) = [0.8, 1.0, 1.0, 0.7]; and $\langle 195, 769, w(195, 769) \rangle$, with w(195, 769) = [0.93, 1.0, 1.0, 0.5].

In this case, the SVM-based classifier returns $\langle [0.8, 1.0, 1.0, 0.7], 1 \rangle$ and $\langle [0.93, 1.0, 1.0, 0.5], 1 \rangle$. Accordingly, the tuples *Paper-Duplicate*(123, 205) and *Paper-Duplicate*(195, 769) are created.

The extensions of predicates R-Duplicate will be the input to the merging process.

Record merging is carried out through the enforcement of merge-MDs, as described in Section 3, where we showed that they form an *interaction-free* set. Consequently, there is a single instance resulting from their enforcement. These MDs use application-dependent matching functions (MFs), and can be expressed by means of LogiQL rules. Actually, the generic merge-MDs in (6) can be expressed in their Datalog versions by means of the above mentioned R-Duplicate predicates. The RHSs of MDs in (6) have to be expressed in terms of MFs, \mathfrak{m}_{A_i} . All these become ingredients of a Datalog merge-program Π^M .

Example 8. (ex. 4 cont.) Duplicate Paper-records are merged by enforcing the merge-MD:

 $\begin{array}{c} Paper[pid_1] \approx Paper[pid_2] \ \longrightarrow \ Paper[Title, Year, CID, Keyword] \doteq \\ Paper[Title, Year, CID, Keyword]. \end{array}$

The general LogiQL program, Π^M , for MD-based merging contains rules as in **1.-4.** below:

- 1. The ground atoms of the form R-Duplicate (r_1, r_2) mentioned above, and those representing MFs, of the form $\mathfrak{m}_A(a_1, a_2) = a_3$.
- **2.** For an MD $R[r_1] \approx R[r_2] \longrightarrow R[\bar{r}_1] \doteq R[\bar{r}_2]$, the rules:

$$R(r_1, \bar{x}_3), R(r_2, \bar{x}_3) \longleftarrow R\text{-Duplicate}(r_1, r_2), R(r_1, \bar{x}_1), R(r_2, \bar{x}_2),$$
$$\mathfrak{m}(\bar{x}_1, \bar{x}_2) = \bar{x}_3,$$

where $\bar{x}_1, \bar{x}_2, \bar{x}_3$ stand for all attributes of relation R, except for the *rid* and the block number (block numbers play no role in merging). $\mathfrak{m}(\bar{x}_1, \bar{x}_2) = \bar{x}_3$ is just a shorthand to denote the componentwise application of mindividual MFs \mathfrak{m}_{A_i} (cf. (6)).

At the end of the iterative application of these rules, there may be several tuples with different *rids* but identical "tails". Only one of those tuples is kept in the resolved instance.

3. As for the blocking-program $\Pi^{Bl}(D)$ of Section 5, we need rules specifying the old versions of a record:

$$R\text{-}OldVer(r_1, \bar{x}_1) \leftarrow R(r_1, \bar{x}_1), \ R(r_1, \bar{x}_2), \ \bar{x}_1 \prec \bar{x}_2,$$

where \bar{x}_1 stands for all attributes other than *rid* and the block number; and $\bar{x}_1 \prec \bar{x}_2$ means componentwise comparison of values according to the partial orders defined by the MFs. (Recall from Section 2.1, that each application of a MF makes us grow in the information lattice: the highest values are the newest values.)

4. Finally, we introduce rules to collect, in a new predicate *R*-*ER*, the latest version of each record, to build the final resolved instance:

$$R$$
- $ER(r, \bar{x}) \leftarrow R(r, \bar{x}), not R$ - $OldVer(r, \bar{x}).$

This is a stratified Datalog program that computes a single resolved instance in polynomial time in the size of the extensional database, in this case formed by the contents of relations *R*-Duplicate and D.¹⁷

In our application to bibliographic datasets, we used as matching functions "the union case" [10], which was investigated in detail in [11] in terms of MDs. The idea is to treat attribute values as objects, i.e. sets of pairs attribute/value. For example, the address "250 Hamilton Str., Peterbrook, K2J5G3" could be represented as the set { $\langle number, 250 \rangle$, $\langle stName, Hamilton Str. \rangle$, $\langle city, Peterbrook \rangle$ $\langle \text{areaCode}, K2J5G3 \rangle \}$. When two values of this kind are merged, their union is computed. For example, the two strings "250 Hamilton Str., K2J5G3" and "Hamilton Str., Peterbook", represented as objects, are merged into "250 Hamilton Str., Peterbook, K2J5G3" [11]. This generic merge function has the advantage that, in essence, the older pieces of information are preserved, and combined into a more complete value. In this example, the string "250 Hamilton Str., Peterbook, K2J5G3" is more informative than the two strings initial strings, "250 Hamilton Str., K2J5G3" and "Hamilton Str., Peterbook". In the case of two alternative values, the two versions will be kept in the union, which may require some sort of domain-dependent postprocessing, essentially making choices and possibly edits. In any case, working with the union case for matching

 $^{^{17}}$ As with the blocking-programs, the merge-programs can be obtained particularizing the general programs in [4] to the case of interaction-free MDs [6].

dependencies is good enough for our purposes, namely to compare traditional techniques with ours.

We point out that MD-based merging takes care of "transitive cases" produced by the classifier. More precisely, if it returns $\langle r_1, r_2, 1 \rangle$ and $\langle r_2, r_3, 1 \rangle$, but not $\langle r_1, r_3, 1 \rangle$, we still merge r_1, r_3 (even when $r_1 \approx r_3$ does not hold). Indeed, if MD-enforcement first merges r_1, r_2 into the same record, the similarity between r_2 and r_3 still holds (it was pre-computed and stored, and not destroyed by the updating of attribute values of r_2). Then, the merge-MD will be applied to r_3 and the new version of r_2 . Iteratively, r_1, r_2, r_3 will end up having the same attribute values (except for the *rid*).¹⁸

There might be applications where we do *not* want this form of full entity resolution triggered by transitivity. If that is the case, we could use semantic constraints on the ER result (or process). Actually, *negative rules* have been proposed in [49], and discussed in [4] in the context of general answer set programs for MD-based ER. However, the introduction of constraints into Datalog changes the entire picture. Under a common approach, if the intended model of the program does not satisfy the constraint, it is rejected. This is not particularly appealing from the application point of view. An alternative is to transform constraints into non-stratified program rules, which would take us in general to the realm of ASPs [14]. In any case, developing this case in full is outside the scope of this work.

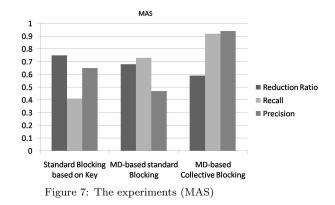
8. Experimental Results

In comparison with *standard blocking* (SB) techniques, our experiments with the MAS dataset show that our approach to ER, in particular, through the use of semantically rich matching dependencies for blocking result in lower *reduction ratio* for blocking, and higher *recall* and *precision* for classification. These are positive results that can also be observed in the experimental results with the DBLP and Cora Citation datasets. Cf. Figures 7, 9, and 8 (more details follow below).

We considered three different blocking techniques, shown, respectively, in the sets of columns in Figure 7: (a) *Standard Blocking* (SB), (b) MD-based Standard Blocking (MDSB), and (c) MD-based Collective Blocking (MDCB), which we now describe:

- (a) According to SB, records are clustered into a same block when they share the identical values for blocking keys [33].
- (b) MDSB generalizes standard blocking through the use of blocking-MDs that consider on the LHS exactly the same attributes (actually, keys) as in SB. However, for some of the attributes, equality is replaced by similarity,

 $^{^{18}}$ Notice that there is certain similarity with the argument around the SFAI case of MDs in Section 5. This not a coincidence: non-interacting MDs form a case of SFAI, for any initial instance.



adding more flexibility and the possibility of increasing the number of two-record comparisons.

For example, the following could be an MD directly representing a blocking-key rule:

$$Author(aid_1, x_1, y_1, bl_1) \land Author(aid_2, x_2, y_2, bl_2) \land x_1 = x_2 \land$$
$$y_1 = y_2 \longrightarrow bl_1 \doteq bl_2;$$

and the following could be a relaxed version of it, a single-relation MD where instead of equalities we now have similarities:

 $\begin{array}{rcl} Author(aid_1, x_1, y_1, bl_1) & \wedge & Author(aid_2, x_2, y_2, bl_2) & \wedge & x_1 \approx_{Name} x_2 & \wedge \\ & & y_1 \approx_{Aff} y_2 & \longrightarrow & bl_1 \doteq bl_2. \end{array}$

In this case we had as many MDs as blocking keys in SB, and they are each, single entity, such as (12) and (13) in Example 5).

(c) MDCB uses, in addition to single-entity blocking-MDs, also multi-relational MDs, such as (14) and (15) in Example 5). In this case, the set of MDs contains all those in MDSB plus properly multi-relational ones.

Reduction ratio refers to the record-blocking task of ER, and is defined by $1 - \frac{S}{N}$, where S is the number of candidate duplicate record-pairs produced by the blocking technique, and N is the total number of possible candidate

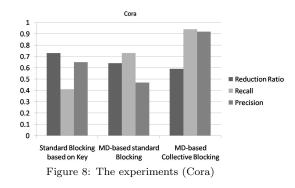
duplicate record-pairs in the entire dataset. If there are n records for an entity, then $N = n \times n$ for that entity.

Reduction ratio is the relative reduction in the number of candidate duplicate record-pairs to be compared. The higher the reduction ratio, the fewer the candidate record-pairs that are generated, but the quality of the generated candidate record-pairs is not considered [18].

That the reduction ratio decreases from left to right in Figure 7 shows that the use of blocking-MDs increasingly captures more potential record-pairs comparisons that would be missed otherwise.

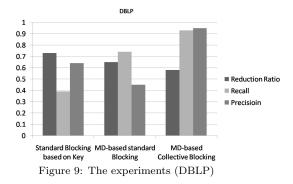
Recall and precision are measures of goodness of the result of the classification task [18], in this case, of record-pairs as *duplicate* (i.e. containing duplicates of each other) or not. Recall is defined by *true positives/(true positives + false negatives)*, whereas precision is defined by *true positives/(true positives + false positives)*.

Higher recall means more true (i.e. duplicate) candidate record-pairs have been actually found; and higher precision, that more of the retrieved candidate duplicate record-pairs are actually true. Since we want high recall and precision, then we prefer a blocking technique that generates a small number of candidates for false positives and false negatives.



Our experiments focused mainly on the recall and precision of the overall results after classification (and before merging). They indirectly allows for the evaluation of the blocking techniques, as well. Actually, recall measures the effectiveness a blocking technique through non-dismissal of true candidate duplicate record-pairs. Similarly, a high precision reflects that the blocking technique generates mostly true candidate duplicate record-pairs. Inversely, a low precision shows a large number of non-duplicate record-pairs is also considered, through blocking, as candidate duplicate record-pairs. We can see that it becomes crucial to verify that filtering out record-pairs by a particular blocking technique does not affect the quality of the results obtained after classification.

All the three above mentioned measures were computed by cross-validation, on the basis of the training data. Approximately 70% of the training data was used for training, and the other 30%, for testing. The MAS dataset includes 250K authors, 2.5M papers, and a training set. For the authors dataset, the training and test sets contain 3,739 and 2,244 cases (author ids), respectively. Figures 7, 9 and 8 show the comparative performances of *ERBlox* with the three forms of blocking mentioned above, for three different datasets. In all cases, the same SVM technique was applied.



In our concrete application domain, standard blocking based on key-equalities of Paper-records of the MAS dataset used attributes *Title*, *Publication Year*, and *Conference ID*, together, as one blocking key. The MD-version of this key, for MD-based standard blocking and MD-based collective blocking, is the MD (12) in Example 5. According to it, if two records have similar titles, with the same publication year and conference ID, they have the same block numbers. Deciding which attribute equalities become similarities is domain-dependent.

Standard blocking based on key-equalities has higher reduction ratio than MD-based standard blocking, i.e. the former generates fewer candidate duplicate record-pairs. Standard blocking also leads to higher precision than MD-based standard blocking, i.e. we can trust more candidate duplicate record-pairs judgements obtained via standard blocking. However, this standard blocking is very conservative, and has a very low rate of recall, i.e. many of the true candidate duplicate record-pairs are not identified as such. All this makes sense since with standard blocking based we only consider equalities of blocking keys, not similarities.

Precision and recall of MD-based collective blocking are higher than the two standard blocking techniques. This emphasizes the importance of MDs that support collective blocking, and shows that blocking based on string similarity alone fails to capture the semantic interrelationships that naturally hold in the data. On the other side, MD-based collective blocking has lower reduction ratio than standard MD-based blocking, which may lead to better ER results, but may impact computational cost: larger blocks may be produced, and then, more candidate duplicate record-pairs become inputs for the classifier. In blocking, this is a common tradeoff that needs to be considered [18].

Overall, the quality of MD-based collective blocking dominates standard blocking, both in its key-based and MD-based forms, for the three datasets.

9. Related Work

An unsupervised clustering-based approach to collective deduplication is proposed in [12]. While traditional deduplication techniques assume that only similarities between attribute values are available, in relational data the entities are assumed to have additional relational information that can be used to improve the deduplication process. This approach falls in the context of *relational learning* [30]. More precisely, in [12], a relationship graph is built whose nodes are the entities (records), and edges indicate entities which co-occur. The graph supports the propagation of similarity information to related entities. In particular, the similarity between two nodes is calculated as the weighted sum of the attribute-value similarity and their relational similarity (as captured through the graph). Experimental results [12] show that this form of *collective deduplication* outperforms traditional deduplication.

The approach to ER in [12] could be seen as implicitly involving collective blocking, where relationships between entities and similarities between attribute values are used to create the blocks of records. However, this form of collective blocking does not take advantage of a declarative, logic-based semantics. In contrast, a *relationship graph* is used for collective deduplication. In our case, semantic information for this task is captured by matching dependencies. Most importantly, the main focus of our approach to ER is MD-based collective blocking. For this reason, our experiments compare this approach with other blocking techniques. A comparison of our whole approach to ER with other (whole) collective approaches to ER, such as that in [12] has to be left for future research. However, the results of such a comparison may not be very eloquent, because our approach is based on crucial intermediate techniques, such as the use of SVM for the classification task, which is somehow orthogonal to the blocking approach.

Dedupalog, a declarative approach to collective entity deduplication in the presence of constraints, is proposed in [2]. Constraints are represented by a form of Datalog language. The focus of this work is unsupervised clustering, where constraints are an additional element. Clusters of records make their elements candidates for merging, but blocking *per se* or the actual merging are not main objectives. However, this kind of clustering could be interpreted as a form of blocking. The additional use of constraints could be seen as a form of *collective clustering*. In [2], equality-generating dependencies were used as hard constraints, and clustering-rules as weak constraints.

Our approach can also be seen as a form of relational learning. However, in our case, the semantic relational information (constraints) are, in some sense, implicitly captured through matching dependencies. Their semantics is nonclassical (it is chase-based as seen in Section 2.1), and involves directly the blocking or merging processes, as opposed to having higher-level logical constraints "compiled" into them. In our case, the proper learning part of the process, i.e. classification-model learning via SVM, is supervised,¹⁹ but it does not use any kind of additional relational knowledge. In this regard, it is worth pointing out to quite recent research proposing supervised ML-techniques for classification that involve semantic knowledge in the form of logical formulas in kernels for kernel-based methods (such as SVM) [23].

Various blocking techniques have been proposed, investigated and applied. See [9, 18, 24, 39, 45] for comprehensive surveys and comparative studies. To the best of our knowledge, existing approaches to blocking are inflexible and limited in that they: (a) allow blocking on only single entity types, in isolation from other entity types, or (b) do not take advantage of valuable domain or semantic knowledge. Possible exceptions are [38, 41]. Collective blocking in [38] disregards blocking keys and creates blocks by considering exclusively the relationships between entities. The relationships correspond to links in a graph connecting entities, and blocks are formed by groping together entities within neighborhoods with a predefined (path) "diameter". Under this approach, in contrast with ours (cf. Example 2), relationships are not declarative, and blocking decisions on one entity do not have a direct, explicit impact on blocking decisions to be made on another related entity.

In [41], similarity of blocking keys and relational relationships are considered for blocking in the context of identification of duplicates (not the merging). However, the semantics of relational relationships (or closeness) between blocking keys and entities is not fully developed.

10. Conclusions

We have shown that matching dependencies, a new class of semantic constraints for data quality and cleaning, can be profitably integrated with traditional ML-methods, in our case for developing classification models for entity resolution. These dependencies play a role not only in their intended goal, that of merging duplicate representations, but also in the record-blocking process that precedes the proper learning task. At that stage they declaratively capture semantic information that can be used to enrich the blocking activity.

MDs declaration and enforcement, data processing in general, and machine learning can all be integrated using the LogiQL language. Actually, all the data extraction, movement and transformation tasks are carried out via LogiQL, a form of extended Datalog supported by the LogicBlox platform.

In this regards it is interesting to mention that Datalog has been around since the early 80s, as a declarative and executable rule-based language for relational databases. It was used mostly in DB research, until recently. In the last few years Datalog has experienced a revival, and many new applications have been found.

LogiQL, in particular, is being extended in such a way it can smoothly interact with optimization and machine learning algorithms, on top of a single

¹⁹We refer to [35] for a discussion on supervised vs. unsupervised approaches.

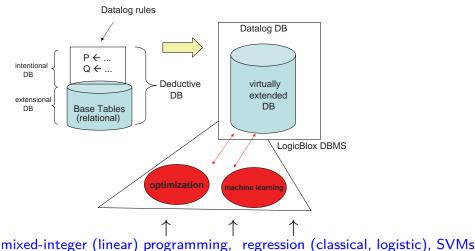


Figure 10: LogiQL and extended LogicBlox

platform. Data for optimization and ML problems stored as "extensions" for a relational database (that is a component of *LogicBlox*), and Datalog predicates. The results of those algorithms can be automatically stored in existing database predicates or newly defined Datalog predicates, for additional computations or query answering. Currently new ML methods are being implemented as components of the *LogicBlox* system (cf. Figure 10).

Our work can be extended in several directions, some of which have been mentioned in previous sections. A most interesting extension would consider the use of more expressive blocking-MDs than those of the form 11. Actually, they could have in their RHSs attributes other than Bl#, the block attributes. As a consequence, blocking-MDs, together with making block numbers identical, would make identical pairs of application-dependent values for some other attributes. Doing this would refine the blocking process itself (modifying the data for the next applications of blocking-MDs), but would also prepare the data for the next task, that of classification for entity resolution.

Acknowledgments: Part of this research was funded by NSERC Discovery Grant #250279-2011, and the NSERC Strategic Network on Business Intelligence (BIN). Z. Bahmani and L. Bertossi are very much grateful for the support from LogicBlox during their internship and sabbatical visit.

References

- Abiteboul, S., Hull, R. and Vianu, V. Foundations of Databases. Addison-Wesley, 1995.
- [2] Arasu, A., Ré, Ch. and Suciu, D. Large-Scale Deduplication with Con-

straints using Dedupalog. Proc. of the 25th International Conference on Data Engineering (ICDE), 2009, pp. 952-963.

- [3] Aref, M., ten Cate, B., Green, T.J., Kimelfeld, B., Olteanu, D., Pasalic, E., Veldhuizen, T. and Washburn, G. Design and Implementation of the LogicBlox System. Proc. of the ACM International Conference on Management of Data (SIGMOD), 2015, pp. 1371-1382.
- [4] Bahmani, Z., Bertossi, L., Kolahi, S. and Lakshmanan, L. Declarative Entity Resolution via Matching Dependencies and Answer Set Programs. Proc. of the Thirteenth International Conference on Principles of Knowledge Representation and Reasoning (KR), 2012, pp. 380-390.
- [5] Bahmani, Z., Bertossi, L. and Vasiloglou, N. ERBlox: Combining Matching Dependencies with Machine Learning for Entity Resolution. Proc. of the 9th International Conference on Scalable Uncertainty Management (SUM), 2015, Springer LNAI 9310, pp. 399-414.
- [6] Bahmani, Z., Bertossi, L., Kolahi, S. and Lakshmanan, L. Declarative Entity Resolution via Matching Dependencies and Answer Set Programs. Extended version of [4]. In preparation, 2016.
- [7] Bahmani, Z. and Bertossi, L. Enforcing Relational Matching Dependencies with Datalog for Entity Resolution. Submitted. Posted as Corr Arxiv Paper cs.DB/1611.06951, 2016.
- [8] Baudat G. and Anouar, F. Generalized Discriminant Analysis using a Kernel Approach. *Neural Computation*, 2000, 12(3):2385-2404.
- [9] Baxter, R., Christen, P. and Churches, T. A Comparison of Fast Blocking Methods for Record Linkage. Proc. ACM SIGKDD Workshop on Data Cleaning, Record Linkage, and Object Identification, 2003, pp. 234-256.
- [10] Benjelloun, O., Garcia-Molina, H., Menestrina, D., Su, Q., EuijongWhang, S. and Widom, J. Swoosh: A Generic Approach to Entity Resolution. *VLDB Journal*, 2009, 18(1):255-276.
- [11] Bertossi, L., Kolahi, S. and Lakshmanan, L. Data Cleaning and Query Answering with Matching Dependencies and Matching Functions. *Th. Comp. Systems*, 2013, 52(3):441-482.
- [12] Bhattacharya, I., Getoor, L. Collective Entity Resolution in Relational Data. ACM Transaction Knowledge Discovery Data, 2007, 1(1):15-51.
- [13] Bleiholder, J. and Naumann, F. Data Fusion. ACM Computing Surveys, 2008, 41(1).
- [14] Brewka, G., Eiter, Th. and Truszczynski, M. Answer Set Programming at a Glance. Commun. ACM, 2011, 54(12):92-103.

- [15] Ceri, S., Gottlob, G. and Tanca, L. Logic Programming and Databases. Springer, 1989.
- [16] Christen, P. and Goiser, K. Quality and Complexity Measures for Data Linkage and Deduplication. In *Quality Measures in Data Mining*, Guillet, F. and Hamilton, H. (eds.), Springer, 2010, pp. 127-151.
- [17] Christen, P. Automatic Record Linkage using Seeded Nearest Neighbour and Support Vector Machine Classification. Proc. of the 14th ACM International Conference on Knowledge Discovery and Data Mining (SIGKDD), 2008, pp. 151-159.
- [18] Christen, P. A Survey of Indexing Techniques for Scalable Record Linkage and Deduplication. *IEEE Transactions in Knowledge and Data Engineering*, 2011, 19(1):1-16.
- [19] Cohen, W. C., Ravikumar, P. D. and Fienberg, S.E. A Comparison of String Metrics for Matching Names and Records. Proc. KDD Workshop on Data Cleaning and Object Consolidation, 2003.
- [20] Cover, T.M. and Hart, P.E. Nearest Neighbor Pattern Classification. IEEE Transactions on Information Theory, 1967, 13(1): 21-27.
- [21] Cristianini, N. and Shawe-Taylor, J. An Introduction to Support Vector Machines and Other Kernel-based Learning Methods. Cambridge Univ. Press, 2000.
- [22] Dash, M. and Liu, H. Feature Selection for Classification. Intelligent Data Analysis, 1997, 1(1-4):131-156.
- [23] Diligenti, M, Gori, M., Maggini, M. and Rigutini, L. Bridging Logic and Kernel Machines. *Machine Learning*, 2012, 86(1):57-88.
- [24] Draisbach, U. and Naumann, F. A Comparison and Generalization of Blocking and Windowing Algorithms for Duplicate Detection. Proc. QDB Workshop at VLDB, 2009, 43-52.
- [25] Elmagarmid, A., Ipeirotis, P. and Verykios, V. Duplicate Record Detection: a Survey. *IEEE Transactions in Knowledge and Data Engineering*, 2007, 19(1):1-16.
- [26] Fan, W. Dependencies Revisited for Improving Data Quality. Proc. of the Twenty-Seventh ACM SIGMOD-SIGACT-SIGART Symposium on Principles of Database Systems (PODS), 2008, pp. 159-170.
- [27] Fan, W., Jia, X., Li, J. and Ma, S. Reasoning about Record Matching Rules. PVLDB, 2009, 2(1):407-418.
- [28] Flach, P. Machine Learning. Cambridge University Press, 2014.

- [29] Fürnkranz, J., Gamberger, D. and Lavrač, N. Foundations of Rule Learning. Springer, 2012.
- [30] Getoor, L. and Taskar, B. (eds.). Introduction to Statistical Relational Learning, MIT Press, 2007.
- [31] Halpin, T. and Rugaber, S. LogiQL: A Query Language for Smart Databases. CRC Press, 2015.
- [32] Herzog, T.N., Scheuren, F.J. and Winkler, W.E. Data Quality and Record Linkage Techniques. Springer, 2007.
- [33] Jaro, M. Advances in Record Linkage Methodology as Applied to Matching the 1985 Census of Tampa. *Journal of the American Statistical Society*, 1989, 84(406):414-420.
- [34] Jaro, M.A. Probabilistic Linkage of Large Public Health Data Files. Journal of Statistics in Medicine, 1995, 14(1):491-498.
- [35] Kopcke, H. and Rahm, E. Frameworks for Entity Matching: a Comparison. Journal of Data and Knowledge Engineering, 2010, 69(2): 197-210.
- [36] LOGICBLOX. Machine Learning Methods in LogicBlox. Release. (User Manual) LogicBlox Inc., September 27, 2012.
- [37] Navarro, G. A Guided Tour to Approximate String Matching. ACM Computing Surveys, 2001, 33(1): 31-88.
- [38] Nin, J., Muntes, V., Martinez-Bazan, N. and Larriba, J. On the Use of Semantic Blocking Techniques for Data Cleansing and Integration. Proc. IDEAS, IEEE Press, 2007, pp. 190-198.
- [39] Papadakis, G., Svirsky, J., Gal, A. and Palpanas, T. Comparative Analysis of Approximate Blocking Techniques for Entity Resolution. *PVLDB*, 2016, 9(9): 684-695.
- [40] Papenbrock, T. and Felix Naumann, F. A Hybrid Approach to Functional Dependency Discovery. Proc. SIGMOD 2016, pp. 821-833.
- [41] Rastogi, V., Dalvi, N.N. and Garofalakis, M.N. Large-scale Collective Entity Matching. PVLDB, 2011, 4(4):208-218.
- [42] Salton, G. and Buckley, C. Term-weighting Approaches in Automatic Text Retrieval. Information Processing and Management, 1988, 24(5): 513-523.
- [43] Song, S. and Chen, L. Discovering Matching Dependencies. Proc. CIKM, 2009, pp. 1421-1424.
- [44] Song, S. and Chen, L. Efficient Discovery of Similarity Constraints for Matching Dependencies. Data & Knowledge Engineering, 2013, 87:146166.

- [45] Steorts, R., Ventura, S., Sadinle, M. and Fienberg, S. A Comparison of Blocking Methods for Record Linkage. Proc. Privacy in Statistical Databases (PSD), Springer LNCS 8744, 2014, pp. 253-268.
- [46] Tang, J., Alelyani,S. and Liu, H. Feature Selection for Classification: A Review. In *Data Classification: Algorithms and Applications*, CRC Press, 2015, pp. 37-64.
- [47] Torvik, I. and Smalheiser, R. Author Name Disambiguation in Medline. ACM Transactions on Knowledge Discovery from Data, 2009, 11(3): 1-29.
- [48] Vapnik, V.N. The Nature of Statistical Learning Theory. 2nd ed., Springer, 2000.
- [49] Whang, S, Benjelloun, O. and Garcia-Molina, H. Generic Entity Resolution with Negative Rules. VLDB Journal, 2009, 18(6):1261-1277.
- [50] Whang, S., Menestrina, D., Koutrika, G., Theobald, M. and Garcia-Molina, H. Entity Resolution with Iterative Blocking. Proc. of the ACM International Conference on Management of Data (SIGMOD), 2009, pp. 219-232.
- [51] Winkler, W. E. The State of Record Linkage and Current Research Problems. Technical Report, U.S. Census Bureau, 1999.

Appendix A. Relational MDs and the UCI Property

Here, we formally extend the class of matching dependencies (MDs) introduced in Section 2.1, which we will call *classical MDs*, to the larger class of *relational MDs*. This extension is motivated by the application of MDs to blocking for entity resolution, but applications can be easily foreseen in other areas where declarative relational knowledge may be useful in combination with matching and merging.

We also identify classes of relational MDs for which a single clean instance exists, no matter how the MDs are enforced, that can be computed through the chase procedure in polynomial time in the size of the database on which the MDs are enforced. We say that the MDs (in some cases in combination with an initial instance) have the *unique clean instance property* (UCI property). More details can be found in [11, 6, 7].

Definition 1. Given a relational schema \mathcal{R} , a *relational MD* is a formula of the form:

$$\varphi \colon \forall t_1 t_2 \bar{t}_3 \; \forall y_1 y_2 \bar{x}_1 \bar{x}_2 \bar{x} \; (R_1(t_1, y_1, \bar{x}_1) \land R_2(t_2, y_2, \bar{x}_2) \land \psi(\bar{t}_3, \bar{z}) \\ \longrightarrow y_1 \doteq y_2). \tag{A.1}$$

Here, $R_1, R_2 \in \mathcal{R}$, the \bar{x}_i , etc. are lists of variables, and the y_i are single variables, the t_i are tid variables, and the \bar{t}_i are lists of tid variables. $R_1(t_1, y_1, \bar{x}_1)$,

 $R_2(t_2, y_2, \bar{x}_2)$, are the *leading atoms*. Formula $\psi(\bar{t}_3, \bar{z})$ is a conjunction of similarity atoms and relational atoms (with predicates in \mathcal{R}), with $\bar{z} \cap (\bar{x}_1 \cup \{y_1\}) \neq \emptyset$, $\bar{z} \cap (\bar{x}_2 \cup \{y_2\}) \neq \emptyset$.

It is worth comparing classical MDs in (3) with this extended form. Here, the arguments in the *relational part* of the MD, namely in $\psi(\bar{t}_3, \bar{z})$, interact via variables in common (joins) with the arguments in the leading atoms.

Example 9. (ex. 2 cont.) For schema Author(Name, Aff, PapTitle, Bl#), Paper(PTitle, Kwd, Venue, Bl#), the following is a (properly) relational MD:

$$\varphi: \underline{Author(t_1, x_1, y_1, p_1, bl_1)} \land \underline{Author(t_2, x_2, y_2, p_2, bl_2)} \land x_1 \approx x_2 \land$$

$$Paper(t_3, p'_1, z_1, w_1, bl_4) \land Paper(t_4, p'_2, z_2, w_2, bl_4) \land p_1 \approx p'_1 \land p_2 \approx p'_2$$

$$\longrightarrow bl_1 \doteq bl_2. \tag{A.2}$$

Here, the leading atoms are underlined. They contain the two variables that appear in the identification atom on the RHS. Notice that there is an implicit similarity atom (an equality) represented by the use of the shared (join) variable bl_4 .

The chase-based semantics developed for classical MDs can be applied to relational MDs, without any relevant change: the new relational conditions on the RHSs have to be made true when MDs are enforced.

On the classical side of MDs (cf. Section 2.1), two special classes of MDs were identified: similarity-preserving MDs, and interaction-free (IF) MDs. They have the UCI property. On the relational side of MDs, similarity-preserving MDs (i.e. that use similarity-preserving matching functions) are clearly UCI, because only new additional conditions have to be verified before enforcing an MD. We proceed now to generalize the interaction-free class to the relational case, and prepare the ground for introducing a new class of relational MDs, the SFAI class.

Definition 2. (a) For a relational MD φ , $ALHS(\varphi)$ denotes the sets of attributes (with their predicates) appearing in similarity atoms in its LHS. $ARHS(\varphi)$ denotes the set of attributes appearing in the identity atom (with \doteq) in its RHS.²⁰ (Notice from (A.1) that variables y_1, y_2 in the RHS have implicit predicates, say $R_1[Y_1], R_2[Y_2]$.)

(b) A set of relational MDs Σ is *interaction-free* (IF) if, for every $\varphi_1, \varphi_2 \in \Sigma$, $ALHS(\varphi_1) \cap ARHS(\varphi_2) = \emptyset$. Here, φ_1 and φ_2 can be the same.

In Example 9, $ALHS(\varphi) = \{Author[Name], Author[PTitle], Paper[PTitle], Paper[PTitle], Paper[Bl#]\}$ and $ARHS(\varphi) = \{Author[Bl#]\}$. Since $ALHS(\varphi) \cap ARHS(\varphi) = \emptyset$, $\Sigma = \{\varphi\}$ is IF.

²⁰We are making a distinction with $LHS(\varphi)$ and $RHS(\varphi)$ that denote the set of *atoms* in the LHS and RHS side of φ , respectively.

For the same reasons as for similarity-preserving relational MDs, enforcing IF sets of relational MDs on an initial instance results in a single clean instance that can be computed in polynomial time in the size of the initial instance. Accordingly, set of IF relational MDs have the UCI property.

The class of relational MDs we will introduce next requires its combination with the initial instance.

Definition 3. Let Σ be a set of relational MDs and D an initial instance. The combination of Σ and D is *similarity-free attribute intersection* (sometimes we simply say that (Σ, D) is SFAI) if one of the following holds: (below φ_1, φ_2 can be the same)

(a) There are no $\varphi_1, \varphi_2 \in \Sigma$, with $ALHS(\varphi_2) \cap ARHS(\varphi_1) \neq \emptyset$, i.e., Σ is *interaction-free*.

(b) For every $\varphi_1, \varphi_2 \in \Sigma$ and attribute $R[A] \in ALHS(\varphi_2) \cap ARHS(\varphi_1)$, it holds: If $S_1, S_2 \subseteq D$ with $R(\bar{c}) \in S_1 \cap S_2$, then $LHS(\varphi_1)$ is not true in S_1 or $LHS(\varphi_2)$ is not true in S_2 .²¹

In condition (b) above, S_1 and S_2 could be the same. Notice that condition (b) is checked only against the initial instance, and not on later instances obtained along a chase sequence. Since the SFAI notion depends on instances, we consider SFAI to be a semantic class, as opposed to the two syntactic ones we considered before in this section.

In general, different orders of MD enforcements may result in different clean instances, because tuple similarities may be broken during the chase with interacting MDs and non-similarity-preserving MFs, without reappearing again [11]. Intuitively, with SFAI combinations, two similar tuples in the original instance D-or becoming similar along a chase sequence- may have the similarities broken in a chase sequence, but they will reappear later on in the same and the other chase sequences. Thus, different orders of MD enforcements cannot lead in the end to different clean instances. This behavior can be better appreciated in Example 10 below.

As expected, the notion of SFAI class can be applied to classical MDs. Notice that for a classical MD, the LHS of an MD is verified against pairs of tuples from the instance. Thus, for a set of classical MDs, S_1 and S_2 in condition (b) of Definition 3 take the form $\{t_1, t_2\}$ and $\{t_2, t_3\}$, respectively.

Remark 1. A combination formed by a set of classical MDs Σ and an instance D is SFAI if there are no $\varphi_1, \varphi_2 \in \Sigma$, with $ALHS(\varphi_2) \cap ARHS(\varphi_1) \neq \emptyset$, or, otherwise, for every $\varphi_1, \varphi_2 \in \Sigma$ and attribute $R[A] \in ALHS(\varphi_2) \cap ARHS(\varphi_1)$ it holds: If $t_1, t_2, t_3 \in D$, then $LHS(\varphi_1)$ is not true in $\{t_1, t_2\}$ or $LHS(\varphi_2)$ is not true in $\{t_2, t_3\}$.

Example 10. Consider predicate R(A, B, C), the instance D_0 , and the set of classical MDs Σ below:

²¹We informally say that φ_1 is not applicable in S_1 , etc.

$\varphi_1 : R[A] \approx R[A] \to R[B] \doteq R[B],$	$R(D_0)$			
$\varphi_2: R[B] \approx R[B] \to R[C] \doteq R[C].$	$egin{array}{c} t_1 \ t_2 \ t_3 \end{array}$	a_1	b_1	c_1
	t_2	a_2	b_2	c_2
	t_3	a_3	b_3	c_3

Sometimes we use tids to denote a whole tuple (or record): if t is a tuple identifier in instance D, \bar{t} denotes the tuple in D identified by t: $\bar{t} = R(c_1, \ldots, c_n)$. If \mathcal{A} is a sublist of the attributes of predicate R, then $t[\mathcal{A}]$ denotes the restriction of \bar{t} to \mathcal{A} .

 Σ is interacting (i.e. not IF), because $ARHS(\varphi_1) \cap ALHS(\varphi_2) = \{R[B]\}$. Assume now that the only similarities that hold in the data domain U are $a_1 \approx a_2, a_1 \approx a_3$ and $b_3 \approx b_4$, with $b_4 \in Dom(B) \setminus Adom(D_0)$.

Since φ_2 is not applicable in D_0 (i.e., its LHS is not true), (Σ, D_0) is SFAI. Notice that $b_3 \approx b_4$ does not matter, because there is no tuple in D_0 with b_4 as value for R[B]. If we had $b_2 \approx b_3$, with $t_2[B] = b_2, t_3[B] = b_3$ in D_0 , $LHS(\varphi_1)$ would be true in $\{t_1, t_2\}$, and $LHS(\varphi_2)$ would be true in $\{t_2, t_3\}$.

We will show that the enforcement of Σ on D_0 generates a unique clean instance, through different chase sequences. First, we show a possibly chase sequence $D_0, D_1, D_2, D_3, D_4, D_5, D_6$, with D_6 a stable instance. The matching functions are as follows:

$$\begin{split} M_B(b_1,b_2) &= b_{12}, \quad M_B(b_2,b_3) = b_{23}, \quad M_B(b_{12},b_{123}) = b_{123}, \quad M_B(b_{12},b_3) = b_{123}, \\ M_C(c_1,c_2) &= c_{12}, \quad M_C(c_2,c_3) = c_{23}, \quad M_C(c_{12},c_3) = c_{123}, \quad M_C(c_{12},c_{123}) = c_{123}. \end{split}$$

As a result of enforcing φ_1 on D_0 first, the tuples t_1 , t_2 get the identical values for R[B], as shown in the new instance D_1 (cf. Figure A.11). Next, since t_1 and t_2 have same value for R[B], we can enforce φ_2 , leading to t_1, t_2 getting the same value for R[C], as shown in instance D_2 (cf. Figure A.11). As we can see, through MD enforcement new similarities may be created, in this case $t_1[B] = t_2[B]$ in D_1 . Furthermore, the equality of values for attribute R[B]feeds the LHS of φ_2 .

$R(D_1)$	A	В	C	$R(D_2)$	A	B	C
t_1	a_1	b_{12}	c_1	t_1	a_1	b_{12}	c_{12}
t_2	a_2	$\mathbf{b_{12}}$	c_2	t_2	a_2	b_{12}	c_{12}
t_3	a_3	b_3	c_3	t_3	a_3	b_3	c_3

Figure A.11: Instances D_1 and D_2 , resp.

Now, enforcing φ_1 on t_1, t_3 in D_2 makes the tuples get the same value for attribute R[B], as shown in instance D_3 (cf. Figure A.12). At this stage we have broken the equality of $t_1[B], t_2[B]$ we had in D_2 , as shown underlined in Figure A.12. This is a crucial point in relation to the SFAI property: φ_1 is still applicable on D_3 with t_1, t_2 , because there are no MDs with attribute R[A] in their RHSs that could destroy the initial similarities that held in D_0 , in particular $t_1[A] = a_1 \approx a_3 = t_3[A]$: they keep holding along the enforcement path. So, enforcing φ_1 makes $t_1[B], t_2[B]$ identical again, as shown in instance D_4 (cf. Figure A.12).

Notice that the initial similarities of attribute values we have in the initial instances are not destroyed later along a chase sequences. This is a general property for SFAI combinations.

$R(D_3)$	A	В	C	$R(D_4)$	A	В	C
t_1	a_1	$\mathbf{b_{123}}$	c_{12}	t_1	a_1	b_{123}	c_{12}
t_2	a_2	$\underline{b_{12}}$	c_{12}	t_2	a_2	b_{123}	c_{12}
t_3	a_3	b_{123}	c_3	t_3	a_3	b_{123}	c_3

Figure A.12: Instances D_3 and D_4 , resp.

Next, applying φ_2 on t_2, t_3 in D_4 makes the tuples get the same value for attribute R[C], as shown in instance D_5 (cf. Figure A.13). Enforcing φ_2 on t_1, t_2 in D_5 results in instance D_6 , as shown in Figure A.13. No further applications of MDs are possible, and we have reached a stable instance.

$R(D_5)$	A	В	C	-	$R(D_6)$	A	В	C
t_1	a_1	b_{123}	c_{12}		t_1	a_1	b_{123}	c ₁₂₃
t_2	a_2	b_{123}	c_{123}		t_2	a_2	b_{123}	c_{123}
t_3	a_3	b_{123}	c_{123}	ļ	t_3	a_3	b_{123}	c_{123}

Figure A.13: Instances D_5 and D_6 , resp.

Actually, D_6 is the only instance that can be reached through any chase sequence. For example, we will now show another chase sequence leading to the same clean instance D_6 .

The above chase sequence started applying φ_1 with t_1, t_2 . We could have started with enforcing φ_1 on t_1, t_3 in D_0 . This makes the tuples get the same value for attribute R[B], as shown in instance D''_1 (cf. Figure A.14). Next, enforcing φ_1 on t_1, t_2 in D''_1 results in instance D''_2 , where t_1, t_2 have identical values for attribute R[B], as shown in Figure A.14.

$R(D_1'')$	A	В	C	$R(D_2'')$) A	B	C
t_1	a_1	b ₁₃	c_1	t_1	a_1	b_{123}	c_1
t_2	a_2	b_2	c_2	t_2	a_2	b_{123}	c_2
t_3	a_3	b ₁₃	c_3	t_3	a_3	b_{13}	c_3

Figure A.14: Instances D_1'' and D_2'' , resp.

Again, we have broken the equality of $t_1[B], t_3[B]$ we had in D''_1 , as shown underlined in Figure A.14. MD φ_1 is still applicable on D''_2 with t_1, t_3 . So, enforcing φ_1 makes $t_1[B], t_3[B]$ identical again, as shown in instance D''_3 (cf. Figure A.15).

Next, applying φ_2 on t_2, t_3 in D''_3 , makes the tuples get the same value for attribute R[C], as shown in instance D''_4 (cf. Figure A.15). Now, enforcing φ_2 on t_1, t_3 in D''_4 makes the tuples get the same value for attribute R[C], as shown in

$R(D_3'')$	A	B	C	$R(D_4'')$	A	В	C
t_1	a_1	b_{123}	c_1	t_1	a_1	b_{123}	$\mathbf{c_1}$
t_2	a_2	b_{123}	c_2	t_2	a_2	b_{123}	c_{23}
t_3	a_3	b_{123}	c_3	t_3	a_3	b_{123}	c_{23}

Figure A.15: Instances D''_3 and D''_4 , resp.

instance D_5'' (cf. Figure A.16). Enforcing φ_2 on t_1 , t_2 in D_5'' results in instance D_6 which we had obtained before through a different chase sequence.

$R(D_5'')$	A	В	C
t_1	a_1	b_{123}	c ₁₂₃
t_2	a_2	b_{123}	c_{23}
t_3	a_3	b_{123}	c ₁₂₃

Figure A.16: Instance D_5''

Actually, no matter in what order the MDs are enforced in this case, the final, clean instance will be D_6 , which is due to (Σ, D_0) having the SFAI property.

We illustrated the definition of SFAI with a classical set of MDs.

Example 11. Consider the set of relational MDs $\Sigma = {\varphi_1, \varphi_2}$ with:

Assume that the only similarities that hold in the data domain U, apart from equalities, are: $n_2 \approx n_3$ and $title_1 \approx title_3$. Consider the initial instance D_0 :

$Author(D_0)$	Name	Aff	PID	Bl#	$Paper(D_0)$	PID	Title	Key	Bl#
t_1	n_1	a_1	120	250	t_4	120	$title_1$	k_1	302
t_2	n_2	a_2	121	251	t_5	122	$title_2$	k_2	300
t_3	n_3	a_3	122	252	t_6	121	$title_3$	k_3	300

Here, to check the SFAI property, we find *two cases of interaction*:

(1) $ALHS(\varphi_2) \cap ARHS(\varphi_1) = \{Author[Bl\#]\},\$

(2) $ALHS(\varphi_1) \cap ARHS(\varphi_2) = \{Paper[Bl\#]\}.$

We have to check both cases according to condition (b) in Definition 3. For example, for the first case, (Σ, D_0) is not SFAI if there are $S_1, S_2 \subseteq D_0$ with a tuple $Author(\bar{a}) \in S_1 \cap S_2$, such that $LHS(\varphi_1)$ is true in S_1 and $LHS(\varphi_2)$ is true in S_2 .

In the general relational case of MDs, one would wonder how difficult is checking the SFAI property. First, notice that only the active domain, Adom(D), of the initial instance D matters for condition (b), because S_1, S_2 are subsets of D. Actually, checking the SFAI property is decidable, because, for condition (a), a finite set of MDs has to be checked, for interaction; and, for condition (b), Adom(D) is finite. Even more, the test can be performed in polynomial time in the size of D (i.e. *in data*), by posing one Boolean conjunctive query (BCQ) (with similarity built-ins) for each case of interaction between any two MDs in Σ .²²

If one of those queries gets the value true in D, the SFAI property does not hold. We illustrate this claim with an example.

Example 12. (ex. 11 cont.) For the first case of interaction between the MDs, the following BCQ is posed to D_0 :

$$\begin{aligned} \mathcal{Q}_{\varphi_{1},\varphi_{2}} \colon & \exists \bar{t} \; \exists \bar{x} \; \exists \bar{y} \; \exists \bar{p} \; \exists bl \; \exists \bar{z} \; \exists \bar{w} \; (Author(t_{1}, x_{1}, Y_{1}, p_{3}, bl_{1}) \; \land \\ & Author(t_{2}, x_{2}, y_{2}, p_{4}, bl_{2}) \; \land \; Paper(t_{3}, p_{3}, z_{3}, w_{3}, bl_{3}) \; \land \\ & Paper(t_{4}, p_{4}, z_{4}, w_{4}, bl_{3}) \; \land \; Author(t_{5}, x_{5}, y_{5}, p_{6}, bl_{2}) \; \land \\ & Paper(t_{6}, p_{6}, z_{6}, w_{6}, bl_{4}) \; \land \; x_{1} \approx x_{2} \; \land \; z_{4} \approx z_{6}). \end{aligned}$$

 $\mathcal{Q}_{\varphi_1,\varphi_2}$ takes the value *false* in D_0 , then this case (case (1) in Example 11) does not lead to a violation of the SFAI property.

For the second case of interaction, we consider the following BCQ:

$$\begin{aligned} \mathcal{Q}_{\varphi_{2},\varphi_{1}} : & \exists \bar{t} \; \exists \bar{x} \; \exists \bar{y} \; \exists \bar{p} \; \exists bl \; \exists \bar{z} \; \exists \bar{w} \; (Author(t_{1}, x_{1}, y_{1}, p_{3}, bl_{1}) \; \land \\ & Author(t_{2}, x_{2}, y_{2}, p_{4}, bl_{1}) \; \land \; Paper(t_{3}, p_{3}, z_{3}, w_{3}, bl_{3}) \; \land \\ & Paper(t_{4}, p_{4}, z_{4}, w_{4}, bl_{4}) \; \land \; Author(t_{5}, x_{5}, y_{5}, p_{6}, bl_{2}) \; \land \\ & Paper(t_{6}, p_{6}, z_{6}, w_{6}, bl_{4}) \; \land \; Author(t_{7}, x_{7}, y_{7}, p_{6}, bl_{7}) \; \land \\ & x_{2} \approx x_{7} \; \land \; z_{4} \approx z_{3}). \end{aligned}$$

 $\mathcal{Q}_{\varphi_2,\varphi_1}$ also takes the value *false* in D_0 . Then, (Σ, D_0) is SFAI.

For a negative example of SFAI, with the same MDs φ_1, φ_2 , consider a different initial instance D_1 , :

$Author(D_1)$	Name	Aff	PID	Bl#	$Paper(D_1)$	PID	Title	Key	Bl#
t_1	n_1	a_1	120	250	$\frac{1 u p e r (D_1)}{t_5}$	120	title ₁	$\frac{Key}{k_1}$	$\frac{Dt_{\#}}{302}$
t_2	n_2	a_2	121	250	t_6	122	$title_2$	k_2	300
t_3	n_3	a_3	122 121	$252 \\ 253$	t_7	121	$title_3$	k_3	300
t_4	n_4	a_4	121	200	J				

In this case, (Σ, D_1) is not SFAI, because the query $\mathcal{Q}_{\varphi_2,\varphi_1}$ above takes the value *true* in D_1 .

As shown in Example 10 with a set of classical MDs Σ , when (Σ, D) is SFAI, the initial similarities that held in D can not be destroyed during a complete chase sequence. In particular, the initial similarities keep holding along the enforcement path. The same holds for relational SFAI combinations. As a

²²The MD $R[B] \approx R[B] \rightarrow R[B] \doteq R[B]$ interacts with itself, and gives rise to one SFAI test (one query). The interacting MDs $R[B] \approx R[B] \rightarrow R[A] \doteq R[A]$, $R[A] \approx R[A] \rightarrow R[B] \doteq R[B]$ give rise to two SFAI tests (two queries).

consequence, enforcements of SFAI combinations behave similarly to the case of non-interacting MDs. Actually, it is possible to prove that SFAI combinations have the SCI property. Even more, it is possible to automatically rewrite *answer* set programs [14] that specify the clean instances obtained with general sets of MDs [4] into Datalog programs with stratified negation [7], which have a single (standard) model that coincides with the single clean instance.