Boundary Variation Diminishing (BVD) reconstruction: a new approach to improve Godunov scheme

Ziyao Sun^a, Satoshi Inaba^a, Feng Xiao^{a,*}

^aDepartment of Mechanical Engineering, Tokyo Institute of Technology, 4259 Nagatsuta Midori-ku, Yokohama, 226-8502, Japan.

Abstract

This paper presents a new approach, so-called boundary variation diminishing (BVD), for reconstructions that minimize the discontinuities (jumps) at cell interfaces in Godunov type schemes. It is motivated by the observation that diminishing the jump at the cell boundary might effectively reduce the dissipation in numerical flux. Different from the existing practices which seek high-order polynomials within mesh cells while assuming discontinuities being always at the cell interfaces, we proposed a new strategy that combines a high-order polynomial-based interpolation and a jump-like reconstruction that allows a discontinuity being partly represented within the mesh cell rather than at the interface. It is shown that new schemes of high fidelity for both continuous and discontinuous solutions can be devised by the BVD guideline with properly-chosen candidate reconstruction schemes. Excellent numerical results have been obtained for both scalar and Euler conservation laws with substantially improved solution quality in comparison with the existing methods. This work provides a simple and accurate alternative with great practical significance to the current Godunov paradigm which overly pursues the smoothness within mesh cell under the questionable premiss that discontinuities only appear at cell interfaces.

Keywords: Finite volume method, Godunov method, discontinuity, reconstruction, Boundary Variation Diminishing (BVD), WENO, THINC, Riemann solver, compressible flow, shock wave.

1. Introduction

The high-resolution shock capturing schemes, which are now well-accepted as the main-stream numerical approach to solve hyperbolic conservation laws including the Euler equations for compressible gas dynamics, trace back to Godunov's scheme[7]. The original Godunov scheme is a conservative finite-volume method (FVM) with piece-wise constant reconstruction, and the fluxes at cell boundaries are computed by solving the exact Riemann problem given the piece-wise constant physical fields in the two neighboring cells which usually result in a jump at cell boundaries. In general, Godunov schemes consist of two essential steps in solution procedure, i.e. (I) reconstruct the physical fields to find the values at the left- and right- sides of cell boundaries, and (II) evaluate the numerical fluxes at cell boundaries that are needed in the FVM formulation to update the cell-integrated values for next time step.

For step (II), interested readers are referred to [27] for a monographic review. The main interest of this paper is limited to step (I), i.e. reconstruction. Continuous efforts have been devoted in the past half century to develop the original Godunov scheme into a class of high-resolution conservative schemes. Instead of the peace-wise constant approximation which leads to a first-order scheme, higher order polynomials have been used to improve the accuracy (convergence rate for smooth solution). In order to get around the so-called Godunov barrier for linear schemes which states that any monotonic linear scheme can be of only first order, non-linear numerical dissipation has been introduced to high-order schemes to suppress spurious oscillations in the vicinity of discontinuities. The non-linear numerical dissipation has been devised in different forms seen in the literature as either flux limiters in

^{*}Corresponding author: Dr. F. Xiao (Email: xiao.f.aa@m.titech.ac.jp)

Preprint submitted to Elsevier

flux-corrected transport (FCT) scheme[3, 33] and total variation diminishing (TVD) scheme [8, 26] or slope limiters in monotone upstream-centered schemes for conservation law (MUSCL) scheme [28, 29]. The later gives a more straightforward interpretation of the polynomial-based reconstruction for high-order schemes, and shows a clear path to design high-resolution schemes using modified high-order polynomials. Representative schemes of this kind are piecewise parabolic method (PPM) method[4], essentially non-oscillatory scheme(ENO) [9, 22, 22] and weighted essentially non-oscillatory (WENO) scheme [13, 12, 21]. WENO concept provides a general framework to develop high-resolution schemes that are able to reach the highest possible accuracy over a given mesh stencil for smooth solution, and effectively stablize the numerical solutions which include discontinuities. Successive works on WENO scheme are found in designing better smoothness indicators and nonlinear weights [10, 2, 1, 20, 11] to improve solution quality, as well as implementing the WENO concept to different discretization frameworks[5, 16, 18, 14].

Starting from the piecewise constant approximation in the original Godunov scheme, the development of highorder shock capturing schemes has evidenced a history of efforts to reduce the difference between the reconstructed left- and right-side values for smooth solutions. This observation, however to our knowledge, has not been paid enough attention, nor explored further as a prospective guideline to construct new schemes.

In this work, we propose a new guideline to design high-resolution schemes, called boundary variation diminishing (BVD) reconstruction. The BVD reconstruction shows consistent results with the observation gained for smooth solutions as mentioned above. More importantly, it also provides a principle to devise the reconstruction for discontinuity. We demonstrate in this paper the BVD reconstruction based on two existing schemes, i.e. the 5th-order WENO method[2] and the THINC (Tangent of Hyperbola for INterface Capturing) method[31, 32, 24].

2. Numerical algorithm

We use a scalar conservation law in the following form to present the BVD algorithm.

$$\frac{\partial u}{\partial t} + \frac{\partial f}{\partial x} = 0,\tag{1}$$

where u(x) is the solution function and f(u) is the flux function. For a hyperbolic equation, $\alpha = f'(u)$ is a real number, the characteristic speed.

We divide the computational domain into *N* non-overlapping cell elements $I_i = [x_{i-\frac{1}{2}}, x_{i+\frac{1}{2}}], i = 1, 2, \dots, N$. The mesh is assumed to be uniform across the computational domain for simplicity, $\Delta x = x_{i+\frac{1}{2}} - x_{i-\frac{1}{2}}$.

Using an FVM framework, we define the volume-integrated average VIA of a function u(x) for cell I_i as,

$$\overline{u}_{i} = \frac{1}{\Delta x} \int_{x_{i-\frac{1}{2}}}^{x_{i+\frac{1}{2}}} u(x,t) dx.$$
(2)

The VIA \bar{u}_i of each cell $I_i = [x_{i-\frac{1}{2}}, x_{i+\frac{1}{2}}]$ can be updated by

$$\frac{d\bar{u}_i}{dt} = -\frac{1}{\Delta x} (\tilde{f}_{i+\frac{1}{2}} - \tilde{f}_{i-\frac{1}{2}}), \tag{3}$$

where the numerical fluxes at cell boundaries are computed by a Riemann solver,

$$\tilde{f}_{i+\frac{1}{2}} = f_{i+\frac{1}{2}}^{\text{Riemann}}(u_{i+\frac{1}{2}}^{L}, u_{i+\frac{1}{2}}^{R}),$$
(4)

using the left-side value u^L and right-side value u^R obtained from the reconstructions over left- and right-biased stencils. In spite of different variants, the Riemann flux is essentially upwinding and can be thus written in a canonical form as,

$$f_{i+\frac{1}{2}}^{\text{Riemann}}(u_{i+\frac{1}{2}}^{L}, u_{i+\frac{1}{2}}^{R}) = \frac{1}{2} \left(f(u_{i+\frac{1}{2}}^{L}) + f(u_{i+\frac{1}{2}}^{R}) - |\tilde{\alpha}_{i+\frac{1}{2}}|(u_{i+\frac{1}{2}}^{R} - u_{i+\frac{1}{2}}^{L}) \right), \tag{5}$$

where $\tilde{\alpha}_{i+\frac{1}{2}}$ stands for a characteristic speed in a hyperbolic equation. The last term in (5) can be interpreted as a numerical dissipation.

Our central task now is how to calculate the left-side value $u_{i+\frac{1}{2}}^L$ and right-side value $u_{i+\frac{1}{2}}^R$ for all cell boundaries $x_{i+\frac{1}{2}}$, $i = 1, 2, \dots, N$.

2.1. Boundary variation diminishing (BVD) reconstruction

We propose a novel guideline for reconstruction that adaptively chooses proper interpolation functions so as to minimize the jump between the left- and right- side values, u^L and u^R , at cell interface. We elaborate the algorithm of boundary variation diminishing (BVD) reconstruction for cell I_i as follows.

- i) Prepare two piece-wisely reconstructed interpolation functions, $\Phi_i^{<1>}(x)$ and $\Phi_i^{<2>}(x)$, of solution function u(x) for each cell from the VIAs \bar{u}_i available over the computational domain. The existing reconstruction methods, such as the WENO and THINC described later, can be employed for this purpose. Without losing generality, we usually assume that $\Phi_i^{<1>}(x)$ is a higher-order polynomial-based interpolant, while $\Phi_i^{<2>}(x)$ might be of low-order but has better monotonicity (a sigmoid function is preferred for step-like discontinuity, for example);
- ii) Find $\Phi_i^{}(x)$ and $\Phi_{i+1}^{<q>}(x)$ with p and q being either 1 or 2, so that the boundary variation (BV)

$$BV(\Phi)_{i+\frac{1}{2}} = |\Phi_i^{}(x_{i+\frac{1}{2}}) - \Phi_{i+1}^{"}(x_{i+\frac{1}{2}})| "$$
(6)

is minimized;

iii) In case that a different choice for cell *i* is resulted in when applying step ii) to the neighboring interface $x_{i-\frac{1}{2}}$, that is, $\Phi_i^{}(x)$ found to minimize

$$BV(\Phi)_{i-\frac{1}{2}} = |\Phi_{i-1}^{}(x_{i-\frac{1}{2}}) - \Phi_{i}^{< q>}(x_{i-\frac{1}{2}})|$$
(7)

is different from that found to minimize (6), we adopt the following criterion to uniquely determine the reconstruction function.

$$\Phi_i^{}(x) = \begin{cases} \Phi_i^{<1>}(x), \text{ if } \left(\Phi_i^{}(x_{i+\frac{1}{2}}) - \Phi_{i+1}^{"}(x_{i+\frac{1}{2}})\right) \left(\Phi_{i-1}^{}(x_{i-\frac{1}{2}}) - \Phi_i^{"}(x_{i-\frac{1}{2}}\right) < 0, \\ \Phi_i^{<2>}(x), \text{ otherwise.} \end{cases} ""$$

$$\tag{8}$$

iv) Compute the left-side value $u_{i+\frac{1}{2}}^{L}$ and the right-side value $u_{i-\frac{1}{2}}^{R}$ for each cell by

$$u_{i+\frac{1}{2}}^{L} = \Phi_{i}^{}(x_{i+\frac{1}{2}}) \text{ and } u_{i-\frac{1}{2}}^{R} = \Phi_{i}^{}(x_{i-\frac{1}{2}}).$$
(9)

- Remark 1. The BVD algorithm reduces the reconstructed jumps at cell interfaces, and thus the numerical dissipation term $ND_{i+\frac{1}{2}} = |\tilde{\alpha}|_{i+\frac{1}{2}}(u_{i+\frac{1}{2}}^R u_{i+\frac{1}{2}}^L)$ in Riemann solvers, which can be expected to effectively improve the numerical solution.
- Remark 2. For smooth solution, the BVD reconstruction naturally realizes the highest possible interpolation because interpolants of higher order tend to find an interface value closer to the "true" solution.
- Remark 3. For discontinuous solution, pursuing higher order polynomials does not necessarily lead to the reduction of the reconstructed boundary jumps. It might imply the limitation of the current practice to use high-order polynomials for reconstruction.
- Remark 4. By minimizing the jumps at cell boundaries, the BVD algorithm requires a reconstruction that is able to represent a jump within the cell where a discontinuity exists. In this sense, the THINC reconstruction shown later is preferred to a polynomial.
- Remark 5. The BVD reconstruction provides practical and effective guideline to construct high-fidelity schemes for resolving discontinuous solutions. As shown later, excellent numerical results can be obtained if the candidate reconstructions, $\Phi_i^{<1>}(x)$ and $\Phi_i^{<2>}(x)$, are properly chosen.
- Remark 6. Other BV-equivalent quantities can be also used in the algorithm. For example, we have tested to minimize the total boundary variation (TBV), $TBV(\Phi)_i = |BV(\Phi)_{i-\frac{1}{2}}| + |BV(\Phi)_{i+\frac{1}{2}}|$ for cell *i*, which gives quite similar results but is more algorithmically complicated. Being aware of that the numerical dissipation appears eventually in a numerical scheme as $ND_{i+\frac{1}{2}} ND_{i-\frac{1}{2}}$, we see another future option to minimize $|ND_{i+\frac{1}{2}} ND_{i-\frac{1}{2}}|$.

2.2. Two candidate reconstruction schemes

As shown in the BVD reconstruction algorithm, we need two building-block schemes to construct the candidate interpolation functions, $\Phi_i^{<1>}(x)$ and $\Phi_i^{<2>}(x)$. In order to enable the resulting scheme to accurately resolve both smooth and discontinuous solutions. We use the fifth-order WENO scheme and the THINC scheme for reconstructions, and give a brief description below.

2.2.1. The 5th-order WENO reconstruction

We choose the 5th-order WENO scheme [2] as $\Phi_i^{<1>}(x)$, and compute the cell interface values on an uniform grid by

$$\Phi_i^{<1>}(x_{i\pm\frac{1}{2}}) = \omega_0 u_{i\pm\frac{1}{2}}^{(0)} + \omega_1 u_{i\pm\frac{1}{2}}^{(1)} + \omega_2 u_{i\pm\frac{1}{2}}^{(2)}, \tag{10}$$

where $u^{(0)}$, $u^{(1)}$ and $u^{(2)}$ are computed from the third-order polynomials constructed separately over three slided 4-cell stencils.

$$u_{i-\frac{1}{2}}^{(0)} = \frac{1}{3}\overline{u}_{i+2} - \frac{7}{6}\overline{u}_{i+1} + \frac{11}{6}\overline{u}_i, \ u_{i-\frac{1}{2}}^{(1)} = -\frac{1}{6}\overline{u}_{i+1} + \frac{5}{6}\overline{u}_i + \frac{1}{3}\overline{u}_{i-1}, \ u_{i-\frac{1}{2}}^{(2)} = \frac{1}{3}\overline{u}_i + \frac{5}{6}\overline{u}_{i-1} - \frac{1}{6}\overline{u}_{i-2};$$

$$u_{i+\frac{1}{2}}^{(0)} = \frac{1}{3}\overline{u}_{i-2} - \frac{7}{6}\overline{u}_{i-1} + \frac{11}{6}\overline{u}_i, \ u_{i+\frac{1}{2}}^{(1)} = -\frac{1}{6}\overline{u}_{i-1} + \frac{5}{6}\overline{u}_i + \frac{1}{3}\overline{u}_{i+1}, \ u_{i+\frac{1}{2}}^{(2)} = \frac{1}{3}\overline{u}_i + \frac{5}{6}\overline{u}_{i+1} - \frac{1}{6}\overline{u}_{i+2}.$$

$$(11)$$

The computation of the non-linear weights, ω_j , j = 0, 1, 2, depends on the smoothness indicator which measures the smoothness of solution function u(x). We follow the WENO-Z scheme to evaluate the nonlinear weights, see [2] for more details.

2.2.2. The THINC reconstruction

Being a sigmoid function, hyperbolic tangent function is a differentiable and monotone function that fits well a step-like discontinuity. A class of VOF(volume of fluid) schemes, so-called THINC (Tangent of Hyperbola for INterface Capturing), has been devised to compute moving interfaces in multiphase flow simulations [31, 32, 24] based on the hyperbolic tangent function. In the present work, we use THINC reconstruction as the second candidate interpolation function $\Phi_i^{<2>}(x)$ in the BVD algorithm,

$$\Phi_i^{<2>}(x) = u_{min} + \frac{u_{max}}{2} \left(1 + \gamma \tanh\left(\beta \left(\frac{x - x_{i-\frac{1}{2}}}{x_{i+\frac{1}{2}} - x_{i-\frac{1}{2}}} - \tilde{x}_i\right)\right)\right),\tag{12}$$

where $u_{min} = \min(\bar{u}_{i-1}, \bar{u}_{i+1})$, $u_{max} = \max(\bar{u}_{i-1}, \bar{u}_{i+1}) - u_{min}$ and $\gamma = \operatorname{sgn}(\bar{u}_{i+1} - \bar{u}_{i-1})$. Parameter β is used to control the jump thickness. We use a constant value of $\beta = 1.6$ for all numerical tests in this paper. The unknown \tilde{x}_i , which represents the location of the jump center, is computed from the constraint condition, $\bar{u}_i = \frac{1}{\Delta x} \int_{x_{i-\frac{1}{2}}}^{x_{i+\frac{1}{2}}} \Phi_i^{<2>}(x) dx$.

Rather than showing explicitly the formula to calculate \tilde{x}_i , we give the expressions for the reconstructed left- and right-end values of cell *i* by

$$\Phi_i^{<2>}(x_{i-\frac{1}{2}}) = u_{min} + \frac{u_{max}}{2} \left(1 + \gamma \frac{\tanh(\beta) + A}{1 + A \tanh(\beta)} \right),$$

$$\Phi_i^{<2>}(x_{i+\frac{1}{2}}) = u_{min} + \frac{u_{max}}{2} (1 + \gamma A),$$
(13)

where $A = \frac{B/\cosh(\beta)-1}{\tanh(\beta)}$, $B = \exp\left(\gamma\beta\left(2\frac{\bar{u}_i - \bar{u}_{min} + \epsilon}{u_{max} + \epsilon} - 1\right)\right)$ and $\epsilon = 10^{-20}$. It should be noted that the THINC reconstruction applies only to cells where $(\bar{u}_{i+1} - \bar{u}_i)(\bar{u}_i - \bar{u}_{i-1}) > 0$ hold.

Remark 7. We also experimented using piece-wise constant and MUSCL reconstructions for $\Phi_i^{<2>}(x)$, and find that the BVD algorithm results in a less oscillatory solution without noticeable increase in numerical dissipation in comparison with the WENO-only computation. Another combination with MUSCL for $\Phi_i^{<1>}(x)$ and THINC for $\Phi_i^{<2>}(x)$ gives significant improvement in resolving contact discontinuities in numerical solutions.

We refer to the BVD algorithm with WENO and THINC reconstructions presented in this paper as BVD-WENO-THINC method.

2.3. Some remarks on implementation

We summarize some important points regarding our implementation of BVD in the present work.

- We use the WENO reconstruction for $\Phi_i^{<1>}(x)$ and THINC reconstruction for $\Phi_i^{<2>}(x)$, and find the left-side and right-side values $u_{i+\frac{1}{2}}^L$ and $u_{i+\frac{1}{2}}^R$ for each cell interface following the BVD reconstruction procedure described in 2.1.
- For Euler equations, the minimization in BVD reconstruction is conducted in terms of the primitive variables separately, i.e. density, velocity and pressure. We use Roe's Riemann solver[19] to calculate the numerical fluxes.
- The five stage fourth order SSP Runge-Kutta method [25] is used for time marching with a CFL number of 0.4.

3. Numerical results

In this section, the numerical results for some benchmark tests are presented to illustrate the performance of our new algorithm. The detail set-ups of numerical experiments can be found in [12, 13].

3.1. Scalar Conservation law

3.1.1. Linear advection equation

Firstly, we consider the following 1D linear advection equation,

$$u_t + u_x = 0. \tag{14}$$

Accuracy test for 1D advection equation. An initially smooth profile defined by $u(x, 0) = \sin(\pi x)$, $x \in [-1, 1]$ is advected. The L_1 and L_{∞} errors of VIA after one period are measured under different grid resolutions. Shown in Table 1, the numerical errors of BVD-WENO-THINC are identical to that of WENO-Z for all grid resolutions. It proves that the BVD-WENO-THINC scheme retrieves the 5*th* order WENO schemes for smooth solution.

Table 1: Numerical errors and convergence rate for 1D advection equation, $t = 2.0$.										
Ν	BVD-	WENO-	THINC sche	eme	WENO-Z scheme					
	L_1 error	Order	L_{∞}	Order	L_1 error	Order	L_{∞}	Order		
20	2.14e-04		3.65e-06		2.14e-04		3.65e-06			
40	6.40e-06	5.07	1.03e-05	5.10	6.40e-06	5.07	1.03e-05	5.10		
80	2.00e-07	5.00	3.18e-07	5.02	2.00e-07	5.00	3.18e-07	5.02		
160	6.32e-09	4.99	9.96e-09	5.00	6.32e-09	4.99	9.96e-09	5.00		
320	2.04e-10	4.00	3.20e-10	4.96	2.04e-10	4.00	3.20e-10	4.96		

Jiang and Shu's test. The initial condition of this test includes both discontinuities and smooth profile. We set the initial condition as

$$u(x,0) = \begin{cases} \frac{1}{6} (G(x,\beta,z-\delta) + G(x,\beta,z+\delta) + 4G(x,\beta,z)), & -0.8 \leqslant x \leqslant -0.6, \\ 1, & -0.4 \leqslant x \leqslant -0.2, \\ 1 - |10(x-0.1)|, & 0.0 \leqslant x \leqslant 0.2, \\ \frac{1}{6} (F(x,\alpha,a-\delta) + F(x,\alpha,a+\delta) + 4F(x,\alpha,a)), & 0.4 \leqslant x \leqslant 0.6, \\ 0, & \text{otherwise}, \end{cases}$$
(15)

where the computation domain is [-1, 1]. The function F and G is defined by

$$G(x,\beta,z) = \exp(-\beta(x-z)^2), F(x,\alpha,a) = \sqrt{\max(1-\alpha^2(x-a)^2,0)},$$
(16)

and the coefficients to determine the initial profile are given by

$$a = 0.5, z = 0.7, \delta = 0.005, \alpha = 10.0, \beta = \log 2/(36\delta^2).$$
 (17)

The numerical results are shown in Fig. 1. It can be observed that our scheme can resolve the sharp discontinuity while keeping the smooth profile with good resolution.

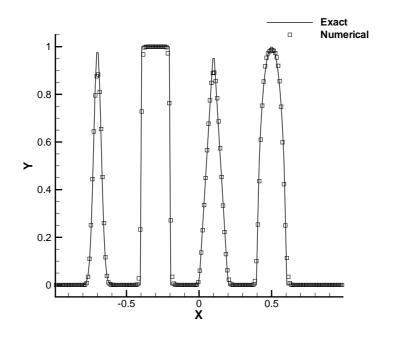


Fig. 1: Numerical results of Jiang and Shu's test after one period (t = 2.0) with 200 grid cells.

3.1.2. Inviscid Burgers equation

We consider the 1D inviscid Burger's equation

$$u_t + \left(\frac{u^2}{2}\right)_x = 0. \tag{18}$$

Here we will give two examples for inviscid Burgers equation.

Burgers equation with an initial sine wave. In this test, a sine wave is given as the initial profile, which will develop into a shock wave after $t = 1.5/\pi$ due to the convexity of the Burgers flux. Firstly, in order to measure the convergence rate of our scheme, we carried out the computation up to $t = 0.5/\pi$. The numerical errors are shown in Table 2, which demonstrate nearly the 5th order accuracy. We also show the numerical results computed on a 100-cell mesh at $t = 1.5/\pi$ in Fig 2. We can see that the shock wave in this test can be resolved within only two cells.

Ν	L_1 error	Order of Accuracy	L_{∞} error	Order of Accuracy
20	3.00e-04		2.07e-03	
40	1.66e-05	4.18	2.15e-04	3.27
80	7.36e-07	4.49	9.94e-06	4.43
160	2.65e-08	4.79	3.56e-07	4.80

Burgers equation with shock and rarefaction waves. The initial condition of this benchmark test is given by

$$u(x,0) = \begin{cases} 1, & 0.3 \le x \le 0.75, \\ 0.5, & \text{otherwise,} \end{cases}$$
(19)

Both shock and rarefaction wave are included in this test. The numerical results at t = 0.2 are shown in Fig 3. The BVD-WENO-THINC scheme can recover both the shock and expansion fan with good accuracy.

3.1.3. Buckley Leverett equation

1D Buckley Leverett equation reads

$$u_t + \left(\frac{4u^2}{4u^2 + (1-u)^2}\right)_x = 0.$$
 (20)

Square pulse problem. The initial condition is set to be a square pulse,

$$u(x,0) = \begin{cases} 1, & -\frac{1}{2} \le x \le 0, \\ 0, & \text{otherwise.} \end{cases}$$
(21)

The solution to this test is a mixture containing shock, rarefaction and contact discontinuity. We carried out the computation up to t = 0.4. The numerical results are given in Fig 4. We can see that our results are of good quality with such a low resolution grid.

3.2. 1D Euler equations

In this subsection, we present the numerical results of some benchmark shock-tube tests for 1D Euler equation to verify our new scheme for resolving the shock wave, contact discontinuity and rarefaction wave in compressible gas flows

Sod's problem. The initial condition is given by

$$(\rho_0, \nu_0, p_0) = \begin{cases} (1, 0, 1), & 0 \le x \le 0.5, \\ (0.125, 0, 0.1), & \text{otherwise.} \end{cases}$$
(22)

The mesh number is 100 in this test. The results presented in Fig. 5 show that BVD-WENO-THINC scheme gives the accurate solution for contact discontinuity, shock and rarefaction wave. The contact discontinuity is resolved sharply. **Lax's problem.** This is another widely used benchmark test with the initial condition given by

$$(\rho_0, v_0, p_0) = \begin{cases} (0.445, 0.698, 3.528), & 0 \le x \le 0.5, \\ (0.5, 0, 0.571), & \text{otherwise.} \end{cases}$$
(23)

We show the numerical results at t = 0.16 in Fig. 6. It can be seen again that our scheme can reproduce sharp contact discontinuity and shock wave, while maintaining the high accuracy for smooth profile.

Shock-turbulence interaction. The initial condition of this test is as follows

$$(\rho_0, v_0, p_0) = \begin{cases} (3.857143, 2.629369, 10.333333), & \text{when } x < 0.1, \\ (1.0 + 0.2\sin(50x - 25), 0, 1.0), & \text{when } x \ge 0.1. \end{cases}$$
(24)

The computational domain is [0, 1] and we perform the calculation up to t = 0.18 on a mesh of 200 cells. In this test, the density perturbation can be easily smeared out when the numerical dissipation is significant. The numerical results shown in Fig 7 reveal that our scheme can effectively reduce the numerical dissipation for the density perturbation and remove the spurious oscillation for shock wave.

Two interacting blast waves. This is a 1D benchmark test including more complex structures. Initially we set the following condition for state variables

$$(\rho_0, \nu_0, p_0) = \begin{cases} (1, 0, 1000), & 0 \le x \le 0.1, \\ (1, 0, 0.01), & 0.1 < x < 0.9, \\ (1, 0, 100), & \text{otherwise.} \end{cases}$$
(25)

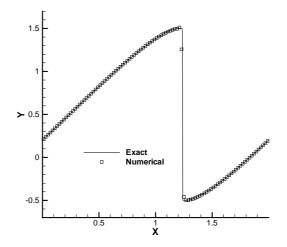


Fig. 2: Numerical results of Burgers equation at $t = 1.5/\pi$ on a 100 cell-mesh.

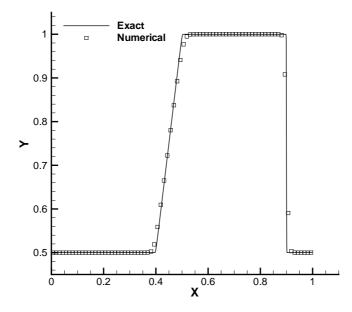


Fig. 3: Numerical results of Burgers equation with a shock and rarefaction at t = 0.2 with 80 cells.

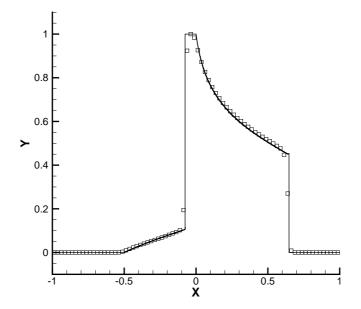


Fig. 4: Numerical solutions of Buckley Leverett problem at t = 0.2 with 80 cells.

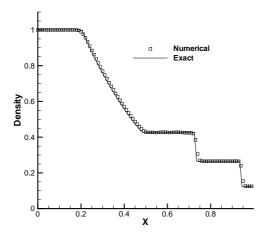


Fig. 5: Numerical results of Sod's problem at t = 0.25 with 100 cells.

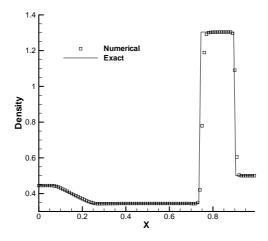


Fig. 6: Numerical results of Lax's problem at t = 0.16 with 100 cells.

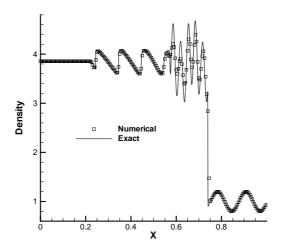


Fig. 7: Numerical results of shock-turbulence interaction at t = 0.18 with 200 cells.

The reflection boundary is set to the left and right ends of computational domain. This test includes the multiple interaction of strong shock waves and rarefactions. The common headache to nearly all existing shock-capturing schemes is the overly smeared density discontinuity in the numerical solution. The computed density is given in Fig. 8. To our best knowledge, our result of this test is among the best ever reported in literature. Especially, the resolution of the left contact discontinuity is resolved within less than four cells, which is much superior to any other existing shock capturing scheme without artificial compression treatment.

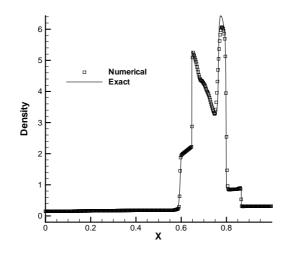


Fig. 8: Numerical results of two interacting blast waves at t = 0.038 with 400 cells.

3.3. 2D Euler equations

We solved two benchmark tests[30] for 2D Euler equations.

Double Mach Reflection. This benchmark contains both shock wave and contact discontinuity, and is usually used to verify numerical schemes in capturing strong shocks and vortical structures, which requires a numerical scheme to be optimized in terms of suppressing both numerical oscillation and dissipation. We computed the solution up to t = 0.2. The numerical result computed on a mesh of 200×640 is shown in Figs 9(a) and 9(b) with part of the region zoomed in in Fig 10(a) and 10(b) respectively. The numerical results are comparable to those obtained using discontinuous Galerkin (DG) method with even more degrees of freedom (DOFs)[17, 15].

Mach 3 step tunnel. In this benchmark test, a right-moving Mach 3 flow in a tunnel with a forward step and reflective boundaries generates complex flows due to the interactions among shocks, density discontinuities and vortices.

We show the BVD-WENO-THINC results at T = 4.0 on a 200×600 mesh in Fig 11. It can be seen again that the present scheme is able to give numerical solutions of competitive quality in comparison with DG models that use even more DOFs.

3.4. Summary

We have proposed a new guideline to construct high-resolution Godunov type schemes to resolve both smooth and discontinuous solutions. The basic idea, so-called BVD (boundary variation diminishing), is to reconstruct the solution functions so that the jumps at cell boundaries are minimized, which effectively reduce the numerical dissipation in the resulting schemes. The BVD reconstruction automatically realizes the highest possible polynomial interpolation for smooth profile, whilst prefers other forms of reconstructions in the presence of discontinuities. As a result, the BVD reconstruction mitigates the questionable premiss that discontinuities only appear at cell interfaces in the current paradigm of high-order Godunov schemes.

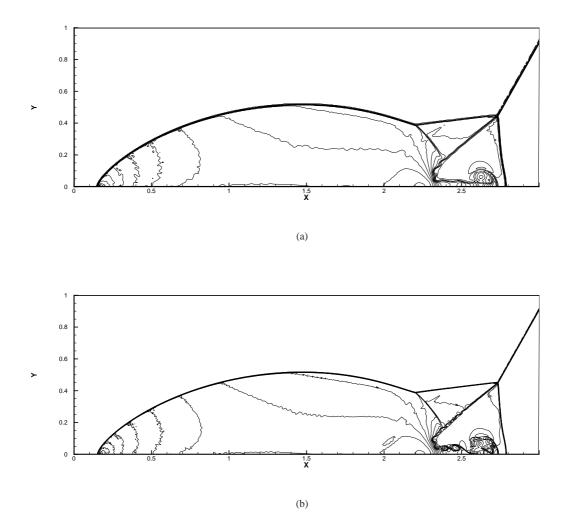


Fig. 9: Numerical results of double Mach reflection at t = 0.2 with 200×640 cells(a), 400×1280 cells(b).

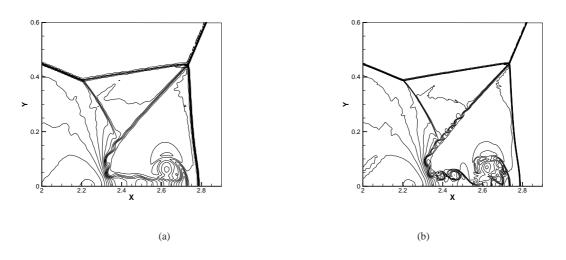


Fig. 10: Numerical results of double Mach reflection at t = 0.2 with 200×640 cells (a), 400×1280 cells (b).

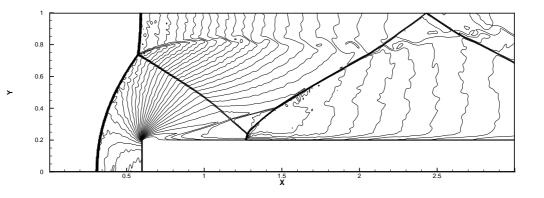


Fig. 11: Numerical results of Mach 3 step test at t = 0.2 with 200×600 cells.

We have implemented the BVD algorithm with two building block schemes, i.e. the WENO-Z scheme and the THINC scheme. The BVD algorithm provide a reliable switching mechanism to reconstruct the solution function for both smooth profile and discontinuity. Excellent numerical results have been obtained for both scalar the Euler conservation laws, which show a substantial improvement in comparison with existing methods.

Not limited to WENO-Z and THINC schemes, the BVD concept as a general platform of more profound impact can be used with other candidate reconstructions to further explore high-fidelity schemes for capturing both smooth and discontinuous solutions.

References

- G.M. Arshed, K.A. Hoffmann, Minimizing errors from linear and nonlinear weights of WENO scheme for broadband applications with shock waves, J. Comput. Phys., 246 (2013), 58-77.
- [2] R. Borges, M. Carmona, B. Costa, W.S. Don, An improved weighted essentially non-oscillatory scheme for hyperbolic conservation laws, J. Comput. Phys., 227 (2008), 3191-3211.
- [3] J.P. Boris and D.L. Book, Flux-corrected transport, I: SHASTA, a fluid transport algorithm that works, J. Comput. Phys., 11(1973), 38-69.
- [4] P. Colella and P.R. Woodward, The Piecewise Parabolic Method (PPM) for gas-dynamical simulations, J. Comput. Phys., 54(1984), 174-201.
- [5] X. Deng, H. Zhang, Developing high-order weighted compact nonlinear schemes, J. Comput. Phys. 165 (2000), 22-44.
- [6] J.P. Gallego-Valencia, C. Klingenberg and P. Chandrashekar, On limiting for higher order discontinuous Galerkin method for 2D Euler equations,
- [7] S.K. Godunov, A Difference Scheme for Numerical Solution of Discontinuous Solution of Hydrodynamic Equations, Math. Sbornik, 47(1959), 271-306.
- [8] A. Harten, High Resolution Schemes for Hyperbolic Conservation Laws. J. Comput. Phys., 49(1983), 357-393.
- [9] A. Harten, B. Engquist, S. Osher and S.R. Chakravarthy, Uniformly High Order Accurate Essentially Non-Oscillatory Schemes III, J. Comput. Phys., 71(1987), 231-303.
- [10] A.K. Henrick, T.D. Aslam and J.M. Powers, Mapped weighted essentially nonoscillatory schemes: achieving optimal order near critical points, J. Comput. Phys., 207 (2005), 542-567.
- [11] X.Y. Hu, B. Wang and N.A. Adams, An efficient low-dissipation hybrid weighted essentially non-oscillatory scheme, J. Comput. Phys., 301 (2015), 415-424.
- [12] G. Jiang and C.-W. Shu, Efficient implementation of weighted ENO schemes, J. Comput. Phys., 126(1996), 202-228.
- [13] X.D. Liu, S. Osher and T. Chan, Weighted essentially non-oscillatory schemes, J. Comput. Phys., 115 (1994), 200-212.
- [14] X.L. Liu, S.H. Zhang, H.X. Zhang and C.-W. Shu, A new class of central compact schemes with spectral-like resolutionII: Hybrid weighted nonlinear schemes, J. Comput. Phys., 284 (2015), 133-154.
- [15] S.A. Moe, J.A. Rossmanith and D.C. Seal, A simple and effective high-order shock-capturing limiter for discontinuous Galerkin methods, arXiv preprint arXiv:1507.03024
- [16] S. Pirozzoli, Conservative hybrid compact-WENO schemes for shock-turbulence interaction, J. Comput. Phys., 178 (2002), 81-117.
- [17] J.X. Qiu and C.W. Shu, Runge-Kutta Discontinuous Galerkin Method Using WENO Limiters, J. Sci. Comput., 26(2005), 907-929.
- [18] Y. Ren, M. Liu, H. Zhang, A characteristic-wise hybrid compact-WENO scheme for solving hyperbolic conservation laws, J. Comput. Phys., 192 (2003) 365-386.
- [19] P.L. Roe, Approximate Riemann solvers, parameter vectors, and difference schemes, J. Comput. Phys., 43 (1981) 357-372.
- [20] Y.Q. Shen, G.C. Zha, Improvement of weighted essentially non-oscillatory schemes near discontinuities, Computers & Fluids, 96 (2014), 1-9.
- [21] C.W. Shu, High Order Weighted Essentially Non-oscillatory Schemes for Convection Dominated Problems, SIAM Review, 51(2009), 82-126.
- [22] C.W. Shu and S. Osher, Efficient implementation of essentially non-oscillatory shock capturing schemes, J. Comput. Phys., 77 (1988), 439-471.
- [23] C.W. Shu and S. Osher, Effcient implementation of essentially non-oscillatory shock capturing schemes, II, J. Comput. Phys., 83 (1989), 32-78.
- [24] K.M. Shyue and F. Xiao, An Eulerian interface sharpening algorithm for compressible two-phase flow: The algebraic THINC approach, J. Comp. Phys., 268(2014), 326-354.
- [25] R. Spiteri and S.J. Ruuth, A new class of optimal high-order strong-stability-preserving time discretization methods, SIAM J. Numer. Anal., 40 (2002), 469-491.
- [26] P.K. Sweby, High resolution schemes using flux-limiters for hyperbolic conservation laws, SIAM J. Num. Anal., 21(1984), 995-1011,
- [27] E.F. Toro, Riemann solvers and numerical methods for fluid dynamics: a practical introduction, Third edition, Springer-Verlag (2009).
- [28] B. Van Leer, Towards the ultimate conservative difference scheme. IV. A new approach to numerical convection, J. Comput. Phys., 23 (1977) 276-299.
- [29] B. Van Leer, Towards the Ultimate Conservative Difference Scheme, V. A Second Order Sequel to Godunov's Method, J. Comp. Phys., 32(1979) 101-136.
- [30] P. Woodward and P, Colella, The numerical simulation of two-dimensional fluid flow with strong shocks, J. Comput. Phys., 54(1984), 115-173.
- [31] F Xiao, Y Honma, T Kono, A simple algebraic interface capturing scheme using hyperbolic tangent function, Int. J. for Numer. Methods in Fluids, 48(2005), 1023-1040.
- [32] F. Xiao, S. Ii and C.G. Chen, Revisit to the THINC scheme: A simple algebraic VOF algorithm, J. Comp. Phys., 230(2011), 7086-7092.
- [33] S.Zalesak, Fully multidimensional flux-corrected transport algorithm for fluids, J. Comput. Phys., 31(1979), 335-362.