Non-Causal Computation

Ämin Baumeler and Stefan Wolf

Faculty of Informatics, Università della Svizzera italiana, 6900 Lugano, Switzerland Facoltà indipendente di Gandria, 6978 Gandria, Switzerland Email: {baumea,wolfs}@usi.ch

Abstract—Computation models such as circuits describe sequences of computation steps that are carried out one after the other. In other words, algorithm design is traditionally subject to the restriction imposed by a fixed causal order. We address a novel computing paradigm beyond quantum computing, replacing this assumption by mere logical consistency: We study non-causal circuits, where a fixed time structure within a gate is locally assumed whilst the global causal structure between the gates is dropped. We present examples of logically consistent non-causal circuits outperforming all causal ones; they imply that suppressing loops entirely is more restrictive than just avoiding the contradictions they can give rise to. That fact is already known for correlations as well as for communication, and we here extend it to computation.

I. INTRODUCTION

Computations, understood as realized through Turing machines, billiard or ballistic computers [1], circuits, lists of computer instructions, or otherwise, are often designed to have a linear, i.e., causal, time flow: After a fundamental operation is carried out, the program counter moves to the next operation, and so forth. Surely, this is in agreement with our everyday experience; after you finish to read this sentence, you continue to the next (hopefully), or do something else (in that case: goodbye!). What sorts of computation become admissible if one drops the assumption of a linear time flow and reduces it to mere logical consistency? One could imagine that a linear time flow restricts computation strictly beyond what would be allowed for the purely logical point of view. Indeed, we show this to be true. If the assumption of a linear time flow is dropped, a variable of the computational device could depend on "past" as well as "future" computation steps. Such a dependence can be interpreted as *loops* in the time flow, e.g., generated by a closed timelike curve [2]. There are two fundamental issues that might make loops logically inconsistent. One is the liability to the grandfather antinomy. In a loop-like information flow, multiple contradicting values could potentially be assigned to a variable — the variable is *overdetermined*. The other issue is underdetermination: A variable could take multiple consistent values, yet, the model of computation cannot predict which actual value it takes. This underdetermination is also known as the *information antinomy*. To overcome both issues, we restrict ourselves to models of computation where the assumption of a linear time flow is dropped and replaced by the assumption of logical consistency: All variables are neither overdetermined nor underdetermined. We call such models of computation non-causal. Our main result is that non-causal models of computation are *strictly* more powerful than the traditional, causal

ones. Therefore, causality is a stronger assumption than logical consistency in the context of computation. Similar results are also known with respect to *quantum* computation [3], [4], [5], [6], [7], correlations [8], [5], [9], [10], [11] as well as communication [12]. As we will shown later, such circuits are "programmed" by introducing a *contradiction* if an *undesired* result is found. This is like guessing the solution to a problem and killing the own grandfather in the event that the guess was wrong (similar to "quantum suicide" [13] or "anthropic computing" [14]).

The article is structured as follows. First, we discuss the assumption of logical consistency in more depth, then we describe a non-causal circuit model of computation and give a few examples of problems that can be solved more efficiently. We continue by describing other non-causal models of computations: the non-causal Turing machine and non-causal billiard computer. We conclude by showing how to efficiently find a satisfying assignment to a SAT formula if the number of satisfying assignments is *previously known*.

II. LOGICAL CONSISTENCY

Let ρ_t be the ensemble of all variables (also called *state*) of a computational model at a time t. In general, ρ_t depends on $\rho_{t-1}, \rho_{t-2}, \ldots$ Without loss of generality, assume that ρ_t depends on ρ_{t-1} only, *i.e.*, the computation is described by a Markov chain. These dependencies are depicted in Figure 1a. In a non-causal model, however, the values that are assigned to the variables at time t could in principle depend on "future" time-steps, *e.g.*, the assignment ρ_0 could depend on ρ_m , which results in a Markovian "bracelet" or circle (see Figure 1b).

A computational model is *not overdetermined* if and only if the values that are assigned to the variables do not contradict each other. This is equivalent to the existence of a fixed point [15] of the Markov chain that results from cutting the "bracelet" at an arbitrary position (see Figure 1b). Let f be a function that describes the behaviour of this Markov chain. Then, the computational model is *not overdetermined* if and only if $\exists x : f(x) = x$.

A computational model is *not underdetermined* if and only if there exists at most one fixed point [15]:

$$|\{x \mid x = f(x)\}| \le 1$$
.

Logical consistency is identified [15] with no overdetermination and no underdetermination, *i.e.*, the existence of a *unique* fixed point:

$$\exists !x : f(x) = x.$$

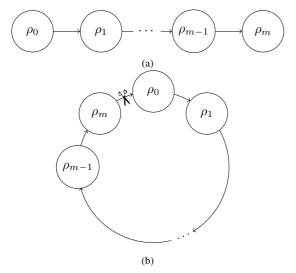


Figure 1. Causal and non-causal computation. The arrows point in direction of computation. (a) The values that are assigned to the variables of a computational model at time t depend on ρ_{t-1} . (b) Cyclic dependencies of the values that are assigned to the variables at different steps during the computation.

III. NON-CAUSAL CIRCUIT MODEL

A circuit consists of gates that are interconnected with wires. In the traditional circuit model, back-connections, i.e., a cyclic path through a graph where gates are identified with nodes and wires are identified with edges, are either forbidden or interpreted as feedback channels. An example of a feedback channel is an autopilot system in an aircraft that, depending on the measured altitude, adjusts the rudder and the power setting to maintain the desired altitude, at the same time avoiding a stall. Here, we interpret back-connections or loops differently. Whilst in the above scenario the feedback gets introduced at a later point in the computation, the back-action in a noncausal circuit effects the system at an earlier point. Such a back-action can be interpreted as acting into the past. Another interpretation is that every gate has its own time (clock), but no global time is assumed — this interpretation stems from the studies of correlations without causal order [8], [5]. Such an interpretation might be more pleasing: Here, "earlier" is understood logically, and the assumption of a global causal order is simply replaced by logical consistency.

A *non-causal* circuit consists of gates that can be interconnected arbitrarily by wires, as long as the circuit as a whole remains logically consistent. An example of a circuit that is overdetermined and an example of a circuit that leads to the information antinomy (underedetermined) are given in Figure 2.

We model a gate G by a Markov matrix \hat{G} with 0-1 entries. Without loss of generality, assume that the input and output dimension of a gate are equal. The Markov matrix of the ID gate on a single bit (see Figure 2b) is

$$\mathbb{1} = \begin{pmatrix} 1 & 0 \\ 0 & 1 \end{pmatrix} \,,$$



Figure 2. (a) Overdetermined circuit: The bit 0 is mapped to 1 and *vice versa*, *i.e.*, there is no consistent assignment of a value that travels on the wire. (b) Information antinomy: Both 0 and 1 could potentially travel on the wire, yet the circuit does *not specify* which.

and the Markov matrix of the NOT gate on a single bit (see Figure 2a) is

$$\hat{N} = \begin{pmatrix} 0 & 1 \\ 1 & 0 \end{pmatrix} .$$

Values are modeled by vectors, e.g., in a binary setting, the value 0 is represented by the vector $(1,0)^T$ and the value 1 is represented by the vector $(0,1)^T$. In general, an n-dimensional variable with value i is modeled by the n-dimensional vector i with a 1 at position i, and where all other entries are 0. A gate is applied to a value via the matrix-vector multiplication, i.e., the output of G on input a is $\mathbf{x} = \hat{G}\mathbf{a}$. Let F and G be two gates. The Markov matrix of the parallel composition of both gates is $\hat{F} \otimes \hat{G}$. They are composed sequentially with a wire that takes the d-dimensional output of F and forwards it as input to G. By this, we obtain a new gate $H = G \circ F$ which represents the sequential composition. The sequentially composed gate is

$$\hat{H} = \sum_{v=0}^{d-1} \hat{G} v v^T \hat{F} = \hat{G} \hat{F}.$$

By using these rules of composition, a *causal* circuit can always be modeled by a single gate. A *closed* circuit is a circuit where all wires are connected to gates on both sides. Let H be the gate that describes the composition of all gates for a given causal circuit. We can transform any such circuit into a closed non-causal circuit by connecting all outputs from H with all inputs to H. A *logically consistent* closed circuit is thus a circuit where a *unique* assignment of a value c to the looping wire exists:

$$c = \hat{H}c \iff c^T \hat{H}c = 1.$$
 (1)

In other words, the described closed circuit is logically consistent if and only if the diagonal of \hat{H} consists of 0's with a single 1. The position of the 1-entry represents the fixed point and the value c on the looping wire. Note that for a given closed circuit, the gate H is not unique, but might depend on where the "cut" is introduced. An open circuit is a circuit where some wires are not connected to a gate on one side. Thus, such a circuit has either an input a, an output x, or both. A logically consistent open circuit, therefore, is a circuit where for any choice of input a, a unique assignment of a value c to the looping wire and to the output x exists, such that

$$(\boldsymbol{x} \otimes \boldsymbol{c})^T \hat{H}(\boldsymbol{a} \otimes \boldsymbol{c}) = 1,$$

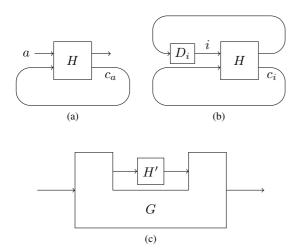


Figure 3. (a) Open circuit C with input a. (b) Closed circuit C_i with $a = i \rightarrow c_a = c_i$. (c) The big box represents a comb that transforms a gate (H') to a new gate, the composition.

where the second output from H is looped to the second input to H.

Let c_a be the value on the looping wire of a logically consistent open circuit $\mathcal C$ with input a. We can transform $\mathcal C$ into a family $\{\mathcal C_i\}_{0\leq i< d}$ of logically consistent *closed* circuits such that the value on the same looping wire of $\mathcal C_i$ is c_i . The circuit $\mathcal C_i$ is constructed by attaching the gate

$$\hat{D}_i = \sum_{v=0}^{d-1} \boldsymbol{i}^T \boldsymbol{v}$$

to the input and output wires of C (see Figures 3a and 3b). The gate D_i unconditionally outputs the value i.

There is an ambiguity on which wires are regarded as "looping." We show that two different representations H and H' of the same closed non-causal circuit $\mathcal C$ yield the same computation (the difference between H and H' is the identification of the looping wires). Different H and H' that represent the *same* non-causal circuit $\mathcal C$ can be written as $H=Q\circ R$ and $H'=R\circ Q$. For H, the looping wires are those that exit Q and enter R, and for H', *vice versa*. From Equation (1) we have

$$\exists ! c : c^T \hat{H} c = c^T \hat{Q} \hat{R} c = c^T \hat{Q} \left(\sum_e e e^T \right) \hat{R} c = 1.$$

Since R is deterministic, the value of e is uniquely determined. Thus, we obtain

$$\exists! c: \mathbf{c}^T \hat{Q} \mathbf{e}_* \mathbf{e}_*^T \hat{R} \mathbf{c} = 1,$$

where e_* is the specific value on the wire exiting R and entering Q. Conversely,

$$\exists !e' : e'^T \hat{H}' e' = e'^T \hat{R} \hat{Q} e'$$

$$= e'^T \hat{R} \left(\sum_{c'} c' c'^T \right) \hat{Q} e'$$

$$= e'^T \hat{R} c'_* c'_*^T \hat{Q} e' = 1,$$

holds. The only way H and H' each have a *unique* fixed point is with the identification $e_* = e'$. Therefore, both representations H and H' assign the same values to the wires. By the above translation from *open* to *closed* circuits, we see that the same reasoning can be applied to open circuits.

Above, we considered *deterministic* Markov processes. It is natural to extend this model to probabilistic processes, *i.e.*, stochastic matrices. The logical-consistency condition in that case, as studied in Ref. [15], is

$$\operatorname{Tr} \hat{H} = 1,$$

$$\forall i, j : \hat{H}_{i,j} \ge 0,$$

$$(2)$$

i.e., the diagonal of \hat{H} consists of non-negative numbers (probabilities) that add up to 1. Equation (2) can be interpreted as "the average number of fixed points is 1." To see this, we decompose H as a convex combination of *deterministic* matrices

$$\hat{H} = \sum_{i} p_i \hat{H}_i \,,$$

where for all i, \hat{H}_i is deterministic. Then, Equation (2) states

$$\operatorname{Tr} \hat{H} = \sum_{i} p_{i} \operatorname{Tr} \hat{H}_{i} = 1.$$

For an arbitrary deterministic matrix \hat{D} , the expression $\operatorname{Tr} \hat{D}$ represents the *number* of fixed points, with which we arrive at the stated interpretation.

An open non-causal circuit can be represented by a comb [5] G which is a higher-order transformation — G transforms the gate H' to a new gate (see Figure 3c). The comb G, for instance, could connect the output from H' with the input of H', as long as the composition remains logically consistent.

IV. COMPUTATIONAL ADVANTAGE

The logical-consistency requirement forces the value on a looping wire to be the unique fixed point of the transformation. This can be exploited for *finding fixed points* of a black box. Suppose we are given a black box B that takes (produces) a d-dimensional input (output) and has a *unique* fixed point x previously unknown to us. As a Markov matrix, B is

$$\hat{B} = \sum_{i=0}^{d-1} e_i i^T$$
, with $|\{i \, | \, e_i = i\}| = 1$.

Our task is to find the fixed point x in as few queries as possible. If we solve this task with a causal circuit, then, in the worst case, d-1 queries are needed. In contrast, with a non-causal circuit, a *single* query suffices. The reason for this is that the black box is queried with the fixed point only. Any other query would lead to a logical contradiction, and, therefore, does not occur. For that purpose, we just connect the output of B with the input of B and use a second wire to read out the value (see Figure 4a). This circuit is logically

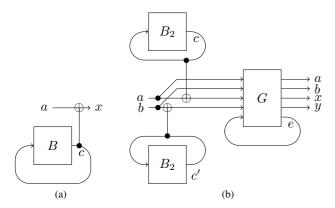


Figure 4. Fixed point search for a black box with one and a black box with two fixed points. (a) The output x is the fixed point c added to the input a. (b) Circuit for finding a fixed point for a black box with two fixed points.

consistent because

$$\forall a, \exists! c, x : (\boldsymbol{x} \otimes \boldsymbol{c})^T \hat{C} (\mathbb{1} \otimes \hat{B}) (\boldsymbol{a} \otimes \boldsymbol{c})$$
$$= (\boldsymbol{x} \otimes \boldsymbol{c})^T \hat{C} (\boldsymbol{a} \otimes \hat{B} \boldsymbol{c}) = 1,$$

where \hat{C} is the CNOT gate and $\mathbb{1}$ is the identity. This construction, however, works only if B has a *unique* fixed point. Suppose B_2 has *two* fixed points. In that case, the circuit from Figure 4b can be used to find both fixed points with two queries. Additionally to short-cutting the black boxes, we need to introduce a gate G that ensures a *unique* fixed point of the whole circuit. The gate G works in the following way

$$\hat{G} = \sum_{e,c-a < c'-b} (m{a} \otimes m{b} \otimes m{c} \otimes m{c'} \otimes m{0}) (m{a} \otimes m{b} \otimes m{c} \otimes m{c'} \otimes m{e})^T + \\ \sum_{e,c-a \geq c'-b} (m{a} \otimes m{b} \otimes m{c} \otimes m{c'} \otimes m{ar{e}}) (m{a} \otimes m{b} \otimes m{c} \otimes m{c'} \otimes m{e})^T \,,$$

where e is binary, $\bar{e} = e \oplus 1$, the addition is carried out modulo 2, and **0** is a 2-dimensional vector representing the value 0. In words, if the value c on the upper wire is less than the value on the lower wire c', and e is 0, then we get a fixed point on the third wire of G (variable e in Figure 4b). Otherwise, the bit on the third wire gets flipped — no fixed point. This guarantees that all loops together have a unique fixed point. Ironically, the gate G suppresses certain fixed points on the previous loops by introducing a logical inconsistency at a later point in the circuit. This resembles "anthropic computing" [14], where one guesses the solution to a problem and commits suicide if the guess was wrong — a recipe to solve NP-complete problems in the relative-state interpretation of quantum mechanics [16] and where consciousness follows only those branches where the programmer remains alive. Such a construction can be used to find the fixed points of a black box with a few fixed points and where the number of fixed points is known. For a large number n of fixed points, e.g., n = d/2, we can use the probabilistic approach to non-causal circuits. Let B_n be a

black box with n fixed points and input and output spaces of dimension d. The Markov matrix of B_n is

$$\hat{B}_n = \sum_{i=0}^{d-1} e_i i^T$$
, with $|\{i \mid e_i = i\}| = n$.

We construct a randomized gate where the average number of fixed points is one:

$$\hat{B}' = \frac{1}{n}\hat{B}_n + \frac{n-1}{n}\hat{N},$$

with

$$\hat{N} = \sum_{i=0}^{n-1} \overline{i} i^T, \quad \overline{i} = i \oplus 1.$$

The gate \hat{N} can be understood as a d-dimensional generalization of the NOT gate for bits: The input is increased by one modulo d. Such an \hat{N} has no fixed points. The mixture \hat{B}' is logically consistent, because

$$\operatorname{Tr}\left(\frac{1}{n}\hat{B}_n + \frac{n-1}{n}\hat{N}\right) = \frac{1}{n}\operatorname{Tr}\hat{B}_n + \frac{n-1}{n}\operatorname{Tr}\hat{N} = 1.$$

This means that we can use the circuit from Figure 4a to find a random fixed point of B_n .

We apply these tools to find solutions to instances of search problems with a known number of solutions, and where a guess for a solution can be verified efficiently by a verifier V. In other words, we can find solutions to NP search problems, yet where the number of solutions to an instance must be known to us in advance. Note that the following construction does not solve a decision problem, but rather finds the solution. Suppose an instance I to a problem Π has a *unique* solution. We replace the gate B of Figure 4a with a new gate V' that acts in the following way: It takes a guess c for a solution to $\Pi(I)$ as input, runs V to verify c. If V accepts c, then V'outputs c, and otherwise, V' outputs $c \oplus 1$, where the addition is carried out modulo d. Such a circuit has a unique fixed point c which equals the solution of $\Pi(I)$. This, for instance, could be applied to a SAT formula, where a unique assignment of values to variables exist which make the formula true.

V. OTHER NON-CAUSAL COMPUTATIONAL MODELS

We briefly discuss non-causal Turing machines and non-causal billiard computers. A Turing machine T has a tape, a read/write head, and an internal state machine. After every read instruction, the state machine moves to the next internal state, and thereby decides what to write and where to move the head to. A non-causal Turing machine is a machine where parts of the tape are not "within time:" "Future" (from the head's point of view) write instructions influence "past" read instructions. A symbol that is written at time t to position j could be read at time t' < t form position j, i.e., symbols can be read "before" they are written. This, as other self-referential systems, leads to problems that can be solved if we enforce the condition of logical consistency, as discussed above. Another issue is that multiple write instructions could overwrite the value on position j. This leaves open the question what value

is read. We can overcome this issue by running the Turing machine in a reversible fashion and by generating a history tape [17], where *no* memory position gets overwritten. An example of a non-causal Turing machine is where the *history* tape is non-causal in the sense that symbols can be read "before" they are written.

The billiard computer is a model of computation on a billiard table [1]. Before the computation starts, obstacles are placed on the table in such a way that the induced reflections of the balls and the collisions among the balls result in the desired computation. A non-causal version of a billiard computer is a billiard table where the holes are connected with closed timelike curves (CTCs) [2] that are logically consistent. Now, a billiard ball could also collide with its younger self; this introduces a non-causal effect. Echeverria, Klinkhammer, and Thorne [2] showed that solutions to CTC-dynamics that are not overdetermined exist. However, all solutions that they found are underdetermined. The non-causal circuits presented in this work indicate that also logically consistent non-causal billiard computers are admissible.

VI. CONCLUSION AND OPEN QUESTIONS

We show that models of computation, where parts of the output of a computation are (re)used as input to the same computation, are logically possible. Furthermore, such a model of computation helps to solve certain tasks more efficiently. The question is how much more powerful this new model of computation is, and whether uncomputable tasks become computable when compared to the standard circuit model. A strong restriction of the model is that, before one can find a fixed point, one needs to know the number of fixed points. For instance, if we want to find a satisfying assignment for a SAT formula F with variables x_0, x_1, \ldots , we first need to know the number of satisfying assignments — otherwise we do not know how to construct the circuit. Ironically, this means that to solve a SAT problem without any promise, we first need to solve a problem that is believed to be much harder: a #SAT problem. One might want to apply the Valiant-Vazirani [18] method to $F' = F \vee (x_0 \wedge x_1 \wedge \dots)$ to reduce the number of satisfying assignments to 1.1 The problem that we are left with is: We do *not* know whether the output F'' of the Valiant-Vazirani method has a unique satisfying assignment or not the reduction is probabilistic. Therefore, we cannot plug $F^{\prime\prime}$ into a circuit, like the one shown in Figure 4a, to find the fixed point.

A model of computation similar to but more general than ours is based on Deutsch's [19] CTCs. Aaronson and Watrous [20] showed that the classical special case of Deutsch's model can solve problems in PSPACE efficiently. However, in Deutsch's model, in contrast to ours, the information antinomy arises. Deutsch mitigates this issue by defining that the value on the looping wire is the uniform mixture of all solutions. This introduces a non-linearity into Deutsch's model: The output of a circuit depends non-linearly on the input. A

consequence of this is that — in the quantum version — quantum states can be cloned [21]. The model studied here, as it is linear, is not exposed to such consequences.

ACKNOWLEDGMENTS

We thank Mateus Araújo, Veronika Baumann, Cyril Branciard, Časlav Brukner, Fabio Costa, Paul Erker, Adrien Feix, Arne Hansen, Alberto Montina, Christopher Portmann, and Benno Salwey for helpful discussions. This work was supported by the Swiss National Science Foundation (SNF), the National Centre of Competence in Research "Quantum Science and Technology" (QSIT) and the COST action on Fundamental Problems in Quantum Physics.

REFERENCES

- [1] E. Fredkin and T. Toffoli, "Conservative logic," *International Journal of Theoretical Physics*, vol. 21, no. 3-4, pp. 219–253, Apr. 1982.
- [2] F. Echeverria, G. Klinkhammer, and K. S. Thorne, "Billiard balls in wormhole spacetimes with closed timelike curves: Classical theory," *Physical Review D*, vol. 44, no. 4, pp. 1077–1099, Aug. 1991.
- [3] G. Chiribella, "Perfect discrimination of no-signalling channels via quantum superposition of causal structures," *Physical Review A*, vol. 86, no. 4, p. 040301, Oct. 2012.
- [4] T. Colnaghi, G. M. D'Ariano, S. Facchini, and P. Perinotti, "Quantum computation with programmable connections between gates," *Physics Letters A*, vol. 376, no. 45, pp. 2940–2943, Oct. 2012.
- [5] G. Chiribella, G. M. D'Ariano, P. Perinotti, and B. Valiron, "Quantum computations without definite causal structure," *Physical Review A*, vol. 88, no. 2, p. 022318, Aug. 2013.
- [6] M. Araújo, F. Costa, and Č. Brukner, "Computational Advantage from Quantum-Controlled Ordering of Gates," *Physical Review Letters*, vol. 113, no. 25, p. 250402, Dec. 2014.
- [7] L. M. Procopio, A. Moqanaki, M. Araújo, F. Costa, I. Alonso Calafell, E. G. Dowd, D. R. Hamel, L. A. Rozema, Č. Brukner, and P. Walther, "Experimental superposition of orders of quantum gates," *Nature Communications*, vol. 6, p. 7913, Aug. 2015.
- [8] O. Oreshkov, F. Costa, and Č. Brukner, "Quantum correlations with no causal order," *Nature Communications*, vol. 3, p. 1092, Oct. 2012.
- [9] Ä. Baumeler, A. Feix, and S. Wolf, "Maximal incompatibility of locally classical behavior and global causal order in multiparty scenarios," *Physical Review A*, vol. 90, no. 4, p. 042106, Oct. 2014.
- [10] Ä. Baumeler and S. Wolf, "The space of logically consistent classical processes without causal order," *New Journal of Physics*, vol. 18, no. 1, p. 013036, Jan. 2016.
- [11] C. Branciard, M. Araújo, A. Feix, F. Costa, and Č. Brukner, "The simplest causal inequalities and their violation," *New Journal of Physics*, vol. 18, no. 1, p. 013008, Jan. 2016.
- [12] A. Feix, M. Araújo, and Č. Brukner, "Quantum superposition of the order of parties as a communication resource," *Physical Review A*, vol. 92 no. 5, p. 052326, Nov. 2015.
- vol. 92, no. 5, p. 052326, Nov. 2015.
 [13] M. Tegmark, "The Interpretation of Quantum Mechanics: Many Worlds or Many Words?" Fortschritte der Physik, vol. 46, no. 6-8, pp. 855–862, nov 1998.
- [14] S. Aaronson, "Guest Column: NP-complete problems and physical reality," ACM SIGACT News, vol. 36, no. 1, p. 30, mar 2005.
- [15] Ä. Baumeler and S. Wolf, "Device-independent test of causal order and relations to fixed-points," *New Journal of Physics*, vol. 18, no. 3, p. 035014, apr 2016.
- [16] H. Everet, ""Relative State" Formulation of Quantum Mechanics," Reviews of Modern Physics, vol. 29, no. 3, pp. 454–462, jul 1957.
- [17] C. H. Bennett, "Logical Reversibility of Computation," *IBM Journal of Research and Development*, vol. 17, no. 6, pp. 525–532, Nov. 1973.
- [18] L. G. Valiant and V. V. Vazirani, "NP is as easy as detecting unique solutions," *Theoretical Computer Science*, vol. 47, pp. 85–93, 1986.
- [19] D. Deutsch, "Quantum mechanics near closed timelike lines," *Physical Review D*, vol. 44, no. 10, pp. 3197–3217, Nov. 1991.
- [20] S. Aaronson and J. Watrous, "Closed timelike curves make quantum and classical computing equivalent," *Proceedings of the Royal Society* A: Mathematical, Physical and Engineering Sciences, vol. 465, no. 2102, pp. 631–647, Feb. 2009.

¹The reason why we modify F to F' is to guarantee satisfiability.

[21] T. A. Brun, M. M. Wilde, and A. Winter, "Quantum State Cloning Using Deutschian Closed Timelike Curves," *Physical Review Letters*, vol. 111, no. 19, p. 190401, Nov. 2013.