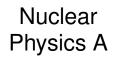


Available online at www.sciencedirect.com



Nuclear Physics A 00 (2021) 1-5



www.elsevier.com/locate/procedia

PHENIX results on centrality dependence of yields and correlations in *d*+Au collisions at $\sqrt{s_{_{NN}}}$ =200 GeV

Takao Sakaguchi, for the PHENIX Collaboration¹

Brookhaven National Laboratory, Physics Department, Upton, NY 11973, USA.

Abstract

PHENIX has measured the transverse momentum (p_T) spectra and two particle angular correlations for high p_T particles in *d*+Au collisions at $\sqrt{s_{NN}}$ =200 GeV using the RHIC Year-2008 run data. The azimuthal angle correlations for two particles with a large rapidity gap exhibit a ridge like structure. Using the π^0 reconstructed in the EMCal, we have successfully extended the p_T reach of the correlation up to 8 GeV/*c*. We find that the azimuthal anisotropy of hadrons found at low p_T persists up to 6 GeV/*c* with a significant centrality and p_T dependence, similar to what was observed in A+A collisions.

Keywords:

1. Introduction

The small collision systems such as p/d+A collisions have been considered a good laboratory to quantify cold nuclear matter effects, a necessary baseline for understanding the effects of the hot and dense medium produced in A+A collisions. After the the ridge-like structure in the long-range rapidity correlation in p+Pb collisions at $\sqrt{s_{NN}}$ =5.02 TeV at the LHC was reported [1, 2], however, the systems can no longer be considered as a simple cold nuclear matter. The study at the LHC was followed by the PHENIX experiment at RHIC, and a finite v_2 of hadrons in 0-5 % central d+Au collisions using both the two-particle angular correlation method and the event-plane method were shown [3, 4]. These observations led the community to explore any phenomena found in A+A collisions, in p/d+A collisions. Recently, interest has focused on the high $p_{\rm T}$ region in the small systems. If the collective behavior in low $p_{\rm T}$ is hydrodynamic, the phenomena should cease at higher p_T [5, 6], while a CGC-motivated model would produce a correlation even at high $p_{\rm T}$ [7]. The hydrodynamical scenario would also suggest that the energy loss of hard scattered partons may occur in the small systems, and result in small but sizable anisotropy of the particle emission at high $p_{\rm T}$. The recent PHENIX measurement of the reconstructed jets in minimum bias d+Au collisions at $\sqrt{s_{_{NN}}}$ =200 GeV shows little or no modification of their production rates compared to those expected from p+p collisions within the experimental uncertainty, while a strong centrality dependence in the rates has been observed [8]. Extending the measurement of v_n (or c_n) to high p_T may contribute to understanding the

¹For the full PHENIX Collaboration author list and acknowledgments, see Appendix "Collaboration" of this volume

interplay of high p_T particles and the possible medium created in the *d*+Au collisions. We show the latest results on the azimuthal angle correlation of pairs of hadrons with a large rapidity gap in *d*+Au and *p* + *p* collisions.

2. Analysis

PHENIX recorded an integrated luminosity of 80 nb^{-1} in *d*+Au collisions and that of 5.2 pb^{-1} in *p*+*p* collisions in RHIC Year-8 run. The events were triggered by Beam-Beam counter (BBC) located at $3.1 < |\eta| < 3.9$ covering the full azimuth. The detail description of the PHENIX detector system is found in a literature [9]. The long-range two particle correlation functions were constructed by pairing the charged hadrons in the mid-rapidity region ($|\eta| < 0.35$, defined as CNT) with the energy deposited in the towers of Muon Piston Calorimeter (MPC) sitting either south ($-3.7 < \eta < -3.1$) or north ($3.1 < \eta < 3.9$). Figure 1(a) show the position of each PHENIX detector component in the $\phi - y$ coordinate. Note that the MPC south (MPCS) is

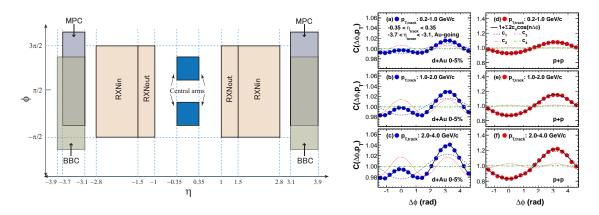


Fig. 1. (a, left) Configuration of PHENIX detector in $\phi - y$ coordinate. (b, right) Two particle angular correlation functions using charged hadrons measured in CNT, and tower energies measured in MPC south detector in 0-5 % *d*+Au collisions.

sitting in Au-going direction, which has more multiplicity, in case of d+Au collisions, while the MPC north (MPCN) is sitting in d-going direction. For reaching higher p_T , we substituted the charged hadrons with π^0 measured by the electromagnetic calorimeter (EMCal) through the $\pi^0 \rightarrow \gamma\gamma$ channel. We defined the $\gamma\gamma$ invariant mass region of 0.12-0.16 GeV/ c^2 as the π^0 region. There is a combinatoric background underneath the π^0 peak, and we accounted for this contribution in systematic uncertainty estimate. We applied different energy threshold for MPC tower energy between charged hadrons and π^0 ; we used 3 GeV when associating with charged hadrons and 0.3 GeV for π^0 .

After constructing correlation functions, we fitted them with Fourier series for quantifying their shape:

$$\frac{dN}{d\Delta\phi} = N_0 1 + 2c_1 \cos(\Delta\phi) + 2c_2 \cos(2\Delta\phi) + 2c_3 \cos(3\Delta\phi) + 2c_4 \cos(4\Delta\phi)$$

where c_n can be written as $c_n = v_n(MPC) \times v_n(CNT)$. In the following section, we show the correlation functions as well as the c_n 's obtained from the fit.

3. Results and discussion

In Figure 1(b), we show the correlation functions for charged hadrons in CNT associated with MPCS for 0-5 % *d*+Au collisions, together with the ones in p + p collisions as reference. Comparing to the p + p collision case, the correlation functions for *d*+Au collisions have peaks at near side ($\Delta \phi \sim 0$), which is well described by a second order Fourier term. The peaks become much prominent as going to higher p_{T} . It was found that the similar correlation is seen for CNT-MPCN correlation for the same centrality, but the

magnitude is much smaller. Solid lines show the total fit to the Fourier series as described in the previous section, while the dotted lines show each term of the series. Using π^0 in CNT, we have successfully extended our measurement in p_T compared to that from charged hadrons as shown in Figure 2(a). The peaks at near

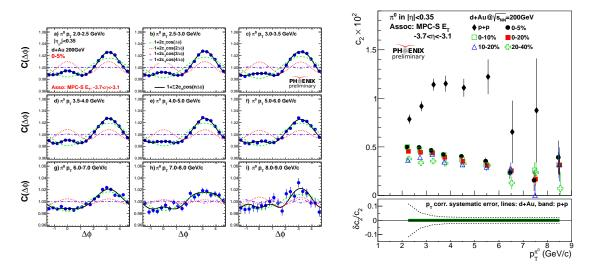


Fig. 2. (a, left) Two particle angular correlation functions using π^0 reconstructed in CNT, and tower energies measured in MPC south detector in 0-5 % *d*+Au collisions. (b, right) c_2 values obtained from Fourier series fit to the π^0 -MPCs correlation functions.

side are clearly seen up to $p_T \sim 6 \text{ GeV}/c$, while the magnitudes decrease with p_T . The definition of the lines are same as Figure 1(b). In order to quantify the line shape of the correlation functions, we plotted the c_2 from the Fourier series fit for various centralities in d+Au collisions as a function of p_T of π^0 , together with that in p + p collisions. The result is shown in Figure 2(b). The bottom panel show the relative systematic uncertainty for the data points shown in the top panel. The main component of the uncertainty is from the uncertainty of the correlation between combinatoric background under π^0 and MPCS. As was seen in the correlation functions, the c_2 's are decreasing as a function of p_T . Due to the large magnitude of c_2 in p + pcollisions, the c_2 's from d+Au collisions look similar. However, there is a clear centrality dependence of the c_2 ; higher c_2 values are seen as going to more central collisions.

The c_1 is the dipole component and primarily resulted in from back-to-back jet contribution or energy conservation of the system. Therefore, we assume that c_1 can be a proxy of primordial multiplicity-related effect and "normalize" c_2 so that we can compare apple-to-apple level among various centralities in d+Au and p + p collisions. With this idea in our mind, we computed $-c_2/c_1$ as shown in Figure 3(a). The bottom panel is showing the systematic uncertainty as similarly defined as in Figure 2. Note that both statistical and systematic uncertainties are smaller in $-c_2/c_1$ compared to $-c_2$, because some of the uncertainties in c_2 and c_1 are correlated and can be canceled out in the ratio. This way, we clearly see the centrality dependent change of Fourier coefficients, which approach to the $-c_2/c_1$ in p + p collisions, as going to more peripheral collisions. Assuming $c_3 = c_4 = 0$ and requiring $(\partial^2/\partial\Delta\phi^2)(dN/d\Delta\phi) = 0$ result in $-c_2/c_1 = 0.25$ which is also shown on Figure 3(a) as a dotted line. If the points are above this line, the distribution shows "hill", while the distribution shows "valley" if the points are below. We found that $c_3 = c_4 = 0$ is a very good assumption in d+Au and p + p collision case. As we see in the correlation functions, the hill persists up to $\sim 6 \text{ GeV}/c$ for 0-5% d+Au collisions. Finally, we show the CNT-MPCN correlation for a comparison, again using π^0 in CNT in Figure 3(b). Although the finite $-c_2/c_1$ and their slight centrality dependence are seen, the trend is very different compared to the one from CNT-MPCS. This shows the ridge like structure is asymmetric in rapidity. This result is consistent with previous PHENIX results as well as the recent STAR publication [10].

These results show that the $p_{\rm T}$ and centrality dependence of the ridge like structure in d+Au collision resembles what was observed in A+A collisions, indicating the possibility that both collective behavior and

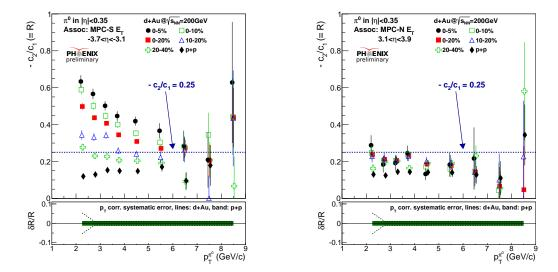


Fig. 3. $-c_2/c_1$ values obtained from Fourier series fit to the π^0 -MPCS (a, left) and π^0 -MPCN (b, right) two particle angular correlation functions.

differential energy loss play a role also in d+Au collisions. The result may contribute to understanding the centrality dependence of the reconstructed jets [8].

4. Summary

In these proceedings, the latest results on two particle angular correlations for high p_T particles in d+Au collisions at $\sqrt{s_{_{NN}}}$ =200 GeV are shown. We found that the azimuthal angle correlations for two particles with a large rapidity gap exhibits a ridge like structure mainly coming from the collective nature of the system. Using the π^0 reconstructed in the EMCal, we have successfully extended the p_T reach of the correlation up to 8 GeV/*c*. We found that the azimuthal anisotropy of hadrons found in low p_T persists up to 6 GeV/*c* with a significant centrality and p_T dependence, similar to what was observed in A+A collisions.

References

- G. Aad, et al., Observation of Associated Near-Side and Away-Side Long-Range Correlations in √s_{NN}=5.02??TeV Proton-Lead Collisions with the ATLAS Detector, Phys. Rev. Lett. 110 (18) (2013) 182302. arXiv:1212.5198, doi:10.1103/ PhysRevLett.110.182302.
- [2] G. Aad, et al., Measurement of long-range pseudorapidity correlations and azimuthal harmonics in √s_{NN} = 5.02 TeV proton-lead collisions with the ATLAS detector, Phys. Rev. C90 (4) (2014) 044906. arXiv:1409.1792, doi:10.1103/PhysRevC. 90.044906.
- [3] A. Adare, et al., Quadrupole Anisotropy in Dihadron Azimuthal Correlations in Central d+Au Collisions at *S_{NN}*=200 GeV, Phys. Rev. Lett. 111 (21) (2013) 212301. arXiv:1303.1794, doi:10.1103/PhysRevLett.111.212301.
- [4] A. Adare, et al., Measurement of long-range angular correlation and quadrupole anisotropy of pions and (anti)protons in central d+Au collisions at $\sqrt{s_{NN}}$ =200 GeV, Phys. Rev. Lett. 114 (19) (2015) 192301. arXiv:1404.7461, doi:10.1103/ PhysRevLett.114.192301.
- P. Bozek, W. Broniowski, Collective dynamics in high-energy proton-nucleus collisions, Phys. Rev. C88 (1) (2013) 014903.
 arXiv:1304.3044, doi:10.1103/PhysRevC.88.014903.
- [6] A. Bzdak, B. Schenke, P. Tribedy, R. Venugopalan, Initial state geometry and the role of hydrodynamics in proton-proton, protonnucleus and deuteron-nucleus collisions, Phys. Rev. C87 (6) (2013) 064906. arXiv:1304.3403, doi:10.1103/PhysRevC. 87.064906.
- [7] K. Dusling, R. Venugopalan, Comparison of the color glass condensate to dihadron correlations in proton-proton and protonnucleus collisions, Phys. Rev. D87 (9) (2013) 094034. arXiv:1302.7018, doi:10.1103/PhysRevD.87.094034.
- [8] A. Adare, et al., Centrality-dependent modification of jet-production rates in deuteron-gold collisions at $\sqrt{s_{NN}}=200$ GeV, arXiv:1509.04657; also A. Hanks, these proceedings.
- [9] K. Adcox, et al., PHENIX detector overview, Nucl. Instrum. Meth. A499 (2003) 469-479. doi:10.1016/S0168-9002(02) 01950-2.

[10] L. Adamczyk, et al., Long-range pseudorapidity dihadron correlations in d+Au collisions at $\sqrt{s_{\rm NN}} = 200$ GeV, Phys. Lett. B747 (2015) 265–271. arXiv:1502.07652, doi:10.1016/j.physletb.2015.05.075.