A Control-variable Regression Monte Carlo Technique for Short-term Electricity Generation Planning

Magnus Perninge^{*†}

September 27, 2018

Abstract

In the day-to-day operation of a power system, the system operator repeatedly solves short-term generation planning problems. When formulating these problems the operators have to weigh the risk of costly failures against increased production costs. The resulting problems are often high-dimensional and various approximations have been suggested in the literature.

In this article we formulate the short-term planning problem as an optimal switching problem with delayed reaction. Furthermore, we proposed a control variable technique that can be used in Monte Carlo regression to obtain a computationally efficient numerical algorithm.

MSC Classification: 90B50 91G60

1 Introduction

Present operating conditions for power markets, with less expensive renewable generation facilities located far from the major loads, create a situation where market forces often drive the operation towards heavily loaded power grids. During operation of a power system, the system operator acts to maintain secure deliverance of electricity by re-dispatching the generation to avoid overloading the network. The optimization problem that the system operator is faced with is thus that of balancing the need for secure operation against economic efficiency.

The objective of this article is to formulate the problem of specification of optimal generation redispatch strategies, referred to as the short-term generation planning problem, as an optimal switching problem [7], where the system operator switches between different production set-points in a group of controllable power plants. It is, thus, a generalization of the work in [19].

The resulting optimal switching problem is characterized by a high-dimensional driving noise process and execution delays. As computational time is of the essence in power system operation planning we also propose an efficient numerical algorithm based on applying a control variable in Monte Carlo regression [14].

The use of control variables in Monte Carlo regression was suggested (but not implemented) in [3] as a means of improving the efficiency of American options pricing in high dimensions. In the American options case there is an obvious candidate for a control variable in the European option price, but for general optimal switching problems there is no natural counterpart.

To facilitate the algorithm we develop upper and lower bounds of the value function through lower dimensional approximations of the initial problem. The lower bound is then used as control variable when solving the initial problem.

^{*}M. Perninge is with the Department of Automatic Control, Lund University, Lund, Sweden. e-mail: magnus.perninge@control.lth.se.

[†]M. Perninge is a member of the LCCC Linnaeus Center and the eLLIIT Excellence Center at Lund University. This work was supported by the Swedish Research Council through the grant NT-14, 2014-3774

The proposed method defines a novel approach to power system operation. Previously, applications of optimal switching to problems related to electricity markets and operation has mainly been aimed at the optimal operation of a single power plant to maximize the income of the producer [5, 8, 9, 1].

The remainder of the article is structured as follows. In the next section the system operators planning problem (Problem 1) is posed. In Section 3 we show that a dynamic programming principle holds for the value function of Problem 1. Then, in Section 4, the lower and the upper bounds are presented. Section 5 is devoted to numerical solution. Here, we explain how a mix of value function approximation and policy approximation can be applied to increase computational efficiency for optimal switching problems with delays. In Section 6 the proposed algorithm is tested on two numerical examples.

2 Problem setup

In this section we formulate a risk adequate version of the short-term electricity generation planning problem. The power system model that we adopt is a static AC-network model that is common in optimal power flow formulations [15].

2.1 Network model

Assume an AC-power network consisting of a set of nodes $\mathcal{N} = \{0, 1, \ldots, n_N\}$ connected by a set $E_0 \subset \mathcal{N} \times \mathcal{N}$ of edges. In each node, $j \in \mathcal{N}$, we define a complex voltage $V_j \in \mathbb{C}$ such that $|V_j|$ is the voltage magnitude at the node and $\angle V$ is the phase angle relative to the reference node $0 \in \mathcal{N}$.

The system nodes \mathcal{N} contain a set of nodes $\mathcal{N}_G = \{1, \ldots, n_G\}$ where controllable generators are connected and a set of nodes, \mathcal{N}_L , where loads are connected. For the purpose of power flow analysis, each node $j \in \mathcal{N}$ is characterized by two complex variables s_j and V_j , or, alternatively, by four real variables p_j , q_j , $|V_j|$ and $\angle V_j$, where $s_j = p_j + iq_j \in \mathbb{C}$ is the (complex) power injected into the system at Node j.

For a generator node $j \in \mathcal{N}_G$ the injected active power p_j is controlled by the producer and automated systems in the generator tries to keep the nodal voltage magnitude at a reference value V_j^{ref} . Nodes where p_j and $|V_j|$ are known are referred to as PV-nodes. The production of reactive power is closely connected to the output voltage and the reactive power that a generator can produce is limited. Hence, the generator may not manage to keep the voltage magnitude at the reference value under stressed conditions. In this case the node becomes what is known as a PQ-node with p_j still controlled by the producer, but with $q_j = \bar{q}_j$ and $|V_j| < V_j^{ref}$.

All other nodes are also PQ-nodes since, in steady state, the injected active and reactive power in these nodes are either set by the consumer demand (load nodes) or equal zero (empty nodes).

In the reference node, j = 0, the mismatch of power injected into the system is balanced. Although this is a generator node the active power production in this node is not actively controlled. This node is referred to as the slack node and the convention of setting $\angle V_0 = 0$ is generally applied.

The Branch injection model (BIM) is a result of applying Kirchoff's current law to each node of the system. For each edge $(j,k) \in E_0$ let $y_{jk} \in \mathbb{C}$ be the admittance of the corresponding power line. The power injected into the network at node j is then given by

$$s_{j} = \sum_{k, (j,k) \in E_{0}} y_{jk}^{H} V_{j} (V_{j}^{H} - V_{k}^{H}), \, \forall j \in \mathcal{N},$$
(2.1)

where the superscript H denotes the Hermitian (complex conjugate transpose). The system of equations

(2.1) is known as the power flow equations for the BIM. Together with the constraints

$$|V_j| \le V_j^{ref}, \quad \forall j \in \mathcal{N}_G,$$

$$(2.2a)$$

$$q_j \le \bar{q}_j, \quad \forall j \in \mathcal{N}_G,$$

$$(2.2b)$$

$$(|V_j| - V_j^{ref})(q_j - \bar{q}_j) = 0, \quad \forall j \in \mathcal{N}_G,$$

$$(2.2c)$$

the power flow equations give a criterion for feasibility of operating points.

Remark 2.1. Additional operation constraints such as line-thermal limits and limits on the voltage magnitudes in load-nodes are often added to the power flow equations.

To simplify notation we will use the common assumption that $\varphi_j = \angle s_j$ is constant in all load nodes. We thus end up with a vector of system parameters $(p_G, p_D) \in \mathbb{R}^{n_G}_+ \times \mathbb{R}^{n_L}_+$, to which the nodal-voltages will adapt.

Remark 2.2. We take the demand, p_D , as a parameter rather than the load, p_L , since the demand can be assumed to take any value in $\mathbb{R}^{n_L}_+$ while the actual nodal-loading is restricted by power flow feasibility.

2.2 Feasible sets and contingencies

By the physical laws of electricity transfer, the set of parameters for which the extended set of power flow equations (2.1)-(2.2) have a solution is limited [6]. We define

$$G_0 := \{ (p_G, p_D) \in \mathbb{R}^{n_P}_+ : \exists V \in \mathbb{C}^{n+1} \text{ that solves } (2.1) \text{ and } (2.2) \},\$$

so that G_0 is the set of all parameter vectors for which there is a solution to the power flow equations.

When an event occurs that leads to failure of one or more of the power lines, the network topology will change. A typical such event is a short-circuit after which a power line is disconnected. The failure of a power line is referred to as a contingency. Assume that a set of n_c contingencies have been deemed plausible, after which the remaining power lines make up the edges $E_i \subset E_0$ for $i = 1, \ldots, n_c$ in the network graph.

To each post-contingency network graph corresponds a new feasible set and we define

$$G_i := \{(p_G, p_D) \in \mathbb{R}^{n_P} : \exists V \in \mathbb{C}^{n+1} \text{ that solves } (2.1) \text{ (with } E_0 \text{ replaced by } E_i) \text{ and } (2.2)\}.$$

We denote by ∂G_i the boundary of the set G_i . Let $D_G \subset \mathbb{R}^{n_G}_+$ be a convex and compact subset of the production levels that p_G can take and define, for each $p_G \in D_G$, the set $G_i(p_G) := \{p_D \in \mathbb{R}^{n_L}_+ : (p_G, p_D) \in G_i\}$.

Assumption 2.3. We make the following assumptions/modifications of the closed sets $G_i \subset \mathbb{R}^{n_G} \times \mathbb{R}^{n_L}_+$, for $i = 0, 1, \ldots, n_c$,

- A) G_i is convex and compact.
- B) For all $p_G \in D_G$ and $p_D \in \mathbb{R}^{n_L}_+$ there exists $z \ge 0$ such that $(p_G, p_D z) \in G_i$.
- C) For all $p_G \in D_G$ we have $(\{p_G\} \times G_i(p_G)) \cap \operatorname{int} G_i \neq \emptyset$.
- D) We extend G_i using the load over-satisfaction concept [2]: if $(p_G, p_D) \in G_i$, then $(p_G, p'_D) \in G_i$ for all $p'_D \in \mathbb{R}^{n_L}_+$ with $p'_D \leq p_D$.

Remark 2.4. Assumption 2.3.A was long believe to hold for all systems until a counterexample was presented in [10]. Since then a number of counterexamples have been presented, and finding conditions under which Assumption 2.3.A (or slightly weaker versions) holds is today an active field of research (see *e.g.* [22, 15, 16]).

Assumptions 2.3.B is natural as the operation should never be dispatched in a way that no load disruption can save the system. Assumptions 2.3.C is purely technical and should hold in all realistic cases.

The rationality behind Assumption 2.3.D is that, in case of an emergency, it should be a possible to increase the load (without a substantial cost) in order to save the system.

2.3 Voltage stability

The power consumed at a load node, $j \in \mathcal{N}_L$, is given by $s_j = -y_{L,j}^H |V_j|^2$, where $y_{L,j} \in \mathbb{C}$ is the load admittance. To account for voltage drops, mechanisms embedded either in the connection to lower level subsystems or in the loads themselves alter the load admittance, to maintain balance between the consumed power and the demanded power¹. For pedagogical purpose we can model this behavior by the simplified characteristic

$$\frac{d}{dt}\Re[y_{L,j}] = \frac{1}{K_{\mathrm{LR},j}}(p_{Dj} - p_{Lj}),$$

where $p_{Lj} = -\Re[s_j]$ and K_{LR} a positive constant. If, at any time, the active power demand is above what the system can supply we must have $p_{Dj} > p_{Lj}$. This gives rise to an increasing load conductance $\Re[y_{L,j}]$. By the nature of power flow, increasing a sufficiently high load conductance leads to an even smaller load [6]. This makes power flow feasibility critical in the sense that unless actions are taken a voltage collapse will occur in the manner of an accelerating real part of $y_{L,j}$ with the implication that $|V_j| \to 0$. If, on the other hand, the vector of active power productions and complex power demands is inside the feasible domain, a voltage stable operating point exists [6].

2.4 Load disruption

In light of the previous discussion we realize that operating the system in a way that leads to infeasible demand may have catastrophical consequences. However, there are countermeasures that can be taken if such an event should occur. The most effective countermeasure is to disconnect parts of the consumers to salvage the remainder of the system. As modern society is very dependent on having a continuous supply of electricity, there is a large societal cost associated to disconnection of consumers.

We assume that if contingency i occurs, load is immediately disconnected to return operation to the feasible set. We assume that the cost of disconnecting loads is linear in the amount of disconnected load, but may differ between different nodes. The immediate cost of disconnecting loads to satisfy feasibility constraints following contingency i is, thus, the minimum to

$$\min_{z_i \in \mathbb{R}^{n_L}_+} \quad c^\top z_i \tag{2.3a}$$

subj. to
$$(p_G, p_D - z_i) \in G_i.$$
 (2.3b)

Here, $c \in \mathbb{R}^{n_L}$ is the vector of nodal costs for energy not served. We thus have c > 0.

Also in the non-contingent situation the operating point has to stay within the region of power flow feasibility.

Definition 2.5. Let $z_i^*: D_G \times \mathbb{R}^{n_L}_+ \to \mathbb{R}^{n_L}_+$ be such that $z_i^*(p_G, p_D)$ is a solution to (2.3), for $i = 0, \ldots, n_c$.

Proposition 2.6. There are constants $C_1^{LS} > 0$ and $C_2^{LS} > 0$ such that, for $i = 0, \ldots, n_c$, we have

$$|c^{\top} z_i^*(p_G, p_D)| \le C_1^{LS} ||p_D||, \quad \forall p_G \in D_G, \, p_D \in \mathbb{R}^{n_L}_+,$$
(2.4)

¹An example would be the charger of a laptop that can handle the different voltage levels in distribution grids of different regions by adapting the internal impedance.

and

$$|c^{\top} z_i^*(p_G, p_D) - c^{\top} z_i^*(p_G', p_D')| \le C_2^{LS}(||p_G - p_G'|| + ||p_D - p_D'||),$$
(2.5)

 $\forall (p_G, p_D), (p'_G, p'_D) \in D_G \times \mathbb{R}^{n_L}_+.$

Proof. First we note that by Assumptions 2.3.B a solution $z_i^*(p_G, p_D)$ always exists, but is not necessarily unique. Specifically, by Assumptions 2.3.D we have that $(p_G, 0) \in G_i$, for all $p_G \in D_G$. Hence,

$$|c^{\top} z_i^*(p_G, p_D)| \le c^{\top} p_D \le ||c|| ||p_D||.$$

For the second inequality we pick $p_G, p'_G \in D_G$ such that $c^\top z_i^*(p_G, p_D) > 0$ and $c^\top z_i^*(p_G, p_D) \ge c^\top z_i^*(p'_G, p'_D)$.

By Assumption 2.3.A and the optimality of $z_i^*(p_G, p_D)$ there is a unit vector $\eta := [\eta_G^\top \eta_L^\top]^\top \in S^{n_p-1}$ such that

$$\eta_G^{\top}(\hat{p}_G - p_G) + \eta_L^{\top}(\hat{p}_D - (p_D - z_i^*(p_G, p_D))) \le 0, \quad \forall (\hat{p}_G, \hat{p}_D) \in G_i$$
(2.6)

and $z^*(p_G, p_D)$ is a solution to the optimization problem

$$\min_{z \in \mathbb{R}^{n_L}_+} \quad c^\top z,
\text{subj. to} \quad \eta_L^\top (z_i^*(p_G, p_D) - z) \le 0.$$

Furthermore, $\eta_L \ge 0$ and by Assumption 2.3.C, $\eta_{L,j} > 0$ for some $j \in \{1, \ldots, n_L\}$. Let $z'(p'_G, p'_D)$ solve

$$\min_{z \in \mathbb{R}^{n_L}_+} \quad c^\top z,$$
subj. to
$$\eta_L^\top(z_i^*(p_G, p_D) - z) \le \eta_G^\top(p_G - p_G') + \eta_L^\top(p_D - p_D').$$

Then by (2.6) we have $c^{\top} z'(p'_G, p'_D) \leq c^{\top} z_i^*(p'_G, p'_D)$ and, hence,

$$|c^{\top} z_i^*(p_G, p_D) - c^{\top} z_i^*(p_G', p_D')| \le |c^{\top} z_i^*(p_G, p_D) - c^{\top} z'(p_G', p_D')|.$$

It is now a simple exercise to show that

$$|c^{\top} z_i^*(p_G, p_D) - c^{\top} z'(p'_G, p'_D)| \le \left(\eta_G^{\top}(p_G - p'_G) + \eta_L^{\top}(p_D - p'_D)\right) \min_{j \in \{1, \dots, n_G\}} \frac{c_j}{\eta_{L, j}},$$

which finishes the proof of the proposition.

2.5 Stochastic model

We assume that the system operator observes the demand p_D and models its stochastic behavior in the time period [0,T] with the stochastic process X_t on the filtered probability space $(\Omega, \mathcal{F}, \{\mathcal{F}_t\}_{0 \le t \le T}, \mathbb{P})$. Here, $\mathcal{F}_t = \sigma(X_s : 0 \le s \le t)$ is the filtration generated by X_t . We assume that $X_t = m(t) + Z_t$, where $m : [0,T] \to \mathbb{R}^{n_L}_+$ is a smooth function (with $||m(t) - m(s)|| \le C^m |t - s|$ for some $C^m > 0$) representing a forecast, and the forecast error Z_t is the strong solution to a linear Stochastic Differential Equation (SDE) driven by an n_L -dimensional Brownian motion W_t , as follows:

$$dZ_t = -\gamma Z_t dt + \sigma dW_t; \quad 0 < t \le T,$$

$$Z_0 = x_0 - m(0).$$

Here, $\gamma \geq 0$ is a scalar and $\sigma \in \mathbb{R}^{n_L \times n_L}$ is a non-singular matrix.

Remark 2.7. With the above model the demand process will take negative values with a positive probability. As negative demand is not physically reasonable we take $X_t^+ := \max(X_t, 0)$ to be the actual demand, where the maximum is taken componentwise, but we still assume that the operator observes X_t .

2.6 Control model

We will assume that the operator will control production by switching between a number of pre-specified production set-points. This gives a generalization of the regulating market setup that is common in deregulated power markets [19].

2.6.1 Operator controlled production

We assume that, for each node $k \in \mathcal{N}_G$, the system operator can control $p_{G,k}$ by ordering the owner of the corresponding power plant to switch the production set-point. The set-points are restricted to a number of pre-specified production levels² $\Theta_k := \{\theta_{k,1}, \ldots, \theta_{k,n_k^{\theta}}\}$, with $\theta_{k,1} < \cdots < \theta_{k,n_k^{\theta}}$. At all times $t \in [0,T]$ the production $p_G(t)$ will thus take values in $D_G := [\theta_{1,1}, \theta_{1,n_1^{\theta}}] \times \cdots \times [\theta_{n_G,1}, \theta_{n_G,n_{n_G}^{\theta}}]$.

Definition 2.8. We define the set of production set-points $\Theta := \Theta_1 \times \cdots \times \Theta_{n_G}$.

If a switch from set-point $l \in \Theta_k$ to set-point $m \in \Theta_k$ at node $k \in \mathcal{N}_G$ is ordered³, the production will not immediately jump to the new production level. Rather, the production will follow a monotone continuous function $\theta_{k,(l,m)}^T : [0, \delta_{k,(l,m)}] \to [\theta_{k,l}, \theta_{k,m}]$, with $\theta_{k,(l,m)}^T(0) = \theta_{k,l}$ and $\theta_{k,(l,m)}^T(\delta_{k,(l,m)}) = \theta_{k,m}$ at $\delta_{k,(l,m)} > 0$ time units after the switching order. The rate of production change is bounded by physical constraints that render limits called maximal ramp rates of the power plants.

The restriction to a finite set of production set-points is not unrealistic as power plants with multiple turbines usually have multiple production levels of locally optimal efficiency, where producers prefer to operate their units.

There may also be restrictions on the order in which producers are willing (and able) to switch between different levels of production. To model this we assume that, for each $k \in \mathcal{N}_G$, there is a directed graph $\Lambda_k \subset \Theta_k \times \Theta_k$, such that $(l, m) \in \Lambda_k$ iff the owner of the power plant at node k allows a switch from level $\theta_{k,l}$ to level $\theta_{k,m}$.

The physically constrained ramp-rates now implies that there exists a $C^{RR} > 0$ such that, for each $k \in \mathcal{N}_G$ and each $(l, m) \in \Gamma_k$, we have

$$|\theta_{k,(l,m)}(s) - \theta_{k,(l,m)}(s')| \le C^{RR} |s - s'|, \quad \forall s, s' \in [0, \delta_{k,(l,m)}].$$
(2.7)

As altering the production level, possibly by starting up a new turbine, generally leads to additional fuel costs and/or wear and tear on equipment there is a fixed switching cost $K_{k,(l,m)} \ge 0$ associated to the switch $(l,m) \in \Lambda_k$, for $k = 1, \ldots, n_G$.

The controllable generator at node $k \in \mathcal{N}_G$ is either running in a steady mode, producing a constant active power output $\theta_{k,l} \in \Theta_k$, or is in the midst of a transition from production level $\theta_{k,l} \in \Theta_k$ to level $\theta_{k,m} \in \Theta_k$, with $(l,m) \in \Lambda_k$. To describe the operation mode of the system we use the state of each controllable generator.

Definition 2.9. We define the set of operation modes to be $\Gamma := (\Theta_1 \cup \Lambda_1) \times \cdots \times (\Theta_{n_G} \cup \Lambda_{n_G}).$

The operator will thus control the production by switching between different production set-points in the set Θ . Due to delays, mainly caused by maximal ramp-rates of production facilities, the operation mode will take values in the set Γ . For each operation mode $a \in \Gamma$ the set of switches available to the operator is constrained by the allowed switches as defined in the sets Λ_k , but also by the fact that a generator that is in transition between two production levels cannot be switched to a new level. We thus define the set of admissible switches.

²If the operator cannot control the production in a subset of the nodes then we simply let $\Theta_k := \{\theta_{k,1}\}$ for these nodes. ³We will constantly abuse notation and write *l* for $\theta_{k,l}$, when the context is obvious.

Definition 2.10. We define the set of all possible switches as $\Lambda = \bigcup_{k \in \mathcal{N}_G} (\{k\} \times \Lambda_k)$. For each operation mode $a \in \Gamma$, the set of admissible switches is

$$\Lambda(a) := \{ (k, (l, m)) \in \Lambda | a_k = l, (l, m) \in \Lambda_k \}.$$

$$(2.8)$$

In addition to the operator controlled switches between modes, the completion of transitions will render alterations in the operation mode. To keep track of the progression of transitions we introduce the *transition progression vector*.

Definition 2.11. For each operation mode $a \in \Gamma$, the transition progression vector $r \in H(a) \subset \mathbb{R}^{n_G}_+$ specifies the time spent in transition for each of the transiting generators. With the convention that the transition progression is always zero in stationary production we thus get

$$H(a) := \{ (r_1, \dots, r_{n_G}) \in \mathbb{R}^{n_G}_+ | r_k = 0, \text{ if } a_k \in \Theta_k, r_k \in [0, \delta_{k, (l, m)}) \text{ if } a_k = (l, m) \}.$$

$$(2.9)$$

2.6.2 Operation strategies

To control the power flows through the network, the system operator re-dispatches generation by requesting that the producers switch between their announced production levels. The control for our problem will be a sequence of switching requests⁴ { β_1, β_2, \ldots } and the corresponding intervention times { τ_1, τ_2, \ldots }.

Here, $\beta_j \in \Lambda$ will represent the j^{th} request that the operator makes and $\tau_j \in [0, T]$ the time that the request is made.

Definition 2.12. For each $\beta = (k, (l, m)) \in \Lambda$ we let $\beta^{\mathcal{N}} = k$, $\beta^f = l$ and $\beta^t = m$, so that $\beta^{\mathcal{N}}$ represents the generator the request concerns, β^f the level that the transition is from and β^t the level that the transition is to.

Assume that at time t = 0 production starts in operation mode α_0 , with transition progression $\xi_0 \in H(\alpha_0)$.

Applying the (stochastic) control $v = (\tau_1, \ldots, \tau_N; \beta_1, \ldots, \beta_N)$ will lead to a process of operation modes $\alpha(\cdot, v) : [0, T] \times \Omega \to \Gamma$. For each $k \in \mathcal{N}_G$, let $v^k = (\tau_1^k, \ldots, \tau_{N_k}^k; \beta_{k,1}, \ldots, \beta_{k,N_k})$ be the subsequence of the control v containing all β_j for which $\beta_j^{\mathcal{N}} = k$ and the corresponding intervention times. Then

$$\alpha_k(t,v) = \sum_{j=0}^{N_k} \left((\beta_{k,j}^f, \beta_{k,j}^t) \mathbf{1}_{[\tau_j^k, \tau_j^k + \delta_{\beta_{k,j}})}(t) + \beta_{k,j}^t \mathbf{1}_{[\tau_j^k + \delta_{\beta_{k,j}}, \tau_{j+1}^k)}(t) \right),$$

with $\tau_0^k := -\xi_{0,k}, \ \beta_{k,0} := (k, \alpha_{0,k}) \text{ and } \tau_{N_k+1}^k := \infty.$

The control v is an *admissible control* if $0 \leq \tau_1 \leq \cdots \leq \tau_N$ is a sequence of \mathcal{F}_t -stopping times and the sequence $(\beta_1, \ldots, \beta_N)$ is such that β_j is \mathcal{F}_{τ_j} -measurable and $\beta_j \in \Lambda(\alpha(\tau_j^-))$ for $j = 1, \ldots, N$, and $\tau_j^k < \tau_{j+1}^k$, for $j = 1, \ldots, N_k$, $\forall k \in \mathcal{N}_G$.

Definition 2.13. The set of all admissible controls is denoted \mathcal{V} .

As the length of the operating period is finite, $T < \infty$, and the minimal delay $\min_{\beta \in \Lambda} \delta_{\beta} =: \delta_{\min} > 0$, the number of switches is bounded,

$$N \le \frac{T}{\delta_{\min}} n_G. \tag{2.10}$$

This means that the set of admissible controls only contains controls that make a finite number of switching requests.

⁴The term request is used here to emphasize that productional changes are not instantaneous.

2.6.3 Production process

Using the definition of an admissible control we can express the production in the controllable generation nodes as a \mathcal{F}_t -measurable process $\zeta : [0,T] \times \Omega \to \mathbb{R}^{n_G}$. First, we express the transition progression vector, $\xi(t,v) \in H(\alpha(t,v))$, as

$$\xi_k(t,v) = \sum_{j=0}^{N_k} (t - \tau_j^k) \mathbf{1}_{[\tau_j^k, \tau_j^k + \delta_{\beta_{k,j}})}(t),$$

 $\forall k \in \mathcal{N}_G$. Now, we define the function $\zeta : \bigcup_{a \in \Gamma} \{a\} \times H(a) \to U_G$ as

$$\zeta_k(a,r) := \begin{cases} \theta_{k,a_k} & \text{if } a_k \in \Theta_k \\ \theta_{k,a_k}^T(r_k) & \text{if } a_k \notin \Theta_k \end{cases}$$

for each $k \in \mathcal{N}_G$. This allows us to define the *production process* corresponding to the control $v \in \mathcal{V}$ as $(\zeta(\alpha(t, v), \xi(t, v)); 0 \le t \le T)$.

2.7 Operational cost

There are two different types of operational costs that have to be considered when re-dispatching the generation. On one side we have the cost of production that may differ significantly between different production facilities. On the other side we have the expected cost from having to disconnect parts of the consumers if the system becomes too stressed, generally as the result of a contingency.

2.7.1 Production cost

The expected production cost when applying the control $v \in \mathcal{V}$ is

$$J_{\rm PC}(v) = \mathbb{E}\left[\int_0^T C_G(\zeta(\alpha(t,v),\xi(t,v)))dt + \sum_{\tau_i \le T} K_{\beta_i}\right],\tag{2.11}$$

where \mathbb{E} is expectation with respect to the probability measure \mathbb{P} and the costs are the continuous function $C_G: D_G \to \mathbb{R}$ representing the additional running cost induced by utilizing the controllable power plants and the second part is the sum of all the switching costs.

Remark 2.14. Note that C_G is not the running cost of the power plants, but rather the result of a difference in running costs between the controllable production facilities and the slack node, where the production is automatically dispatched to maintain balance between production and demand. This difference may account for changes in losses as the production is re-dispatched, as long as the losses do not depend on the demand.

2.7.2 Cost of unserved demand

The other part of the expected operational cost comes from the societal cost of unserved demand. To make a realistic model of the actual load disruption process we would have to augment the filtration to include a stochastic process that describes the state of the grid as it jumps between different contingency settings. Furthermore, a number of emergency actions may become available to the operator when a contingency occurs and the system enters a state termed *emergency state*. As the number of contingencies is often very large, this approach is far from being computationally tractable. Instead we model the cost of unserved demand as a weighted sum of the minimal economic value of load shedding necessary to return the parameter vector to the feasible region. The weights, $q_i \geq 0$, corresponding to each of the different contingencies, should be chosen to appropriately represent the failure rates of components and the expected length of an outage.

The expected cost of energy not served during the time period [0, T], when applying the control $v \in \mathcal{V}$, is thus modeled as

$$J_{\text{EENS}}(v) = \mathbb{E}\left[\int_0^T \sum_{i=0}^{n_c} q_i c^\top z_i^*(\zeta(\alpha(t,v),\xi(t,v)), X_t^+) dt\right].$$

Here, as detailed above,

- n_c is the number of contingencies that we consider,
- q_i is the weight of system state *i*, for $i = 0, \ldots, n_c$,
- $c \in \mathbb{R}^{n_L}_+$ is the linear cost of load disruption in the different nodes, c > 0, and
- $z_i^* : \mathbb{R}^{n_G} \times \mathbb{R}^{n_L}_+ \to \mathbb{R}^{n_L}_+$ is the optimal load disruption when the system is in configuration *i*, for $i = 0, \ldots, n_c$.

Remark 2.15. For generation expansion planning, adequacy measures such as loss of load probability (LOLP) and expected energy not served (EENS), have long been used as constraints, but surprisingly it is not, with a few notable exceptions, common practice in power system operation planning.

2.8 Control problem

The control problem that the operator is faced with is that of weighing productional costs against the expected cost of unserved demand.

Problem 1. Find v^* and $J(v^*)$ that solves

$$\inf_{v \in \mathcal{V}} J(v), \tag{2.12}$$

where $J(v) := J_{PC}(v) + J_{EENS}(v)$.

Remark 2.16. Note that Problem 1 is not a Markovian problem in $(X_t, \alpha(t, v))$ as it depends on past control actions. However, a simple augmentation of the state space to $(X_t, \alpha(t, v), \xi(t, v))$ renders the Markovian property which is essential for solution by dynamic programming.

To make notation shorter we introduce

$$f(x, a, r) := C_G(\zeta(a, r)) + \sum_{i=0}^{n_c} q_i c^\top z_i^*(\zeta(a, r), x^+),$$

which allows us to write

$$J(v) = \mathbb{E}\left[\int_0^T f(X_t, \alpha(t, v), \xi(t, v))dt + \sum_{\tau_i \le T} K_{\beta_i}\right].$$
(2.13)

Proposition 2.17. There exist constants $C_1^f > 0$ and $C_2^f > 0$ such that for all $a, a' \in \Gamma$, we have

$$|f(x, a, r)| \le C_1^f (1 + ||x||), \quad \forall (x, r) \in \mathbb{R}^{n_L} \times H(a)$$
(2.14)

$$|f(x,a,r) - f(x',a',r')| \le C_2^f(||x - x'|| + ||\zeta(a,r) - \zeta(a',r')||),$$
(2.15)

for all $x, x' \in \mathbb{R}^{n_L}$ and all $r \in H(a)$ and $r' \in H(a')$.

Proof. We have that

$$|f(x, a, r)| \le c^{\top}(x \lor 0) \sum_{i=0}^{n_c} q_i + \sup_{p_G \in D_G} |C_G(p_G)|.$$

Since C_G is continuous and D_G is compact it follows that the supremum is attained and bounded, $|f(x, a, r)| \le \max\{\max_{p_G \in D_G} |C_G(p_G)|, \sum_{i=0}^{n_c} q_i ||c||\} (1 + ||x||) =: C_1^f (1 + ||x||).$

The second property follows from (2.5) and the fact that C_G is Lipschitz.

3 Dynamic programming algorithm

Definition 3.1. For $t \in [0,T]$ and $x \in \mathbb{R}^{n_L}$ we let, for all $s \in [t,T]$, $X_s^{t,x} := X_s | X_t = x$. Furthermore, we let \mathcal{V}_t be the set of all admissible controls $v \in \mathcal{V}$ with $\tau_1 \geq t$ and define $\alpha^{t,a,r}(s,v)$ and $\xi^{t,a,r}(s,v)$, for all $v \in \mathcal{V}_t$ and $s \in [t, T]$, as

$$\alpha_{k}^{t,a,r}(s,v) = \sum_{j=0}^{N_{k}} \left((\beta_{k,j}^{f}, \beta_{k,j}^{t}) \mathbf{1}_{[\tau_{j}^{k}, \tau_{j}^{k} + \delta_{\beta_{j}^{k}}]}(s) + \beta_{k,j}^{t} \mathbf{1}_{[\tau_{j}^{k} + \delta_{\beta_{j}^{k}}, \tau_{j+1}^{k}]}(s) \right),$$
(3.1)

and

$$\xi_k^{t,a,r}(s,v) = \sum_{j=0}^{N_k} (s - \tau_j^k) \mathbf{1}_{[\tau_j^k, \tau_j^k + \delta_{\beta_j^k})}(s),$$
(3.2)

where $\tau_0^k := t - r_k$, $\beta_{k,0} := (k, a_k)$ and $\tau_{N_k+1}^k := \infty$. Finally, we let $\mathcal{V}_{t,a,r}$ be the set of controls $v \in \mathcal{V}_t$ that are admissible for $\alpha(t^-, v) = a$ and $\xi(t^-, v) = r$.

Definition 3.2. For all $(t, x, a, r) \in [0, T] \times \mathbb{R}^{n_L} \times \bigcup_{a \in \Gamma} \{a \times H(a)\}$, we define the cost-to-go starting the problem afresh at time $t \in [0, T]$, with $X_t = x$, $\alpha(t^-) = a$, $\xi(t^-) = r$ and applying the control $v \in \mathcal{V}_t$ as

$$J(t, x, a, r; v) := \mathbb{E}\left[\int_{t}^{T} f(X_{s}^{t, x}, \alpha^{t, a, r}(s, v), \xi^{t, a, r}(s, v))ds + \sum_{\tau_{i} \le T} K_{\beta_{i}}\right].$$
(3.3)

Furthermore, we define the value function $V: [0,T] \times \mathbb{R}^{n_L} \times \bigcup_{a \in \Gamma} (\{a\} \times H(a)) \to \mathbb{R}$ as

$$V(t, x, a, r) := \inf_{v \in \mathcal{V}_{t, a, r}} J(t, x, a, r; v).$$
(3.4)

For each admissible control $v \in \mathcal{V}$ and each $\nu \in \mathcal{T}_t$ with $\nu \leq T$, where \mathcal{T}_t is the set of \mathcal{F}_t -stopping times τ with $\tau \geq t$, we have

$$J(t, x, a, r; v) = \mathbb{E}\left[\int_{t}^{\nu} f(X_{s}^{t, x}, \alpha^{t, a, r}(s, v), \xi^{t, a, r}(s, v))ds + \sum_{t \le \tau_{i} \le \nu} K_{\beta_{i}} + J(\nu, X_{\nu}^{t, x}, \alpha^{t, a, r}(\nu, v), \xi^{t, a, r}(\nu, v); v)\right]$$

by the strong Markov property (see e.q. [21]).

The aim of this section is to prove that the principle of optimality holds for the value function of Problem 1:

Theorem 3.3. (Principle of optimality) For each $t \in [0,T]$, $x \in \mathbb{R}^{n_L}$, $a \in \Gamma$ and $r \in H(a)$, we have

$$V(t, x, a, r) = \inf_{v \in \mathcal{V}_t} \mathbb{E} \left[\int_t^{\nu} f(X_s^{t, x}, \alpha^{t, a, r}(s, v), \xi^{t, a, r}(s, v)) ds + \sum_{\tau_i \le \nu} K_{\beta_i} + V(\nu, X_{\nu}^{t, x}, \alpha^{t, a, r}(\nu, v), \xi^{t, a, r}(\nu, v)) \right],$$

for each $\nu \in \mathcal{T}_t$, where \mathcal{T}_t is the set of \mathcal{F}_t -stopping times τ with $\tau \geq t$.

The principle of optimality is essential in dynamic programming and is the foundation on which most numerical solution algorithms are based. The proof will be divided into a number of lemmas and propositions.

Lemma 3.4. There exists a constant $C^{\zeta} > 0$ such that for every $t^A, t^B \in [0, T]$, $a \in \Gamma$ and $r^A, r^B \in H(a)$ and every $v := (\tau_1, \ldots, \tau_N; \beta_1, \ldots, \beta_N) \in \mathcal{V}_{t^A, a, r^A}$, there is a $\tilde{v} := (\tilde{\tau}_1, \ldots, \tilde{\tau}_{\tilde{N}}; \tilde{\beta}_1, \ldots, \tilde{\beta}_{\tilde{N}}) \in \mathcal{V}_{t^B, a, r^B}$ such that

$$\max_{s \in [t^A \lor t^B, T]} \|\zeta(\alpha^{t^A, a, r^A}(s, v), \xi^{t^A, a, r^A}(s, v)) - \zeta(\alpha^{t^B, a, r^B}(s, \tilde{v}), \xi^{t^B, a, r^B}(s, \tilde{v}))\| \le C^{\zeta}(\|r^A - r^B\| + |t^A - t^B|),$$
(3.5)

and

$$\sum_{\tilde{\tau}_j \le T} K_{\tilde{\beta}_j} \le \sum_{\tau_j \le T} K_{\beta_j},\tag{3.6}$$

for all $\omega \in \Omega$.

Proof. Let $d := \inf\{s \ge 0 : r^B - r^A + se_a \ge 0\} + (t^B - t^A)^+ \le \|r^A - r^B\| + |t^A - t^B|$, where $e_a \in \{0, 1\}^{n_G}$, with $(e_a)_k := 1_{\Lambda_k}(a_k)$ for $k = 1, \ldots, n_G$. We define the control \tilde{v} as $\tilde{\tau}_j := \tau_j + d$, and $\tilde{\beta}_j := \beta_j$, for $j = 1, \ldots, \tilde{N}$, where $\tilde{N} := \max\{j \in \{0, \ldots, N\} : \tau_j + d < T\}$.

Since v is an admissible control and $d \ge 0$ we have that $\tilde{\tau}_j$ is a \mathcal{F}_t -stopping time and $\tilde{\beta}_j$ is $\mathcal{F}_{\tilde{\tau}_j}$ measurable for $j = 1, \ldots, \tilde{N}$. Furthermore, $\tilde{\tau}_j^k < \tilde{\tau}_{j+1}^k$, for $j = 1, \ldots, \tilde{N}^k - 1$, for all $k \in \mathcal{N}_G$.

What remains is to show that $\alpha^{t^B,a,r^B}(s,\tilde{v})$ is well defined for $s \in [t^B,T]$, and that $\tilde{\beta}_j \in \Lambda(\alpha^{t^B,a,r^B}(\tilde{\tau}_j^-,\tilde{v}))$ for $j = 1, \ldots, \tilde{N}$.

for j = 1, ..., N. Clearly, $\alpha^{t^B, a, r^B}(\tilde{\tau}_1^- \wedge T, \tilde{v})$ exists. For all $a' \in \Gamma$ we let $\mathcal{K}^T(a') := \{k \in \mathcal{N}_G : a'_k \in \Lambda_k\}$. We have that $(\alpha^{t^A, a, r^A}(\tau_1^- \wedge T, v))_k = (\alpha^{t^B, a, r^B}(\tilde{\tau}_1^- \wedge T, \tilde{v}))_k$, for all $k \in \mathcal{K}^T(\alpha^{t^A, a, r^A}(\tau_1^- \wedge T, v))$, $\forall \omega \in \Omega$. Now, by Definition 2.10 we find that $\Lambda(\alpha^{t^A, a, r^A}(\tau_1^- \wedge T, v)) \subset \Lambda(\alpha^{t^B, a, r^B}(\tau_1^- \wedge T, \tilde{v}))$. Hence, $\tilde{\beta}_1 \in \Lambda(\alpha^{t^B, a, r^B}(\tilde{\tau}_1^-, \tilde{v}))$, whenever $\tilde{N} \geq 1$.

By a similar argument $\alpha^{t^B,a,r^B}(\tilde{\tau}_2^- \wedge T, \tilde{v})$ is well defined and $\tilde{\beta}_2 \in \Lambda(\alpha^{t^B,a,r^B}(\tilde{\tau}_2^-, \tilde{v}))$, whenever $\tilde{N} \ge 2$. By induction it follows that $\tilde{v} \in \mathcal{V}_{t^B,a,r^B}$.

To prove the inequality we note that for all $s \in [t^A + d, T]$ we have

$$\begin{aligned} \|\zeta(\alpha^{t^{A},a,r^{A}}(s,v),\xi^{t^{A},a,r^{A}}(s,v)) - \zeta(\alpha^{t^{B},a,r^{B}}(s,\tilde{v}),\xi^{t^{B},a,r^{B}}(s,\tilde{v}))\| &\leq \\ \|\zeta(\alpha^{t^{A},a,r^{A}}(s-d,v),\xi^{t^{A},a,r^{A}}(s-d,v)) - \zeta(\alpha^{t^{B},a,r^{B}}(s,\tilde{v}),\xi^{t^{B},a,r^{B}}(s,\tilde{v}))\| \\ &+ \|\zeta(\alpha^{t^{A},a,r^{A}}(s-d,v),\xi^{t^{A},a,r^{A}}(s-d,v)) - \zeta(\alpha^{t^{A},a,r^{A}}(s,v),\xi^{t^{A},a,r^{a}}(s,v))\|.\end{aligned}$$

For $k = 1, \ldots, n_G$ we have

$$\|\zeta_k(\alpha^{t^A,a,r^A}(s-d,v),\xi^{t^A,a,r^A}(s-d,v)) - \zeta_k(\alpha^{t^B,a,r^B}(s,\tilde{v}),\xi^{t^B,a,r^B}(s,\tilde{v}))\| \le C^{RR}|r_k^B - r_k^A + t^A + d - t^B|$$

and

$$\|\zeta_k(\alpha^{t^A,a,r^A}(s-d,v),\xi^{t^A,a,r^A}(s-d,v)) - \zeta_k(\alpha^{t^A,a,r^A}(s,v),\xi^{t^A,a,r^A}(s,v))\| \le C^{RR}d.$$

Hence,

$$\begin{aligned} \|\zeta(\alpha^{t^{A},a,r^{A}}(s,v),\xi^{t^{A},a,r^{A}}(s,v)) - \zeta(\alpha^{t^{B},a,r^{B}}(s,\tilde{v}),\xi^{t^{B},a,r^{B}}(s,\tilde{v}))\| &\leq n_{G}C^{RR}(\|r^{B}-r^{A}\|+|t^{A}-t^{B}\|+2d) \\ &\leq 3n_{G}C^{RR}(\|r^{B}-r^{A}\|+|t^{A}-t^{B}\|) \end{aligned}$$

for all $s \in [t^A + d, T]$. Furthermore,

$$\begin{aligned} \max_{s \in [t^A \lor t^B, t^A + d]} & \| \zeta(\alpha^{t^A, a, r^A}(s, v), \xi^{t^A, a, r^A}(s, v)) - \zeta(\alpha^{t^B, a, r^B}(s, \tilde{v}), \xi^{t^B, a, r^B}(s, \tilde{v})) \| \\ & \leq \| \zeta(\alpha^{t^A, a, r^A}(t^A \lor t^B, v), \xi^{t^A, a, r^A}(t^A \lor t^B, v)) - \zeta(\alpha^{t^B, a, r^B}(t^A \lor t^B, \tilde{v}), \xi^{t^B, a, r^B}(t^A \lor t^B, \tilde{v})) \| + 2n_G C^{RR} d \\ & \leq n_G C^{RR} (\|r^A - r^B\| + |t^A - t^B| + 2d) \\ & \leq 3n_G C^{RR} (\|r^A - r^B\| + |t^A - t^B|) \end{aligned}$$

and (3.5) follows.

Finally we have,

$$\sum_{\tilde{\tau}_j \le T} K_{\tilde{\beta}_j} = \sum_{\tau_j \le T-d} K_{\beta_j} \le \sum_{\tau_j \le T} K_{\beta_j},$$

for all $\omega \in \Omega$.

In the proof of the next proposition we will use two well known results for solutions of SDEs. First, there is a constant $C_1^X > 0$, such that

$$\mathbb{E}\left[\sup_{s\in[t,T]} \|X_s^{t,x}\|\right] \le C_1^X \left(1 + \|x\|\right),\tag{3.7}$$

for all $(t,x) \in \mathbb{R}^{n_L}$. Second, there is a constant $C_2^X > 0$, such that,

$$\mathbb{E}\left[\sup_{s\in[t^{A}\vee t^{B},T]}\|X_{s}^{t^{A},x^{A}}-X_{s}^{t^{B},x^{B}}\|\right] \leq C_{2}^{X}\left\{\|x^{A}-x^{B}\|+(1+\|x^{A}\|\vee\|x^{B}\|)|t^{A}-t^{B}|^{1/2}\right\},$$
(3.8)

for all $(t^A, x^A), (t^B, x^B) \in \mathbb{R}^{n_L}$.

Proposition 3.5. There exists a constant $C^J > 0$ such that, for each $t^A, t^B \in [0, T]$, $a \in \Gamma, r^A, r^B \in H(a)$ and for each $v := (\tau_1, \ldots, \tau_N; \beta_1, \ldots, \beta_N) \in \mathcal{V}_{t^A, a, r^A}$, there is a control $\tilde{v} := (\tilde{\tau}_1, \ldots, \tilde{\tau}_{\tilde{N}}; \tilde{\beta}_1, \ldots, \tilde{\beta}_{\tilde{N}}) \in \mathcal{V}_{t^B, a, r^B}$ such that,

$$J(t^{B}, x^{B}, a, r^{B}, \tilde{v}) \leq J(t^{A}, x^{A}, a, r^{A}, v) + C^{J}(\|x^{A} - x^{B}\| + \|r^{A} - r^{B}\| + (1 + \|x^{A}\| \vee \|x^{B}\|)|t^{A} - t^{B}|^{1/2}),$$
(3.9)

for all $x^A, x^B \in \mathbb{R}^{n_L}$.

Proof. Let \tilde{v} be as in the proof of Lemma 3.4. Applying the results of Lemma 3.4 and Proposition 2.17

combined with (3.7)-(3.8) we find

$$\begin{split} &J(t^B, x^B, a, r^B, \tilde{v}) - J(t^A, x^A, a, r^A, v) \\ &= \mathbb{E} \Biggl[\int_{t^B}^T f(X_s^{t^B, x^B}, \alpha^{t^B, a, r^B}(s, \tilde{v}), \xi^{t^B, a, r^B}(s, \tilde{v})) ds + \sum_{\tilde{\tau}_j \leq T} K_{\tilde{\beta}_j} \\ &- \left(\int_{t^A}^T f(X_s^{t^A, x^A}, \alpha^{t^A, a, r^A}(s, v), \xi^{t^A, a, r^A}(s, v)) ds + \sum_{\tau_j \leq T} K_{\beta_j} \right) \Biggr] \\ &\leq \mathbb{E} \Biggl[\int_{t^B}^{t^A \lor t^B} f(X_s^{t^B, x^B}, \alpha^{t^B, a, r^B}(s, \tilde{v}), \xi^{t^B, a, r^B}(s, \tilde{v})) ds - \int_{t^A}^{t^A \lor t^B} f(X_s^{t^A, x^A}, \alpha^{t^A, a, r^A}(s, v), \xi^{t^A, a, r^A}(s, v)) ds \\ &\int_{t^A \lor t^B} \left\{ f(X_s^{t^B, x^B}, \alpha^{t^B, a, r^B}(s, \tilde{v}), \xi^{t^B, a, r^B}(s, \tilde{v})) - f(X_s^{t^A, x^A}, \alpha^{t^A, a, r^A}(s, v), \xi^{t^A, a, r^A}(s, v)) \right\} ds \Biggr] \\ &\leq C_1^f (1 + C_1^X (1 + \|x^A\| \lor \|x^B\|)) |t^B - t^A| + TC_2^f \left(\|r^A - r^B\| + |t^A - t^B| \\ &+ C_2^X \left\{ \|x^A - x^B\| + (1 + \|x^A\| \lor \|x^B\|) |t^A - t^B|^{1/2} \right\} \right) \\ &\leq C^J \left(\|x^A - x^B\| + \|r^A - r^B\| + (1 + \|x^A\| \lor \|x^B\|) |t^A - t^B|^{1/2} \right) \\ &\text{with } C^J = \sqrt{T} C_1^f (1 + C_1^X) + TC_2^f (1 \lor \sqrt{T} \lor C_2^X). \end{split}$$

Proposition 3.6. There exists constants $C_1^V > 0$ and $C_2^V > 0$ for which the value function satisfies the following

$$|V(t, x, a, r)| \le C_1^V(1 + ||x||), \quad \forall (t, x, a, r) \in [0, T] \times \mathbb{R}^{n_L} \times \bigcup_{a \in \Gamma} \{a \times H(a)\}$$
(3.10)
$$|V(t, x, a, r) - V(t', x', a, r')| \le C_2^V(||x - x'|| + ||r - r'|| + (1 + ||x|| \lor ||x'||)|t - t'|^{1/2}),$$

$$\forall (t, x, r), (t', x', r') \in [0, T] \times \mathbb{R}^{n_L} \times H(a), \forall a \in \Gamma.$$
(3.11)

Proof. We have that

$$|V(t, x, a, r)| \le (T - t) \mathbb{E} \left[\sup_{s \in [t, T]} C_1^f (1 + ||X_s^{t, x}||) \right]$$

$$\le T C_1^f (1 + C_1^X (1 + ||x||)),$$

and (3.10) follows. The second inequality is an immediate consequence of Proposition 3.5 and the proof is competed. $\hfill \Box$

Proof of principle of optimality (Theorem 3.3). To prove the principle of optimality we define

$$\begin{split} \bar{V}(t,x,a,r) &:= \inf_{v \in \mathcal{V}_{t,a,r}} \mathbb{E}\Bigg[\int_t^{\nu} f(X_s^{t,x}, \alpha^{t,a,r}(s,v), \xi^{t,a,r}(s,v)) ds + \sum_{\tau_i \leq \nu} K_{\beta_i} \\ &+ V(\nu, X_{\nu}^{t,x}, \alpha^{t,a,r}(\nu,v), \xi^{t,a,r}(\nu,v))\Bigg]. \end{split}$$

By (3.4) and the definition of infimum there exists an $\varepsilon > 0$ and a control $v^{\varepsilon} := (\tau_1^{\varepsilon}, \ldots, \tau_{N^{\varepsilon}}^{\varepsilon}; \beta_1^{\varepsilon}, \ldots, \beta_{N^{\varepsilon}}^{\varepsilon})$ such that

$$V(t, x, a, r) + \varepsilon > J(t, x, a, r; v^{\varepsilon}).$$

By the strong Markov property of $(X_t, \alpha(t, v), \xi(t, v))$ corresponding to any control $v \in \mathcal{V}$ we have

$$\begin{split} J(t,x,a,r;v^{\varepsilon}) &= \mathbb{E}\left[\int_{t}^{\nu} f(X_{s}^{t,x},\alpha^{t,a,r}(s,v^{\varepsilon}),\xi^{t,a,r}(s,v^{\varepsilon}))ds + \sum_{t \leq \tau_{i}^{\varepsilon} \leq \nu} K_{\beta_{i}^{\varepsilon}} + \\ J(\nu,X_{\nu}^{t,x},\alpha^{t,a,r}(\nu,v^{\varepsilon}),\xi^{t,a,r}(\nu,v^{\varepsilon});v^{\varepsilon})\right] \\ &\geq \mathbb{E}^{t,x,a,r}\left[\int_{t}^{\nu} f(X_{s}^{t,x},\alpha^{t,a,r}(s,v^{\varepsilon}),\xi^{t,a,r}(s,v^{\varepsilon}))ds + \sum_{t \leq \tau_{i}^{\varepsilon} \leq \nu} K_{\beta_{i}^{\varepsilon}} + \\ V(\nu,X_{\nu}^{t,x},\alpha^{t,a,r}(\nu,v^{\varepsilon}),\xi^{t,a,r}(\nu,v^{\varepsilon}))\right] \\ &\geq \bar{V}(t,x,a,r) \end{split}$$

Since $\varepsilon > 0$ was arbitrary we have $\overline{V}(t, x, a, r) \leq V(t, x, a, r)$.

Conversely, for any $\varepsilon > 0$ and any $v \in \mathcal{V}_{t'}$ there is, by Proposition 3.5 and Proposition 3.6, a $\delta > 0$ such that, whenever $||x - x'|| + ||r - r'|| + |t - t'| < \delta$ we have,

$$|V(t, x, a, r) - V(t', x', a, r')| \le \varepsilon, \quad \forall a \in \Gamma,$$
(3.12)

and

$$J(t, x, a, r; \tilde{v}) - J(t', x', a, r'; v) \le \varepsilon, \quad \forall a \in \Gamma,$$
(3.13)

where \tilde{v} is the control used in the proof of Proposition 3.5. Let $(D_j^a)_{j\geq 1}$ be a Borel partition of $[0,T] \times \mathbb{R}^{n_L} \times H(a)$ with diameter diam $(D_j^a) < \delta$. For each $a \in \Gamma$ and each subset in the corresponding partition choose $(t_j, x_j, r_j) \in D_j^a$. Then, there is a control $v_{a,j}^{\varepsilon} \in \mathcal{V}_{t_j}$ such that

$$J(t_j, x_j, a, r_j; v_{a,j}^{\varepsilon}) \le V(t_j, x_j, a, r_j) + \varepsilon$$

and for any $(t, x, r) \in D_j^a$ a corresponding control $\tilde{v}_{a,j}^{\varepsilon}$ for which

$$J(t, x, a, r; \tilde{v}_{a,j}^{\varepsilon}) \le J(t_j, x_j, a, r_j; v_{a,j}^{\varepsilon}) + \varepsilon.$$

Hence, we have

$$J(t, x, a, r; \tilde{v}_{a,j}^{\varepsilon}) \leq J(t_j, x_j, a, r_j; v_{a,j}^{\varepsilon}) + \varepsilon \leq V(t_j, x_j, a, r_j) + 2\varepsilon \leq V(t, x, a, r) + 3\varepsilon.$$

Now let $\hat{v} = (\tau_1, \dots, \tau_{N(\nu)}, \tilde{\tau}_{a',j,1}^{\varepsilon} \dots \tilde{\tau}_{a',j,\tilde{N}(\nu)}^{\varepsilon}; \beta_1, \dots, \beta_{N(\nu)}, \tilde{\beta}_{a',j,1}^{\varepsilon} \dots \tilde{\beta}_{a',j,\tilde{N}(\nu)}^{\varepsilon}) \in \mathcal{V}_t$, where $t \leq \tau_1 \leq \dots \leq \tau_{N(\nu)} \leq \nu \leq \tilde{\tau}_{a',j,1}^{\varepsilon} \leq \dots \leq \tilde{\tau}_{a',j,\tilde{N}(\nu)}^{\varepsilon} \leq T$ and $a' = \alpha^{t,a,r}(\nu, \hat{v})$ and j is such that $(\nu, X_{\nu}^{t,x}, \xi^{t,a,r}(\nu, \hat{v})) \in D_j^{a'}$.

Then,

$$\begin{split} V(t, x, a, r) &\leq J(t, x, a, r; \hat{v}) \\ &= \mathbb{E}\left[\int_{t}^{T} f(X_{s}^{t, x}, \alpha^{t, a, r}(s, \hat{v}), \xi^{t, a, r}(s, \hat{v})) ds + \sum_{\hat{\tau}_{i} \leq T} K_{\hat{\beta}_{i}}\right] \\ &= \mathbb{E}\left[\int_{t}^{\nu} f(X_{s}^{t, x}, \alpha^{t, a, r}(s, v), \xi^{t, a, r}(s, v)) ds + \sum_{t \leq \tau_{i} \leq \nu} K_{\beta_{i}} \right. \\ &+ \mathbb{E}\left[\int_{\nu}^{T} f(X_{s}^{\nu, X_{\nu}^{t, x}}, \alpha^{\nu, \alpha^{t, a, r}(\nu, v), \xi^{t, a, r}(\nu, v)}(s, \tilde{v}_{a', j}^{\varepsilon}), \xi^{\nu, \alpha^{t, a, r}(\nu, v), \xi^{t, a, r}(\nu, v)}(s, \tilde{v}_{a', j}^{\varepsilon})) ds + \sum_{\nu \leq \tilde{\tau}_{a', j, i}^{\varepsilon} \leq T} K_{\tilde{\beta}_{a', j, i}^{\varepsilon}}\right]\right] \\ &= \mathbb{E}\left[\int_{t}^{\nu} f(X_{s}^{t, x}, \alpha^{t, a, r}(s, v), \xi^{t, a, r}(s, v)) ds + \sum_{t \leq \tau_{i} \leq \nu} K_{\beta_{i}} + J(\nu, X_{\nu}, \alpha^{t, a, r}(\nu, v), \xi^{t, a, r}(\nu, v), \tilde{v}_{a', j}^{\varepsilon})\right] \\ &\leq \mathbb{E}^{t, x, a, r}\left[\int_{t}^{\nu} f(X_{s}^{t, x}, \alpha^{t, a, r}(s, v), \xi^{t, a, r}(s, v)) ds + \sum_{t \leq \tau_{i} \leq \nu} K_{\beta_{i}} + V(\nu, X_{\nu}, \alpha^{t, a, r}(\nu, v), \xi^{t, a, r}(\nu, v))\right] + 3\varepsilon. \end{split}$$

By taking the infimum over all controls $v = (\tau_1, \ldots, \tau_{N(\nu)}; \beta_1, \ldots, \beta_{N(\nu)}) \in \mathcal{V}_{t,a,r}$, with $t \leq \tau_1 \leq \cdots \leq \tau_{N(\nu)} \leq \nu$ we get $V(t, x, a, r) \leq \overline{V}(t, x, a, r) + 3\varepsilon$. Since $\varepsilon > 0$ was arbitrary, the result follows.

As mentioned above, Theorem 3.3 has an important implication for building algorithms. This will be detailed in the following corollary. But first we need a few new definitions.

Definition 3.7. For each $a \in \Gamma$ and each $\beta \in \Lambda(a)$ we define the sum $a + \beta$, such that $(a + \beta)_k := a_k$, for $k \neq \beta^N$ and $(a + \beta)_{\beta^N} := (\beta^f, \beta^t)$.

Definition 3.8. For each $t \in [0,T]$, each $a \in \Gamma$ and $r \in H(a)$ we let $A_s^{t,a,r} := \alpha^{t,a,r}(s,\emptyset)$, and $R_s^{t,a,r} := \xi^{t,a,r}(s,\emptyset)$, for all $s \in [t,T]$.

Definition 3.9. Given $a \in \Gamma$ and $r \in H(a)$, we let $\psi(a, r) := \max_{j \in \mathcal{N}_G} (\delta_{j, a_j} - r_j)$ and $\psi(a) := \psi(a, 0)$.

We are now ready to state the corollary which implies that Problem 1 can be written as an iterated optimal stopping problem.

Corollary 3.10. For each $t \in [0,T]$, $x \in \mathbb{R}^{n_L}$, $a \in \Gamma$ and $r \in H(a)$, we have

$$V(t,x,a,r) = \inf_{\tau \in \mathcal{T}_{t,\psi(a,r)}} \mathbb{E}^{t,x} \left[\int_t^{\tau \wedge T} f(X_s,a,R_s^{t,a,r}) ds + \min_{\beta \in \overline{\Lambda}(a)} \{ K_\beta + V(\tau,X_\tau,A_\tau^{t,a,r} + \beta,R_\tau^{t,a,r}) \} \right],$$

where $\mathcal{T}_{t,\psi(a,r)}$ is the subset of $\tau \in \mathcal{T}_t$ with $\tau \leq t + \psi(a,r)$ and $\overline{\Lambda}(a) := \Lambda(a) \cup \emptyset$.

Proof. This follows from the fact that $\mathcal{T}_{t,\psi(a,r)}$ is a subset of \mathcal{T}_t .

4 Bounds on the value function

The numerical algorithm that we propose in this article will be facilitated by upper and lower bounds on the value function. To provide adequate such bounds we solve two simplified versions of Problem 1.

The key concept of the simplified problems is that the dimensionality is reduced to the extent that conventional numerical methods, such as Markov-Chain approximation algorithms[13], become tractable. Compared to the regression Monte Carlo approach, that will be used to solve Problem 1, the results produced by Markov-Chain approximations can be considered exact.

4.1 A lower bound

The lower bound will be obtained by making an outer approximation of the feasible regions following each of the specified contingencies (including the base case) and representing the transition progression vector by its sum. Combined with a relaxation on the set of admissible controls this will lead to a twodimensional switching problem that can be solved using conventional numerical methods.

4.1.1 Running cost approximation

We first pick a normalized vector $\eta_L \in \mathbb{R}^{n_L}_+$ and $N_{\eta_G} \geq 1$ vectors $\eta_G^j \in \mathbb{R}^{n_G}$, with $j \in \mathcal{J} := \{1, \ldots, N_{\eta_G}\}$. From these we define $\eta^j := (\eta_G^j, \eta_L) \in \mathbb{R}^{n_G} \times \mathbb{R}^{n_L}_+$. Since G_i is non-empty and compact, the maximal values, $d_{i,j}^{\eta}$, to the non-linear optimization problems

$$\max_{p_G \in D_G, \, p_D \in \mathbb{R}^{n_L}_+} \quad (\eta_G^j)^\top p_G + \eta_L^\top p_D \tag{4.1a}$$

subj. to
$$(p_G, p_D) \in G_i$$
 (4.1b)

are well defined, for $i = 0, 1, \ldots, n_c$, for all $j \in \mathcal{J}$. Now, each of the sets

$$G_{i,j}^{\eta} := \{ (p_G, p_D) \in D_G \times \mathbb{R}^{n_L} : (\eta_G^j)^\top p_G + \eta_L^\top p_D \le d_{i,j}^{\eta} \}$$
(4.2)

are outer approximations of G_i $(G_i \subset G_{i,j}^{\eta})$.

For all $t \in [0,T]$, we define the process $X_t^{\eta} = \eta_L^{\top} X_t$. We note that $X_t^{\eta} = \eta_L^{\top} m(t) + Z_t^{\eta}$ is a Markov process, with

$$dZ_t^{\eta} = -\alpha dZ_t^{\eta} dt + \sigma^{\eta} dW_t^{\eta},$$

$$Z_0^{\eta} = \eta_L^{\top} (x_0 - m(0)),$$

where $\sigma^{\eta} := \|\eta_L^{\top} \sigma\|$ and $W_t^{\eta} := \frac{1}{\sigma^{\eta}} \eta_L^{\top} \sigma W_t$, for all $t \in [0, T]$. Let \mathcal{F}_t^{η} be the filtration generated by $(W_t^{\eta}, 0 \le t \le T)$.

Similarly, for all $j \in \mathcal{J}$, $a \in \Gamma$ and $r \in H(a)$, we define $\zeta_j^{\eta}(a,r) := (\eta_G^j)^{\top} \zeta(a,r)$. By (4.2) we thus have $(\zeta(a,r), X_t) \in G_{i,j}^{\eta}$ iff $X_t^{\eta} + \zeta_j^{\eta}(a,r) \leq d_{i,j}^{\eta}$. This leads us to the definition $z_{i,j}^{\eta}(y,x) := \underset{z \in \mathbb{R}^{n_L}_+}{\operatorname{arg\,min}} \{c^{\top} z : z \in \mathbb{R}^{n_L}_+$

 $y + x - \eta_L^\top z \le d_{i,j}^\eta$, which gives

$$c^{\top} z_{i,j}^{\eta}(x,y) = \left[(y+x-d_{i,j}^{\eta}) \lor 0 \right] \min_{k \in \mathcal{N}_G} \frac{c_k}{\eta_k}.$$
(4.3)

For each $y \in \mathbb{R}$ we define the running cost, corresponding to the approximated region of feasibility, as

$$f_1^{\eta}(y, a, r) := C_G(\zeta(a, r)) + \max_{j \in \mathcal{J}} \sum_{i=0}^{n_c} q_i c^{\top} z_{i,j}^{\eta}(\zeta_j^{\eta}(a, r), y).$$

Having introduced the above approximations we find that if we replace f in Problem 1 with f_1^{η} we can reduce the dimensionality of the system operators planning problem by only observing X_t^{η} instead of the full demand process. To obtain a further reduction we introduce the new variable ρ taking values in $[0, \varsigma_{\max})$, with $\varsigma_{\max} := \max_{a \in \Gamma} \varsigma(a)$, where $\varsigma(a) := \sum_{k=1}^{n_G} \delta_{(k,a_k)}$, that will represent the sum of the transition progression vector and define a new running cost that is dominated by f_1^{η} and, thus, also by the actual running cost. We will then propose to use the solution of an optimal switching problem in the two-dimensional $(X_t^{\eta}, \rho(t))$ -space as a lower bound to the value function in Problem 1.

Definition 4.1. For each $y \in \mathbb{R}$, $a \in \Gamma$ and $\rho \in [0, \varsigma(a))$, we define the running cost,

$$f_2^{\eta}(y, a, \rho) := \inf_{r \in H(a)} \{ f_1^{\eta}(y, a, r) : S(r) = \rho \}.$$

where $S(r) = \sum_{k=1}^{n_G} r_k$.

Then, f_2^{η} is convex and monotonically increasing in y. Furthermore, it satisfies the conditions of the following proposition.

Proposition 4.2. For all $a \in \Gamma$,

$$f_2^{\eta}(\eta_L^\top x, a, S(r)) \le f(x, a, r), \quad \forall (x, r) \in \mathbb{R}^{n_L} \times H(a).$$

$$(4.4)$$

Furthermore, there are constants $C_1^{f,\eta} > 0$ and $C_2^{f,\eta} > 0$ such that,

$$|f_2^{\eta}(y, a, w)| \le C_1^{f, \eta}(1 + |y|), \quad \forall (y, w) \in \mathbb{R} \times [0, \varsigma(a))$$
(4.5)

and

$$|f_2^{\eta}(y^A, a, w) - f_2^{\eta}(y^B, a, w)| \le C_2^{f,\eta} |y^A - y^B|, \quad \forall y^A, \, y^B \in \mathbb{R} \text{ and } w \in [0, \varsigma(a)).$$
(4.6)

Proof. First we note that, for $i = 0, \ldots, n_c$, for all $j \in \mathcal{J}$, we have

$$c^{\top} z_{i,j}^{\eta}((\eta_G^j)^{\top} p_G, \eta_L^{\top} x) \le c^{\top} z_{i,j}^{\eta}((\eta_G^j)^{\top} p_G, \eta_L^{\top} (x \lor 0)) \le c^{\top} z_i^*(p_G, x \lor 0), \quad \forall (p_G, x) \in D_G \times \mathbb{R}^{n_L},$$

where the first inequality follows from the fact that $\eta_L \ge 0$ and the second follows from $G_i \subset G_{i,j}$. Now, for each $a \in \Gamma$ and each $\rho \in [0, \varsigma(a))$, we take the minimum over all transition progression vectors with $\sum r_k = \rho$ and (4.4) follows.

Inequality (4.5) follows from noting that

$$|f_1^{\eta}(y, a, r)| \le \max_{p_G \in D_G} |C_G(p_G)| + \sum_{i=0}^{n_c} q_i |y|$$

and (4.6) follows immediately from (4.3) by noting that

$$\begin{aligned} |f_2^{\eta}(y^A, a, w) - f_2^{\eta}(y^B, a, w)| &\leq \sum_{i=0}^{n_c} q_i \max_{j \in \mathcal{J}} \max_{p_G \in D_G} |c^\top z_{i,j}^{\eta}((\eta_G^j)^\top p_G, y^A) - c^\top z_{i,j}^{\eta}((\eta_G^j)^\top p_G, y^B)| \\ &\leq \sum_{i=0}^{n_c} q_i |y^A - y^B|. \end{aligned}$$

which finishes the proof.

4.1.2 Admissible controls

Using the scalar ρ to replace the n_G -dimensional vector r causes problems when trying to define the set of admissible switching requests, as $A_s^{t,a,r}$ and $R_s^{t,a,r}$ generally cannot be uniquely defined as a functions of S(r), for all $a \in \Gamma$. Instead the system operator in the lower bound problem will be given the opportunity to (under suitable conditions) decide when a transition is completed, so that she may continuously choose the vector r, based on $S(r) = \rho$. This gives a relaxation on the set of admissible controls that allows us to further reduce the dimension of the state space. First we define the number of transiting states.

Definition 4.3. For each $a \in \Gamma$, the number of transiting states is defined as $N_T(a) := \sum_{k=1}^{n_G} 1_{\Lambda_k}(a_k)$. Furthermore, we let $N_T^0 := N_T(\alpha_0)$ and define $N_T^{0,k} := 1_{\Lambda_k}(a_k)$, $\forall k \in \mathcal{N}_G$.

An admissible control $v := \{\tau_1, \ldots, \tau_N; \beta_1, \ldots, \beta_N; \vartheta_{-N_T^0+1}, \ldots, \vartheta_0, \vartheta_1, \ldots, \vartheta_N\}$ for the lower bound problem will be a sequence of \mathcal{F}_t^{η} -stopping times $0 \leq \tau_1 \leq \cdots \leq \tau_N \leq T$ and corresponding $\mathcal{F}_{\tau_j}^{\eta}$ measurable switching requests $\beta_j \in \Lambda(\alpha^{\eta}(\tau_j^-))$. What is new in the lower bound problem is that we introduce the execution times $\vartheta_{-N_T^0+1}, \ldots, \vartheta_0$ and $\vartheta_1, \ldots, \vartheta_N$, such that ϑ_j dictate when the transition initiated at time τ_j is completed (where we assume that a sorting is made of the states that are in transition at the start of the operating period and let $j \leq 0$ corresponds to a execution times of these transitions). As for Problem 1 we define the operating mode process through the sequence $v^k := (\tau_1^k, \ldots, \tau_{N_k}^k; \beta_{k,1}, \ldots, \beta_{k,N_k}; \vartheta_{-N_T^{0,k}+1}, \ldots, \vartheta_{N_k}^k)$, this time as

$$\alpha_k^{\eta}(t,v) = \alpha_{0,k} \mathbf{1}_{[0,\vartheta_0^k)}(t) + \alpha_{0,k}^t \mathbf{1}_{[\vartheta_0^k,\tau_1^k)}(t) + \sum_{j=1}^{N_k} \left((\beta_{k,j}^f, \beta_{k,j}^t) \mathbf{1}_{[\tau_j^k,\vartheta_j^k)}(t) + \beta_{k,j}^t \mathbf{1}_{[\vartheta_j^k,\tau_{j+1}^k)}(t) \right), \tag{4.7}$$

with $\vartheta_0^k = 0$ whenever $N_T^{0,k} = 0$. From (4.7) we conclude that ϑ_j plays the role that $\tau_j + \delta_{\beta_j}$ has in Problem 1.

To keep track of the progression of transitions we introduce the total transition progression process

$$\rho(t,v) = \sum_{k=1}^{n_G} \xi_{0,k} + \int_0^t N_T(\alpha^{\eta}(s,v)) ds - \sum_{\vartheta_j \le t} \delta_{\beta_j}$$
(4.8)

Note that both α^{η} and ρ all \mathcal{F}_t^{η} -adapted.

Definition 4.4. The set of all admissible controls for the lower bound problem, denoted $\mathcal{V}^{\eta,R}$, are all the controls $v := \{\tau_1, \ldots, \tau_N; \beta_1, \ldots, \beta_N; \vartheta_{-N_x^0+1}, \ldots, \vartheta_0, \vartheta_1, \ldots, \vartheta_N\}$ as specified above with

$$0 \le \rho(t, v) \le \varsigma(\alpha^{\eta}(t, v)), \quad \forall t \in [0, T].$$

$$(4.9)$$

Another way of writing (4.8) is⁵

$$\rho(t,v) = \sum_{\tau_j \le T} \mathbf{1}_{[\tau_j,\vartheta_j)}(t)(t-\tau_j)$$
(4.10)

Assume that $n_G = 1$, then by plugging (4.10) into (4.9) we find that $\vartheta_j = \tau_j + \delta_{\beta_j}$ and the set of admissible controls reduces to the subset of \mathcal{F}_t^{η} -adapted admissible controls for Problem 1. When the system has more generators the situation is rather different and the admissible controls can be seen as a relaxation of the set of \mathcal{F}_t^{η} -adapted controls in \mathcal{V} .

4.1.3 The lower bound problem

Definition 4.5. For $t \in [0,T]$ and $y \in \mathbb{R}$ we let $X_s^{\eta,t,y} = X_s^{\eta} | X_t^{\eta} = y$, for all $s \in [t,T]$. Furthermore, we let $\mathcal{V}_t^{\eta,R}$ be the set of all admissible controls $v \in \mathcal{V}^{\eta,R}$ with $\tau_1 \ge t$ and $\vartheta_j \ge t$, for $j = -N_T(\alpha^{\eta}(t^-, v)) + 1, \ldots, N$. We define $\alpha^{\eta,t,a}(s,v)$ and $\rho^{t,a,w}(s,v)$, for all $v \in \mathcal{V}_t^{\eta,R}$, $a \in \Gamma$ and $w \in [0,\varsigma(a))$, as

$$\alpha_k^{\eta,t,a}(s,v) := a_k \mathbf{1}_{[0,\vartheta_0^k)}(t) + a_k^t \mathbf{1}_{[\vartheta_0^k,\tau_1^k)}(t) \sum_{j=0}^{N_k} \left((\beta_{k,j}^f, \beta_{k,j}^t) \mathbf{1}_{[\tau_j^k,\vartheta_j^k)}(t) + \beta_{k,j}^t \mathbf{1}_{[\vartheta_j^k,\tau_{j+1}^k)}(t) \right), \tag{4.11}$$

⁵See proof of Proposition 4.7.

with $\vartheta_0^k = 0$ whenever $a_k \notin \Lambda_k$; and

$$\rho^{t,a,w}(s,v) = w + \int_t^s N_T(\alpha^{\eta,t,a}(u,v)) du - \sum_{t \le \vartheta_j \le s} \delta_{\beta_j}$$

$$(4.12)$$

Finally, we let $\mathcal{V}_{t,a,r}^{\eta,R}$ be the set of controls $v \in \mathcal{V}_t^{\eta,R}$ that are admissible for $\alpha^{\eta}(t^-, v) = a$ and $\rho(t^-, v) = w$.

For each $t \in [0,T]$, $y \in \mathbb{R}$ and $a \in \Gamma$, the expected operating cost-to-go associated with the control $v \in \mathcal{V}_t^{\eta,R}$ is

$$J^{\eta}(t,y,a,w;v) := \mathbb{E}\left[\int_t^T f_2^{\eta}(X_s^{\eta,t,y},\alpha^{\eta,t,a}(s),\rho^{t,a,w}(s))ds + \sum_{t < \tau_i \le T} K_{\beta_i}\right].$$

To find the lower bound corresponding to $\eta_L \in \mathbb{R}^{n_L}_+$ we need to solve the following problem.

Problem LB. For all $t \in [0, T]$, all $a \in \Gamma$ and all $x \in \mathbb{R}$, find

$$V^{\eta}(t, y, a, w) = \inf_{v \in \mathcal{V}^{\eta, R}_{t, a, w}} J^{\eta}(t, y, a, w; v).$$

for all $w \in [0, \varsigma(a))$.

The remainder of this Section will be devoted to showing that the value function of Problem LB can be used to define a lower bound for the value function of Problem 1.

Definition 4.6. Let $\mathcal{V}^{\eta} \subset \mathcal{V}$ be the subset of all \mathcal{F}_t^{η} -adapted controls.

The following lemma specifies that $\mathcal{V}^{\eta,R}$ is a relaxation of \mathcal{V}^{η} in the sense that there is an injective map from \mathcal{V}^{η} to $\mathcal{V}^{\eta,R}$ and proves that the cost-to-go is lower for Problem LB.

Lemma 4.7. Given $t \in [0,T]$, $a \in \Gamma$ and $r \in H(a)$. For each $v = (\tau_1, \ldots, \tau_N; \beta_1, \ldots, \beta_N) \in \mathcal{V}_{t,a,r}^{\eta}$ there is a sequence of \mathcal{F}_t^{η} -stopping times $\vartheta_{-N_T(a)+1}, \ldots, \vartheta_N$, such that $v^R := (\tau_1, \ldots, \tau_N; \beta_1, \ldots, \beta_N; \vartheta_{-N_T(a)+1}, \ldots, \vartheta_N) \in \mathcal{V}_{t,a,S(r)}^{\eta,R}$ and

$$J^{\eta}(t, \eta_L^{\top} x, a, S(r); v^R) \le J(t, x, a, r; v),$$

for all $(t, x, a, r) \in [0, T] \times \mathbb{R}^{n_L}_+ \times \bigcup_{a \in \Gamma} \{a \times H(a)\}.$

Proof. Let $\kappa_1, \ldots, \kappa_{N_T(a)}$ be an enumeration of the generators that are in transition in operation mode a and let $\beta_j^0 := (\kappa_j, \alpha_{0,\kappa_j})$ be the corresponding switching requests, for $j = 1, \ldots, N_T(a)$.

Pick $\vartheta_{-N_T(a)+j} = t + \delta_{\beta_j^0} - r_{\kappa_j}$, for $j = 1, \ldots, N_T(a)$, and $\vartheta_j = \tau_j + \delta_{\beta_j}$, for $j = 1, \ldots, N$. Then $\vartheta_{-N_T(a)+1}, \ldots, \vartheta_0$ are \mathcal{F}_0^{η} -measurable and $\vartheta_1, \ldots, \vartheta_N$ are \mathcal{F}_t^{η} -stopping times. By definition we have $\alpha^{t,a,r}(s,v) = \alpha^{\eta,t,a}(s,v^R)$, for all $s \in [t,T]$.

We will show that (4.9) holds by proving that (4.10) is in fact equivalent to (4.8). We let

$$\tilde{\rho}(s, v^R) = \sum_{j=-N_T(a)+1}^N \mathbb{1}_{[\tau_j, \vartheta_j)}(t)(s - \tau_j)$$

where $\tau_{-N_T(a)+j+1} := t - r_{\kappa_j}$, for $j = 1, \ldots, N_T^0$. We have $\tilde{\rho}(t^-, v^R) = \sum_{j=1}^{N_T(a)} r_{\kappa_j} = S(r)$. Now, for all $s \in [t,T]$ for which $s \notin \{\vartheta_{-N_T(a)+1}, \ldots, \vartheta_N\}$ we have $\frac{d}{dt}\tilde{\rho}(s, v^R) = N_T(\alpha^{\eta}(s, v^R))$ and for $s \in \{\vartheta_{-N_T(a)+1}, \ldots, \vartheta_N\}$ we have $\tilde{\rho}(s, v^R) - \tilde{\rho}(s^-, v^R) = \sum_{\vartheta_j = s} \vartheta_j$. Hence, $\tilde{\rho}(s, v^R) = \rho^{t,a,S(r)}(s, v^R)$, for all

 $s \in [t,T]$. By (3.2) it now follows that $\rho^{t,a,S(r)}(s,v^R) = S(\xi^{t,a,r}(s,v))$. Hence, (4.9) holds for v^R and we conclude that $v^R \in \mathcal{V}_{t,a,S(r)}^{\eta,R}$.

For the second part we note that, for all $(t, x, a, r) \in [0, T] \times \mathbb{R}^{n_L}_+ \times \bigcup_{a \in \Gamma} \{a \times H(a)\}$, and all $v \in \mathcal{V}^{\eta}$,

$$\begin{split} J(t,x,a,r;v) &= \mathbb{E}\left[\int_{t}^{T} f(X_{s}^{t,x},\alpha^{t,a,r}(s,v),\xi^{t,a,r}(s,v))ds + \sum_{\tau_{i} \leq T} K_{\beta_{i}}\right] \\ &\geq \mathbb{E}\left[\int_{t}^{T} f_{2}^{\eta}(\eta_{L}^{\top}X_{s}^{t,x},\alpha^{t,a,r}(s,v),S(\xi^{t,a,r}(s,v)))ds + \sum_{\tau_{i} \leq T} K_{\beta_{i}}\right] \\ &= \mathbb{E}\left[\int_{t}^{T} f_{2}^{\eta}(X_{s}^{\eta,t,\eta_{L}^{\top}x},\alpha^{\eta,t,a}(s,v^{R}),\rho^{t,a,S(r)}(t,v^{R}))ds + \sum_{\tau_{i} \leq T} K_{\beta_{i}}\right] \\ &= J^{\eta}(t,\eta_{L}^{\top}x,a,S(r);v^{R}), \end{split}$$

which finishes the proof.

This leads us to the following theorem and the subsequent corollary which are the main results of this section.

Theorem 4.8. For each $t \in [0,T]$, $x \in \mathbb{R}^{n_L}$ and $a \in \Gamma$ we have

$$V^{\eta}(t, \eta_L^{\top} x, a, S(r)) \le V(t, x, a, r),$$
(4.13)

 $\forall r \in H(a).$

Proof. Follows from Lemma 4.7 by noting that

$$\inf_{v \in \mathcal{V}_{t,a,S(r)}^{\eta,R}} J^{\eta}(t,y,a,w;v) \le \inf_{v \in \mathcal{V}_{t,a,r}^{\eta}} J^{\eta}(t,y,a,w;v^R) \le \inf_{v \in \mathcal{V}_{t,a,r}} J(t,x,a,r;v),$$

$$r \text{ and } w = S(r)$$

with $y = \eta_L^\top x$ and w = S(r).

Corollary 4.9. Let $U \subset \{\eta_L \in S^{n_L-1} : \eta_L > 0\}$ be a compact set. For each $t \in [0,T]$, $x \in \mathbb{R}^{n_L}$ and $a \in \Gamma$ we have

$$V^{\text{LB}}(t, x, a, r) := \min_{\eta \in U} V^{\eta}(t, \eta_L^{\top} x, a, S(r)) \le V(t, x, a, r),$$
(4.14)

 $\forall r \in H(a).$

To improve the tightness of the lower bound we can thus pick a number of vectors η_L and use the maximum of the corresponding lower bounds as a lower bound for the value function of Problem 1.

4.1.4 Dynamic programming algorithm

We will now show that the principle of optimality holds for the value function of Problem LB. This is a slightly more complicated matter that in the setting of Problem 1 since we may be forced to take actions to satisfy (4.9).

We will need the additional well known fact that tells us that there is a constant $C_3^{X^{\eta}} > 0$ such that, for any $t \in [0, T]$ and any $d \in (0, T - t]$, we have

$$\mathbb{E}\left[\sup_{s\in[t,T-d]}|X_{s}^{\eta,t,x}-X_{s+d}^{\eta,t,x}|\right] \le C_{3}^{X^{\eta}}(1+\|x\|)\sqrt{d}.$$

We start by showing that an equivalent of Proposition 3.5 holds for the cost-to-go in Problem LB.

Proposition 4.10. Given $a \in \Gamma$ there exists a constant $C^{J,\eta} > 0$ such that, for any t^A , $t^B \in [0,T]$ and $w^A, w^B \in [0,\varsigma(a))$, and for each $v := (\tau_1, \ldots, \tau_N; \beta_1, \ldots, \beta_N; \vartheta_{-N_T(a)+1}, \ldots, \vartheta_N) \in \mathcal{V}_{t^A,a,w^A}^{\eta,R}$ there is a control $\tilde{v} := (\tilde{\tau}_1, \ldots, \tilde{\tau}_{\tilde{N}}; \tilde{\beta}_1, \ldots, \tilde{\beta}_{\tilde{N}}; \tilde{\vartheta}_{-N_T(a)+1}, \ldots, \tilde{\vartheta}_{\tilde{N}}) \in \mathcal{V}_{t^B,a,w^B}^{\eta,R}$ such that,

$$J^{\eta}(t^{B}, y^{B}, a, w^{B}; \tilde{v}) \leq J^{\eta}(t^{A}, y^{A}, a, w^{A}; v) + C^{J,\eta}\{|y^{A} - y^{B}| + (1 + |y^{A}| + |y^{B}|)(|w^{A} - w^{B}|^{1/2} + |t^{A} - t^{B}|^{1/2})\}, \quad (4.15)$$

for all $y^A, y^B \in \mathbb{R}$.

Proof. The proof will be divided into three cases depending on the relation between w^A and w^B , and on the sign of $d^R := \frac{w^A - w^B}{N_T(a)} + t^B - t^A \le |w^A - w^B| + |t^A - t^B|$, where we use the convention that $\frac{w^A - w^B}{N_T(a)} = 0$ whenever $N_T(a) = 0$.

Assume first that $w^A \ge w^B$ and that $d^R \ge 0$. Then \tilde{v} can be defined to trail behind v as in the proof in Proposition 3.5. Define the control \tilde{v} as $\tilde{\tau}_j := \tau_j + d^R$ and $\tilde{\beta}_j := \beta_j$, for $j = 1, \ldots, \tilde{N}$, where $\tilde{N} := \max\{j \in \{0, \ldots, N\} : \tau_j + d^R \le T\}$ and $\tilde{\vartheta}_j := (\vartheta_j + d^R)$, for $j = -N_T(a) + 1, \ldots, \tilde{N}$. Since $w^A \ge w^B$ we have $\tilde{\tau}_1 \ge t^A + d^R = \frac{w^A - w^B}{N_T(a)} + t^B \ge t^B$, and similar for $\tilde{\vartheta}_j$, for $j = -N_T(a) + 1, \ldots, \tilde{N}$. Furthermore, $\rho^{t^B, a, w^B}(\tilde{v}, t) \in [w^B, w^A]$ for all $(t, \omega) \in [t^B, t^A + d^R] \times \Omega$ and $\rho^{t^B, a, w^B}(\tilde{v}, t + d^R) = \rho^{t^A, a, w^A}(v, t)$ for all $(t, \omega) \in [t^A + d^R, T] \times \Omega$, hence $\tilde{v} \in \mathcal{V}_{t^B, a, w^A}^{\eta, R}$.

We will use the following inequality

$$\begin{split} \mathbb{E}\left[\sup_{s\in[t^{A},\,T-d^{R}]}|X_{s}^{\eta,t^{A},y^{A}}-X_{s+d^{R}}^{\eta,t^{B},y^{B}}|\right] &\leq \mathbb{E}\left[\sup_{s\in[t^{A},\,T-d^{R}]}|X_{s}^{\eta,t^{A},y^{A}}-X_{s+d^{R}}^{\eta,t^{A},y^{A}}|\right.\\ &+\sup_{s\in[t^{A},\,T-d^{R}]}|X_{s+d^{R}}^{\eta,t^{A},y^{A}}-X_{s+d^{R}}^{\eta,t^{B},y^{B}}|\right] \\ &\leq C_{3}^{X^{\eta}}(1+|y^{A}|)\sqrt{d^{R}}+C_{2}^{X^{\eta}}(|y^{A}-y^{B}|) \\ &+(1+|y^{A}|\vee|y^{B}|)|t^{A}-t^{B}|^{1/2}) \\ &\leq C_{4}^{X^{\eta}}\left(|y^{A}-y^{B}|+(1+|y^{A}|\vee|y^{B}|)(\sqrt{d^{R}}+|t^{A}-t^{B}|^{1/2})\right), \end{split}$$

with $C_4^{X^{\eta}} := C_2^{X^{\eta}} \vee C_3^{X^{\eta}}.$

For the switching costs we have,

$$\sum_{t^B \le \tilde{\tau}_j \le T} K_{\tilde{\beta}_j} = \sum_{t^A \le \tau_j \le T - d^R} K_{\beta_j} \le \sum_{t^A \le \tau_j \le T} K_{\beta_j}.$$
(4.16)

Hence,

$$\begin{split} J^{\eta}(t^{B}, y^{B}, a, w^{B}; \tilde{v}) &- J^{\eta}(t^{A}, y^{A}, a, w^{A}; v) \\ &\leq E \left[\int_{t^{B}}^{T} f_{2}^{\eta}(X_{s}^{\eta, t^{B}, y^{B}}, \alpha^{\eta, t^{B}, a}(s, \tilde{v}), \xi^{t^{B}, a, w^{B}}(s, \tilde{v})) ds - \int_{t^{A}}^{T} f_{2}^{\eta}(X_{s}^{\eta, t^{A}, y^{A}}, \alpha^{\eta, t^{A}, a}(s, v), \rho^{t^{A}, a, w^{A}}(s, v)) ds \right] \\ &= E \left[\int_{t^{B}}^{t^{A}+d^{R}} f_{2}^{\eta}(X_{s}^{\eta, t^{B}, y^{B}}, \alpha^{\eta, t^{B}, a}(s, \tilde{v}), \rho^{t^{B}, a, w^{B}}(s, \tilde{v})) ds \right. \\ &+ \int_{t^{A}}^{T-d^{R}} \{ f_{2}^{\eta}(X_{s+d^{R}}^{\eta, t^{B}, y^{B}}, \alpha^{\eta, t^{A}, a}(s, v), \rho^{t^{A}, a, w^{A}}(s, v) - f_{2}^{\eta}(X_{s}^{\eta, t^{A}, y^{A}}, \alpha^{\eta, t^{A}, a}(s, v), \rho^{t^{A}, a, w^{A}}(s, v)) ds \\ &+ \int_{T-d^{R}}^{T} f_{2}^{\eta}(X_{s}^{\eta, t^{A}, y^{A}}, \alpha^{\eta, t^{A}, a}(s, v), \rho^{t^{A}, a, w^{A}}(s, v)) ds \right] \\ &\leq C_{1}^{f, \eta}(1 + C_{1}^{\chi\eta}(1 + |y^{B}|))(t^{A} + d^{R} - t^{B}) + C_{2}^{f, \eta}C_{4}^{\chi\eta}\left(|y^{A} - y^{B}| + (1 + |y^{A}| \vee |y^{B}|)(\sqrt{d^{R}} + |t^{A} - t^{B}|^{1/2})\right) T \\ &+ C_{1}^{f, \eta}(1 + C_{1}^{\chi\eta}(1 + |y^{A}|))d^{R} \\ &\leq C_{1}^{f, \eta}\left\{|y^{A} - y^{B}| + (1 + |y^{A}| + |y^{B}|)(|w^{A} - w^{B}|^{1/2} + |t^{A} - t^{B}|^{1/2})\right\}, \end{aligned}$$
with $C_{1}^{f, \eta} := 2C_{2}^{f, \eta}C_{4}^{\chi\eta}T + 3C_{1}^{f, \eta}(1 + C_{1}^{\chi\eta})(\sqrt{\varsigma_{\max}} \vee \sqrt{T}).$ This proves the proposition for $w^{A} \ge w^{B}$ and

 $d^R > 0.$

Now, assume instead that $w^A \ge w^B$ and $d^R < 0$. Let $t^C := t^B + \frac{w^A - w^B}{N_T(a)} < t^A$, then with $\tilde{\tau}_1 \ge t^C$ and $\tilde{\vartheta}_j \ge t^C$, for $j = -N_T(a) + 1, \dots, \tilde{N}$, we get $\rho^{t^B, a, w^B}((t^C)^-, \tilde{v}) = w^A$, $\forall \omega \in \Omega$.

Since v is \mathcal{F}_t^{η} -adapted we can write $v_t := (\tau_1, \ldots, \tau_{N_t}; \beta_1, \ldots, \beta_{N_t}; \vartheta_{-N_T(a)+1}, \ldots, \vartheta_{N_t}) = \mu(t, W_{(t^A \vee \cdot) \wedge t}^{\eta} - W_{t^A}^{\eta})$, where $N_t := \max\{j \in \{1, \ldots, N\} : \tau_j \leq t\}$ and $W_{(t^A \vee \cdot) \wedge t}^{\eta}$ is the trajectory of W_s^{η} on the interval $[t^A, t]$. For all $t \in [t^B, T - (t^A - t^C)]$ we let

$$\tilde{v}_t := \begin{cases} \emptyset, & \text{for } t \in [t^B, t^C), \\ \mu(t + t^A - t^C, W^{\eta}_{(t^C \lor \cdot) \land t} - W^{\eta}_{t^C}), & \text{for } t \in [t^C, T - (t^A - t^C)]. \end{cases}$$

For $t \in (T - (t^A - t^C), T]$ we let $\tilde{v}_t := (\tilde{\tau}_1, \dots, \tilde{\tau}_{\tilde{N}_{T-(t^A - t^C)}}; \tilde{\beta}_1, \dots, \tilde{\beta}_{\tilde{N}_{T-(t^A - t^C)}}; \tilde{\vartheta}_{-N_T(a)+1}, \dots, \tilde{\vartheta}_{\tilde{N}_{T-(t^A - t^C)}}),$ where $\tilde{N}_t := \max\{j \in \{1, \dots, \tilde{N}\} : \tilde{\tau}_j \le t\}$ and the $\tilde{\vartheta}_j$, with $\tilde{\vartheta}_j > T - (t^A - t^C)$ are chosen so that (4.9) holds for $\rho^{t^B, a, w^B}(t, \tilde{v})$ (e.g. we can let $\tilde{\vartheta}_j = \inf\{t > T - (t^A - t^C) : \rho^{t^B, a, w^B}(t^-, \tilde{v}) = \varsigma(\alpha^{\eta, t^B, a}(t^-, \tilde{v}))).$ Now, $\rho^{t^B, a, w^B}(t, \tilde{v}) \in [w^B, w^A]$ for all $t \in [t^B, t^C)$ and (4.9) holds for $\rho^{t^B, a, w^B}(t, \tilde{v})$ for all $t \in [t^B, t^C)$

Now, $\rho \to (t, v) \in [w, w]$ for all $t \in [t, t^*)$ and (4.9) noids for $\rho \to (t, v)$ for all $t \in [t^C, T - (t^A - t^C)]$ since v is admissible, and for $t \in (T - (t^A - t^C), T]$ by the definition of the $\tilde{\vartheta}_j$ with $\tilde{\vartheta}_j > T - (t^A - t^C)$. As the measurability constraints also hold we have $\tilde{v} \in \mathcal{V}_{t^B}^{\eta, R}$.

For the switching costs we have,

$$\mathbb{E}\left[\sum_{t^B \le \tilde{\tau}_j \le T} K_{\tilde{\beta}_j}\right] = \mathbb{E}\left[\sum_{t^C \le \tilde{\tau}_j \le T - (t^A - t^C)} K_{\tilde{\beta}_j}\right] = \mathbb{E}\left[\sum_{t^A \le \tau_j \le T} K_{\beta_j}\right],\tag{4.17}$$

Hence, implementing the control \tilde{v} we find

$$\begin{split} J^{\eta}(t^{B}, y^{B}, a, w^{B}; \tilde{v}) &- J^{\eta}(t^{A}, y^{A}, a, w^{A}; v) \\ &= E \left[\int_{t^{B}}^{T} f_{2}^{\eta}(X_{s}^{\eta, t^{B}, y^{B}}, \alpha^{\eta, t^{B}, a}(s, \tilde{v}), \rho^{t^{B}, a, w^{B}}(s, \tilde{v})) ds - \int_{t^{A}}^{T} f_{2}^{\eta}(X_{s}^{\eta, t^{A}, y^{A}}, \alpha^{\eta, t^{A}, a}(s, v), \rho^{t^{A}, a, w^{A}}(s, v)) ds \right] \\ &\leq E \left[\int_{t^{C}}^{T - (t^{A} - t^{C})} f_{2}^{\eta}(X_{s}^{\eta, t^{B}, y^{B}}, \alpha^{\eta, t^{B}, a}(s, \tilde{v}), \rho^{t^{B}, a, w^{B}}(s, \tilde{v})) ds - \int_{t^{A}}^{T} f_{2}^{\eta}(X_{s}^{\eta, t^{A}, y^{A}}, \alpha^{\eta, t^{A}, a}(s, v), \rho^{t^{A}, a, w^{A}}(s, v)) ds \right] \\ &- \int_{t^{A}}^{T} f_{2}^{\eta}(X_{s}^{\eta, t^{A}, y^{A}}, \alpha^{\eta, t^{A}, a}(s, v), \rho^{t^{A}, a, w^{A}}(s, v)) ds \right] + C_{1}^{f, \eta}(1 + C_{1}^{X^{\eta}}(1 + |y^{B}|)) |t^{A} - t^{B}|. \end{split}$$

Now, for $t \in [t^A, T]$ we let $\hat{X}_t^{\eta, t^B, y^B} = \eta_L^\top m(t - (t^A - t^C)) + \hat{Z}_t^{\eta, t^B, y^B}$ where $(\hat{Z}_t^{\eta, t^B, y^B}; t^A \le t \le T)$ is the strong solution to,

$$d\hat{Z}_{t}^{\eta,t^{B},y^{B}} = -\gamma \hat{Z}_{t}^{\eta,t^{B},y^{B}} dt + \sigma^{\eta} dW_{t}^{\eta}$$
$$\hat{Z}_{t^{A}}^{\eta,t^{B},y^{B}} = X_{t^{C}}^{\eta,t^{B},y^{B}} - \eta_{L}^{\top} m(t^{C}).$$

Then

$$\begin{split} \mathbb{E}\left[\sup_{s\in[t^{A},T]}|\hat{X}_{s}^{\eta,t^{B},y^{B}}-X_{s}^{\eta,t^{A},y^{A}}|\right] &= \mathbb{E}\left[\sup_{s\in[t^{A},T]}|\eta_{L}(m(s-(t^{A}-t^{C}))-m(s))+\hat{Z}_{s}^{\eta,t^{B},y^{B}}-Z_{s}^{\eta,t^{A},y^{A}}|\right] \\ &\leq C^{m}|t^{A}-t^{C}|+C_{2}^{Z^{\eta}}\left(|y^{A}-y^{B}|+(1+|y^{A}|\vee|y^{B}|)|t^{C}-t^{B}|^{1/2}\right) \\ &\leq C_{5}^{X^{\eta}}\left\{|y^{A}-y^{B}|+(1+|y^{A}|\vee|y^{B}|)(|w^{A}-w^{B}|^{1/2}+|t^{A}-t^{B}|^{1/2})\right\}, \end{split}$$

where $C_5^{X^{\eta}} := C^m \sqrt{T} + C_2^{Z^{\eta}}$. Hence, we have,

$$\begin{split} & E \Biggl[\int_{t^C}^{T-(t^A-t^C)} f_2^{\eta}(X_s^{\eta,t^B,y^B}, \alpha^{\eta,t^B,a}(s,\tilde{v}), \rho^{t^B,a,w^B}(s,\tilde{v})) ds \\ & - \int_{t^A}^{T} f_2^{\eta}(X_s^{\eta,t^A,y^A}, \alpha^{\eta,t^A,a}(s,v), \rho^{t^A,a,w^A}(s,v)) ds \Biggr] \\ & = E \Biggl[\int_{t^A}^{T} \left\{ f_2^{\eta}(\hat{X}_s^{\eta,t^B,y^B}, \alpha^{\eta,t^A,a}(s,v), \rho^{t^A,a,w^A}(s,v)) - f_2^{\eta}(X_s^{\eta,t^A,y^A}, \alpha^{\eta,t^A,a}(s,v), \rho^{t^A,a,w^A}(s,v)) \right\} ds \Biggr] \\ & \leq C_2^{f,\eta} C_5^{X^{\eta}} \left\{ |y^A - y^B| + (1 + |y^A| \lor |y^B|) (|w^A - w^B|^{1/2} + |t^A - t^B|^{1/2}) \right\} T \end{split}$$

and the proposition follows with $C^{J,\eta} = C_2^{J,\eta} := C_1^{f,\eta} (1 + C_1^{X^{\eta}}) \sqrt{T} + C_2^{f,\eta} C_5^{X^{\eta}} T$ for $w^A \ge w^B$ and $d^R < 0$.

Assume now that $w^A < w^B$. In this setting we cannot obtain a candidate for \tilde{v} by performing a simple time-shift of v as any such could lead to a violation of (4.9). Instead a time shift combined with a temporary fast-forward will be used to define \tilde{v} .

Let $w^C := (2w^B - w^A) \wedge \frac{\varsigma(a) + w^B}{2}$ and define $t^C := t^B + (w^C - w^B)/n_G$. Then, t^C is the first time after t^B that $\rho^{t^B, a, w^B}(\cdot, \tilde{v})$ can reach w^C , for any $\tilde{v} \in \mathcal{V}_{t^B, a, w^B}^{\eta, R}$. We define the constant $c := \frac{w^C - w^A}{t^C - t^B} = \frac{w^C - w^A}{w^C - w^B}n_G > 1$.

If $t^C \ge T$, then $\emptyset \in \mathcal{V}_{t^B, a, w^B}^{\eta, R}$ and we have $J^{\eta}(t^B, y^B, a, w^B; \emptyset) \le C_1^{f, \eta}(1 + C_1^{X^{\eta}})\sqrt{\varsigma_{\max}}(1 + |y^B|)|w^B - w^A|^{1/2}$, hence we are done. Therefore, we will from now on assume that $t^C < T$.

If, $t^A + c(t^C - t^B) \ge T$ we let $\tilde{v} := (\tilde{\vartheta}_{-N_T(a)+1}, \dots, \tilde{\vartheta}_0)$, where $\tilde{\vartheta}_j := \inf\{t > t^B : \rho^{t^B, a, w^B}(t^-, \tilde{v}) = \varsigma(\alpha^{\eta, t^B, a}(t^-, \tilde{v}))\}$. Then, $T - t^B < |t^A - t^B| + 2(w^B - w^A)$ and we have $J^{\eta}(t^B, y^B, a, w^B; \tilde{v}) \le C_1^{f, \eta}(1 + C_1^{X^{\eta}})(2\sqrt{\varsigma_{\max}} \vee \sqrt{T})(1 + |y^B|)(|w^B - w^A|^{1/2} + |t^A - t^B|^{1/2})$. To avoid trivialities we thus also assume that $t^A + c(t^C - t^B) < T$.

For the same reason we assume that $t^B + c(t^C - t^B) < T$.

As before we use the fact that the control v can be represented by some function μ as $v_t = \mu(t, W^{\eta}_{(\cdot \wedge t) \lor t^A} - W^{\eta}_{t^A})$, for all $t \in [t^A, T]$. We define the control $\hat{v}^{\text{FF}} = (\hat{\tau}_1^{\text{FF}}, \dots, \hat{\tau}_{\hat{N}^{\text{FF}}}^{\text{FF}}; \hat{\beta}_1^{\text{FF}}, \dots, \hat{\beta}_{\hat{N}^{\text{FF}}}^{\text{FF}}; \hat{\vartheta}_{-N_T(a)+1}^{\text{FF}}, \dots, \hat{\vartheta}_{\hat{N}^{\text{FF}}}^{\text{FF}})$ and the family of controls $\hat{v}^s = (\hat{\tau}_1^s, \dots, \hat{\tau}_{\hat{N}}^s; \hat{\beta}_1^s, \dots, \hat{\beta}_{\hat{N}}^s; \hat{\vartheta}_{-N_T(a)+1}^s, \dots, \hat{\vartheta}_{\hat{N}}^s)$ for all $s \in [t^B, T]$, as

$$\hat{v}_{t}^{\text{FF}} := \mu \left(t^{A} + c(t - t^{B}), c \left(W^{\eta}_{\left(\frac{(t^{B} \vee \cdot) - t^{B}}{c} + t^{B}\right) \wedge t} - W^{\eta}_{t^{B}} \right) \right), \quad \text{if } t^{B} \le t \le t^{C}$$

$$(4.18)$$

and

$$\hat{v}_t^s := \mu \left(t^A + (t - t^B), \hat{W}_{(t^B \lor \cdot \land t)}^{\eta, s} \right), \quad \text{if } t^B \le t \le T - (t^A - t^B)^+, \tag{4.19}$$

where

$$\hat{W}_{t}^{\eta,s} := \begin{cases} c(W_{(t-t^B)/c+t^B}^{\eta} - W_{t^B}^{\eta}), & \text{if } t \le t^B + c(s-t^B), \\ c(W_{(s-t^B)/c+t^B}^{\eta} - W_{t^B}^{\eta}) + W_{t-s+(s-t^B)/c+t^B}^{\eta} - W_{(s-t^B)/c+t^B}^{\eta}, & \text{if } t^B + c(s-t^B) < t \le T. \end{cases}$$

Then, by an appropriate choice of the $\hat{\vartheta}_j$ with, according to (4.19), $\hat{\vartheta}_j > T - (t^A - t^B)^+$, we have $\hat{v}^s \in \mathcal{V}_{t^B,a,w^A}$, for all $s \in [t^B, T]$.

Assume now that $s = t^C$. From (4.18) and (4.19) we find that $\hat{\tau}_j^{\text{FF}} - t^B = c(\hat{\tau}_j^{t^C} - t^B)$ and $\hat{\beta}_j^{\text{FF}} = \hat{\beta}_j^{t^C}$, for $j = 1, \ldots, \hat{N}^{\text{FF}}$ and $\hat{\vartheta}_j^{\text{FF}} - t^B = c(\hat{\vartheta}_j^{t^C} - t^B)$ for all $j \in \{j' \in \{-N_T(a) + 1, \ldots, \hat{N}^{\text{FF}}\}: \hat{\vartheta}_{j'}^{\text{FF}} \leq t^{\text{FF}}\}$. This means that $\hat{\vartheta}_t^{\text{FF}}$ can be seen as a fast-forward of the control $\hat{\vartheta}^{t^C}$ with rate c > 1. Furthermore, $\hat{\vartheta}_t^{t^C}$ is $\mathcal{F}_{(t-t^B)/c+t^B}^{\eta}$ -measurable, for all $t \in [t^B, t^B + c(t^C - t^B)]$ and $\hat{\tau}_j^{\text{FF}}$ is an \mathcal{F}_t -stopping time. Since $\alpha^{\eta, t^B, a}(t, \hat{\vartheta}^{\text{FF}}) = \alpha^{\eta, t^B, a}(t^B + c(t - t^B), \hat{\vartheta}^{t^C}), \forall (t, \omega) \in [t^B, t^C] \times \Omega$, we have $\hat{\beta}_j^{\text{FF}} = \hat{\beta}_j^{t^C} \in \Lambda(\alpha^{\eta, t^B, a}(\hat{\tau}_j, \hat{\vartheta}^{t^C})) = \Lambda(\alpha^{\eta, t^B, a}(\hat{\tau}_j^{\text{FF}}, \hat{\vartheta}^{\text{FF}})), \forall \omega \in \Omega$, for $j = 1, \ldots, \hat{N}^{\text{FF}}$.

Let

$$\nu := \inf\{t \ge t^B : \rho^{t^B, w^B}(t, \hat{v}^{\text{FF}}) \le \rho^{t^B, w^A}(c(t - t^B) + t^B, \hat{v}^{t^C})\}.$$

Now, since $N_T(\alpha^{\eta, t^B, a}(t, \hat{v}^{\text{FF}})) \ge 1$, for all $t \in [t^B, t^C]$, we have

$$\rho^{t^B,a,w^B}(t^C, \hat{v}^{\text{FF}}) - \rho^{t^B,a,w^A}(t^B + c(t^C - t^B), \hat{v}^{t^C}) \le w^B - w^A - (c-1)(t^C - t^B)$$
$$= \left(\frac{1}{n_G} - 1\right)(w^C - w^B) \le 0.$$

Hence, $\nu \leq t^C$, $\forall \omega \in \Omega$ and ν is an \mathcal{F}_t^{η} -stopping time. Furthermore, by continuity of $\rho^{t^B,a,w^B}(t, \hat{v}^{\mathrm{FF}}) - \rho^{t^B,a,w^A}(t^B + c(t - t^B), \hat{v}^{t^C})$ on $[t^B, t^C]$ we have $\rho^{t^B,a,w^B}(\nu, \hat{v}^{\mathrm{FF}}) = \rho^{t^B,a,w^A}(t^B + c(\nu - t^B), \hat{v}^{t^C}), \forall \omega \in \Omega$. From this we conclude that

$$\rho^{t^B, a, w^B}(t, \hat{v}^{\text{FF}}) \ge \rho^{t^B, a, w^A}(t^B + c(t - t^B), \hat{v}^{t^C}) > 0$$

for all $(t,\omega) \in [t^B,\nu] \times \Omega$. Furthermore, we have⁶

$$\rho^{t^B,a,w^B}(t,\hat{v}^{\mathrm{FF}}) \leq \varsigma(\alpha^{\eta,t^B,a}(t,\hat{v}^{\mathrm{FF}})) - (\varsigma(a) - w^C) < \varsigma(\alpha^{\eta,t^B,a}(t,\hat{v}^{\mathrm{FF}}))$$

⁶Which implies that $N_T(\alpha^{\eta, t^B, a}(t, \hat{v}^{\text{FF}})) \ge 1$, for all $(t, \omega) \in [t^B, t^C] \times \Omega$.

for all $(t, \omega) \in [t^B, t^C] \times \Omega$.

We now define the control \tilde{v} as

$$\tilde{v}_t := \begin{cases} \hat{v}_t^{\text{FF}} & \text{if } t^B \le t \le \nu\\ \hat{v}_{t+(c-1)(\nu-t^B)}^{\nu} & \text{if } \nu \le t \le T - (c-1)(\nu - t^B) \end{cases}$$
(4.20)

and assume that $\tilde{N} := \tilde{N}_{T-(c-1)(\nu-t^B)}$ (*i.e.* no more switching requests are made in $(T-(c-1)(\nu-t^B), T])$, and pick $\tilde{\vartheta}_j = \inf\{s > T - (t^A - \nu + c(\nu - t^B))^+ : \rho^{t^B, a, w^B}(s^-, \tilde{v}) = \varsigma(\alpha^{\eta, t^B, a}(s^-, \tilde{v}))\}$ for all $j \in \{j' \in \{-N_T(a) + 1, \dots, \tilde{N}\} : \tilde{\vartheta}_{j'} > T - (t^A - \nu + c(\nu - t^B))^+$ according to (4.20)}. Then $\tilde{v} \in \mathcal{V}_{t^B, a, w^B}^{\eta, R}$.

Now, let $(\hat{X}_t^{\eta,\nu}; t^B \leq t \leq T - (t^A - t^B)^+)$ be defined as $\hat{X}_t^{\eta,\nu} = m(t + t^A - t^B) + \hat{Z}_t^{\eta,\nu}$, where $(\hat{Z}_t^{\eta,\nu}; t^B \leq t \leq T - |t^A - t^B|)$ is the strong solution to

$$\begin{split} d\hat{Z}_{t}^{\eta,\nu} &= -\gamma \hat{Z}_{t}^{\eta,\nu} dt + \sigma d\hat{W}_{t}^{\eta,\nu}, \quad t \in [t^{B}, T - |t^{A} - t^{B}|] \\ \hat{Z}_{t^{B}}^{\eta,\nu} &= \eta_{L}^{\top} (x^{A} - m(t^{A})). \end{split}$$

We have

$$\mathbb{E}\left[\sup_{s\in[t^B,\,T-|t^A-t^B|]} |X_s^{\eta,t^B,y^B} - \hat{X}_s^{\eta,\nu}|\right] \le C^m |t^A - t^B| + \mathbb{E}\left[\sup_{s\in[t^B,\,T-|t^A-t^B|]} |Z_s^{\eta,t^B,y^B} - \hat{Z}_s^{\eta,\nu}|\right] \\ \le C^m |t^A - t^B| + C_3^{Z^\eta} \left(|y^A - y^B| + (1+|y^A| \vee |y^B|)(c(t^C - t^B))^{1/2}\right) \\ \le C_6^{X^\eta} \left(|y^A - y^B| + (1+|y^A| \vee |y^B|)(|w^A - w^B|^{1/2} + |t^A - t^B|^{1/2})\right),$$

with $C_6^{X^\eta} := C^m \sqrt{T} \vee \sqrt{2} C_3^{Z^\eta}$, and

$$\mathbb{E}\left[\sum_{t^B \le \hat{\tau}_j^{\nu} \le T} K_{\hat{\beta}_j^{\nu}}\right] = \mathbb{E}\left[\sum_{t^A \le \tau_j \le T - (t^A - t^B)^+} K_{\beta_j}\right] \le \mathbb{E}\left[\sum_{t^A \le \tau_j \le T} K_{\beta_j}\right].$$
(4.21)

Hence,

$$\begin{split} J^{\eta}(t^{B}, y^{B}, w^{A}; \hat{v}^{\nu}) &- J^{\eta}(t^{A}, y^{A}, w^{A}; v) \\ &= \mathbb{E} \Biggl[\int_{t^{B}}^{T} f_{2}^{\eta}(X_{s}^{\eta, t^{B}, y^{B}}, \alpha^{\eta, t^{B}, a}(s, \hat{v}^{\nu}), \rho^{t^{B}, a, w^{A}}(s, \hat{v}^{\nu})) ds - \int_{t^{A}}^{T} f_{2}^{\eta}(X_{s}^{\eta, t^{A}, y^{A}}, \alpha^{\eta, t^{A}, a}(s, v), \rho^{t^{A}, a, w^{A}}(s, v)) ds \Biggr] \\ &= \mathbb{E} \Biggl[\int_{t^{B}}^{T-|t^{A}-t^{B}|} \left\{ f_{2}^{\eta}(X_{s}^{\eta, t^{B}, y^{B}}, \alpha^{\eta, t^{B}, a}(s, \hat{v}^{\nu}), \rho^{t^{B}, a, w^{A}}(s, \hat{v}^{\nu})) - f_{2}^{\eta}(\hat{X}_{s}^{\eta, \nu}, \alpha^{\eta, t^{B}, a}(s, \hat{v}^{\nu}), \rho^{t^{B}, a, w^{A}}(s, \hat{v}^{\nu})) \right\} ds \\ &+ \int_{T-(t^{A}-t^{B})^{+}}^{T} f_{2}^{\eta}(X_{s}^{\eta, t^{B}, y^{B}}, \alpha^{\eta, t^{B}, a}(s, \hat{v}^{\nu}), \rho^{t^{B}, a, w^{A}}(s, \hat{v}^{\nu})) ds \\ &- \int_{T-(t^{B}-t^{A})^{+}}^{T} f_{2}^{\eta}(X_{s}^{\eta, t^{A}, y^{A}}, \alpha^{\eta, t^{A}, a}(s, v), \rho^{t^{A}, a, w^{A}}(s, v)) ds \Biggr] \\ &\leq C_{2}^{f, \eta} C_{6}^{X^{\eta}} \left(|y^{A} - y^{B}| + (1 + |y^{A}| \vee |y^{B}|) (|w^{A} - w^{B}|^{1/2} + |t^{A} - t^{B}|^{1/2}) \right) T \\ &+ C_{1}^{f, \eta} (1 + C_{1}^{X^{\eta}}) (1 + |y^{A}| \vee |y^{B}|) |t^{A} - t^{B}| \\ &\leq C_{3,1}^{J, \eta} \left(|y^{A} - y^{B}| + (1 + |y^{A}| \vee |y^{B}|) (|w^{A} - w^{B}|^{1/2} + |t^{A} - t^{B}|^{1/2}) \right), \end{aligned}$$

Furthermore, we have

$$\begin{split} J^{\eta}(t^{B}, y^{B}, w^{B}; \tilde{v}) &- J^{\eta}(t^{B}, y^{B}, w^{A}; \tilde{v}^{\nu}) \\ &= \mathbb{E} \Biggl[\int_{t^{B}}^{T} \left\{ f_{2}^{\eta}(X_{s}^{\eta, t^{B}, y^{B}}, \alpha^{\eta, t^{B}, a}(s, \tilde{v}), \rho^{t^{B}, a, w^{B}}(s, \tilde{v})) ds - f_{2}^{\eta}(X_{s}^{\eta, t^{B}, y^{B}}, \alpha^{\eta, t^{B}, a}(s, \hat{v}^{\nu}), \rho^{t^{B}, a, w^{A}}(s, \hat{v}^{\nu})) \right\} ds \Biggr] \\ &= \mathbb{E} \Biggl[\int_{t^{B}}^{\nu} f_{2}^{\eta}(X_{s}^{\eta, t^{B}, y^{B}}, \alpha^{\eta, t^{B}, a}(s, \tilde{v}), \rho^{t^{B}, a, w^{B}}(s, \tilde{v})) ds \\ &- \int_{t^{B}}^{t^{B} + c(\nu - t^{B})} f_{2}^{\eta}(X_{s}^{\eta, t^{B}, y^{B}}, \alpha^{\eta, t^{B}, a}(s, \hat{v}^{\nu}), \rho^{t^{B}, a, w^{A}}(s, \hat{v}^{\nu})) ds \\ &+ \int_{\nu}^{T - (c - 1)(\nu - t^{B})} \left\{ f_{2}^{\eta}(X_{s}^{\eta, t^{B}, y^{B}}, \alpha^{\eta, t^{B}, a}(s, \tilde{v}), \rho^{t^{B}, a, w^{A}}(s, \tilde{v})) \\ &- f_{2}^{\eta}(X_{s + (c - 1)(\nu - t^{B})}, \alpha^{\eta, t^{B}, a}(s, \tilde{v}), \rho^{t^{B}, a, w^{B}}(s, \tilde{v})) \right\} ds \\ &+ \int_{T - (c - 1)(\nu - t^{B})}^{T} f_{2}^{\eta}(X_{s}^{\eta, t^{B}, y^{B}}, \alpha^{\eta, t^{B}, a}(s, \tilde{v}), \rho^{t^{B}, a, w^{B}}(s, \tilde{v})) ds \\ &+ \int_{T - (c - 1)(\nu - t^{B})}^{T} f_{2}^{\eta}(X_{s}^{\eta, t^{B}, y^{B}}, \alpha^{\eta, t^{B}, a}(s, \tilde{v}), \rho^{t^{B}, a, w^{B}}(s, \tilde{v})) ds \\ &\leq 3C_{1}^{\ell, \eta}(1 + C_{1}^{\chi \eta})(1 + |y^{B}|)c(t^{C} - t^{B}) + C_{3}^{\chi \eta}(1 + |y^{B}|)\{(c - 1)(t^{C} - t^{B})\}^{1/2}T, \\ &\leq C_{3,2}^{J,\eta}(1 + |y^{B}|)|w^{A} - w^{B}|^{1/2}, \\ \text{where } C_{3,2}^{J,\eta} \coloneqq 3C_{1}^{\ell, \eta}(1 + C_{1}^{\chi \eta})\sqrt{2\varsigma_{\max}} + \sqrt{2}C_{3}^{\chi \eta}T. \\ \text{Hence,} \end{split}$$

$$\begin{aligned} J^{\eta}(t^{B}, y^{B}, w^{B}; \tilde{v}) &- J^{\eta}(t^{A}, y^{A}, w^{A}; v) \leq (C^{J,\eta}_{3,1} + C^{J,\eta}_{3,2}) \Big(|y^{A} - y^{B}| \\ &+ (1 + |y^{A}| \vee |y^{B}|) (|w^{A} - w^{B}|^{1/2} + |t^{A} - t^{B}|^{1/2}) \Big). \end{aligned}$$

We conclude that (4.15) holds with $C^{J,\eta} := C_1^{J,\eta} \vee C_2^{J,\eta} \vee (C_{3,1}^{J,\eta} + C_{3,2}^{J,\eta}).$

This leads us to the equivalent of Proposition 3.6 for the value function of Problem LB.

Proposition 4.11. There are constants $C_1^{V,\eta} > 0$ and $C_2^{V,\eta} > 0$ such that, for all $a \in \Gamma$, the following holds

$$|V^{\eta}(t, y, a, w)| \le C_1^{V, \eta}(1 + |y|), \quad \forall (t, y, w) \in [0, T] \times \mathbb{R} \times [0, \varsigma(a))$$
(4.22)

$$|V^{\eta}(t^{A}, y^{A}, a, w^{A}) - V^{\eta}(t^{B}, y^{B}, a, w^{B})| \leq C_{2}^{V,\eta} \{ |y^{A} - y^{B}| + (1 + |y^{A}| + |y^{B}|)(|w^{A} - w^{B}|^{1/2} + |t^{A} - t^{B}|^{1/2}) \}.$$
(4.23)

for all (t^A, y^A, w^A) , $(t^B, y^B, w^B) \in [0, T] \times \mathbb{R} \times [0, \varsigma(a))$.

Proof. Applying (4.5) we find that (4.22) holds with $C_1^{V,\eta} := C_1^{f,\eta}(1+C_1^{X^{\eta}})T$. The second inequality is an immediate consequence of Proposition 4.10.

Theorem 4.12. (Principle of optimality) For each $t \in [0,T]$, $y \in \mathbb{R}$, $a \in \Gamma$ and $w \in [0,\varsigma(a))$, we have

$$V^{\eta}(t, y, a, w) = \inf_{v \in \mathcal{V}_{t, a, w}^{\eta, R}} \mathbb{E} \left[\int_{t}^{\nu} f_{2}^{\eta}(X_{s}^{\eta, t, y}, \alpha^{\eta, t, a}(s, v), \rho^{t, a, w}(s, v)) ds + \sum_{\tau_{i} \leq \nu} K_{\beta_{i}} + V^{\eta}(\nu, X_{\nu}^{\eta, t, y}, \alpha^{\eta, t, a}(\nu, v), \rho^{t, a, w}(\nu, v)) \right],$$

for each $\nu \in \mathcal{T}_t^{\eta}$, where \mathcal{T}_t^{η} is the set of \mathcal{F}_t^{η} -stopping times τ with $\tau \geq t$.

Proof. Follows exactly the same line as the proof of Theorem 3.3 and is therefore omitted.

Corollary 4.13. For each $t \in [0,T]$, $y \in \mathbb{R}$, $a \in \Gamma$ and $w \in [0,\varsigma(a))$, we have

$$V^{\eta}(t, y, a, w) = \inf_{\tau \in \mathcal{T}^{\eta}_{t, a, w}} \mathbb{E} \left[\int_{t}^{\tau} f_{2}^{\eta} (X_{s}^{\eta, t, y}, a, w + N_{T}(a)(s-t)) ds + 1_{\left\{t + \frac{\varsigma(a) - w}{N_{T}(a)}\right\}}(\tau) V^{\eta}(\tau, X_{\tau}^{\eta, t, y}, a^{t}, 0) + 1_{\left[t, t + \frac{\varsigma(a) - w}{N_{T}(a)} \land T\right)}(\tau) \left\{ \left(\min_{k \in \mathcal{K}^{T}_{a, w, \tau - t}} V^{\eta}(\tau, X_{\tau}^{\eta, t, y}, a^{t, k}, w + N_{T}(a)(\tau-t) - \delta_{k, a_{k}})\right) \right. \\ \left. \left. \left. \left. \left(\sum_{\beta \in \Lambda(a)} \left(K_{\beta_{i}} + V^{\eta}(\tau, X_{\nu}^{\eta, t, y}, a + \beta, w + N_{T}(a)(\tau-t))\right) \right) \right\} \right] \right] \right\} \right] \right] \right]$$

where $\mathcal{T}_{t,a,w}^{\eta}$ is the set of \mathcal{F}_{t}^{η} -stopping times τ with $t \leq \tau \leq t + \frac{\varsigma(a)-w}{N_{T}(a)}$, we use $\mathcal{K}_{a,w,s}^{T}$ to denote the set of all $k \in \mathcal{K}^{T}(a)$ such that $w + N_{T}(a)s \geq \delta_{k,a_{k}}$ and $a^{t,k} \in \Gamma$ is given by $(a^{t,k})_{j} = a_{j}$ for $j \neq k$ and $(a^{t,k})_{k} = a_{k}^{t}$.

4.2 An upper bound

To obtain an upper bound on the value function we approximate the set of feasible operating points from the inside by a continuum of generalized ellipsoids. The generalized ellipsoids will be based on a number of signed distance functions $d_i : [0,T] \times D_G \to \mathbb{R}$, representing a weighted distance from the forecasted demand at time $t \in [0,T]$, m(t), to the set of non-feasible operating points. Combined with the approach of solving impulse control problems with delays outlined in [17] this will give us an upper bound that can be computed using conventional numerical methods.

4.2.1 Running cost approximation

We start with the upper bound approximation of the running cost.

Definition 4.14. For each $t \in [0, T]$ and each $p_G \in D_G$, we let

$$\tilde{d}_i(t, p_G) := \min_{p_D \in \mathbb{R}^{N_s}} \{ \| \sigma^{-1}(p_D - m(t)) \| : (p_G, p_D) \in \partial G_i \}.$$

We now define $d_i(t, p_G) = \tilde{d}_i(t, p_G)$ if $m(t) \in G_i(p_G)$ and $d_i(t, p_G) = -\tilde{d}_i(t, p_G)$ when $m(t) \notin G_i(p_G)$.

Remark 4.15. For each t in a finite subset of [0,T] we may wish to decide $d_i(t,\cdot)$ on a finite set $\hat{D}_G := \{p_G^1 \dots, p_G^M\} \subset D_G$ of sample points. Due to the convexity of G_i the approximation $\hat{d}_i(t,\cdot) : D_G \to \mathbb{R}$ given, for each $p_G \in D_G$, by

$$\hat{d}_i(t, p_G) := \max\{d \in \mathbb{R} : (p_G, d) \in \text{Conv}(\{(p_G^l, d_i(t, p_G^l)) : l = 1, \dots, M\})\},$$
(4.24)

satisfies $\hat{d}_i(t, p_G) \leq d_i(t, p_G), \forall p_G \in D_G.$

Definition 4.16. For each $p_G \in D_G$ and each $t \in [0, T]$, we define

$$B^{\sigma}(m(t), d_i(t, p_G)) := \{ p_D \in \mathbb{R}^{n_L} : \|\sigma^{-1}(p_D - m(t))\| \le d_i(t, p_G) \},$$
(4.25)

for $i = 0, ..., n_c$.

From the definition it is clear that $B^{\sigma}(m(t), d_i(t, p_G)) \subset G_i(p_G)$.

Lemma 4.17. For $i = 0, \ldots, n_c$ we let $C_i^B : [0,T] \times D_G \times \mathbb{R}_+ \to \mathbb{R}_+$ be defined as

$$C_i^B(t, p_G, y) := \max(0, (y - d_i(t, p_G))) \max_{\|\xi\|=1} c^\top (\sigma\xi)^+.$$
(4.26)

Then,

$$c^{\top} z_i^*(p_G, p_D) \le C_i^B(t, p_G, \|\sigma^{-1}(p_D - m(t))\|), \quad i = 0, \dots, n_c,$$
(4.27)

for all $(p_G, p_D) \in D_G \times \mathbb{R}^{n_L}_+$.

Proof. Assume first that $d_i(t, p_G) \ge 0$. If $\|\sigma^{-1}(p_D - m(t))\| \le d_i(t, p_G)$, then $p_D \in B^{\sigma}(m(t), d_i(t, p_G)) \subset G_i(p_G)$. Hence, (4.27) trivially holds with both sides equal to zero in this case.

Assume instead that $\|\sigma^{-1}(p_D - m(t))\| > d_i(t, p_G)$. Let $z \in \mathbb{R}^{n_L}$ be such that $\|\sigma^{-1}(p_D - z - m(t))\| \le d_i(t, p_G)$, then $p_D - z \in B^{\sigma}(m(t), d_i(t, p_G)) \subset G_i(p_G)$. Hence, by Assumption 2.3.D, $p_D - z^+ \in G_i(p_G)$. We have, with $y = \|\sigma^{-1}(p_D - m(t))\|$,

$$c^{\top} z_{i}^{*}(p_{G}, p_{D}) \leq \max_{x \in \mathbb{R}_{+}^{n_{L}}} \left\{ \min_{z \in \mathbb{R}_{+}^{n_{L}}} \left\{ c^{\top} z : (p_{G}, x - z) \in G_{i} \right\} : \|\sigma^{-1}(x - m(t))\| = y \right\}$$

$$\leq \max_{x \in \mathbb{R}^{n_{L}}} \left\{ \min_{z \in \mathbb{R}^{n_{L}}} \left\{ c^{\top} z^{+} : \|\sigma^{-1}(x - z - m(t))\| \leq d_{i}(t, p_{G}) \right\} : \|\sigma^{-1}(x - m(t))\| = y \right\}$$

$$\leq \max_{\tilde{x} \in \mathbb{R}^{n_{L}}} \left\{ \min_{\hat{x} \in \mathbb{R}^{n_{L}}} \left\{ c^{\top} (\sigma(\tilde{x} - \hat{x}))^{+} : \|\hat{x}\| \leq d_{i}(t, p_{G}) \right\} : \|\tilde{x}\| = y \right\}$$

$$= (y - d_{i}(t, p_{G})) \max_{\|\xi\| = 1} c^{\top} (\sigma\xi)^{+}$$

$$= C_{i}^{B}(t, p_{G}, \|\sigma^{-1}(p_{D} - m(t))\|),$$

for $i = 0, ..., n_c$.

If $d_i(t, p_G) < 0$, then there is a $z_0 \in \mathbb{R}^{n_L}$, with $\|\sigma^{-1}z_0\| = -d_i(t, p_G)$ such that $m(t) - z_0 \in B^{\sigma}(m(t), d_i(t, p_G)) \subset G_i(p_G)$. Now, for each $x \in \mathbb{R}^{n_L}$ we have that $x - (x - m(t)) - z_0 \in B^{\sigma}(m(t), d_i(t, p_G)) \subset G_i(p_G)$. Hence, $x - (x - m(t) + z_0)^+ \in G_i(p_G)$ and we have, with $y = \|\sigma^{-1}(p_D - m(t))\|$,

$$c^{\top} z_{i}^{*}(p_{G}, p_{D}) \leq \max_{x \in \mathbb{R}_{+}^{n_{L}}} \left\{ \min_{z \in \mathbb{R}_{+}^{n_{L}}} \left\{ c^{\top} z : (p_{G}, x - z) \in G_{i} \right\} : \|\sigma^{-1}(x - m(t))\| = y \right\}$$

$$\leq \max_{x \in \mathbb{R}^{n_{L}}} \left\{ \max_{z_{0} \in \mathbb{R}^{n_{L}}} \left\{ c^{\top} (x - m(t) + z_{0})^{+} : \|\sigma^{-1} z_{0}\| = -d_{i}(t, p_{G}) \right\} : \|\sigma^{-1}(x - m(t))\| = y \right\}$$

$$= \max_{\tilde{x} \in \mathbb{R}^{n_{L}}} \left\{ \max_{\tilde{z}_{0} \in \mathbb{R}^{n_{L}}} \left\{ c^{\top} (\sigma(\tilde{x} + \tilde{z}_{0}))^{+} : \|\tilde{z}_{0}\| = -d_{i}(t, p_{G}) \right\} : \|\tilde{x}\| = y \right\}$$

$$= (y - d_{i}(t, p_{G})) \max_{\|\xi\| = 1} c^{\top} (\sigma\xi)^{+}$$

$$= C_{i}^{B}(t, p_{G}, \|\sigma^{-1}(p_{D} - m(t))\|),$$

for $i = 0, ..., n_c$.

Definition 4.18. For each $p_G \in D_G$ and each $y \in \mathbb{R}_+$ we define

$$f_1^B(t, p_G, y) := C_G(p_G) + \sum_{i=0}^{n_c} q_i C_i^B(t, p_G, y).$$
(4.28)

Note that f_1^B is convex in p_G (whenever C_G is convex) and convex and monotonically increasing in y. We will now use f_1^B to define the running cost for the upper bound problem.

Definition 4.19. Given $a \in \Gamma$ and $w \in [0, \psi(a))$, we let

$$f_2^B(t, y, a, w) := \max_{p_G \in D_G(a, w)} f_1^B(t, p_G, y), \quad \forall (t, y) \in [0, T] \times \mathbb{R}_+,$$
(4.29)

where $D_G(a, w) := \overline{\{\zeta(a, r) \in D_G : \exists r \in H(a), \psi(r, a) = w\}}.$

The next proposition gives us some important properties of f_2^B .

Proposition 4.20. For all $a \in \Gamma$, and each $w \in [0, \psi(a))$ we have

$$f_2^B(t, \|\sigma^{-1}(x - m(t))\|, a, w) \ge f(x, a', r),$$
(4.30)

for all $(t, x, a', r) \in [0, T] \times \mathbb{R}^{n_L} \times \bigcup_{a \in \Gamma} \{\{a\} \times H(a)\}$ such that $\zeta(a', r) \in D_G(a, w)$. Furthermore, there are constants $C_1^{f,B} > 0$ and $C_2^{f,B} > 0$ such that, for all $a \in \Gamma$ and all $w \in [0, \psi(a))$,

$$|f_2^B(t, y, a, w)| \le C_1^{f, B}(1 + |y|), \quad \forall (t, y) \in [0, T] \times \mathbb{R}_+$$
(4.31)

and

$$|f_2^B(t^A, y^A, a, w) - f_2^B(t^B, y^B, a, w)| \le C_2^{f,B}(|t^A - t^B| + |y^A - y^B|),$$
(4.32)

for all $(t^A, y^A), (t^B, y^B) \in [0, T] \times \mathbb{R}_+$.

Proof. Combining Lemma 4.17 with (4.28) and (4.29) we find that, for all $(a', r) \in \bigcup_{a \in \Gamma} \{\{a\} \times H(a)\}$ such that $\zeta(a', r) \in D_G(a, w)$,

$$f_2^B(t, \|\sigma^{-1}(x - m(t))\|, a, w) \ge C_G(\zeta(a', r)) + \sum_{i=0}^{n_c} q_i C_i^B(t, \zeta(a', r), \|\sigma^{-1}(x - m(t))) \ge f(x, a', r).$$

For the second inequality, we note that

$$|f_2^B(t, y, a, w)| \le \max_{t \in [0, T]} \max_{p_G \in D_G} \left\{ C_G(p_G) + \max_{\|\xi\|=1} c^\top (\sigma\xi)^+ \sum_{i=0}^{n_c} q_i(|d_i(t, p_G)| + |y|) \right\}$$

from which 4.31 follows with $C_1^{f,B} := \max_{t \in [0,T]} \max_{p_G \in D_G} \left\{ C_G(p_G) + \max_{\|\xi\|=1} c^\top(\sigma\xi)^+ \sum_{i=0}^{n_c} q_i(|d_i(t,p_G)| \vee 1) \right\}.$

To prove the last inequality we let

$$p_G^A := \underset{p_G \in D_G(a,w)}{\arg\min} f_1^B(t^A, p_G, y^A)$$

and note that there is a $C^d > 0$ such that, for all $t^A, t^B \in [0, T]$,

$$|d_i(t^A, p_G^A) - d_i(t^B, p_G^A)| \le C^d |t^A - t^B|, \text{ for } i = 0, \dots, n_c.$$

Hence,

$$\begin{split} f_2^B(t^A, y^A, a, w) &- f_2^B(t^B, y^B, a, w) \leq f_1^B(t^A, p_G^A, y^A) - f_1^B(t^B, p_G^A, y^B) \\ &= \max_{\|\xi\|=1} c^\top (\sigma\xi)^+ \sum_{i=0}^{n_c} q_i \left\{ (y^A - d_i(t^A, p_G^A))^+ - (y^B - d_i(t^B, p_G^A))^+ \right\} \\ &\leq \max_{\|\xi\|=1} c^\top (\sigma\xi)^+ \sum_{i=0}^{n_c} q_i \left((y^A - y^B - (d_i(t^A, p_G^A) - d_i(t^B, p_G^A)))^+ \right) \\ &\leq \max_{\|\xi\|=1} c^\top (\sigma\xi)^+ \sum_{i=0}^{n_c} q_i \left(|y^A - y^B| + C^d|t^A - t^B| \right). \end{split}$$

By interchanging (t^A, y^A) and (t^B, y^B) we find that (4.32) holds with $C_2^{f,B} := \max_{\|\xi\|=1} c^{\top} (\sigma\xi)^+ \sum_{i=0}^{n_c} q_i (1 \lor C^d).$

4.2.2 Admissible controls

The running-cost, f_2^B only depends on the demand through the process $(X_t^B; 0 \le t \le T)$ defined as $X_t^B := \|\sigma^{-1}Z_t\|$. It is well known that X^B is a Markov process. To see this we let $\tilde{Z} = \sigma^{-1}Z$ and get

$$d\tilde{Z}_t = -\gamma \tilde{Z}_t dt + dW_t.$$

If we consider the square process

$$d(\tilde{Z}_t^{\top}\tilde{Z}_t) = (d\tilde{Z}_t^{\top})\tilde{Z}_t + \tilde{Z}_t^{\top}d\tilde{Z}_t + d\tilde{Z}_t^{\top}d\tilde{Z}_t$$

$$= -2\gamma\tilde{Z}_t^{\top}\tilde{Z}_t dt + 2\tilde{Z}^{\top}dW_t + n_L dt$$

$$= \{n_L - 2\gamma\tilde{Z}_t^{\top}\tilde{Z}_t\}dt + 2\tilde{Z}^{\top}dW_t$$
(4.33)

We let W^1 be a one-dimensional Wiener process and let R_t be the Cox-Ingersoll-Ross process [11] that solves

$$dR_t = (n_L - 2\gamma R_t)ds + 2\sqrt{R_t}dW_t^1, \quad t \in [0, T].$$
(4.34)

Then $R_t | R_s = \| \sigma^{-1} Z_s \|^2$, $0 \le s \le t \le T$ is a weak solution to (4.33) on [s, T].

Definition 4.21. Let \mathcal{V}^B be the set of controls $v = (\tau_1, \ldots, \tau_N; \beta_1, \ldots, \beta_N) \in \mathcal{V}$ that are adapted to the filtration \mathcal{F}^B_t generated by X^B_t , with $\tau_1 \geq \psi(\alpha_0, \xi_0)$ and, for $j = 1, \ldots, N-1$, either $\tau_j = \tau_{j+1}$ or $\tau_j + \max_{i: \tau_i = \tau_j} \delta_{\beta_i} \leq \tau_{j+1}$.

Furthermore, for $t \in [0, T]$, we let $\mathcal{V}^B_{t,a,w}$ be the controls $v \in \mathcal{V}^B$ with $\tau_1 \ge t + w$.

We thus limit the controls in a way that no switching requests can be made whilst in a transition mode, but several switching requests can be made simultaneously. This will allow us to use the method proposed to solve impulse control problems with delayed reaction in [17].

Definition 4.22. For each $t \in [0,T]$, $a \in \Gamma$, and $w \in [0,\psi(a))$ we let $\alpha^{B,t,a,w}(s,v)$ be defined as

$$\alpha_{k}^{B,t,a,w}(s,v) := a_{k} \mathbf{1}_{[t,t+w)}(s) + a_{k}^{t} \mathbf{1}_{[t+w,\tau_{1}]}(s) + \sum_{j=1}^{N^{k}} \left\{ (\beta_{j}^{k,f}, \beta_{j}^{k,t}) \mathbf{1}_{[\tau_{j}^{k}, \tau_{j}^{k} + \max_{j': \tau_{j'} = \tau_{j}^{k}} \delta_{\beta_{j'}}, \tau_{j+1}^{k})}(s) + \beta_{j}^{k,t} \mathbf{1}_{[\tau_{j}^{k} + \max_{j': \tau_{j'} = \tau_{j}^{k}} \delta_{\beta_{j'}}, \tau_{j+1}^{k})}(s) \right\}$$
(4.35)

and

$$\varrho^{t,a,w}(s,v) := (w - (s - t))^+ + \sum_{j=1}^N \mathbb{1}_{[\tau_j,\tau_{j+1})}(s) \left(\max_{j': \tau_{j'} = \tau_j} \delta_{\beta_{j'}} - (s - \tau_j) \right)^+$$
(4.36)

 $\forall (s, v) \in [t, T] \times \mathcal{V}^B_{t, a, w}.$

4.2.3 The upper bound problem

We define the expected operating cost-to-go associated with the control $v \in \mathcal{V}^B_{t,a,w}$ as

$$J^{B}(t, y, a, w; v) := \mathbb{E}\left[\int_{t}^{T} f_{2}^{B}(s, X_{s}^{B, t, y}, \alpha^{B, t, a, w}(s, v), \varrho^{t, a, w}(s, v)))ds + \sum_{t < \tau_{i} \leq T} K_{\beta_{i}}\right].$$

To find the upper bound we solve the following problem.

Problem UB. For all $t \in [0, T]$, all $a \in \Gamma$ and all $y \in \mathbb{R}$, find

$$V^{\mathrm{UB}}(t, y, a, w) = \inf_{v \in \mathcal{V}^B_{t, a, w}} J^B(t, y, a, w; v).$$

for all $w \in [0, \psi(a))$.

First we note that if $a \notin \Theta$ we can write

$$J^{B}(t, y, a, w; v) = \mathbb{E}\left[\int_{t}^{(t+w)\wedge T} f_{2}^{B}(s, X_{s}^{B,t,y}, a, w - (s-t))ds + J^{B}(t+w, X_{t+w}^{B,t,y}, a^{t}, 0; v)\right]$$

and otherwise we have

$$J^{B}(t, y, a, w; v) = \mathbb{E}\left[\int_{t}^{\tau_{1} \wedge T} f_{2}^{B}(s, X_{s}^{B, t, y}, a, 0))ds + 1_{[t,T)}(\tau_{1}) \left\{\sum_{j: \tau_{j} = \tau_{1}} K_{\beta_{j}} + J^{B}(\tau_{1}, X_{\tau_{1}}^{B, t, y}, a^{t} + \sum_{j: \tau_{j} = \tau_{1}} \beta_{j}, \max_{j: \tau_{j} = \tau_{1}} \delta_{\beta_{j}}; v)\right\}\right].$$

Problem UB can does be rewritten as a non-delay optimal switching problem, with a finite number of possible switches, and we have

$$V^{\text{UB}}(t, y, a, w) = \inf_{\tau \in \mathcal{T}^B_{t+w}} \mathbb{E} \left[\int_t^{\tau \wedge T} f_2^B(s, X_s^{B,t,y}, a \mathbf{1}_{[t,t+w)}(s) + a^t \mathbf{1}_{[t+w,T)}(s), (w - (s - t))^+) ds + \mathbf{1}_{[t,T)}(\tau) \min_{\beta \in \Lambda^{\mathcal{P}}(a^t)} \left\{ K_\beta + V^{\text{UB}}(\tau, X_\tau^{B,t,y}, a^t + \beta, \psi(a + \beta); v) \right\} \right],$$
(4.37)

where, for $s \in [0,T]$, \mathcal{T}_s^B is the set of \mathcal{F}_t^B -stopping times τ , with $\tau \geq s$. We use the notation $\Lambda^{\mathcal{P}}(a^t)$ to represent the set of all vectors $\beta = (\beta_1, \dots, \beta_m)$, with $m \in \{1, \dots, n_G\}$, where $\beta_j \in \Lambda(a^t)$ for $j = 1, \dots, m$ and $\beta_j^{\mathcal{N}} \neq \beta_k^{\mathcal{N}}$ for $k \neq j$, and let $K_{\beta} := \sum_{j=1}^m K_{\beta_j}$ and $a + \beta := a + \sum_{\beta_j \in \beta} \beta_j$. It only remains to show that the value function to Problem UB is, in fact, an upper bound to the

value function of Problem 1.

Theorem 4.23. For each $t \in [0,T]$, $x \in \mathbb{R}^{n_L}$ and $a \in \Gamma$ we have

$$V^{\rm UB}(t, \|\sigma^{-1}(x - m(t))\|, a, \psi(a, r)) \ge V(t, x, a, r),$$
(4.38)

 $\forall r \in H(a).$

Proof. For $v \in \mathcal{V}^B_{t,a,\psi(a,r)}$ we have $v \in \mathcal{V}_{t,a,r}$ and

$$\zeta(\alpha^{t,a,r}(s,v),\xi^{t,a,r}(s,v)) \in D_G(\alpha^{B,t,a,\psi(a,r)}(s,v),\varrho^{t,a,\psi(a,r)}(s,v)), \quad \forall (s,\omega) \in [t,T] \times \Omega$$

Now, using (4.30) we find that

$$J(t, x, a, r; v) = \mathbb{E}\left[\int_{t}^{T} f(X_{s}^{t,x}, \alpha^{t,a,r}(s, v), \xi^{t,a,r}(s, v))ds + \sum_{\tau_{i} \leq T} K_{\beta_{i}}\right]$$

$$\leq \mathbb{E}\left[\int_{t}^{T} f^{B}(s, X_{s}^{B,t, \|\sigma^{-1}(x-m(t))\|}, \alpha^{B,t,a,\psi(a,r)}(s, v), \varrho^{t,a,\psi(a,r)}(s, v))ds + \sum_{t < \tau_{i} \leq T} K_{\beta_{i}}\right]$$

$$= J^{B}(t, \|\sigma^{-1}(x-m(t))\|, a, \psi(a, r); v).$$

Taking the infimum over the set $\mathcal{V}_{t,a,r}$ on the left hand side of the inequality and over $\mathcal{V}^B_{t,a,\psi(a,r)} \subset \mathcal{V}_{t,a,r}$ on the right hand side (4.38) follows.

5 Numerical solution algorithm

The general approach to solving high-dimensional optimal switching problems is based on using Monte Carlo simulation combined with regression to approximate the conditional expectation operator in the Bellman equation of the time-discretized problem [5].

The algorithm proposed in this paper is based on the work in [1], where a numerical scheme for solving high dimensional optimal switching problems was outlined, and a rate of convergence was derived. By utilizing the upper and lower bounds of the value function we will try to improve the efficiency of the method from [1] to be able to manage problems of even higher dimension.

5.1 Approximations

The approximations made are

- *Time discretization* The intervention times τ_i will be restricted to a finite set of equally spaced points and the integral of the running-cost will be approximated by an Euler scheme.
- Switching restriction We restrict switching by only allowing one switching request per time-point.
- *Running cost approximation* Techniques from machine learning will be used to approximate the running cost.
- *Conditional expectation approximation* The conditional expectation operator in the Bellman equation of the time-discretized problem is approximated by Monte Carlo-regression on a set of local polynomials.

5.1.1 Time discretization

We start by going from continuous to discrete time by introducing the grid $\Pi = \{t_0, t_1, \ldots, t_{N_{\Pi}}\}$, with $t_m = m\Delta t$ for $m = 0, \ldots, N_{\Pi}$, where $\Delta t = T/N_{\Pi}$. Here, it is convenient to chose N_{Π} so that Δt divides δ_{β} , for all $\beta \in \Lambda$. To get a discrete time problem we reduce the set of stopping times in the admissible control so that switching requests are only allowed at grid points, *i.e.* for all discretized intervention times $\bar{\tau}_j$ we have $\bar{\tau}_j \in \Pi$.

Definition 5.1. We define the set of admissible controls $\overline{\mathcal{V}}$ as the set of all $\overline{v} = (\overline{\tau}_1, \ldots, \overline{\tau}_N; \overline{\alpha}_1, \ldots, \overline{\alpha}_N) \in \mathcal{V}$, with $\overline{\tau}_j \in \Pi$, for $j = 1, \ldots, N$. Furthermore, for all $t_m \in \Pi$, we let $\overline{\mathcal{V}}_{t_m, a, r}$ be the set of all $v \in \mathcal{V}_{t_m, a, r}$ with $\tau_j \in \Pi$, for $j = 1, \ldots, N$.

Definition 5.2. Let $H_{\Pi}(a) = H(a) \cap \Pi$ be the discrete time version of the set of all possible transition progression vectors for the operating mode $a \in \Gamma$.

Definition 5.3. For each $t_m \in \Pi$ we let \mathcal{T}_{t_m} be the set of all \mathcal{F}_t -stopping times τ , with $\tau \in \Pi \cup \infty$ and $\tau \geq t_m$.

5.1.2 Switching restriction

To make the problem more computationally tractable we only allow single switching requests at each point in time.

To simplify notation when writing out the Bellman equation for the discrete-time problem we augment the sets of admissible switching requests with the empty set, as follows.

Definition 5.4. Let $\overline{\Lambda} := \Lambda \cup \emptyset$ and for each $a \in \Gamma$ let $\overline{\Lambda}(a) := \Lambda(a) \cup \emptyset$

The Bellman equation for the discrete-time version of Problem 1 then reads

$$V_{\Pi}(T, x, a, r) = 0,$$
 (5.1)

$$V_{\Pi}(t_m, x, a, r) = f(x, a, r)\Delta t + \min_{\beta \in \overline{\Lambda}(a)} \left\{ K_{\beta} + \mathbb{E} \left[V_{\Pi}(t_{m+1}, X_{t_{m+1}}^{t_m, x}, A_{t_{m+1}}^{t_m, a+\beta, r}, R_{t_{m+1}}^{t_m, a+\beta, r}) \right] \right\},$$
(5.2)

with the convention that $K_{\emptyset} := 0$.

5.1.3 Running cost approximation

To compute the running cost we have to solve n_c optimization problems. Since the number of contingencies n_c that we want to include in the analysis may grow considerable with the size of the system⁷, this becomes intractable when trying to find the optimal load disruption z^* while solving Problem 1. Instead we may, for example, apply machine learning to approximate the running costs.

A thorough discussion of machine learning algorithms for approximating minimal load disruption cost is out of the scope of this article. The interested reader are referred to the early textbook [20] on application of machine learning to various problems in power system security.

5.1.4 Conditional expectation approximation

Following the seminal paper by Longstaff and Schwartz [14], that introduced regression Monte Carlo in optimal stopping to a wider audience, a number of different Monte Carlo techniques have been proposed for the valuation of American options. Beginning with [5] some of these Monte Carlo techniques have also been applied to solve optimal switching problems.

For high-dimensional optimal switching problems the predominant algorithms are based on Monte Carlo regression combined with either, policy approximation[5] or value function approximation[1].

In policy approximation the value function in the expected value on the right hand side of (5.2) is approximated by regression on the cost-to-go of each trajectory when following the approximated optimal policy. Applied to our problem, policy approximation would give

$$\hat{V}_{\Pi}^{\rm P}(T, x, a, r) = 0,$$
(5.3)

$$\hat{V}_{\Pi}^{\mathrm{P}}(t_m, x, a, r) = \min_{\beta \in \overline{\Lambda}(a)} \left\{ K_{\beta} + \hat{\mathbb{E}} \left[\sum_{j=m}^{N_{\Pi}} f(X_{t_j}^{t_m, x}, \alpha^{t_m, a, r}(t_j, \hat{v}^*), \xi^{t_m, a, r}(t_j, \hat{v}^*)) + \sum_{t_m < \hat{\tau}_j < T} K_{\beta_j} \right] \right\}, \quad (5.4)$$

⁷A common praxis is to include all contingencies with k component failures, where k may range from one up to three or four and sometimes even higher.

where \mathbb{E} is an approximation of the conditional expectation operator and \hat{v}^* is the approximation of the optimal control obtained through the scheme.

Value function approximation is based on using an estimate of the value function on the right hand side of (5.2), *i.e.* the value function at time t_{m+1} , when computing the value function at time t_m . When applying value function approximation to our problem we get

$$\hat{V}_{\Pi}^{\rm VF}(T,x,a,r) = 0, \tag{5.5}$$

$$\hat{V}_{\Pi}^{\rm VF}(t_m, x, a, r) = f(x, a, r)\Delta t + \min_{\beta \in \overline{\Lambda}(a)} \left\{ K_{\beta} + \hat{\mathbb{E}} \left[\hat{V}_{\Pi}^{\rm VF}(t_{m+1}, X_{t_{m+1}}^{t_m, x}, A_{t_{m+1}}^{t_m, a+\beta, r}, R_{t_{m+1}}^{t_m, a+\beta, r}) \right] \right\}.$$
 (5.6)

Policy approximation is biased towards overestimation of the value function, since policy approximation evaluates the approximated (and hence sub-optimal) policy. Value function approximation, on the other hand, gives a bias towards underestimation of the optimal cost. To realize this, assume that the conditional approximation expectation is \mathcal{F}_{t_m} -adapted and unbiased in the sense that $\mathbb{E}[\hat{\mathbb{E}}[\cdot|\mathcal{F}_{t_m}]|\mathcal{F}_{t_m}] = \mathbb{E}[\cdot|\mathcal{F}_{t_m}]$. Then, by applying Jensen's inequality,

$$\mathbb{E}[\hat{V}_{\Pi}^{\text{VF}}(t_{m}, x, a, r)] = f(x, a, r)\Delta t + \mathbb{E}\left[\min_{\beta \in \overline{\Lambda}(a)} \left\{ K_{\beta} + \hat{\mathbb{E}}\left[\hat{V}_{\Pi}^{\text{VF}}(t_{m+1}, X_{t_{m+1}}^{t_{m}, x}, A_{t_{m+1}}^{t_{m}, a+\beta, r}, R_{t_{m+1}}^{t_{m}, a+\beta, r})\right] \right\}\right] \\ \leq f(x, a, r)\Delta t + \min_{\beta \in \overline{\Lambda}(a)} \left\{ K_{\beta} + \mathbb{E}\left[\hat{\mathbb{E}}\left[\hat{V}_{\Pi}^{\text{VF}}(t_{m+1}, X_{t_{m+1}}^{t_{m}, x}, A_{t_{m+1}}^{t_{m}, a+\beta, r}, R_{t_{m+1}}^{t_{m}, a+\beta, r})\right] \right\}\right].$$

Backward induction combined with the fact that $\hat{V}_{\Pi}^{\text{VF}}(T,\cdot,\cdot,\cdot) = V_{\Pi}(T,\cdot,\cdot,\cdot)$ now implies that

 $\mathbb{E}[\hat{V}_{\Pi}^{\mathrm{VF}}(t_m, x, a, r)] \le V_{\Pi}(t_m, x, a, r), \quad \forall t_m \in \Pi, \ x \in \mathbb{R}^{n_G}, \ r \in \bar{H}(a), \ \forall a \in \Gamma.$ (5.7)

In [3] policy approximation and value function approximation are numerically compared on several multi-dimensional American options problems and policy approximation seems to give faster convergence in all of the investigated cases.

The drawback of applying policy approximation to solve problems with delays, such as Problem 1, is that we are forced to compute partial state trajectories corresponding to the estimated optimal control. If, as in [5], the state trajectory is independent of the applied controls this does not pose any problems. For problems with delays, after augmentation, the delay time is part of the state. Hence, for each time, $t_m \in \Pi$, we may have to re-calculate the optimal cost-to-go during entire delay periods as the optimal trajectory may change.

Instead, a mixture of policy approximation and value function approximation may be adequate. This would give rise to the dynamic programming algorithm,

$$\hat{V}_{\Pi}^{M}(T, x, a, r) = 0,$$

$$\hat{V}_{\Pi}^{M}(t_{m}, x, a, r) = \min_{\bar{\tau}\in\overline{\mathcal{T}}_{t_{m+1}}} \hat{\mathbb{E}} \left[\sum_{t_{m}\leq t_{j}<\bar{\tau}} f(X_{t_{j}}^{t_{m}, x}, A_{t_{j}}^{t_{m}, a, r}, R_{t_{j}}^{t_{m}, a, r}) \Delta t + \min_{\beta\in\Lambda(A_{\bar{\tau}}^{t_{m}, a, r})} \left\{ K_{\beta} + \hat{V}_{\Pi}^{M}(\bar{\tau}, X_{\bar{\tau}}^{t_{m}, x}, A_{\bar{\tau}}^{t_{m}, a, r} + \beta, R_{\bar{\tau}}^{t_{m}, a, r}) \right\} \right]. \quad (5.9)$$

Note that, unlike the preceding methods, the mixture does not guarantee an under- or an over-bias of the estimate of the optimal cost-to-go. During periods where no switches are made on a certain trajectory the optimal running cost for that trajectory will be overestimated since a sub-optimal control is applied. On the other hand, when a switch is made the cost-to-go may be underestimated due to the concavity of the min operator, as mentioned above.

Now to the approximation of the conditional expectation operator. For each $a \in \Gamma$ we define a set of basis functions $b_j^a : \mathbb{R}^{n_L} \times H_{\Pi}(a) \to \mathbb{R}$, for $j = 1, \ldots, M^a$ with $M^a \in \mathbb{N}$ and let, for each $\varphi : \Pi \times \mathbb{R}^{n_L} \times H_{\Pi}(a) \to \mathbb{R}$

$$\gamma_{t_m}^a(\varphi) = \underset{\gamma \in \mathbb{R}^{M^a}}{\arg \max} \mathbb{E}\left[\left(\varphi(t_{m+1}, X_{t_{m+1}}, R_{t_m}) - \sum_{j=1}^{M^a} \gamma_j b_j^a(X_{t_m}, R_{t_m}) \right)^2 \right].$$

Using the basis functions and the simulated trajectories $(X_{t_m}^l)_{1 \le m \le N_{\Pi}}^{1 \le l \le M_T}$ and $(R_{t_m}^l)_{1 \le m \le N_{\Pi}}^{1 \le l \le M_T}$ we can estimate $\gamma_{t_m}^a(\varphi)$ as

$$\hat{\gamma}^{a}_{t_{m}}(\varphi) = \underset{\gamma \in \mathbb{R}^{M^{a}}}{\arg\max} \frac{1}{M_{T}} \sum_{l=1}^{M_{T}} \left(\varphi(t_{m+1}, X^{l}_{t_{m+1}}, R^{l}_{t_{m}}) - \sum_{j=1}^{M^{a}} \gamma_{j} b^{a}_{j}(X^{l}_{t_{m}}, R^{l}_{t_{m}}) \right)^{2}.$$
(5.10)

As pointed out in [1] it is often necessary to truncate the conditional expectations. This can be done using known lower and upper bounds φ^{LB} and φ^{UB} of φ for which $\Upsilon^{t_m,x,r}(\varphi^{\text{LB}}) := \mathbb{E}\left[\varphi^{\text{LB}}(t_{m+1}, X_{t_{m+1}}^{t_m,x}, r)\right]$ and $\Upsilon^{t_m,x,r}(\varphi^{\text{UB}}) := \mathbb{E}\left[\varphi^{\text{UB}}(t_{m+1}, X_{t_{m+1}}^{t_m,x}, r)\right]$ can be computed.

We then get the regression Monte Carlo estimate

$$\hat{\mathbb{E}}\left[\varphi(t_{m+1}, X_{t_{m+1}}^{t_m, x}, r)\right] := \Upsilon^{t_m, x, r}(\varphi^{\mathrm{LB}}) \vee \sum_{j=1}^{M^a} (\hat{\gamma}_{t_m}^a)_j b_j^a(x, r) \wedge \Upsilon^{t_m, x, r}(\varphi^{\mathrm{UB}})$$

In [3] the use of local polynomials was suggested as these can naturally be extended to high dimensional problems, and the corresponding least-squares problem in (5.10) becomes sparse. We will later apply local polynomial bases when solving actual optimal operation problems but let us for now assume that the basis is made up of a number of indicator functions $b_j = 1_{B_j}$ where $(B_j)_{1 \le j \le M}$ is a partition of $\mathbb{R}^{n_L} \times H(a)$. Then $\hat{\gamma}^a_{t_m}(\varphi)$ is given by

$$(\hat{\gamma}^{a}_{t_{m}})_{j}(\varphi) = \frac{\sum_{l=1}^{M_{T}} \varphi(t_{m+1}, X^{l}_{t_{m+1}}, R^{l}_{t_{m}}) \mathbf{1}_{B_{j}}(X^{l}_{t_{m}}, R^{l}_{t_{m}})}{\sum_{l=1}^{M_{T}} \mathbf{1}_{B_{j}}(X^{l}_{t_{m}}, R^{l}_{t_{m}})}$$

This gives the variance

$$\operatorname{Var}\left[(\hat{\gamma}_{t_m}^a)_j(\varphi)\right] = \frac{1}{M_T^{j,t_m}} \operatorname{Var}\left[\varphi(t_{m+1}, X_{t_{m+1}}, R_{t_m}) \middle| (X_{t_m}, R_{t_m}) \in B_j\right],$$

where M_T^{j,t_m} is the expected number of sample paths for which $(X_{t_m}^l, R_{t_m}^l) \in B_j$. Concerning the L^2 -error of the estimate we have, before truncation,

$$\begin{split} \| (\hat{\gamma}^{a}_{t_{m}})_{j} - \mathbb{E} \left[\varphi(t_{m+1}, X^{t_{m}, x}_{t_{m+1}}, r) \right] \|^{2} \\ &= \mathbb{E} \left[\left((\hat{\gamma}^{a}_{t_{m}})_{j} - \mathbb{E} \left[\varphi(t_{m+1}, X^{t_{m}, x}_{t_{m+1}}, r) \right] \right)^{2} \right] \\ &= \mathbb{E} \left[\left((\hat{\gamma}^{a}_{t_{m}})_{j} - (\bar{\gamma}^{a}_{t_{m}})_{j} \right)^{2} \right] + \left((\bar{\gamma}^{a}_{t_{m}})_{j} - \mathbb{E} \left[\varphi(t_{m+1}, X^{t_{m}, x}_{t_{m+1}}, r) \right] \right)^{2} \right] \end{split}$$

Hence, the efficiency of the estimate depends on the incompleteness of the set of basis functions, but also on the variance of the vector $\hat{\gamma}^a_{t_m}(\varphi)$.

To improve the efficiency of the algorithm when valuing American options, it was suggested in [3] that the corresponding European option value could be used as a control variable. For more general optimal switching problems it may be difficult to find a suitable counterpart, however, for Problem 1 the lower bound may serve as an adequate substitute.

Hence, instead of estimating $\mathbb{E}\left[\varphi(t_{m+1}, X_{t_{m+1}}^{t_{m,x}}, r)\right]$ we may want to estimate $\mathbb{E}\left[\varphi(t_{m+1}, X_{t_{m+1}}^{t_{m,x}}, r) - \varphi^{\text{LB}}(t_{m+1}, X_{t_{m+1}}, r)\right]$, to get the new approximation

$$\hat{\mathbb{E}}_{\mathrm{CV}}^{t_m,x} \left[\varphi(t_{m+1}, X_{t_{m+1}}, r) \right] := \Upsilon^{t_m,x,r}(\varphi^{\mathrm{LB}}) + \left(0 \wedge \sum_{j=1}^{M^a} (\hat{\gamma}_{t_m}^a)_j (\varphi - \varphi^{\mathrm{LB}}) b_j^a(x, r) \right)$$
$$\vee \left(\Upsilon^{t_m,x,r}(\varphi^{\mathrm{UB}}) - \Upsilon^{t_m,x,r}(\varphi^{\mathrm{LB}}) \right) \right).$$

As long as $\operatorname{Var}\left[(\hat{\gamma}^a_{t_m})_j(\varphi - \varphi^{\operatorname{LB}})\right] < \operatorname{Var}\left[(\hat{\gamma}^a_{t_m})_j(\varphi)\right]$, this will lead to an improvement in the efficiency of the estimate.

To apply this in our algorithm we let $\varphi(t_{m+1}, x, r) = V_{\Pi}(t_{m+1}, x, A_{t_m+1}^{t_m, a, r}, R_{t_m+1}^{t_m, a, r})$ and $\varphi^{\text{LB}}(t_{m+1}, x, r) = V_{\Pi}(t_{m+1}, x, A_{t_m+1}^{t_m, a, r}, R_{t_m+1}^{t_m, a, r})$, for $\eta \in U$. With $\Delta V_{\Pi}^{\eta} := V_{\Pi} - V_{\Pi}^{\eta}$, we get, for all $\eta \in U$,

$$\begin{aligned} \Delta V_{\Pi}^{\eta}(T, x, a, r) &= 0, \\ \Delta V_{\Pi}^{\eta}(t_{m}, x, a, r) &= \Delta f^{\eta}(x, a, r) \Delta t + \min_{\beta \in \overline{\Lambda}(a)} \left\{ K_{\beta} + \mathbb{E} \left[V_{\Pi}^{\eta}(t_{m+1}, \eta_{L}^{\top} X_{t_{m+1}}^{t_{m}, x}, A_{t_{m+1}}^{t_{m}, a+\beta, r}, S(R_{t_{m+1}}^{t_{m}, a+\beta, r})) \right. \\ &+ \Delta V_{\Pi}^{\eta}(t_{m+1}, X_{t_{m+1}}^{t_{m}, x}, A_{t_{m+1}}^{t_{m}, a+\beta, r}, R_{t_{m+1}}^{t_{m}, a+\beta, r}) \right] \right\} \\ &- \min_{k \in \overline{\mathcal{K}}_{a, S(r), 0}^{T}} \min_{\beta \in \overline{\Lambda}(a^{t, k})} \left\{ K_{\beta} + \mathbb{E} \left[V_{\Pi}^{\eta}(t_{m+1}, \eta_{L}^{\top} X_{t_{m+1}}^{t_{m}, x}, a^{t, k} + \beta, S(r) + N_{T}(a^{t, k} + \beta) \Delta t - \delta_{k, a_{k}}) \right] \right\}, \end{aligned}$$

where $\overline{\mathcal{K}}_{a,S(r),0}^T:=\mathcal{K}_{a,S(r),0}^T\cup \emptyset$ and

$$\Delta f^{\eta}(x, a, r) := f(x, a, r) - f^{\eta}((\eta_L)^{\top} x, a, S(r)).$$

In the numerical example we will compare the control variable approximation $V_{\Pi}^{\eta} + \Delta \hat{V}_{\Pi}^{M}$ to the regular approximation \hat{V}_{Π}^{M} for a small scale problem against a solution obtained by Markov-Chain approximation.

The choice of basis functions can be categorized into two classes. In spectral methods the basis functions have global support, while in finite element methods the support of each basis function is restricted to one of the sets in a partition of the state space. Many suggestions of global basis polynomials appear in the literature and good results can be obtained for specific problems, but as pointed out in [3] a choice of appropriate global basis polynomials is made very difficult as the dimension of the problem increases. In [3] and [1] basis polynomials with local support are used, motivated both by the fact that they scale naturally to higher dimensions and that the least squares problem in (5.10) becomes sparse, making computation efficient. A more detailed discussion on the benefits of local support basis functions can be found in [3].

When partitioning the state space it is reasonable the make sure that each subset in the partition gets approximately the same number of particles. The partition of the state space may be either deterministic, *i.e.* based on the density of⁸ (X_{t_m}, R_{t_m}) , or adapted to the trajectories of the particles.

5.2 Algorithm

The algorithm implemented to solve Problem 1 is outlined in Algorithm 1. The remainder of this section is aimed at detailing and analyzing the different steps of Algorithm 1.

⁸Or rather an estimate of the density as the density of R_{t_m} is unknown prior to knowing the optimal control on $\{0, t_1, \ldots, t_{m-1}\}$.

Data: lower and upper bounds on the value function, market data, expected costs from load disruption **Result**: optimal operation strategy randomize R_0 ; for $m = 1 : N_{\Pi} - 1$ do randomize $X_{t_{m+1}}$; save seed(m); clear X_{t_m} ; end for $m = N_{\Pi} : -1 : 1$ do if $m < N_{\Pi}$ then using seed(m) and $X_{t_{m+1}}$ recover X_{t_m} ; end using R_0 compute R_{t_m} ; for $a \in \Gamma$ do for l := 1 to M_T do running cost := find running cost in $(X_{t_m}^l, a, R_{t_m}^{a,l});$ if $m = N_{\Pi}$ then cost-to-go(l) = running cost;else $a_{\text{next}} := A_{t_{m+1}}^{t_m, a, R_{t_m}^{a, l}};$ cost optimal next := get approximate cost-to-go in $(t_{m+1}, X_{t_{m+1}}^l, a_{\text{next}}, R_{t_{m+1}}^{a,l});$ for $\beta \in \Lambda(a_{\text{next}})$ do cost if switch := K_{β} + get approximate cost-to-go in $(t_{m+1}, X_{t_{m+1}}^l, a_{\text{next}} + \beta, R_{t_{m+1}}^{a,l});$ if cost if switch < cost optimal next then cost optimal next := cost if switch;end end cost-to-go(l) := running cost + cost optimal next;end end set approximate cost-to-go in mode a; end end

Algorithm 1: Solving the optimal switching problem

5.2.1 Computing the lower and upper bounds

When computing the lower bound we first pick a set $U^{\eta} = \{\eta^1, \ldots, \eta^{N_{\eta}}\} \subset S^{n_p-1}$, with $[\eta^j_{n_G+1} \cdots \eta^j_{n_G+n_L}] > 0$ and find $\hat{V}^{\eta^1}, \ldots, \hat{V}^{\eta^{N_{\eta}}}$. The lower bound is then the pointwise minimum of these functions.

The time complexity of computing $\hat{V}_{\Pi}^{\text{LB}}$ is $\mathcal{O}(N_{\eta}N_{\Pi}^2N_{\Gamma}n_GN_x^{\eta})$ and for $\hat{V}_{\Pi}^{\text{UB}}$ it is $\mathcal{O}(N_{\Pi}^2N_{\Theta}2^{n_G}N_x^B)$, where $N_{\Gamma} = |\Gamma|$ and N_x^{η} and N_x^B are the sizes of the grids used to discretize the one-dimensional state spaces of X^{η} and X^B respectively.

5.2.2 Drawing sample trajectories

Let $H := \prod_{k=1}^{n_G} \left(\prod_{(l,m)\in\Lambda_k} [0,\delta_{k,(l,m)}] \right)$ and $d_H := \sum_{k=1}^{n_G} |\Lambda_k|$, so that $H \subset \mathbb{R}^{d_H}_+$. We define $H_{\Pi} := \{r \in H : r_j \in \mathbb{R}^{d_H}_+$.

 $\Pi, j = 1, \ldots, d_H$. Furthermore we assume that the sets Λ_k are ordered so that for each $(l, m) \in \Lambda_k$ and $(l', m') \in \Lambda_k$, with $(l, m) \neq (l', m')$, either (l, m) < (l', m') or (l, m) > (l', m'). This allows us to define a correspondence between the elements of vectors in H_{Π} and the transition progression vector through the bijective map $\iota : \Lambda \to \{1, \ldots, d_H\}$, given by

$$\iota(k,(l,m)) := \sum_{k'=1}^{k-1} |\Lambda_{k'}| + |\{(l',m') \in \Lambda_k : (l',m') \le (l,m)\}|.$$
(5.11)

To approximate the conditional expectations in the Bellman equation, a number of sampled statetrajectories $(X_{t_m}^l, R_{t_m}^l)_{1 \le m \le N_{\Pi}}^{1 \le l \le M_T}$ are used. The demand sample trajectories, $X_{t_m}^l$ are created from the demand SDE but the corresponding samples of ξ cannot be obtained at this stage as this would require knowing the optimal control beforehand⁹. Instead we create samples¹⁰ $R_{t_m}^l \in H_{\Pi}$ for each $t_m \in \Pi$ and $l = 1, \ldots, M_T$ from a different distribution. This is done by picking R_0^l uniformly in H_{Π} and letting $(R_{t_m}^l)_j := [(R_0^l)_j + t_m] \mod \delta_{\iota^{-1}(j)}$.

Now, we define the map $\bar{\iota}: \Gamma \to 2^{\{1,\dots,d_H\}}$ as

$$\bar{\iota}(a) := (\iota(\kappa_1^T, a_{\kappa_1^T}), \dots, \iota(\kappa_{N_T(a)}^T, a_{\kappa_{N_T(a)}^T})),$$
(5.12)

where $\kappa^T \in 2^{\mathcal{N}_G}$ is an ordered enumeration the set $\mathcal{K}^T(a)$, *i.e.* the set of all generators that are in transition in mode a. Furthermore, we let $R_{t_m}^{a,l}$ be the vector with

$$(R_{t_m}^{a,l})_k := \begin{cases} (R_{t_m}^l)_{\iota(k,a_k)}, & \text{if } k \in K^T(a), \\ 0, & \text{otherwise,} \end{cases}$$

for $k = 1, \ldots, n_G$, so that $R_{t_m}^{a,l}$ is uniformly distributed on $H^{\Pi}(a)$.

Creating the sample trajectories is done in $\mathcal{O}(M_T n_L N_{\Pi} + M_T d_H)$. Concerning the memory requirement, as described in [1], we do not need to store the entire set of trajectories, only the seeds used at each time instance in the Euler scheme. The trajectories $(X_{t_m}^l)_{1 \le m \le N_{\Pi}}^{1 \le l \le M_T}$ can then be recalled in the backward induction scheme when computing the value function approximations.

5.2.3 State space partition

To define the set of local basis functions we need to make a partition of the state space. A tensor partition, based on an interval partition of each state-space dimension, was suggested in [3]. This approach was shown to be successful in examples of up to six dimensions. In higher dimensions the curse of dimensionality becomes noticeable as the number of hypercubes in the partition grows exponentially. To prevent this explosion in computational burden, in the form of an exponentially increasing number of samples needed for the algorithm to converge, we use an area partition of the system to define the state space partition. The rationality behind this is that, if the area partition of the system is wisely chosen, the net import/export from each area is generally an adequate indicator of the stress that the system is under.

We, thus, assume that the system is divided into n_A areas based on *e.g.* net structure, geography or electrical distance. We let $I := [I_1^D \cdots I_{n_A}^D \ I_1^R \cdots I_{d_H}^R]^\top \in \mathbb{Z}^{n_A+d_H}$ be the number of intervals in the partition of each dimension. For $l = 1, \ldots, n_A$ we define the intervals $[-\infty, y_{l,1}^D] \times [y_{l,1}^D, y_{l,2}^D] \times \cdots \times$

⁹This is exactly why the policy approximation algorithm becomes intractable.

¹⁰The notation $R_{t_m}^l$ is used to emphasize that samples do not correspond to any specific control.

 $[y_{l,I_l^D-1}^D,\infty]$ and for $k = 1, \ldots, d_H$ we define the intervals $[-\infty, y_{k,1}^R] \times [y_{k,1}^R, y_{k,2}^R] \times \cdots \times [y_{k,I_k^R-1}^R,\infty]$. For each $a \in \Gamma$ we divide the state space of (X_t, R_t^a) into $\prod_{l=1}^{n_A} I_l^D \prod_{k \in \mathcal{K}^T(a)} I_{\iota^{-1}(k,a_k)}^R$ rectangular sets

$$D_{i_1^D \cdots i_{n_A}^D i_1^{R,a} \cdots i_{N_T(a)}^{R,a}} := \left\{ (x,r) \in \mathbb{R}^{n_L} \times H^{\Pi}(a) : y_{l,i_l^D - 1}^D \le \sum_{j \in A_l} x_j < y_{l,i_l^D}^D, \ l = 1, \dots, n_A \\ y_{(\bar{\iota}(a))_k, i_k^{R,a} - 1}^R \le r_{(\bar{\iota}(a))_k} < y_{(\bar{\iota}(a))_k, i_k^{R,a}}^R, \ k = 1, \dots, N_T(a), \right\},$$

where $A_l \subset \{1, \ldots, n_N\}$ is the subset of nodes in Area *l*. The local basis is then given by functions of the form

$$1_{D_{i_1^D \cdots i_{n_A}^D i_1^{R,a} \cdots i_{N_T(a)}^{R,a}}(x,r)\tilde{b}^a(x,r)$$

where $\tilde{b}^a : \mathbb{R}^{n_L} \times H(a) \to \mathbb{R}$ is a polynomial.

When defining the intervals in the partition we would like to get approximately the same number of samples in each hypercube. We can either use the adaptive method proposed in [3] where, at each time step, partial sorts of the samples are performed and intervals are chosen such that exactly the same number of samples falls in each interval. Alternatively the density of (X_t, R_t) can be used to define intervals with the same expected number of samples in each interval.

If the correlation is week between the aggregate load in different areas tensor partitions will give approximately the same number of samples in each hypercube.

The computational complexity of computing the hypercubes using a partial sorting algorithm is $\mathcal{O}(\sum_{j=1}^{n_A+d_H}(I_j-1)M_T)$. With a density based (non-adaptive) partition the complexity is $\mathcal{O}(\sum_{j=1}^{n_A+d_H}(I_j-1)M_T)$.

If the non-adaptive method is applied we are able to use different grids for different $a \in \Gamma$ and still retain computational tractability. This would allow us to keep a fixed expected number of particles in each hypercube irrespective of the dimensionality of the state space corresponding to the operating mode.

5.2.4 Dynamic programming

In the dynamic programming algorithm we build the value function by, for each time $t_m \in \Pi \setminus \{T\}$ and each operating mode $a \in \Gamma$, finding the optimal \mathcal{F}_{t_m} -measurable decision for each $(X_{t_m}^l, R_{t_m}^{a,l})^{1 \leq l \leq M_T}$ with respect to the approximated costs-to-go in the corresponding states.

To do this we need to evaluate the $|\Lambda(a)| + 1 = \mathcal{O}(n_G)$ different feasible actions that we can take when the operating mode is $a \in \Gamma$. Assuming that the particles have already been sorted into their respective hypercubes this has computational complexity of order $\mathcal{O}(M_T n_G M_{pol}^a)$, where M_{pol^a} is the number of polynomials, \tilde{b}^a , used in the approximation of the conditional expectation.

The overall computational complexity of this step is thus $\mathcal{O}(M_T N_{\Pi} N_{\Gamma} n_G M_{nol}^a)$.

5.2.5 Conditional expectation approximation

At the core of the algorithm is solving the least squares problem giving the coefficients in the approximation of the conditional expectations of the value function. The generic least squares problem can be written

$$\min_{\gamma \in \mathbb{R}^M} \|A\gamma - b\|,$$

where in our problem A is a sparse $M_T \times M^a$ -matrix when approximating the conditional expectation of the value function in operating mode $a \in \Gamma$. The optimal solution to this problem is found by solving the normal equation $A^{\top}A\gamma = A^{\top}b$ [4]. The main computational effort here goes into computing the matrix $A^{\top}A$. Since each row of A only has M^a_{pol} non-zero elements, the computation time for $A^{\top}A$ is of order $\mathcal{O}(M_T M_{pol}^a)$. Furthermore, the matrix A never needs to be stored. After computing $A^{\top}A$, the complexity of solving the normal equation is negligible.

The total computational complexity of conditional expectation approximations is $\mathcal{O}(M_T N_{\Pi} \sum_{a \in \Gamma} M_{nol}^a)$.

5.2.6 Overall computational complexity

The overall computational complexity is thus $\mathcal{O}(N_{\eta}N_{\Pi}^2N_{\Gamma}n_GN_x^{\eta}+N_{\Theta}2^{n_G}N_x^B+M_TN_{\Pi}\Big(\sum_{j=1}^{n_A+d_H}(I_j-1)+n_L+N_{\Gamma}n_GM_{pol}^a\Big).$

6 Numerical example

In this section we consider two numerical examples where the proposed method is applied to solve production planning problems.

The aim of the first example is to show the different concepts of the problem. The size of the underlying system is small enough that a tractable solution can be found by a Markov-chain approximation method. This gives us a benchmark to which the outlined algorithm can be compared.

In the second example we investigate a more realistic situation where the number of loads and the number of operating modes are substantially higher.

6.1 A 7-node system with two controllable generators

In the first example we want to optimize the operation of a system with 7 nodes during an operating period of T = 60 minutes.

6.1.1 Network model

The one-line diagram of the system is plotted in Fig. 1. This system, taken from [12], has three generators

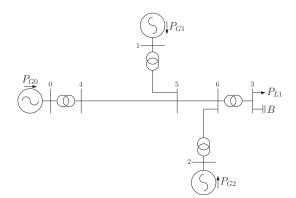


Figure 1: The 7-node system has three generators and one load.

and one load. Node 0 is a slack node where production is balanced and the reactive power is limited in all three generators.

6.1.2 Feasible sets and contingencies

We consider two different contingencies. Due to the lack of redundancy in this small network we let the first contingency, case i = 1, be a doubling of the impedance of the transmission line connecting nodes 5 and 6. The second contingency case, i = 2 is a failure leading to the loss of the capacitor at the load bus. The boundaries of the feasibility domain for these different system configurations are plotted in Fig 2.

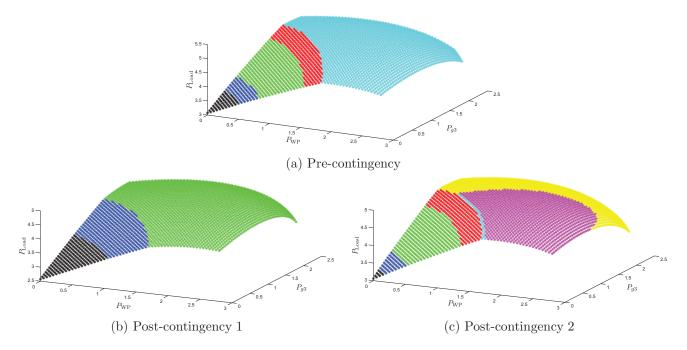


Figure 2: Boundaries of the feasibility set in the different contingency states, *i.e.* ∂G_i , for i = 0, 1, 2. Colors are used to represent different binding constraints in the power flow equations.

From the figures it appears that the feasible domains all meet the requirements of Assumption 2.3. We set the failure weights to¹¹ $q_0 = 1 \text{ min}^{-1}$ and $q_i = 0.01 \text{ min}^{-1}$, for i = 1, 2.

6.1.3 Stochastic model

We assume that the load in Node 3 is given by the sum of the forecasted trajectory $m(t) = 350 + 100\frac{t}{T}$ and the stochastic process $(Z_t: 0 \le t \le T)$ which solves

$$dZ_t = -0.01Z_t dt + 5dW_t,$$

$$Z_0 = 0,$$

where W_t is a standard Wiener process.

6.1.4 Production modes and ramp rates

We assume that the operator can switch between two production levels in Generator 1 and three production levels in Generator 2. The stationary production levels are given in Table 1.

$\theta_{1,1}$	$\theta_{1,2}$	$\theta_{2,1}$	$\theta_{2,2}$	$\theta_{2,3}$
100	150	0	100	200

Table 1: Stationary production levels [MW] in Example 1.

For the ramp function we assume that

$$\theta_{k,(l,m)}(s) = \theta_{k,l} + \mathbb{1}_{[\delta'_{k,(l,m)},\delta_{k,(l,m)})}(s) \frac{s - \delta'_{k,(l,m)}}{\delta_{k,(l,m)} - \delta'_{k,(l,m)}} (\theta_{k,m} - \theta_{k,l}),$$
(6.1)

where the delay times $\delta'_{k,(l,m)}$ and $\delta_{k,(l,m)}$ are given in Table 2.

¹¹The rates are deliberately exaggerated to make sure that contingencies have a noticeable impact on the optimal policies.

	k, (l, m)	1, (1, 2)	1, (2, 1)	2, (1, 2)	2, (2, 1)	2, (2, 3)	2, (3, 2)
ſ	$\delta'_{k,(l,m)}$	5	5	10	5	1	1
	$\delta_{k,(l,m)}$	10	7.5	14	7	5	3

Table 2: Delay times in Example 1.

At the start of the operating period we assume that we are in the stationary mode $\alpha(0) = \begin{bmatrix} 1 & 1 \end{bmatrix}^{\top}$.

6.1.5 Operating costs

The operating cost is the sum of the production cost and the expected cost of disconnecting load. We assume that the cost of disconnecting load is $c = 10 \text{ k} \Xi/\text{MW}$, that the production cost is $20 \Xi/\text{MW}$ h in Generator 1 and $25 \Xi/\text{MW}$ h in Generator 2 and that the switching costs are as in Table 6.

k, (l, m)	1, (1, 2)	1, (2, 1)	2, (1, 2)	2, (2, 1)	2, (2, 3)	2, (3, 2)
$K_{k,(l,m)}\left[\square ight]$	500	250	2000	500	500	200

Table 3: Switching costs in Example 1.

6.1.6 Dimensions

This problem has $2 \cdot 3 = 6$ stationary modes. There are $2 \cdot 4 + 2 \cdot 3 = 14$ modes with one generator in transition and $2 \cdot 4 = 8$ modes with both generators in transition, giving a total of 28 modes.

In the modes where two generators are in transition simultaneously there are $\mathcal{O}(\Delta t^{-2})$ possible values for the transition progression vectors (*i.e.* $|H^{\Pi}(a)| = \mathcal{O}(\Delta t^{-2})$), giving a total computational time that is $\mathcal{O}((N_{\Pi})^3)$. Hence, already this small problem becomes very computationally demanding when classical approximation-methods are applied.

6.1.7 Markov chain approximation

We let $\Delta t = 0.5$ and solve the optimal switching problem using a Markov chain approximation of the demand process. The expected cost of operation is 6696 \cong under the optimal control. The optimal actions in the stationary operation modes are plotted in Fig. 3.

An explanation of the color scheme used in the figures is given in Table 4.

blue	yellow	green	red	black	magenta	cyan
remain	$[1 \ 1]^{\top}$	$[1 \ 2]^{\top}$	$[1 \ 3]^{\top}$	$[2 \ 1]^{\top}$	$[2 \ 2]^{\top}$	$[2 \ 3]^{\top}$

Table 4: Color and corresponding action (switching towards the stationary mode) in Fig 3.

6.1.8 Upper and lower bounds on the value function

When computing an approximation, \hat{V}^{LB} , of the lower bound we realize that with one load there is only one possible choice of η_L ($\eta_L = 1$). We choose the vectors η_G such that each (η_G^j, η_L) is normal to one of the feasibility boundaries (for i = 0, 1, 2) at one of the production set-points. Hence, we get $N_{\eta_G} = 6 \cdot 3$. To approximate X_t^{η} we use a Markov chain with a state-space of $N_x^{\eta} = 1001$ points. The optimal cost-to-go at zero is estimated to 6471 α (which is 225 α below the actual optimal cost-to-go at zero).

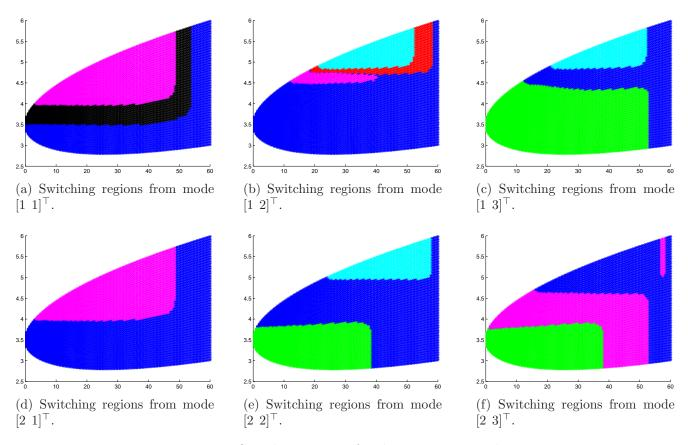


Figure 3: Switching regions for the stationary modes.

To compute an approximation, \hat{V}^{UB} , of the upper bound we approximate X_t^B by a Markov chain with a state-space of $N_x^B = 1001$ points. The upper bound is estimated to be 7672 \square (*i.e.* 976 \square above the actual optimal cost-to-go).

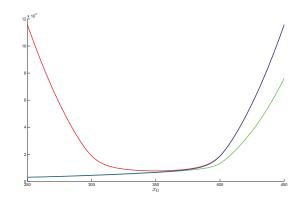


Figure 4: Value function at t = 0 in $\alpha_0 = \begin{bmatrix} 1 & 1 \end{bmatrix}^{\top}$ and the lower and upper bounds.

6.1.9 Regression Monte Carlo solution

We apply the regression Monte Carlo method for two different settings:

- A) With the lower and upper bounds computed in Section 6.1.8
- B) With lower and upper bounds set to 0 and ∞ respectively

We use a set of affine local basis functions with an adaptive state space partition. For the basis functions different partitions where used for different numbers of samples M_T . The basis used was decided based on an ad-hoc testing procedure where the number of hypercubes was increased until the numerical efficiency deteriorated due to over-fitting. Table 11 gives a summary of the basis functions used in the example, with $M_{\max}^a = \max_{a \in \Gamma} M^a$. The results, presented in Table 6, are based on 1000 different solutions by

	A			В			
M_T	Ι	$ ilde{b}^a$	$M^a_{\rm max}$	Ι	\tilde{b}^a	$M^a_{\rm max}$	
1000	$[2 \ 2 \ 2 \ 1 \ 1 \ 1 \ 3]$	$\{1, r^a, x\}$	48	$[1 \ 1 \ 1 \ 1 \ 1 \ 1 \ 3]$	$\{1, r^a, x\}$	12	
5000	$[2 \ 2 \ 3 \ 2 \ 1 \ 1 \ 8]$	$\{1, r^a, x\}$	192	$[2 \ 2 \ 2 \ 1 \ 1 \ 1 \ 5]$	$\{1, r^a, x\}$	80	
10000	$[2 \ 2 \ 3 \ 2 \ 1 \ 1 \ 10]$	$\{1, r^a, x\}$	240	$[2 \ 2 \ 2 \ 1 \ 1 \ 1 \ 10]$	$\{1, r^a, x\}$	160	
25000	$[2 \ 2 \ 3 \ 2 \ 1 \ 1 \ 15]$	$\{1, r^a, x\}$	360	$[2 \ 2 \ 3 \ 2 \ 1 \ 1 \ 10]$	$\{1, r^a, x\}$	240	
50000	$[3 \ 2 \ 4 \ 2 \ 2 \ 1 \ 22]$	$\{1, r^a, x\}$	1056	$[2 \ 2 \ 3 \ 2 \ 1 \ 1 \ 15]$	$\{1, r^a, x\}$	360	

Table 5: Estimated optimal costs in Example 1.

Monte Carlo regression using the mixture of policy approximation and value function approximation given in (5.9). The optimal controls \hat{v}^* were approximated with M_T ranging from 1000 to 50000. For each solution $J(\hat{v}^*)$ (the cost-to-go at time t = 0 when applying the control \hat{v}^*) is computed by implementing \hat{v}^* in a backward-scheme where $(X_t : 0 \le t \le T)$ is approximated by a Markov chain with 1001 states. Table 6 also gives the estimated standard deviation of $J(\hat{v}^*)$.

	A		В		
M_T	$J(0,\hat{v}^*)$	$\hat{\sigma}$	$J(0, \hat{v}^*)$	$\hat{\sigma}$	
1000	6818	15.04	7468	73.15	
5000	6710	3.99	7135	21.86	
10000	6708	3.28	7047	8.71	
25000	6707	2.37	7010	7.47	
50000	6706	1.40	6997	6.74	

Table 6: Estimated optimal costs in Example 1.

6.2 Example on the IEEE 39–node system

We now turn to an example in a system of more realistic size, namely the IEEE 39–bus New England system. All power system computations performed in this part are done using the MATLAB[®]-package MATPOWER [23].

6.2.1 Network model

The IEEE 39-bus system, depicted in Fig. 5, is a model of the New England power system where the generator and load at Node 2, represent the connection to the rest of The Eastern Interconnection. The system is divided into three areas based on geographical location.

6.2.2 Feasible sets and contingencies

We consider 41 different contingencies, 33 line contingencies with one contingency for each line, except the lines connecting the generators at nodes 1-10 to the rest of the systems and the lines connecting buses 36 to 39 and 30 to 39, and 8 generator contingencies with one for each generator except Generator 1 where the primary control is located, and Generator 2.

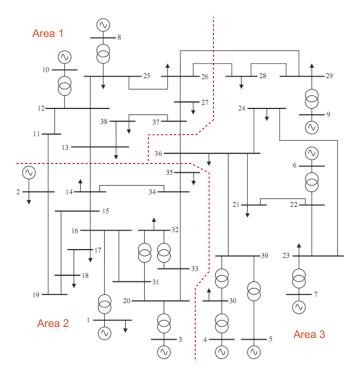


Figure 5: One-line diagram of the IEEE 39-bus system, with a three-area partition.

When a line contingency occurs we assume that the affected line is disconnected and when a contingency on a generator occurs we assume that the generator is taken out of service.

We set the failure weight $q_i = 1e - 4$, for i = 1, ..., 33, *i.e.* for the lines, and $q_i = 5e - 5$, for i = 34, ..., 41, *i.e.* for the generators.

In Fig. 6 the load-space distance from the base-case[18] operating point to the feasibility boundary ∂G_i is plotted for $i = 0, \ldots, n_c$. As we can tell from the figure the generator contingencies are more severe

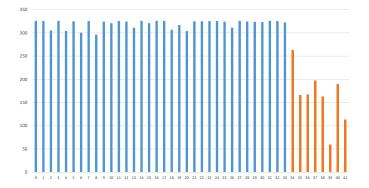


Figure 6: Loadability limit from the base case operating point for the different contingencies.

than the line contingencies.

6.2.3 Stochastic model

We assume that the stochastically varying loads are all major loads¹² except the load at node 2 which is assumed to stay at the default value¹³, which gives us 16 variable loads. We assume that these are also the curtailable loads and, thus, get $n_L = 16$.

¹²We define a major load as a load with a default active power demand of at least 50 MW.

¹³This would correspond to a constant transmission of power to the other subsystems of the Eastern interconnection.

We assume that the active power demand is the sum of the forecasted trajectory $m(t) = p_D^0(1+0.3t/T)$, where p_D^0 is the base-case demand as given in [18]. We set $\gamma = 0.01$ and let σ be such that the standard deviation at time T is $0.1p_D^0$ and loads in the same area have correlation coefficient 0.1, while loads in different areas are uncorrelated.

6.2.4 Production modes and ramp rates

We assume that the operator can switch between two production levels in Generator 2, representing the possibility of trading over the transmission corridor that connects New England to the rest of the system. The generator at Node 10 has a large reserve capacity (base-case production 250MW compared to an installed capacity of 1040 MW) and we assume that this interval contains three levels of locally optimal efficiency which the operator can order switches between. Furthermore, we assume that there are two identical fossil-fuel production units at Node 4 only one of which is operating in base case. The stationary production levels are given in Table 7.

$\theta_{2,1}$	$\theta_{2,2}$	$ heta_{4,1}$	$\theta_{4,2}$	$ heta_{10,1}$	$\theta_{10,2}$	$ heta_{10,3}$
1000	1500	508	1016	250	750	1040

Table 7: Stationary production levels [MW] in Example 2.

For the ramp function we assume, as in the previous example, that (6.1) holds where the delay times for this example are given in Table 8.

k	c, (l,m)	2, (1, 2)	2, (2, 1)	4, (1, 2)	4, (2, 1)	10, (1, 2)	10, (2, 1)	10, (2, 3)	10, (3, 2)
ð	$\delta'_{k,(l,m)}$	5	5	15	3	2	2	2	2
	$\delta_{k,(l,m)}$	10	7.5	20	5	5	4	4	3

Table 8: Delay times in minutes for Example 2.

At the start of the operating period we assume that we are in the stationary mode $\alpha_0 = \begin{bmatrix} 1 & 1 & 1 \end{bmatrix}^+$.

6.2.5 Operating costs

The operating cost is the sum of the production cost and the expected cost of disconnecting load. We assume that the production cost is $40 \, \text{m/MWh}$ in Generator 2, $80 \, \text{m/MWh}$ in Generator 4 and $30 \, \text{m/MWh}$ in Generator 10. The switching costs are given in Table 9.

k, (l, m)	2, (1, 2)	2, (2, 1)	4, (1, 2)	4, (2, 1)	10, (1, 2)	10, (2, 1)	10, (2, 3)	10, (3, 2)
$K_{k,(l,m)}\left[\square\right]$	2000	1000	10000	2000	200	100	300	100

Table 9: Switching costs in Example 2.

The cost of disconnecting load is assumed to be the same in each node. We will compare the result of applying three different load disruption costs $c_j = 1 \text{ k} \Xi/\text{MW}$, $c_j = 10 \text{ k} \Xi/\text{MW}$ and $c_j = 100 \text{ k} \Xi/\text{MW}$, for $j = 1, \ldots, n_L$.

6.2.6 Dimensions

There are 4 operating modes each for generators 2 and 4, and 7 modes for Generator 10, giving a total of $4^2 \cdot 7 = 112$ operating modes. Of these only $2 \cdot 2 \cdot 3 = 12$ are stationary modes.

In the modes where three generators are in transition simultaneously there are $\mathcal{O}(\Delta t^{-3})$ possible values for the transition progression vectors, giving a total computational time that is $\mathcal{O}((N_{\Pi})^4)$. Combined with the 16-dimensional state space of the demand-process we realize that this problem is far out of reach of classical numerical methods.

6.2.7 Upper and lower bounds on the value function

To compute an approximation of the lower bound we compute the normals to ∂G_i for the non-contingent system (i = 0) in the demand vectors closest to the base case for the production levels corresponding to the stationary modes. We thus let p_L^l solve

$$\min_{\substack{p_L \in \mathbb{R}^{n_L}_+}} \quad \|p_L - p_D^0\|$$

subj. to $(\zeta(a^l, 0), p_L) \in \partial G_0$

where a^l is an enumeration of the elements of Θ . We then let $U = \{\eta_L^1, \ldots, \eta_L^{12}\}$, where

$$\eta_L^l = \frac{p_L^l - p_D^0}{\|p_L^l - p_D^0\|}.$$

We choose the vectors $\eta_G^{l,j}$ such that each $(\eta_G^{l,j}, \eta_L^l)$ is normal to ∂G_0 at $(\zeta(a^l, 0), p_D)$ for some $p_D \in \mathbb{R}^{n_L}$. This gives a total of $N_{\eta_G} \cdot |U| = 12 \cdot 12 = 144$ different vectors η that have to be computed for the lower bound. To approximate X_t^{η} we use a Markov chain with a state-space of $N_x^{\eta} = 1001$ points.

To compute an approximation, \hat{V}^{UB} , of the upper bound we compute $d_i(t, p_G)$, for all $(t, p_G) \in \{0, 6, 12, \ldots, T\} \times \bigcup_{a \in \Theta} \zeta(a, 0)$ and use linear interpolation to extend to Π and then (4.24) to extend to D_G . We approximate X_t^B by a Markov chain with a state-space of $N_x^B = 1001$ points.

The results for the different disruption costs are presented in Table 10.

	$c = 1 \mathrm{kz}/\mathrm{MW}$	$c = 10 \mathrm{kz/MW}$	$c = 100 \mathrm{k} \mathrm{Z} / \mathrm{MW}$
Lower bound	6963	18434	22786
Upper bound	22539	44079	94865

Table 10: Lower and upper bounds on the value function.

6.2.8 Approximating the expected cost of energy not served

To represent the expected cost from energy not served, *i.e.* $\sum_{i=0}^{n_c} q_i c^{\top} z_i^*(p_G, p_D)$, we build an ANN based on a training set of 10 000 randomly chosen points in the parameter space where the expected energy not served is given by the solution to the $n_c + 1$ optimal power flow problems corresponding to the different system configurations.

6.2.9 Regression Monte Carlo solution

As in the previous example we will try two different settings:

- A) With the lower and upper bounds computed in Section 6.2.7
- B) With lower and upper bounds set to 0 and ∞ respectively

The operators problem will be solved for the three different disruption costs listed in Section 6.2.5.

When making a state space partition for the 39-bus system, it would not be tractable to base the partition on an interval partition of each dimension. With $n_L = 16$ an interval partition with 3 intervals for each load-space dimension would give $3^{16} \approx 4.3e7$ hypercubes, presumably requiring billions of trajectories for convergence.

M_T	I^D	I^R	\tilde{b}^a	$M^a_{\rm max}$
5000	$[2 \ 2 \ 2]$	$[2 \ 2 \ 2 \ 2 \ 2 \ 2 \ 2]$	$\{1, x^A\}$	256
10000	$[2 \ 2 \ 2]$	$[2 \ 2 \ 2 \ 2 \ 2 \ 2 \ 2]$	$\{1, x^A\}$	256
50000	$[2 \ 2 \ 2]$	$[2 \ 2 \ 2 \ 2 \ 2 \ 2 \ 2]$	$\{1, x\}$	1088
100000	$[2 \ 2 \ 2]$	$[2 \ 2 \ 2 \ 2 \ 2 \ 2 \ 2]$	$\{1, x\}$	1088

Table 11: Estimated optimal costs in Example 2.

Instead we apply a state-space partition based on the areas outlined in Fig. 5. Table 11 gives a summary of the basis functions used in the example, with $M_{\max}^a = \max_{a \in \Gamma} M^a$. In the table $x^A \in \mathbb{R}^{n_A}$ refers to the vector giving the total demand in each of the n_A areas, *i.e.* $x_k^A = \sum_{j \in A_k} x_j$.

To evaluate the approximated strategies a Monte Carlo simulation, using the lower bound as a control variable, is performed with one million cases. The results are given in Table 12.

	$c = 1 \mathrm{k}\mathrm{Z}/\mathrm{MW}$		$c = 10 \mathrm{k}$	$c = 10 \mathrm{k}\mathrm{Z}/\mathrm{MW}$		k lpha / M W
M_T	А	В	А	В	А	В
5000	8023	15979	19193	34286	36279	55564
10000	7893	14731	18967	29784	34997	54018
50000	7555	12519	18970	28592	32525	50088
100000	7472	11836	18958	27253	32312	48939

Table 12: Estimated optimal costs in Example 2.

6.3 Discussion

In both of the above examples we see a significant improvement when using the proposed method compared to crude regression Monte Carlo. The origin of the improvement is probably to a large extent reduction of variance in the estimate. Another possible factor is that it is easier to fit the local polynomials to ΔV^{η} than to V, as V may be highly non-linear.

The higher dimensionality of the second problem is reflected in a slower convergence, requiring a larger number of Monte Carlo samples to obtain an acceptable accuracy.

The proposed method may lead to tractable computations for more realistic systems, however, an alarming fact is that the numerical complexity is linear the cardinality of Γ , which grows exponentially in the number of controllable generators. This seriously threatens the usefulness of the method as many producers will in general be interested in participating in the real-time market (where regulating power is sold). To manage situations with many controllable generators we may have to do some sort of screening of operating modes before attempting to solve the problem with regression Monte Carlo. A possible approach would be to use the upper and lower bounds on the value function to sort out operating modes that cannot be optimal.

In the above examples a tighter upper bound for the value function at t = 0 could be estimated by simulating trajectories and applying the control induced by the lower bound. An interesting line of future research would be to determine if the estimated optimal control can be further improved by using the upper and lower bounds when generating the samples of $(R_{t_m}; t_m \in \Pi)$.

References

[1] R. Aïd, L. Campi, N. Langrené, and H. Pham. A probabilistic numerical method for optimal multiple switching problems in high dimension. *SIAM Journal on Financial Mathematics*, 5(1):191–231, 2014.

- [2] R. Baldick. Applied Optimization: Formulation and Algorithms for Engineering Systems. Cambridge University Press, 2006.
- [3] B. Bouchard and X. Warin. Monte-carlo valuation of american options: Facts and new algorithms to improve existing methods. In R. Carmona, P. Del Moral, P. Hu, and N. Oudjane, editors, *Numerical Methods in Finance*, volume 12 of *Springer Proceedings in Mathematics*, pages 215–255. Springer Berlin Heidelberg, 2012.
- [4] S. Boyd and L. Vandenberghe. Convex Optimization. Cambridge University Press, 2003.
- [5] R. Carmona and M. Ludkovski. Pricing asset scheduling flexibility using optimal switching. Appl. Math. Finance, 15:405–447, 2008.
- [6] T. Van Cutsem and C. Vournas. Voltage Stability of Electric Power Systems. Kluwer Academic Publishers, 1998.
- [7] A. K. Dixit and R. S. Pindyck. *Investment Under Uncertainty*. Princeton University Press, Princeton NJ, 1994.
- [8] B. Djehiche, S. Hamadéne, and A. Popier. A finite horizon optimal multiple switching problem. SIAM J. Control Optim., 47(4):2751–2770, 2009.
- [9] B. El Asri and S. Hamadéne. The finite horizon optimal multi-modes switching problem: The viscosity solution approach. *Appl. Math. Optim.*, 60:213–235, 2009.
- [10] I. A. Hiskens and R. J. Davy. Exploring the power flow solution space boundary. *IEEE Trans. Power Systs.*, 16:389–395, Aug 2001.
- [11] J.C. Cox.and J.E. Ingersoll and S.A. Ross. A theory of the term structure of interest rates. *Econo*metrica, 53:385407, 1985.
- [12] M. E. Karystianos, N. G. Maratos, and C. D. Vournas. Maximizing power-system loadability in the presence of multiple binding complementarity constraints. *IEEE Transactions on circuits and* systems, 54:1775–1787, 2007.
- [13] H. J. Kushner and P. Dupuis. Numerical methods for stochastic control problems in continuous time. Springer, New York, 2nd edition, 2001.
- [14] F. A. Longstaff and E. S. Schwartz. Valuing American options by simulation: A simple least-squares approach. *Review Finan. Stud.*, 14:113–148, 2001.
- [15] Steven H. Low. Convex relaxation of optimal power flow part i: Formulations and equivalence. IEEE Transactions on Control of Network Systems, 1(1):15–27, 2014.
- [16] Steven H. Low. Convex relaxation of optimal power flow part ii: Exactness. IEEE Transactions on Control of Network Systems, 1(1):177–189, 2014.
- [17] B. Øksendal and A. Sulem. Optimal stochastic impulse control with delayed reaction. Appl. Math. Optim., 58:243–255, 2008.
- [18] M. A. Pai. Energy Function Analysis for Power System Stability. Kluwer Academic Publishers, Boston, 1989.
- [19] M. Perninge and L. Söder. Irreversible investments with delayed reaction: An application to generation re-dispatch in power system operation. Math. Meth. Oper. Res., 79:195–224, 2014.

- [20] L. Wehenkel. Automatic learning techniques in power systems. Springen, New York, 1998.
- [21] J. Yong and X. Y. Zhou. Stochastic Controls: Hamiltonian Systems and HJB equations. Springer, New York, 1999.
- [22] B. Zhang and D. Tse. Geometry of injection regions of power networks. *IEEE Trans. Power Syst.*, 28(2), 2013.
- [23] R. D. Zimmerman, C. E. Murillo-Sanchez, and R. J. Thomas. Matpower: Steadystate operations, planning and analysis tools for power systems research and education. *IEEE Trans. Power Syst.*, 26(1):12–19, 2011.