Convexified Modularity Maximization for Degree-corrected Stochastic Block Models

Yudong Chen* Xiaodong Li[†] Jiaming Xu[‡]

January 20, 2016

Abstract

The stochastic block model (SBM) is a popular framework for studying community detection in networks. This model is limited by the assumption that all nodes in the same community are statistically equivalent and have equal expected degrees. The degree-corrected stochastic block model (DCSBM) is a natural extension of SBM that allows for degree heterogeneity within communities. This paper proposes a convexified modularity maximization approach for estimating the hidden communities under DCSBM. Our approach is based on a convex programming relaxation of the classical (generalized) modularity maximization formulation, followed by a novel doublyweighted ℓ_1 -norm k-median procedure. We establish non-asymptotic theoretical guarantees for both approximate clustering and perfect clustering. Our approximate clustering results are insensitive to the minimum degree, and hold even in sparse regime with bounded average degrees. In the special case of SBM, these theoretical results match the best-known performance guarantees of computationally feasible algorithms. Numerically, we provide an efficient implementation of our algorithm, which is applied to both synthetic and real-world networks. Experiment results show that our method enjoys competitive performance compared to the state of the art in the literature.

1 Introduction

Detecting communities/clusters in networks and graphs is an important subroutine in many applications across computer, social and natural sciences and engineering. A standard framework for studying community detection in a statistical setting is the stochastic block

^{*}Y. Chen is with the School of Operations Research and Information Engineering at Cornell University, Ithaca, NY. yudong.chen@cornell.edu.

[†]X. Li is with the Statistics Department at the University of California, Davis, CA. xdgli@ucdavis.edu.

[‡]J. Xu is with Department of Statistics, The Wharton School, University of Pennsylvania, Philadelphia, PA. jiamingx@wharton.upenn.edu.

model (SBM) proposed in Holland et al. [1983]. Also known as the planted partition model in the computer science literature [Condon and Karp, 2001], SBM is a random graph model for generating networks from a set of underlying clusters. The statistical task is to accurately recover the underlying true clusters given a single realization of the random graph.

The versatility and analytic tractability of SBM have made it arguably the most popular model for studying community detections. It however falls short of abstracting a key aspect of real-world networks. In particular, an unrealistic assumption of SBM is that within each community, the degree distributions of each node are the same. In empirical network data sets, however, the degree distributions are often highly inhomogeneous across nodes, sometimes exhibiting a heavy tail behavior with some nodes having very high degrees (so-called hubs). At the same time, sparsely connected nodes with small degrees are also common in real networks. To overcome this shortcoming of the SBM, the degree-corrected stochastic block model (DCSBM) was introduced in the literature to allow for degree heterogeneity within communities, thereby providing a more flexible and accurate model of real-world networks [Dasgupta et al., 2004; Karrer and Newman, 2011].

A number of community detection methods have been proposed based on DCSBM, such as model-based methods and spectral methods. Model-based methods include profile likelihood maximization and modularity maximization [Newman, 2006; Karrer and Newman, 2011]. Although these methods enjoy certain statistical guarantees [Zhao et al., 2012], they often involve optimization over all possible partitions, which is computationally intractable. Recent work in Amini et al. [2013]; Le et al. [2015+] discusses efficient solvers, but the theoretical guarantees are only established under restricted settings such as those with two communities. Spectral methods, which estimate the communities based on the eigenvectors of the graph adjacency matrix and its variants, are computationally fast. Statistical guarantees are derived for spectral methods under certain settings (see, e.g., Dasgupta et al. [2004]; Coja-Oghlan and Lanka [2009]; Chaudhuri et al. [2012]; Qin and Rohe [2013]; Lei and Rinaldo [2015]; Jin [2015]; Gulikers et al. [2015]), but numerical validation on synthetic and real data has not been as thorough. One notable exception is the SCORE method proposed in Jin [2015], which achieved one of the best known clustering performance on the political blogs dataset from Adamic and Glance [2005]. Spectral methods are also known to suffer from inconsistency in sparse graphs [Krzakala et al., 2013] as well as sensitivity to outliers [Cai and Li, 2015]. We discuss other related work in details in Section 5.

In this paper, we seek for a clustering algorithm that is computationally feasible, has strong statistical performance guarantees under DCSBM, and provides competitive empirical performance. Our approach makes use of the robustness and computational power of convex optimization. Under the standard SBM, convex optimization has been proven to be statistically efficient under a broad range of model parameters, including the size and

number of communities as well as the sparsity of the network; see e.g. Chen et al. [2012]; Chen and Xu [2014]; Guédon and Vershynin [2015]; Ames and Vavasis [2014]; Oymak and Hassibi [2011]. Moreover, a significant advantage of convex methods is their robustness against arbitrary outlier nodes, as is established in the theoretical framework in Cai and Li [2015]. There, it is also observed that their convex optimization approach leads to state-of-the-art misclassification rates in the political blogs dataset, in which the node degrees are highly heterogeneous. These observations motivate us to study whether strong theoretical guarantees under DCSBM can be established for convex optimization-based methods.

Building on the work of Chen et al. [2012] and Cai and Li [2015], we introduce in Section 2 a new community detection approach called Convexified Modularity Maximization (CMM). CMM is based on convexification of the elegant modularity maximization formulation, followed by a novel and computationally tractable weighted ℓ_1 -norm k-median clustering procedure. As we show in Section 3 and Section 4, our approach has strong theoretical guarantees, applicable even in the sparse graph regime with bounded average degree, as well as state-of-the-art empirical performance. In both aspects our approach is comparable to or improves upon the best-known results in the literature.

2 Problem setup and algorithms

In this section, we set up the community detection problem under DCSBM, and describe our algorithms based on convexified modularity maximization and weighted k-median clustering.

Throughout this paper, we use lower-case and upper-case bold letters such as \boldsymbol{u} and \boldsymbol{U} to represent vectors and matrices, respectively, with u_i and U_{ij} denoting their elements. We use \boldsymbol{U}_{i*} to denote the i-th row of the matrix \boldsymbol{U} . If all coordinates of a vector \boldsymbol{v} are nonnegative, we write $\boldsymbol{v} \geq \boldsymbol{0}$. The notation $\boldsymbol{v} > \boldsymbol{0}$, as well as $\boldsymbol{U} \geq 0$ and $\boldsymbol{U} > 0$ for matrices, are defined similarly. For a symmetric matrix $\boldsymbol{U} \in \mathbb{R}^{n \times n}$, we write $\boldsymbol{U} > \boldsymbol{0}$ if \boldsymbol{U} is positive definite, and $\boldsymbol{U} \geq \boldsymbol{0}$ if it is positive semidefinite. For any sequences $\{a_n\}$ and $\{b_n\}$, we write $a_n \lesssim b_n$ if there is an absolute constant c > 0 such that $a_n/b_n \leqslant c, \forall n$, and we define $a_n \gtrsim b_n$ similarly.

2.1 The degree-corrected stochastic block model

In DCSBM a graph \mathcal{G} is generated randomly as follows. A total of n nodes, which we identify with the set $[n] := \{1, \ldots, n\}$, are partitioned into r fixed but unknown clusters $C_1^*, C_2^*, \ldots, C_r^*$. Each pair of distinct nodes $i \in C_a^*$ and $j \in C_b^*$ are connected by an (undirected) edge with probability $\theta_i \theta_j B_{ab} \in [0, 1]$, independently of all others. Here the vector $\boldsymbol{\theta} = (\theta_1, \ldots, \theta_n)^{\top} \in \mathbb{R}_+^n$ is referred to as the degree heterogeneity parameters of the nodes,

and the symmetric matrix $\mathbf{B} \in \mathbb{R}_+^{r \times r}$ is called the *connectivity matrix* of the clusters. Without loss of generality, we assume that $\max_{1 \le i \le n} \theta_i = 1$ (one can multiply $\boldsymbol{\theta}$ by a scalar c and divide \mathbf{B} by c^2 without changing the distribution of the graph). Note that if $\theta_i = 1$ for all nodes i, DCSBM reduces to the classical SBM. Given a single realization of the resulting random graph $\mathcal{G} = ([n], E)$, the statistical goal is to estimate the true clusters $\{C_a^*\}_{a=1}^r$.

Before describing our algorithms, let us first introduce some useful notation. Denote by $A \in \{0,1\}^{n \times n}$ the adjacency matrix associated with the graph \mathcal{G} , with $A_{ij} = 1$ if and only if nodes i and j are connected. For each candidate partition of n nodes into r clusters, we associate it with a partition matrix $\mathbf{Y} \in \{0,1\}^{n \times n}$, such that $Y_{ij} = 1$ if and only if nodes i and j are assigned to the same cluster, with the convention that $Y_{ii} = 1, \forall i$. Let $\mathbb{P}_{n,r}$ be the set of all such partition matrices, and \mathbf{Y}^* the true partition matrix associated with the ground-truth clusters $\{C_a^*\}_{a=1}^r$. The notion of partition matrices plays a crucial role in the subsequent discussion.

2.2 Generalized modularity maximization

Our clustering algorithm is based on Newman and Girvan's classical notion of *modularity* (see, e.g., Newman [2006]). Given the graph adjacency matrix \mathbf{A} of n nodes, the modularity of a partition represented by the partition matrix $\mathbf{Y} \in \bigcup_r \mathbb{P}_{n,r}$, is defined as

$$Q(\mathbf{Y}) := \sum_{1 \leqslant i, j \leqslant n} \left(A_{ij} - \frac{d_i d_j}{2L} \right) Y_{ij}, \tag{2.1}$$

where $d_i := \sum_{j=1}^n A_{ij}$ is the degree of node i, and $L = \frac{1}{2} \sum_{i=1}^n d_i$ is the total number of edges in the graph. The modularity maximization approach to community detection is based on finding a partition Y_m that optimizes Q(Y):

$$Y_m \leftarrow \arg \max_{\mathbf{Y} \in [\]_n \mathbb{P}_{n,r}} Q(\mathbf{Y}).$$
 (2.2)

This standard form of modularity maximization is known to suffer from a "resolution limit" and cannot detect small clusters [Fortunato and Barthelemy, 2007]. To address this issue, several authors have proposed to replace the normalization factor $\frac{1}{2L}$ by a tuning parameter λ [Reichardt and Bornholdt, 2006; Lancichinetti and Fortunato, 2011], giving rise to the following generalized formulation of modularity maximization:

$$\mathbf{Y}_m \leftarrow \arg \max_{\mathbf{Y} \in \bigcup_r \mathbb{P}_{n,r}} Q_{\lambda}(\mathbf{Y}) := \sum_{1 \leq i,j \leq n} (A_{ij} - \lambda d_i d_j) Y_{ij}. \tag{2.3}$$

While modularity maximization enjoys several desirable statistical properties under SBM and DCSBM [Zhao et al., 2012; Amini et al., 2013], the associated optimization problems (2.2) and (2.3) are not computationally feasible due to the combinatorial constraint,

which limits the practical applications of these formulations. In practice, modularity maximization is often used as a guidance for designing heuristic algorithms.

Here we take a more principled approach to computational feasibility while maintaining provable statistical guarantees: we develop a tractable convex surrogate for the above combinatorial optimization problems, whose solution is then refined by a novel weighted k-median algorithm.

2.3 Convex relaxation

Introducing the degree vector $\mathbf{d} = (d_1, \dots, d_n)^{\top}$, we can rewrite the generalized modularity maximization problem (2.3) in matrix form as

$$\max_{\mathbf{Y}} \qquad \left\langle \mathbf{Y}, \mathbf{A} - \lambda \mathbf{d} \mathbf{d}^{\top} \right\rangle
\text{subject to} \quad \mathbf{Y} \in \bigcup_{r} \mathbb{P}_{n,r}, \tag{2.4}$$

where $\langle \cdot, \cdot \rangle$ denotes the trace inner product between matrices. The objective function is linear in matrix variable \mathbf{Y} , so it suffices to convexify the combinatorial constraint $\mathbf{Y} \in \bigcup_r \mathbb{P}_{n,r}$.

Recall that each matrix \mathbf{Y} in $\mathbb{P}_{n,r}$ corresponds to a unique partition of n nodes into r clusters. There is another algebraic representation of such a partition via a membership matrix $\mathbf{\Psi} \in \{0,1\}^{n \times r}$, where $\Psi_{ia} = 1$ if and only if node i belongs to the cluster a. These two representations are related by the identity

$$Y = \Psi \Psi^{\top}, \tag{2.5}$$

which implies that $Y \geq 0$. The membership matrix of a partition is only unique up to permutation of the cluster labels 1, 2, ..., r, so each partition matrix Y corresponds to multiple membership matrices Ψ . We use $\mathbb{M}_{n,r}$ to denote the set of all possible membership matrices of r-partitions.

Besides being positive semidefinite, a partition matrix Y also satisfies the linear constraints $0 \le Y_{ij} \le 1$ and $Y_{ii} = 1$ for all $i, j \in [n]$. Using these properties of partition matrices, we obtain the following convexification of the modularity optimization problem (2.4):

$$\begin{split} \widehat{\boldsymbol{Y}} &= \text{arg } \max_{\boldsymbol{Y}} & \left\langle \boldsymbol{Y}, \boldsymbol{A} - \lambda \boldsymbol{d} \boldsymbol{d}^{\top} \right\rangle \\ \text{subject to} & \boldsymbol{Y} \succeq \boldsymbol{0}, \\ & \boldsymbol{0} \leqslant \boldsymbol{Y} \leqslant \boldsymbol{J}, \\ & Y_{ii} = 1, \quad \text{for each } i \in [n]. \end{split} \tag{2.6}$$

Here J is the $n \times n$ matrix with all entries equal to 1. Implementation of the formulation (2.6) requires choosing an appropriate tuning parameter λ . We will discuss the theoretical range

for λ for consistent clustering in Section 3, and empirical choice of λ in Section 4. As our convexification is based on the generalized version (2.3) of modularity maximization, it is capable of detecting small clusters, even when the number of clusters r grows with n, as is shown later.

2.4 Explicit clustering via weighted k-median

Ideally, the optimal solution \hat{Y} to the convex relaxation (2.6) is a valid partition matrix in $\mathbb{P}_{n,r}$ and recovers the true partition Y^* perfectly — our theoretical results in Section 3 characterize when this is the case. In general, the matrix \hat{Y} will not lie in $\mathbb{P}_{n,r}$, but we expect it to be close to Y^* . To extract an explicit clustering from \hat{Y} , we introduce a novel and tractable weighted k-median algorithm.

Recall that by definition, the *i*-th and *j*-th rows of the true partition matrix \mathbf{Y}^* are identical if the corresponding nodes i and j belong to the same community, and otherwise orthogonal to each other. If $\hat{\mathbf{Y}}$ is close to \mathbf{Y}^* , intuitively one can extract a good partition by clustering the row vectors of $\hat{\mathbf{Y}}$ as points in the Euclidean space \mathbb{R}^n . While there exist numerous algorithms (e.g., k-means) for such a task, our analysis identifies a particularly viable choice — a k-median procedure appropriately weighted by the node degrees — that is efficient both theoretically and empirically.

Specifically, our weighted k-median procedure consists of two steps. First, we multiply the columns of \hat{Y} by the corresponding degrees to obtain the matrix $\hat{W} := \hat{Y}D$, where $D := \operatorname{diag}(d) = \operatorname{diag}(d_1, \ldots, d_n)$, which is the diagonal matrix formed by the entries of d. Clustering is performed on the row vectors of \hat{W} instead of \hat{Y} . Note that if we consider the i-th row of \hat{Y} as a vector of n features for node i, then the rows of \hat{W} can be thought of as vectors of weighted features.

In the second step, we implement a weighted k-median clustering on the row vectors of $\widehat{\boldsymbol{W}}$. Denoting by $\widehat{\boldsymbol{w}}_i$ the i-th row of $\widehat{\boldsymbol{W}}$, we search for a partition C_1, \ldots, C_r of [n] and r cluster centers $\boldsymbol{x}_1, \ldots, \boldsymbol{x}_r \in \mathbb{R}^n$ that minimize the sum of the weighted distances in ℓ_1 norm

$$\sum_{1 \leq a \leq r} \sum_{i \in C_a} d_i \|\hat{\boldsymbol{w}}_i - \boldsymbol{x}_a\|_1.$$

Additionally, we require that the center vectors x_1, \ldots, x_r are chosen from the row vectors of \widehat{W} (these centers are sometimes called medoids).

Representing the partition $\{C_a\}_{a=1}^r$ by a membership matrix $\Psi \in \mathbb{M}_{n,r}$ and the centers $\{x_i\}$ as the rows of a matrix $X \in \mathbb{R}^{r \times n}$, we may write the above two-step procedure

compactly as

$$\min_{\boldsymbol{\Psi}, \boldsymbol{X}} \quad \|\boldsymbol{D}(\boldsymbol{\Psi}\boldsymbol{X} - \widehat{\boldsymbol{W}})\|_{1}$$

$$s.t. \quad \boldsymbol{\Psi} \in \mathbb{M}_{n,r}, \qquad (2.7)$$

$$\boldsymbol{X} \in \mathbb{R}^{r \times n}, \ \operatorname{Rows}(\boldsymbol{X}) \subseteq \operatorname{Rows}(\widehat{\boldsymbol{W}}),$$

where $\text{Rows}(\mathbf{Z})$ denotes the collection of row vectors of a matrix \mathbf{Z} , and $\|\mathbf{Z}\|_1$ denotes the sum of the absolute values of all entries of \mathbf{Z} .

We emphasize that the formulation (2.7) differs from standard clustering algorithms (such as k-means) in a number of ways. The objective function is the sum of distances rather than that of squared distances (hence k-median), and the distances are in ℓ_1 instead of ℓ_2 norms. Moreover, our formulation has two levels of weighting: each column of \hat{Y} is weighted to form $\widehat{\boldsymbol{W}}$, and the distance of each row \boldsymbol{w}_i to its cluster center is further weighted by d_i . This doubly-weighted ℓ_1 -norm k-median formulation is crucial in obtaining strong and robust statistical bounds, and is significantly different from previous approaches, such as those in Lei and Rinaldo [2015]; Gulikers et al. [2015] (which only use the second weighting, and the weights are *inversely* proportional to d_i). Our double weighting scheme is motivated by the observation that nodes with larger degrees tend to be clustered more accurately — in particular our analysis of the convex relaxation (2.4) naturally leads to a doubly weighted error bound on its solution \hat{Y} . On the one hand, for each given i, \hat{Y}_{ij} is expected to be closer to Y_{ij}^* if the degree of node j is larger, so we multiply \hat{Y}_{ij} by d_j for every j to get the weighted feature vector. On the other hand, the i-th row of $\mathbf{Y}\mathbf{D}$ is closer to the i-the row of Y^*D if the degree of node i is larger, hence we minimize the distances weighted by d_i .

With the constraint $\operatorname{Rows}(X) \subseteq \operatorname{Rows}(\widehat{W})$, the optimization problem (2.7) is precisely the weighted ℓ_1 -norm k-median (also known as k-medoid) problem considered in Charikar et al. [1999]. Computing the exact optimizer to (2.7), denoted by $(\overline{\Psi}, \overline{X})$, is NP-hard. Nevertheless, Charikar et al. [1999] provides a polynomial-time approximation algorithm, which outputs a solution $(\check{\Psi}, \check{X}) \in \mathbb{M}_{n,r} \times \mathbb{R}^{r \times n}$ feasible to (2.7) and provably satisfying

$$\|\boldsymbol{D}(\widecheck{\boldsymbol{\Psi}}\widecheck{\boldsymbol{X}} - \widehat{\boldsymbol{W}})\|_{1} \leqslant \frac{20}{3} \|\boldsymbol{D}(\overline{\boldsymbol{\Psi}}\,\overline{\boldsymbol{X}} - \widehat{\boldsymbol{W}})\|_{1}. \tag{2.8}$$

As the solution \hat{Y} to the convex relaxation (2.6) and the approximate solution $\check{\Psi}$ to the k-median problem (2.7) can both be computed in polynomial-time, our algorithm is computationally tractable. In the next section, we turn to the statistical aspect and show that the clustering induced by \hat{Y} and $\check{\Psi}$ is close to the true underlying clusters, under some mild and interpretable conditions of DCSBM.

3 Theoretical results

In this section, we provide theoretical results characterizing the statistical properties of our algorithm. We show that under mild conditions of DCSBM, the difference between the convex relaxation solution \hat{Y} and the true partition matrix Y^* , and the difference between the approximate k-median clustering $\check{\Psi}$ and the true clustering Ψ^* , are well bounded. When additional conditions hold, we further show that \hat{Y} perfectly recovers the true clusters. Our results are non-asymptotic in nature, valid for any scaling of n, r, θ and B etc.

3.1 Density gap conditions

In the literature of community detection by convex optimization under standard SBM, it is often assumed that the minimum within-cluster edge density is greater than the maximum cross-cluster edge density, i.e.,

$$\max_{1 \le a < b \le r} B_{ab} < \min_{1 \le a \le r} B_{aa}. \tag{3.1}$$

See for example Chen et al. [2012]; Oymak and Hassibi [2011]; Ames and Vavasis [2014]; Cai and Li [2015]; Guédon and Vershynin [2015]. This requirement (3.1) can be directly extended to the DCSBM setting, leading to the condition

$$\max_{1 \leq a < b \leq r} \max_{i \in C_a^*, j \in C_b^*} B_{ab} \theta_i \theta_j < \min_{1 \leq a \leq r} \min_{i, j \in C_a^*, i \neq j} B_{aa} \theta_i \theta_j.$$
(3.2)

Under DCSBM, however, this condition would often be overly restrictive, particularly when the degree parameters $\{\theta_i\}$ are imbalanced with some of them being very small. In particular, this condition is highly sensitive to the minimum value $\theta_{\min} := \min_{1 \le i \le n} \theta_i$, which is unnecessary since the community memberships of nodes with larger θ_i may still be recoverable.

Here we instead consider a version of the density gap condition that is much milder and more appropriate for DCSBM. For each cluster index $1 \le a \le r$, define the quantities

$$G_a := \sum_{i \in C_a^*} \theta_i \quad \text{and} \quad H_a := \sum_{b=1}^r B_{ab} G_b. \tag{3.3}$$

Simple calculation gives

$$\mathbb{E} d_i = \theta_i H_a - \theta_i^2 B_{aa} \approx \theta_i H_a.$$

Therefore, the quantity H_a controls the average degree of the nodes in the a-th cluster. With this notation, we impose the condition that

$$\max_{1 \leqslant a < b \leqslant r} \frac{B_{ab}}{H_a H_b} < \min_{1 \leqslant a \leqslant r} \frac{B_{aa}}{H_a^2} \tag{3.4}$$

We refer to the condition (3.4) as the degree-corrected density gap condition. This condition can be viewed as the "average" version of (3.2), as it depends on the aggregate quantity H_a associated with each cluster a rather than the θ_i 's of individual nodes in the cluster — in particular, the condition (3.4) is robust against small θ_{\min} . This condition plays a key role throughout our theoretical analysis, for both approximate and exact cluster recovery under DCSBM.

To gain intuition on the new degree-corrected density gap condition (3.4), consider the following sub-class of DCSBM with symmetric/balanced clusters.

Definition 1. We say that a DCSBM obeys a $\mathcal{F}(n, r, p, q, g)$ -model, if $B_{aa} = p$ for all $a = 1, \ldots, r$, $B_{ab} = q$ for all $1 \le a < b \le r$, and $G_1 = G_2 = \cdots = G_r = g$.

In a $\mathcal{F}(n,r,p,q,g)$ -model, the true clusters are balanced in terms of the connectivity matrix \mathbf{B} and the sum of the degree heterogeneity parameters (rather than the cluster size). Under this model, straightforward calculation gives $H_a = ((r-1)q + p)g$ for all $a = 1 \dots r$. The degree-corrected density gap condition (3.4) then reduces to p > q, i.e., the classical density gap condition (3.1).

3.2 Theory of approximate clustering

We now study when the solutions to our convex relaxation (2.6) and weighted k-median algorithms (2.7) approximately recover the underlying true clusters. Under DCSBM, nodes with different θ_i 's have varying degrees, and therefore contribute differently to the overall graph and in turn to the clustering quality. Such heterogeneity needs to be taken into account in order to get tight bounds on clustering errors. The following version of ℓ_1 norm, corrected by the degree heterogeneity parameters, is the natural notion of an error metric:

Definition 2. For each matrix $Z \in \mathbb{R}^{n \times n}$, its weighted element-wise ℓ_1 norm is defined as

$$\|\boldsymbol{Z}\|_{1,\boldsymbol{\theta}} := \sum_{1 \leqslant i,j \leqslant n} |\theta_i Z_{ij} \theta_j|.$$

Also recall our definitions of H_a and G_a in equation (3.3). Furthermore, for each $1 \le a \le r$ and $i \in C_a^*$, define the quantity $f_i := \theta_i H_a$, which corresponds approximately to the expected degree of node i and satisfies $||f||_1 = \sum_{a,b} B_{ab} G_a G_b$.

With the notation above, our first theorem shows that the convex relaxation solution \hat{Y} is close to the true partition matrix Y^* in terms of the weighted ℓ_1 norm.

Theorem 1. Under DCSBM, assume that the degree-corrected density gap condition (3.4) holds. Moreover, suppose that the tuning parameter λ in the convex relaxation (2.6) satisfies

$$\max_{1 \le a < b \le r} \frac{B_{ab} + \delta}{H_a H_b} < \lambda < \min_{1 \le a \le r} \frac{B_{aa} - \delta}{H_a^2}$$
(3.5)

for some number $\delta > 0$. Then with probability at least $0.99 - 2(e/2)^{-2n}$, the solution \hat{Y} to (2.6) satisfies the bound

$$\|\boldsymbol{Y}^* - \hat{\boldsymbol{Y}}\|_{1,\boldsymbol{\theta}} \leqslant \frac{C_0}{\delta} \left(1 + \left(\min_{1 \leqslant a \leqslant r} \frac{B_{aa}}{H_a^2} \right) \|\boldsymbol{f}\|_1 \right) \left(\sqrt{n} \|\boldsymbol{f}\|_1 + n \right), \tag{3.6}$$

where $C_0 > 0$ is an absolute constant.

We prove this claim in Section 7.1. The bound (3.6) holds with probability close to one. Notably, it is insensitive to θ_{\min} as should be expected, because community memberships of nodes with relatively large θ_i are still recoverable. In contrast, the error bounds of several existing methods, such as that of SCORE method in [Jin, 2015, eq. (2.15), (2.16)], depend on θ_{\min} crucially.

Under the $\mathcal{F}(n, r, p, q, g)$ -model, recall that $H_a \equiv (p + (r - 1)q)g$ and density gap condition (3.4) becomes p > q. Moreover, the constraint (3.5) for δ and λ becomes

$$p - q > 2\delta$$
 and $\frac{q + \delta}{(p + (r - 1)q)^2 g^2} < \lambda < \frac{p - \delta}{(p + (r - 1)q)^2 g^2}.$ (3.7)

Note that the first inequality above is the same as the standard density gap condition imposed in, for example, Chen et al. [2012]; Chen and Xu [2014]; Cai and Li [2015]. Furthermore, the vector \mathbf{f} satisfies $\|\mathbf{f}\|_1 = r(p + (r-1)q)g^2 \leq r^2pg^2$. Substituting these expressions into the bound (3.6), we obtain the following corollary for the symmetric DCSBM setting.

Corollary 1. Under the $\mathcal{F}(n,r,p,q,g)$ -model of DCSBM, if the condition (3.7) holds for the density gap and tuning parameter, then with probability at least $0.99 - 2(e/2)^{-2n}$, the solution \hat{Y} to the convex relaxation (2.6) satisfies the bound

$$\|\mathbf{Y}^* - \widehat{\mathbf{Y}}\|_{1,\boldsymbol{\theta}} \lesssim \frac{1}{\delta} \left(1 + \frac{rp}{(p + (r-1)q)} \right) (n + rg\sqrt{np}) \lesssim \frac{1}{\delta} r(n + rg\sqrt{np}). \tag{3.8}$$

Note that if $\frac{p}{q} = c$ for an absolute constant c, then the bound (3.8) takes the simpler form $\|\mathbf{Y}^* - \hat{\mathbf{Y}}\|_{1,\theta} \lesssim \frac{n + rg\sqrt{np}}{\delta}$. If $\theta_i = 1$ for all nodes i, the $\mathcal{F}(n,r,p,q,g)$ -model reduces to the standard SBM with equal community size. If we assume r = O(1) additionally, and note that g = n/r and let $\delta = \frac{p-q}{4}$, then the error bound (3.8) becomes

$$\|\boldsymbol{Y}^* - \widehat{\boldsymbol{Y}}\|_1 \lesssim \frac{n(1+\sqrt{np})}{p-q}.$$

This bound matches the error bounds proved in [Guédon and Vershynin, 2015, Theorem 1.3].

The output $\hat{\mathbf{Y}}$ of the convex relaxation need not be a partition matrix corresponding to a clustering; a consequence is that the theoretical results in Guédon and Vershynin [2015] do not provide an explicit guarantee on clustering errors (except for the special case of r=2).

We give such a bound below, based on the explicit clustering extracted from \hat{Y} using the weighted ℓ_1 -norm k-median algorithm (2.7). Recall that $\check{\Psi}$ is the membership matrix in the approximate k-median solution given in (2.8), and let Ψ^* be the membership matrix corresponding to the true clusters. A membership matrix is unique only up to permutation of its columns (i.e., relabeling the clusters), so counting the misclassified nodes in $\check{\Psi}$ requires an appropriate minimization over such permutations. The following definition is useful to this end. For a matrix M, let $M_{i\bullet}$ denote its i-th row vector.

Definition 3. Let S_r denote the set of all $r \times r$ permutation matrices. The set of misclassified nodes with respect to a permutation matrix $\Pi \in S_r$ is defined as

$$\mathcal{E}(\mathbf{\Pi}) := \big\{ i \in [n] : \big(\widecheck{\mathbf{\Psi}}\mathbf{\Pi}\big)_{i\bullet} \neq \mathbf{\Psi}_{i\bullet}^* \big\}.$$

With this definition, we have the following theorem that quantifies the misclassification rate of approximate k-median solution $\check{\Psi}$.

Theorem 2. Under the $\mathcal{F}(n,r,p,q,g)$ -model, assume that the parameters δ and λ satisfy (3.7). Then with probability at least $0.99 - 2(e/2)^{-2n}$, the approximate k-median solution $\check{\Psi}$ satisfies the bound

$$\min_{\mathbf{\Pi} \in \mathcal{S}_r} \left\{ \sum_{i \in \mathcal{E}(\mathbf{\Pi})} \theta_i \right\} \leqslant C_0 \frac{r}{\delta} \left(\frac{n}{g} + r\sqrt{np} \right)$$
 (3.9)

for some absolute constant C_0 .

We prove this claim in Section 7.2. Extension to the general DCSBM setting is straightforward.

If we let Π_{θ} be a minimizer of the LHS of (3.9) and $\mathcal{E}_{\theta} := \mathcal{E}(\Pi_{\theta})$, then the quantity $\sum_{i \in \mathcal{E}_{\theta}} \theta_i$ is the number of misclassified nodes weighted by their degree heterogeneity parameters $\{\theta_i\}$. Theorem 2 controls this weighted quantity, which is natural as nodes with smaller θ_i are harder to cluster and thus less controlled in (3.9). Notably, the bound given in (3.9) is applicable even in the sparse graph regime with bounded average degrees, i.e., p, q = O(1/n). For example, suppose that p = a/n and q = b/n for two fixed constants a > b, r = O(1) and $g \approx n$; if $(a - b)/\sqrt{a}$ is sufficiently large, then, with the choice $\delta \approx (a - b)/n$, the right hand side of (3.9) can be an arbitrarily small constant times n. In comparison, conventional spectral methods are known to be inconsistent in this sparse regime [Krzakala et al., 2013]. While this difficulty is alleviated under SBM by the use of regularization or non-backtracking matrices (e.g., Le and Vershynin [2015]; Bordenave et al. [2015]), rigorous justification and numerical validation under DCSBM have not been well explored.

It is sometimes desirable to have a direct (unweighted) bound on the number misclassified nodes. Suppose that $\Pi_0 \in \mathcal{S}_r$ is a permutation matrix that minimizes $|\mathcal{E}(\Pi)|$, and let $\mathcal{E}_0 := \mathcal{E}(\mathbf{\Pi}_0)$. A bound on the unweighted misclassification error $|\mathcal{E}_0|$ can be easily derived from the general weighted bound (3.9). For example, combining (3.9) with the AM-HM inequality $\sum_{i \in \mathcal{E}_{\theta}} \theta_i \geqslant \frac{|\mathcal{E}_{\theta}|^2}{\sum_{i \in \mathcal{E}_{\theta}} 1/\theta_i}$, we obtain that

$$|\mathcal{E}_0| \le |\mathcal{E}_{\theta}| \lesssim \sqrt{\frac{1}{\delta g} r(n + rg\sqrt{np}) \sum_{i=1}^n \frac{1}{\theta_i}}.$$
 (3.10)

Another bound on $|\mathcal{E}_0|$, which is applicable even when some θ_i 's are zero, can be derived as follows: we pick any number $\tau > 0$ and use the inequality (3.9) to get

$$|\mathcal{E}_0| \le |\mathcal{E}_\theta| \le \frac{1}{\delta q \tau} r(n + rg\sqrt{np}) + |\{i : \theta_i < \tau\}|, \quad \forall \tau > 0.$$
 (3.11)

This simple bound is already quite useful, for example in standard SBM with $\theta_i \equiv 1$, $p \geqslant \frac{1}{n}$ and r equal-sized clusters. In this case, setting $\tau = 0.9$ in (3.11) yields that the number of misclassified nodes satisfies $|\mathcal{E}_0| \lesssim \frac{r^2 \sqrt{np}}{p-q}$. When r=2, this bound is consistent with those in Guédon and Vershynin [2015], but our result is more general as it applies to more clusters $r \geqslant 3$.

3.3 Theory of perfect clustering

In this section, we show that under an additional condition on the minimum degree heterogeneity parameter $\theta_{\min} = \min_{1 \leq i \leq n} \theta_j$, the solution \hat{Y} to the convex relaxation perfectly recovers the true partition matrix Y^* . In this case the true clusters can be extracted easily from \hat{Y} without using the k-median procedure.

For the purpose of studying perfect clustering, we consider a setting of DCSBM with $B_{aa} = p$ for all a = 1, ..., r, and $B_{ab} = q$ for all $1 \le a < b \le r$. Under this setup, the degree-corrected density gap condition (3.5) becomes

$$\max_{1 \leq a < b \leq r} \frac{q + \delta}{H_a H_b} < \lambda < \min_{1 \leq a \leq r} \frac{p - \delta}{H_a^2}. \tag{3.12}$$

Recalling the definition of G_a in (3.3), we further define $G_{\min} := \min_{1 \le a \le r} G_a$. The following theorem characterizes when perfect clustering is guaranteed.

Theorem 3. Suppose that the degree-corrected density gap condition (3.12) is satisfied for some number $\delta > 0$ and tuning parameter λ , and that

$$\delta > C_0 \left(\frac{\sqrt{qn}}{G_{\min}} + \sqrt{\frac{p \log n}{G_{\min} \theta_{\min}}} \right)$$
 (3.13)

for some sufficiently large absolute constant C_0 . Then with probability at least $1 - 10n^{-1}$, the solution $\hat{\mathbf{Y}}$ to the convex relaxation (2.6) is unique and equals \mathbf{Y}^* .

The condition (3.13) depends on the minimum values G_{\min} and θ_{\min} . Such dependence is necessary for perfect clustering, as clusters and nodes with overly small G_a and θ_i will have too few edges and are not recoverable. In comparison, the approximate recovery results in Theorem 1 are not sensitive to either θ_{\min} or G_{\min} , as should be expected. Valid for the more general DCSBM, Theorem 3 significantly generalizes the existing theory for standard SBM on perfect clustering by SDP in the literature (see, e.g., Chen et al. [2012]; Chen and Xu [2014]; Cai and Li [2015]). Taking $n \to \infty$, Theorem 3 guarantees that the probability of perfect clustering converges to one, thereby implying the convex relaxation approach is strongly consistent in the sense of Zhao et al. [2012].

In the special case of standard SBM with $\theta_i = 1, \forall i \in [n]$, the density gap lower bound (3.13) simplifies to

$$\delta \gtrsim \frac{\sqrt{qn}}{\ell_{\min}} + \sqrt{\frac{p \log n}{\ell_{\min}}},$$

where $\ell_{\min} := \min_{1 \leq a \leq r} \ell_a$ is the minimum community size and $\ell_a := |C_a^*|$ is the size of community a. This density gap lower bound is consistent with best existing results given in Chen et al. [2012]; Chen and Xu [2014]; Cai and Li [2015] — as we discussed earlier, our density condition in (3.7) under the $\mathcal{F}(n,r,p,q,g)$ model (which encompasses SBM with equal-sized clusters) is the same as in these previous papers, with the minor difference that in these papers the term $\frac{\lambda}{d_i d_j}$ in the convex relaxation (2.6) is replaced by a tuning parameter λ' assumed to satisfy the condition $q + \delta < \lambda' < p - \delta$.

4 Numerical results

In this section, we provide numerical results on both synthetic and real datasets, which corroborate our theoretical findings. Our convexified modularity maximization approach is found to empirically outperform state-of-the-art methods in several settings.

The convexified modularity maximization problem (2.6) is a semidefinite program (SDP), and can be solved efficiently by a range of general and specialized algorithms. Here we use the alternating direction method of multipliers (ADMM) suggested in Cai and Li [2015]. To specify the ADMM solver, we need some notations as follows. For any two $n \times n$ matrices X and Y, let $\max\{X,Y\}$ be the matrix whose (i,j)-th entry is given by $\max\{X_{ij},Y_{ij}\}$; the matrix $\min\{X,Y\}$ is similarly defined. For a symmetric matrix X with an eigenvalue decomposition $X = U\Sigma U^{\top}$, let $(X)_+ := U\max\{\Sigma,0\}U^{\top}$, and let $(X)_I$ be the matrix obtained by setting all the diagonal entries of X to 1. Recall that J denotes the $n \times n$ all-one matrix. The ADMM algorithm for solving (2.6) with the dual update step size equal to 1, is given as Algorithm 1.

Our choice of the tuning parameter $\lambda = \langle \boldsymbol{A}, \boldsymbol{J} \rangle^{-1}$ is motivated by the following simple

Algorithm 1 ADMM algorithm for solving the SDP (2.6)

- 1: Input: \boldsymbol{A} and $\lambda = \langle \boldsymbol{A}, \boldsymbol{J} \rangle^{-1}$.
- 2: Initialization: $\boldsymbol{Z}^{(0)} = \boldsymbol{\Lambda}^{(0)} = 0, \, k = 0 \text{ and MaxIter} = 100.$
- 3: while k < MaxIter

1.
$$\boldsymbol{Y}^{(k+1)} = (\boldsymbol{Z}^{(k)} - \boldsymbol{\Lambda}^{(k)} + \boldsymbol{A} - \boldsymbol{\lambda} \boldsymbol{d} \boldsymbol{d}^{\top})_{\perp}$$

2.
$$\boldsymbol{Z}^{(k+1)} = \left(\min\left\{\max\left\{\boldsymbol{Y}^{(k)} + \boldsymbol{\Lambda}^{(k)}, \boldsymbol{0}\right\}, \boldsymbol{J}\right\}\right)_{\boldsymbol{I}}$$

3.
$$\Lambda^{(k+1)} = \Lambda^{(k)} + Y^{(k+1)} - Z^{(k+1)}$$

4.
$$k = k + 1$$

end while

4: Output the final solution $Y^{(k)}$.

observation. By standard concentration inequalities, the number $\langle \boldsymbol{A}, \boldsymbol{J} \rangle$ is close to its expectation $\sum_i \mathbb{E}[d_i] \approx \|\boldsymbol{f}\|_1$. Under the $\mathcal{F}(n,r,p,q,g)$ -model, we have $\|\boldsymbol{f}\|_1 = r(p+(r-1)q)g^2$ and $H_a = ((r-1)q+p)g$ for all $a \in [r]$. In this case and with the above choice of λ , the density gap assumption (3.12) simplifies to $\frac{q+\delta}{(r-1)q+p} < \frac{1}{r} < \frac{p-\delta}{(r-1)q+p}$, which holds with $\delta = (p-q)/r$.

After obtaining the solution \hat{Y} to the convex relaxation, we extract an explicit clustering using the weighted k-median procedure described in (2.7) with k = r, where the number of major clusters r is assumed known. Our complete community detection algorithm, Convexified Modularity Maximization (CMM), is summarized in Algorithm 2. In our experiments, the weighted k-median problem is solved by an iterative greedy procedure that optimizes alternatively over the variables Ψ and X in (2.7), with 100 random initializations.

Algorithm 2 Convexified Modularity Maximization (CMM)

- 1: Input: \mathbf{A} , $\lambda = \langle \mathbf{A}, \mathbf{J} \rangle^{-1}$, and $r \geqslant 2$.
- 2: Solve the convex relaxation (2.6) for \hat{Y} using Algorithm 1.
- 3: Solve the weighted k-median problem (2.7) with $\widehat{\boldsymbol{W}} = \widehat{\boldsymbol{Y}}\boldsymbol{D}$ and k = r, and output the resulting r-partition of [n].

4.1 Synthetic data experiments

We provide experiment results on synthetic data generated from DCSBM. For each node $i \in [n]$, the degree heterogeneity parameter θ_i is sampled independently from a Pareto (α, β) distribution with the density function $f(x|\alpha, \beta) = \frac{\alpha\beta^{\alpha}}{x^{\alpha+1}} \mathbf{1}_{\{x \ge \beta\}}$, where α and β are called

the shape and scale parameters, respectively. We consider different values of the shape parameter, and choose the scale parameter accordingly so that the expectation of each θ_i is fixed at 1. Note that the variability of the θ_i 's decreases with the shape parameter α . Given the degree heterogeneity parameters $\{\theta_i\}$ and two numbers $0 \le q , a graph is generated from DCSBM, with the edge probability between nodes <math>i \in C_a^*$ and $j \in C_b^*$ being $\min(1, \theta_i \theta_j B_{ab})$ and $B_{aa} = p, B_{ab} = q, \forall 1 \le a \ne b \le r$.

We applied our CMM approach in Algorithm 2 to the resulting graph, and recorded the misclassification rate $|\mathcal{E}(\mathbf{\Pi}_0)|/n$ (cf. the discussion after Theorem 2). For comparison, we also applied the SCORE algorithm in Jin [2015] and the OCCAM algorithm in Zhang et al. [2014], which are reported to have state-of-the-art empirical performance on DCSBM in the existing literature. The SCORE algorithm performs k-means on the top-2 to top-r eigenvectors of the adjacency matrix normalized element-wise by the top-1 eigenvector. OC-CAM is a type of regularized spectral k-median algorithm; it can produce non-overlapping clusters and its regularization parameter is given explicitly in Zhang et al. [2014]. For all k-means/medians procedures used in the experiments, we took k = r and used 100 random initializations.

Fig. 1 shows the misclassification rates of CMM (solid lines), SCORE (dash lines) and OCCAM (individual markers) for various settings of n, p, q, cluster size and the shape parameter for θ . We see that the misclassification rate of CMM grows as the degree parameters $\{\theta_i\}$ becomes more heterogeneous (smaller values of the shape parameter), and as the graph becomes sparser, which is consistent with the prediction of Theorem 2. Moreover, our approach has consistently lower misclassification rates than SCORE and OCCAM, with SCORE and OCCAM exhibiting similar performance.

4.2 Political blog network dataset

We next test the empirical performance of CMM (Algorithm 2), SCORE and OCCAM on the US political blog network dataset from Adamic and Glance [2005]. This dataset consists of 19090 hyperlinks (directed edges) between 1490 political blogs collected in the year 2005. The political leaning (liberal versus conservative) of each blog has been labeled manually based on blog directories, incoming and outgoing links and posts around the time of the 2004 presidential election. We treat these labels as the true memberships of r=2 communities. We ignore the edge direction, and focus on the largest connected component with n=1222 nodes and 16,714 edges, represented by the adjacency matrix \bf{A} . This graph has high degree variation: the maximum degree is 351 while the mean degree is around 27. CMM, SCORE and OCCAM misclassify 62, 58 and 65 nodes, respectively, out of 1222 nodes on this dataset. The SCORE method has the best known error rate on the political blogs dataset in the literature [Jin, 2015], and we see that our CMM approach is

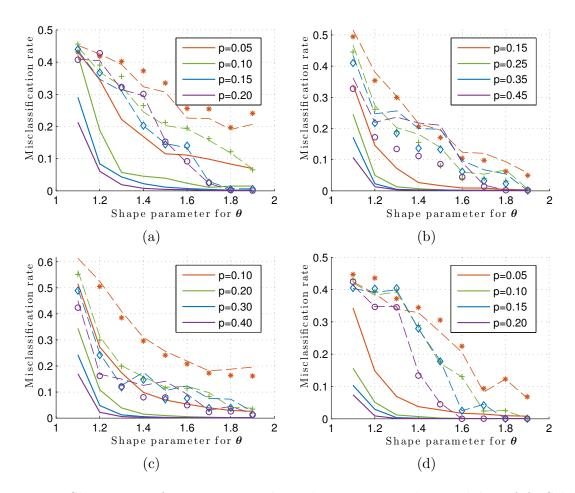


Figure 1: Clustering performance on synthetic datasets versus the variability of θ . Solid lines: our CMM algorithm. Dash lines: the SCORE algorithm. Individual marker: Regularized spectral algorithm. Panel (a): 400 nodes, 2 clusters of size 200. Panel (b): 600 nodes, 3 clusters of size 200. Panel (c): 800 nodes, 4 clusters of size 200. Panel (d): 900 nodes, 2 clusters of size 450. Each point represents the average of 20 independent runs. In all experiments we set q = 0.3p.

comparable to the state of the art. Panel (a) in Fig. 2 shows the adjacency matrix A with rows and columns sorted according to the true community labels. The output of ADMM Algorithm 1 for solving the convex relaxation (2.6) is shown in Fig. 2 (b). The partition matrix corresponding to the output of the weighted k-median step in Algorithm 2 is shown in Fig. 2 (c).




Figure 2: Panel (a): The adjacency matrix of the largest connected component in the political blog network with 1222 nodes. The rows and columns are sorted according to the true community labels. The first 586 rows/columns correspond to the liberal community, and the next 636 is the conservative community. Panel (b): The output matrix \hat{Y} of the convex relaxation (2.6) solved by ADMM (Algorithm 1), with the entries truncated to the interval [0,1]. Panel (c): The partition matrix corresponding to the output of CMM (Algorithm 2), obtained from the weighted k-median algorithm. Matrix entry values are shown in gray scale with black corresponding to 1 and white to 0.

4.3 Facebook dataset

In this section, we consider the Facebook network dataset from Traud et al. [2011, 2012], and compare the empirical performance of our CMM approach with the SCORE and OC-CAM methods. The Facebook network dataset consists of 100 US universities and all the "friendship" links between the users within each university, recorded on one particular day in September 2005. The dataset also contains several node attributes such as the gender, dorm, graduation year and academic major of each user. Here we report results on the friendship networks of two universities: Simmons College and Caltech.

4.3.1 Simmons College network

The Simmons College network contains 1518 nodes and 32988 undirected edges. The subgraph induced by nodes with graduation year between 2006 and 2009 has a largest connected

component with 1137 nodes and 24257 undirected edges, which we shall focus on. It is observed in Traud et al. [2011, 2012] that the community structure of the Simmons College network exhibits a strong correlation with the graduation year — students in the same year are more likely to be friends. Panel (a) of Fig. 3 shows this largest component with nodes colored according to their graduation year.

We applied the CMM (Algorithm 2), SCORE and OCCAM methods to partition the largest component into r=4 clusters. In Panels (b)–(d) of Fig. 3 the clustering results of these three methods are shown as the node colors. In Fig. 4 we also provide the confusion matrices of the clustering results against the graduation years; the (i,j)-th entry of a confusion matrix represents the number of nodes that are from graduation year i+2005 but assigned to cluster j by the algorithm. We see that our CMM approach produced a partition more correlated with the actual graduation years. In fact, if we treat the graduation years as the ground truth cluster labels, then CMM misclassified 12.04% of the nodes, whereas SCORE and OCCAM have higher misclassification rates of 23.57% and 22.43%, respectively. A closer investigation of Fig. 3 and Fig. 4 shows that CMM was better in distinguishing between the nodes of year 2006 and 2007.

4.3.2 Caltech network

In this section, we provide experiment results on the Caltech network. This network has 769 nodes and 16656 undirected edges. We consider the subgraph induced by nodes with known dorm attributes, and focus on its largest connected component, which consists of 590 nodes and 12822 edges. The community structure is highly correlated with which of the 8 dorms a user is from, as observed in Traud et al. [2011, 2012].

We applied CMM, SCORE and OCCAM to partition this largest component into r=8 clusters. With the dorms as the ground truth cluster labels, CMM misclassified 21.02% of the nodes, whereas SCORE and OCCAM had higher misclassification rates of 31.02% and 32.03%, respectively. The confusion matrices of these methods are shown in Fig. 5. We see that dorm 3 was difficult to recover and largely missed by all three methods, but our CMM algorithm better identified the other dorms.

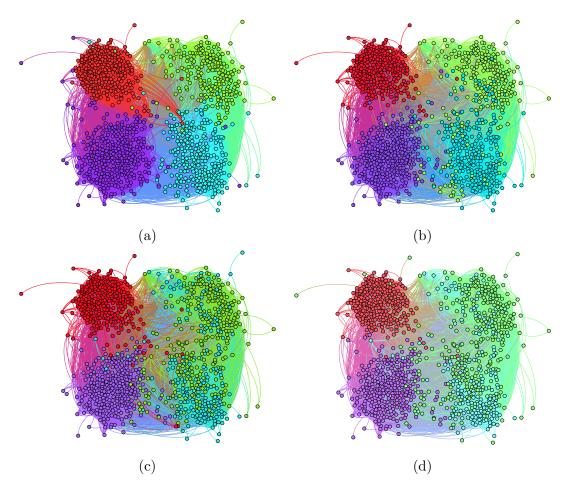


Figure 3: The largest component of the Simmons College network. Panel (a): Each node is colored according to its graduation year, with 2006 in green, 2007 in light blue, 2008 in purple and 2009 in red. Panels (b)–(d): Each node is colored according to the clustering result of (b) CMM, (c) SCORE and (d) OCCAM. (These plots are generated using the Gephi package [Bastian et al., 2009] with the ForceAtlas2 layout algorithm [Jacomy et al., 2014].)

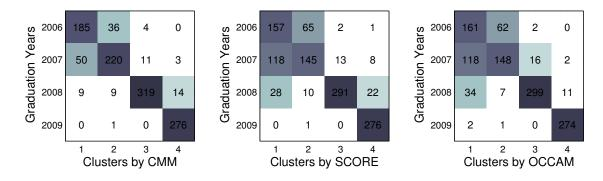


Figure 4: The confusion matrices of CMM, SCORE and OCCAM applied to the largest component of the Simmons College network.




Figure 5: The confusion matrices of CMM, SCORE and OCCAM applied to the largest component of the Caltech network against the dorm assignments of the users.

5 Related work

In this section, we discuss prior results that are related to our work. Existing community detection methods for DCSBM include model-based methods and spectral methods. In model-based methods such as profile likelihood and modularity maximization [Newman, 2006], one fits the model parameters to the observed network based on the likelihood functions or modularity functions determined by the statistical structure of DCSBM. In Karrer and Newman [2011], the maximum likelihood estimator is used to infer the unknown model parameters θ and B. These estimates are then plugged into the log likelihood function, which leads to a quality function for community partitions. An estimate of the community structure is obtained by maximizing this quality function using a greedy heuristic algorithm. No provable theoretical guarantee is known for this greedy algorithm, and one usually needs to run the algorithm with many random initial points to achieve good performance. The

work in Zhao et al. [2012] discusses profile likelihood methods for DCSBM and the closely related modularity maximization approach. Under the assumption that the number of clusters is fixed, strong consistency is proved when the average degree is $\Omega(\log n)$, and weak consistency when it is $\Omega(1)$. However, directly solving the maximization problems is computationally infeasible, as it involves searching over all possible partitions. Numerically, these optimization problems are solved heuristically using Tabu search and spectral decomposition without theoretical guarantees. The algorithm proposed in Amini et al. [2013] involves finding an initial clustering using spectral methods, then iteratively updating the labels via maximizing conditional pseudo likelihood, which is done using the EM algorithm in each step of iteration. After simplifying the iterations into one E-step, they establish guaranteed consistency when there are only two clusters. The work in Le et al. [2015+] proposes to approximate the profile likelihood functions, modularity functions or other criterions using surrogates defined in a 2-dimensional subspace constructed by spectral dimension reduction. Thanks to the convexity of the surrogate functions, the search complexity is polynomial. The method and theory are however only applicable when there are two communities.

Spectral methods for community detection have attracted interest from diverse communities including computer science, applied math, statistics, and machine learning; see e.g. Rohe et al. [2011] and the references therein for results of spectral clustering under SBM. The seminal work of Dasgupta et al. [2004] on DCSBM (proposed under the name of Extended Planted Partition model) considered a spectral method similar to that in Mc-Sherry [2001]. One major drawback is that the knowledge of θ is required in both the theory and algorithm. In the algorithm proposed in Coja-Oghlan and Lanka [2009], the adjacency matrix is first normalized by the node degrees and then thresholded entrywise, after which spectral clustering is applied. Strong consistency is proved for the setting with a fixed number of clusters. In Chaudhuri et al. [2012], a modified spectral clustering method was proposed using a regularized random-walk graph Laplacian, and strong consistency is established under the assumption that the average degree grows at least as $\Omega(\sqrt{n})$. A different spectral clustering approach based on regularized graph Laplacians is considered in Qin and Rohe [2013]. Their theoretical bound on the misclassified rates depends on the eigenvectors of the graph Laplacian, which is a still random object. Spectral clustering based on unmodified adjacency matrices and degree-normalized adjacency matrices are analyzed in Lei and Rinaldo [2015] and Gulikers et al. [2015], which prove rigorous error rate results but did not provide numerical validation on either synthetic or real data.

It is observed in Jin [2015] that spectral clustering based directly the adjacency matrix (or their normalized version) often result in inconsistent clustering in real data, such as the political blogs dataset Adamic and Glance [2005], a popular benchmark for testing community detection approaches. To address this issue, a new spectral clustering algorithm

called SCORE is proposed in Jin [2015]. Specifically, the second to r-th leading eigenvectors are divided by the first leading eigenvector elementwisely, and spectral clustering is applied to the resulting ratio matrix. In their theoretical results, an implicit assumption is that the number of communities r is bounded by a constant, as implied by the condition (2.14) in Jin [2015]. In comparison, our convexified modularity maximization approach works for growing r both theoretically and empirically. As illustrated in Section 4.1, our method exhibited better performance on both the synthetic and real datasets considered there, especially when $r \geqslant 3$.

6 Discussion and future work

In this paper, we studied community detection in networks with possibly highly skewed degree distributions. We introduced a new computationally efficient methodology based on convexification of the modularity maximization formulation and a novel doubly-weighted ℓ_1 norm k-median clustering procedure. Our complete algorithm runs provably in polynomial time and is computationally feasible. Non-asymptotic theoretical performance guarantees were established under DCSBM for both approximate clustering and perfect clustering, which are consistent with the best known rate results in the literature of SBM.

The proposed method also enjoys good empirical performance, as was demonstrated on both synthetic data and real-world networks. On these datasets our method was observed to have performance comparable to, and sometimes better than, the state-of-the-art spectral clustering methods, particularly when there are more than two communities.

Our work involves several algorithmic and analytical novelties. We provide a tractable solution to the classical modularity maximization formulation via convexification, achieving simultaneously strong theoretical guarantees and competitive empirical performance. The theoretical results are based on an aggregate and degree-corrected version of the density gap condition, which is robust to a small number of outlier nodes and thus is an appropriate condition for approximate clustering. In our algorithms and error bounds we made use of techniques from Guédon and Vershynin [2015]; Jin [2015]; Lei and Rinaldo [2015], but departed from these existing works in several important aspects. In particular, we proposed a novel k-median formulation using doubly-weighted ℓ_1 norms, which allows for a tight analysis that produces strong non-asymptotic guarantees on approximate recovery. Furthermore, we developed a non-asymptotic theory on perfect clustering, which is based on a divide-and-conquer primal-dual analysis and makes crucial use of certain weighted ℓ_1 metrics that exploit the structures of DCSBM.

A future direction important in both theory and practice, is to consider networks with overlapping communities, where a node may belong to multiple communities simultaneously. To accommodate such a setting several extensions of SBM have been introduced in the

literature. For example, Zhang et al. [2014] proposed a spectral algorithm based on the Overlapping Continuous Community Assignment Model (OCCAM). As our CMM method is shown to be an attractive alternative to spectral methods for DCSBM, it will be interesting to extend CMM to allow for both overlapping communities and heterogeneous degrees. Another direction of interest is to develop a general theory of optimal misclassification rates for DCSBM along the lines of Gao et al. [2015]; Zhang and Zhou [2015].

7 Proofs

In this section, we prove the theoretical results in Theorem 1–3. Introducing the convenient shorthand $\Theta := \theta \theta^{\top} \in \mathbb{R}^{n \times n}_+$, we can write the weighted ℓ_1 norm of a matrix Z in Definition 2 as

$$\|\boldsymbol{Z}\|_{1,\boldsymbol{\theta}} = \sum_{1 \leq i,j \leq n} |\theta_i Z_{ij} \theta_j| = \|\boldsymbol{\Theta} \circ \boldsymbol{Z}\|_1,$$

where \circ denotes the Hadamard (element-wise) product. Several standard matrix norms will also be used: the spectral norm $\|\boldsymbol{Z}\|$ (the largest singular value of \boldsymbol{Z}); the nuclear norm $\|\boldsymbol{Z}\|_*$ (the sum of the singular values); the ℓ_1 norm $\|\boldsymbol{Z}\|_1 = \sum_{i,j} |Z_{ij}|$; the ℓ_{∞} norm $\|\boldsymbol{Z}\|_{\infty} = \max_{i,j} |Z_{ij}|$; and the $\ell_{\infty} \to \ell_1$ operator norm $\|\boldsymbol{Z}\|_{\infty \to 1} = \sup_{\|\boldsymbol{v}\|_{\infty} \leq 1} \|\boldsymbol{Z}\boldsymbol{v}\|_1$.

For any vector $v \in \mathbb{R}^n$, we denote by $\operatorname{diag}(v)$ the $n \times n$ diagonal matrix whose diagonal entries are correspondingly the entries of v. For any matrix $M \in \mathbb{R}^n$, let $\operatorname{diag}(M)$ denote the $n \times n$ diagonal matrix with diagonal entries given by the corresponding diagonal entries of M. We denote absolute constants by C, C_0, c_1 , etc, whose value may change line by line.

Recall that d and f are the vectors of node degrees and their expectations, respectively, where

$$f_i = \theta_i H_a$$

for each $i \in C_a^*$, a = 1, ..., r. A key step in our proofs is to appropriately control the deviation of the degrees from their expectation. This is done in the following lemma.

Lemma 1. Under DCSBM, with probability at least 0.99, we have

$$\max \left(\|\boldsymbol{f}\boldsymbol{f}^{\top} - \boldsymbol{d}\boldsymbol{d}^{\top}\|_{\infty \to 1}, \|\boldsymbol{f}\boldsymbol{f}^{\top} - \boldsymbol{d}\boldsymbol{d}^{\top}\|_{1} \right) \leqslant C\left(n + \sqrt{n\|\boldsymbol{f}\|_{1}}\right) \|\boldsymbol{f}\|_{1}$$

for some absolute constant C > 0.

Proof. Since

$$ff^{\top} - dd^{\top} = f(f - d)^{\top} + (f - d)d^{\top},$$

we have

$$\| f f^{\top} - d d^{\top} \|_{\infty \to 1} \le \| f (f - d)^{\top} \|_{\infty \to 1} + \| (f - d) d^{\top} \|_{\infty \to 1}$$

$$= \| f \|_{1} \| f - d \|_{1} + \| f - d \|_{1} \| d \|_{1}$$

$$= \| f - d \|_{1} (\| f \|_{1} + \| d \|_{1}),$$

and

$$egin{aligned} \|m{f}m{f}^{ op} - m{d}m{d}^{ op}\|_1 &\leqslant \|m{f}(m{f} - m{d})^{ op}\|_1 + \|(m{f} - m{d})m{d}^{ op}\|_1 \ &= \|m{f}\|_1 \|m{f} - m{d}\|_1 + \|m{f} - m{d}\|_1 \|m{d}\|_1 \ &= \|m{f} - m{d}\|_1 (\|m{f}\|_1 + \|m{d}\|_1). \end{aligned}$$

We bound $\|\mathbf{f} - \mathbf{d}\|_1$ and $\|\mathbf{f}\|_1$ separately. For each $i \in C_a^*$, there holds $\mathbb{E} d_i = f_i - \theta_i^2 B_{aa}$ and

$$\operatorname{Var}(d_i) = \sum_{j=1}^n \operatorname{Var}(A_{ij}) \leqslant \sum_{j=1}^n \mathbb{E}(A_{ij}) = \mathbb{E}(d_i) = f_i - \theta_i^2 B_{aa} \leqslant f_i.$$

Therefore, we have

$$\mathbb{E}\left|f_{i}-\theta_{i}^{2}B_{aa}-d_{i}\right| \leqslant \sqrt{\mathbb{E}\left|f_{i}-\theta_{i}^{2}B_{aa}-d_{i}\right|^{2}} = \sqrt{\operatorname{Var}(d_{i})} \leqslant \sqrt{f_{i}},$$

which implies that $\mathbb{E}|f_i - d_i| \leq 1 + \sqrt{f_i}$ and

$$\mathbb{E} \sum_{i=1}^{n} |f_i - d_i| \leq n + \sum_{i=1}^{n} \sqrt{f_i} \leq n + \sqrt{n \|f\|_1}.$$

By Markov's inequality, with probability 0.995, there holds

$$\|\boldsymbol{f} - \boldsymbol{d}\|_1 \leqslant C(n + \sqrt{n\|\boldsymbol{f}\|_1})$$

for an absolute constant C. To bound $\|d\|_1$, we observe that since $\mathbb{E} d_i \leq f_i$ and $d_i \geq 0$, there holds $\mathbb{E} \|d\|_1 \leq \|f\|_1$. By Markov's inequality, with probability at least 0.995, there holds $\|d\|_1 \leq C\|f\|_1$ for some absolute constant. Combining these bounds on $\|f - d\|_1$ and $\|d\|_1$ proves Lemma 1.

7.1 Proof of Theorem 1

Recall that the vector $\mathbf{f} \in \mathbb{R}^n$ is defined by letting $f_i = \theta_i H_a$ for $i \in C_a^*$, where H_a is defined in (3.3). It follows from the optimality of $\hat{\mathbf{Y}}$ that

$$0 \leqslant \langle \hat{\boldsymbol{Y}} - \boldsymbol{Y}^*, \boldsymbol{A} - \lambda \boldsymbol{d} \boldsymbol{d}^\top \rangle$$

$$= \underbrace{\langle \hat{\boldsymbol{Y}} - \boldsymbol{Y}^*, \mathbb{E} \boldsymbol{A} - \lambda \boldsymbol{f} \boldsymbol{f}^\top \rangle}_{S_1} + \underbrace{\lambda \langle \hat{\boldsymbol{Y}} - \boldsymbol{Y}^*, \boldsymbol{f} \boldsymbol{f}^\top - \boldsymbol{d} \boldsymbol{d}^\top \rangle}_{S_2} + \underbrace{\langle \hat{\boldsymbol{Y}} - \boldsymbol{Y}^*, \boldsymbol{A} - \mathbb{E} \boldsymbol{A} \rangle}_{S_3}.$$

We control the terms S_1 , S_2 and S_3 separately below.

Upper bound for S_1 For each pair $i, j \in C_a^*$ and $i \neq j$, we have $\hat{Y}_{ij} - Y_{ij}^* \leq 0$, $\mathbb{E}(A_{ij}) = \theta_i \theta_j B_{aa}$, and $f_i f_j = \theta_i \theta_j H_a H_b$. Hence the condition (3.5) implies that $\mathbb{E}(A_{ij}) - \lambda f_i f_j \geq \delta \theta_i \theta_j$, whence

$$(\widehat{Y}_{ij} - Y_{ij}^*)(\mathbb{E}(A_{ij}) - \lambda f_i f_j) \leqslant -\delta \theta_i \theta_j |\widehat{Y}_{ij} - Y_{ij}^*|.$$

Similarly, for each pair $i \in C_a^*$ and $j \in C_b^*$ with $1 \le a < b \le r$, we have

$$(\hat{Y}_{ij} - Y_{ij}^*)(\mathbb{E}(A_{ij}) - \lambda f_i f_j) \leq -\delta \theta_i \theta_j |\hat{Y}_{ij} - Y_{ij}^*|.$$

Combining the last two inequalities, we obtain the bound

$$S_1 := \langle \hat{\boldsymbol{Y}} - \boldsymbol{Y}^*, \mathbb{E} \boldsymbol{A} - \lambda \boldsymbol{f} \boldsymbol{f}^\top \rangle \leqslant -\delta \| \boldsymbol{Y}^* - \hat{\boldsymbol{Y}} \|_{1, \boldsymbol{\theta}}.$$

Upper bound for S_2 By Grothendieck's inequality [Grothendieck, 1953; Lindenstrauss and Pełczyński, 1968] we have

$$\langle \hat{\boldsymbol{Y}} - \boldsymbol{Y}^*, \boldsymbol{f} \boldsymbol{f}^{\top} - \boldsymbol{d} \boldsymbol{d}^{\top} \rangle \leqslant 2 \sup_{\boldsymbol{Y} \geq 0, \operatorname{diag}(\boldsymbol{Y}) = \boldsymbol{I}} \left| \langle \boldsymbol{Y}, \boldsymbol{f} \boldsymbol{f}^{\top} - \boldsymbol{d} \boldsymbol{d}^{\top} \rangle \right|$$

 $\leqslant 2K_G \|\boldsymbol{f} \boldsymbol{f}^{\top} - \boldsymbol{d} \boldsymbol{d}^{\top}\|_{\infty \to 1},$

where K_G is Grothendieck's constant known to satisfy $K_G \leq 1.783$. Since $\lambda \leq \min_{1 \leq a \leq r} \frac{B_{aa}}{H_a^2}$, applying Lemma 1 on $\|\mathbf{f}\mathbf{f}^{\top} - \mathbf{d}\mathbf{d}^{\top}\|_{\infty \to 1}$ ensures that with probability at least 0.99,

$$S_2 \leqslant C \left(\min_{1 \leqslant a \leqslant r} \frac{B_{aa}}{H_a^2} \right) \| \boldsymbol{f} \|_1 \left(\sqrt{n} \| \boldsymbol{f} \|_1 + n \right)$$

for some absolute constant C.

Upper bound for S_3 Observe that

$$\langle \hat{\boldsymbol{Y}} - \boldsymbol{Y}^*, \boldsymbol{A} - \mathbb{E} \boldsymbol{A} \rangle \leqslant 2 \sup_{\boldsymbol{Y} > 0. \operatorname{diag} \boldsymbol{Y} = \boldsymbol{I}} |\langle \boldsymbol{Y}, \boldsymbol{A} - \mathbb{E} \boldsymbol{A} \rangle|.$$

It follows from Grothendieck's inequality that

$$\sup_{\boldsymbol{Y} \geq 0, \operatorname{diag}(\boldsymbol{Y}) = \boldsymbol{I}} \left| \langle \boldsymbol{Y}, \boldsymbol{A} - \mathbb{E} \boldsymbol{A} \rangle \right| \leqslant K_G \|\boldsymbol{A} - \mathbb{E} \boldsymbol{A}\|_{\infty \to 1}.$$

The norm on the last RHS can be expressed as

$$\|\boldsymbol{A} - \mathbb{E}\,\boldsymbol{A}\|_{\infty \to 1} = \sup_{\boldsymbol{x}: \|\boldsymbol{x}\|_{\infty} \leqslant 1} \|(\boldsymbol{A} - \mathbb{E}\,\boldsymbol{A})\boldsymbol{x}\|_{1} = \sup_{\boldsymbol{x}, \boldsymbol{y} \in \{\pm 1\}^{n}} |\boldsymbol{x}^{\top}(\boldsymbol{A} - \mathbb{E}\,\boldsymbol{A})\boldsymbol{y}|.$$

For each fixed pair of sign vectors $x, y \in \{\pm 1\}^n$, Bernstein's inequality ensures that for each t > 0, with probability at most $2e^{-t}$ there holds the inequality

$$|\boldsymbol{x}^{\top}(\boldsymbol{A} - \mathbb{E}\,\boldsymbol{A})\boldsymbol{y}| \geqslant \sqrt{8t\sigma^2} + \frac{4}{3}t,$$

where $\sigma^2 := \sum_{i < j} \operatorname{var} A_{ij} \leq \frac{1}{2} \sum_{a,b=1}^r B_{ab} G_a G_b = \frac{1}{2} \| \boldsymbol{f} \|_1$. Setting t = 2n and applying the union bound over all sign vectors, we obtain that with probability at most $2(e/2)^{-2n}$,

$$\|\boldsymbol{A} - \mathbb{E}\,\boldsymbol{A}\|_{\infty \to 1} \geqslant \sqrt{8n\|\boldsymbol{f}\|_1} + \frac{8}{3}n.$$

It follows that with probability at least $1 - 2(e/2)^{-2n}$,

$$S_3 \leqslant 2K_G \sqrt{8n\|\boldsymbol{f}\|_1} + \frac{16K_G}{3}n.$$

Putting together the bounds for S_1 , S_2 and S_3 , we conclude that with probability at least $0.99 - 2(e/2)^{-2n}$, the bound (3.6) holds.

7.2 Proof of Theorem 2

Recall that $(\overline{\Psi}, \overline{X})$ is the exact optimal solution to the weighted k-median problem (2.7), $(\widecheck{\Psi}, \widecheck{X})$ is the approximate solution, and $\widehat{W} := \widehat{Y}D$ is the column-weighted version of the solution \widehat{Y} to the convex program (2.6). The last constraint in (2.7) ensures that the row vectors of \overline{X} and \widecheck{X} are subsets of the row vectors of \widehat{W} . If we define the matrices $\overline{W} := \overline{\Psi} \, \overline{X}$ and $\widecheck{W} := \widecheck{\Psi} \, \widecheck{X}$, then the row vectors of \overline{W} and \widecheck{W} are also subsets of the row vectors of \widehat{W} . For any matrix M, we let $M_{i\bullet}$ denote the i-th row vector of M, and $M_{\bullet j}$ the j-th column vector of M. At a high level, we prove Theorem 2 by translating the upper bound on the weighted error $\|\widehat{Y} - Y^*\|_{1,\theta}$, given in (3.8) in Corollary 1, to an upper bound on the weighted misclassification rate defined in Definition 3. This is done in three steps.

Step 1 As shown in Section 2.4, the true partition matrix admits the decomposition $Y^* = \Psi^*(\Psi^*)^\top$, where $\Psi^* \in \mathbb{M}_{n,r}$ is the true membership matrix. Letting $W^* := Y^*D \in \mathbb{R}^{n \times n}$ and $X^* := (\Psi^*)^\top D \in \mathbb{R}^{r \times n}$, we have the expression $W = \Psi^* X^*$. We now define a matrix $\widetilde{X} \in \mathbb{R}^{r \times n}$ by setting its k-th row to

$$\widetilde{\boldsymbol{X}}_{k\bullet} := \arg\min_{\boldsymbol{x} \in \{\widehat{W}_{i\bullet}: i \in C_k^*\}} \|\boldsymbol{x} - \boldsymbol{X}_{k\bullet}^*\|_1, \text{ for each } k = 1, \dots, r.$$

Note that $\widetilde{\boldsymbol{X}}$ also satisfies $\operatorname{Rows}(\widetilde{\boldsymbol{X}}) \subseteq \operatorname{Rows}(\widehat{\boldsymbol{W}})$. Set $\widetilde{\boldsymbol{W}} := \boldsymbol{\Psi}^* \widetilde{\boldsymbol{X}} \in \mathbb{R}^{n \times n}$. By definition we have the inequality

$$\|D(\widehat{W} - W^*)\|_1 = \sum_{k=1}^r \sum_{i \in C_k^*} d_i \|\widehat{W}_{i\bullet} - X_{k\bullet}^*\|_1$$

$$\geqslant \sum_{k=1}^r \sum_{i \in C_k^*} d_i \|\widehat{X}_{k\bullet} - X_{k\bullet}^*\|_1 = \|D(\widetilde{W} - W^*)\|_1,$$

which implies that $\|D(\widetilde{W} - \widehat{W})\|_1 \leq \|D(\widehat{W} - W^*)\|_1 + \|D(\widetilde{W} - W^*)\|_1 \leq 2\|D(\widehat{W} - W^*)\|_1$. Since (Ψ^*, \widetilde{X}) is feasible to the optimization (2.7), we have

$$\|D(\overline{W} - \widehat{W})\|_1 \leq \|D(\widetilde{W} - \widehat{W})\|_1 \leq 2\|D(\widehat{W} - W^*)\|_1$$

whence

$$\|\boldsymbol{D}(\widecheck{\boldsymbol{W}}-\widehat{\boldsymbol{W}})\|_1 \leqslant \frac{20}{3}\|\boldsymbol{D}(\overline{\boldsymbol{W}}-\widehat{\boldsymbol{W}})\|_1 \leqslant \frac{40}{3}\|\boldsymbol{D}(\widehat{\boldsymbol{W}}-\boldsymbol{W}^*)\|_1.$$

Putting together, we obtain that

$$\|D(\widetilde{W} - W^*)\|_1 \le \|D(\widehat{W} - W^*)\|_1 + \|D(\widetilde{W} - \widehat{W})\|_1 \le \frac{43}{3} \|D(\widehat{W} - W^*)\|_1.$$
 (7.1)

Define a matrix $\check{\boldsymbol{Y}} \in \mathbb{R}^{n \times n}$ by

$$\widecheck{Y}_{ij} = \begin{cases}
\widecheck{W}_{ij}/d_j, & \text{if } d_j > 0, \\
0, & \text{if } d_j = 0.
\end{cases}$$
(7.2)

For each $j \in [n]$, if $d_j > 0$, then it follows from the above definition that $\widetilde{W}_{ij} = \widecheck{Y}_{ij}d_j$. Suppose $d_j = 0$; because $\operatorname{Rows}(\widecheck{\boldsymbol{W}}) \subseteq \operatorname{Rows}(\widehat{\boldsymbol{W}})$ and $\widehat{\boldsymbol{W}} = \widehat{\boldsymbol{Y}}\boldsymbol{D}$, for each $i \in [n]$, there exists an index $i' \in [n]$ such that

$$\widetilde{W}_{ij} = \widehat{W}_{i'j} = \widehat{Y}_{i'j}d_j = 0 = \widecheck{Y}_{ij}d_j.$$

Putting together, we conclude that $\widetilde{W} = \widecheck{Y}D$. In view of the bound (7.1) and the definitions $\widehat{W} := \widehat{Y}D$ and $W^* := Y^*D$, we get that

$$\|\check{Y} - Y^*\|_{1,d} = \|D(\check{Y} - Y^*)D\|_{1}$$

$$= \|D(\check{W} - W^*)\|_{1}$$

$$\leq \frac{43}{3}\|D(\widehat{W} - W^*)\|_{1}$$

$$= \frac{43}{3}\|D(\widehat{Y} - Y^*)D\|_{1} = \frac{43}{3}\|\widehat{Y} - Y^*\|_{1,d},$$
(7.3)

where the weighted ℓ_1 norm $\|\cdot\|_{1,d}$ is defined analogously to $\|\cdot\|_{1,\theta}$ in Definition 2.

Step 2 The bound in (7.3) is weighted by the empirical degrees d. Our next step is to convert this bound into one that is weighted by the population quantity f. Recall that $\text{Rows}(\widetilde{W}) \subseteq \text{Rows}(\widehat{W})$ and $\widehat{W} = \widehat{Y}D$. If $d_j > 0$, then for any $i \in [n]$, there exists an i' such that

$$\widecheck{Y}_{ij} = \widecheck{W}_{ij}/d_j = \widehat{W}_{i'j}/d_j = \widehat{Y}_{i'j}.$$

Since \hat{Y} is feasible to the convex relaxation (2.6), we have $0 \leqslant \hat{Y} \leqslant J$. It follows that $0 \leqslant \check{Y} \leqslant J$ and hence $\|\check{Y} - Y^*\|_{\infty} \leqslant 1$. Setting $M := \|ff^T - dd^T\|_1$, we observe that any matrix Z satisfies the bound

$$|\|Z\|_{1,f} - \|Z\|_{1,d}| \le \|Z \circ (ff^T - dd^T)\|_1 \le M\|Z\|_{\infty}.$$

where $\|Z\|_{1,f}$ and $\|Z\|_{1,d}$ are defined in the same fashion as $\|Z\|_{1,\theta}$ given in Definition 2. Therefore, the bound (7.3) implies that

$$\|\check{\boldsymbol{Y}} - \boldsymbol{Y}^*\|_{1,\boldsymbol{\theta}} = \frac{1}{h^2} \|\check{\boldsymbol{Y}} - \boldsymbol{Y}^*\|_{1,\boldsymbol{f}} \leqslant \frac{1}{h^2} \left(\|\check{\boldsymbol{Y}} - \boldsymbol{Y}^*\|_{1,\boldsymbol{d}} + M \right)$$

$$\lesssim \frac{1}{h^2} \left(\|\widehat{\boldsymbol{Y}} - \boldsymbol{Y}^*\|_{1,\boldsymbol{d}} + M \right) \leqslant \frac{1}{h^2} \left(\|\widehat{\boldsymbol{Y}} - \boldsymbol{Y}^*\|_{1,\boldsymbol{f}} + 2M \right)$$

$$\lesssim \|\widehat{\boldsymbol{Y}} - \boldsymbol{Y}^*\|_{1,\boldsymbol{\theta}} + \frac{M}{h^2}.$$

$$(7.4)$$

To bound the second term above, we apply Lemma 1 to get that with probability at least 0.99,

$$M \leq C \|f\|_1 (\sqrt{n \|f\|_1} + n).$$

Also note that under the $\mathcal{F}(n, r, p, q, g)$ -model,

$$H_1 = \cdots = H_r = h := (p + (r-1)q)q$$

which implies that $f_i = \theta_i h, \forall i \in [n]$ and

$$\|\mathbf{f}\|_1 = r(p + (r-1)q)g^2.$$

Combining the last three equations gives the following bound on the second term of (7.4):

$$\frac{M}{h^2} \lesssim \frac{r(\sqrt{n\|\boldsymbol{f}\|_1} + n)}{p + (r - 1)q} \leqslant \frac{r(rg\sqrt{np} + n)}{\delta}.$$
 (7.5)

We can control the first term in (7.4) using the bound (3.8) in Corollary 1. Putting together, straightforward calculation yields the inequality

$$\|\check{\boldsymbol{Y}} - \boldsymbol{Y}^*\|_{1,\boldsymbol{\theta}} \lesssim \frac{1}{\delta} r(n + rg\sqrt{np}).$$
 (7.6)

Step 3 Recall that $diag(\theta)$ is the $n \times n$ diagonal matrix whose diagonal entries are correspondingly the entries of θ . For each $a = 1, \ldots, r$, define the set of node indices

$$S_a := \left\{ i \in C_a^* : \| (\check{\boldsymbol{Y}}_{i\bullet} - \boldsymbol{Y}_{i\bullet}^*) \operatorname{diag}(\boldsymbol{\theta}) \|_1 \geqslant g \right\},\,$$

and let $S := \bigcup_{a=1}^r S_a$. It follows from (7.6) that

$$\sum_{i \in S} \theta_{i} \leqslant \sum_{i=1}^{n} \frac{\theta_{i}}{g} \| (\check{\mathbf{Y}}_{i\bullet} - \mathbf{Y}_{i\bullet}^{*}) \operatorname{diag}(\boldsymbol{\theta}) \|_{1}$$

$$= \frac{1}{g} \| \check{\mathbf{Y}} - \mathbf{Y}^{*} \|_{1,\boldsymbol{\theta}} \lesssim \frac{1}{\delta g} r(n + rg\sqrt{np}).$$
(7.7)

Consider the set $T_a := C_a^* \backslash S_a$ for each a = 1, ..., r. There are three cases for each T_a . In the first case, $T_a = \emptyset$, and we denote by R_1 the collection of all such indices a. In the

second case, $T_a \neq \emptyset$ and $\check{\Psi}_{i\bullet} = \check{\Psi}_{j\bullet}$ for all $i, j \in T_a$. We say that these T_a 's are pure, and denote by R_2 the collection of all such indices a. Finally, we set $R_3 := \{1, \ldots, r\} \setminus (R_1 \cup R_2)$; for each $a \in R_3$, we say that T_a is impure since there exist $i, j \in T_a$ such that $\check{\Psi}_{i\bullet} \neq \check{\Psi}_{j\bullet}$.

For each $a \in R_1$, we have $S_a = C_a^*$, which implies that

$$\sum_{i \in S} \theta_i \geqslant \sum_{i \in \bigcup_{a \in R_1} C_a^*} \theta_i = |R_1|g. \tag{7.8}$$

For each pair $a, b \in R_2 \cup R_3$ with $a \neq b$, by definition we know that $T_a \neq \emptyset$ and $T_b \neq \emptyset$. Then for each pair $i \in T_a \subseteq C_a^*$, $j \in T_b \subseteq C_b^*$, we have

$$\begin{split} &\|\check{\boldsymbol{Y}}_{i\bullet}\operatorname{diag}(\boldsymbol{\theta}) - \check{\boldsymbol{Y}}_{j\bullet}\operatorname{diag}(\boldsymbol{\theta})\|_{1} \\ &\geqslant \|(\boldsymbol{Y}_{i\bullet}^{*} - \boldsymbol{Y}_{j\bullet}^{*})\operatorname{diag}(\boldsymbol{\theta})\|_{1} - \|(\boldsymbol{Y}_{i\bullet}^{*} - \check{\boldsymbol{Y}}_{i\bullet})\operatorname{diag}(\boldsymbol{\theta})\|_{1} - \|(\boldsymbol{Y}_{j\bullet}^{*} - \check{\boldsymbol{Y}}_{j\bullet})\operatorname{diag}(\boldsymbol{\theta})\|_{1} \\ &> 2g - g - g = 0, \end{split}$$

whence $\check{Y}_{i\bullet} \neq \check{Y}_{j\bullet}$. We claim that this implies $\check{\Psi}_{i\bullet} \neq \check{\Psi}_{j\bullet}$. Suppose that this claim is not true. For each $k \in [n]$, if $d_k = 0$, then $\check{Y}_{ik} = \check{Y}_{jk} = 0$ in view of the definition of \check{Y} in (7.2); if $d_k > 0$, then the definition $\check{W} = \check{\Psi} \check{X}$ implies that

$$\widecheck{Y}_{ik} = \frac{1}{d_k}\widecheck{W}_{ik} = \frac{1}{d_k}\langle\widecheck{\Psi}_{i\bullet},\widecheck{X}_{\bullet k}\rangle = \frac{1}{d_k}\langle\widecheck{\Psi}_{j\bullet},\widecheck{X}_{\bullet k}\rangle = \frac{1}{d_k}\widecheck{W}_{jk} = \widecheck{Y}_{jk}.$$

Therefore, we have $\widecheck{Y}_{i\bullet} = \widecheck{Y}_{j\bullet}$, which is a contradiction.

In conclusion, we have proved that for each pair $a, b \in R_2 \cup R_3$ with $a \neq b$ and each pair $i \in T_a$, $j \in T_b$, we have $\check{\Psi}_{i\bullet} \neq \check{\Psi}_{j\bullet}$. Moreover, since for each $a \in R_2$, the set T_a is pure by definition, there exists a permutation matrix $\Pi \in \mathcal{S}_r$ such that for all $i \in \bigcup_{a \in R_2} T_a$, there holds $(\check{\Psi}\Pi)_{i\bullet} = \Psi_{i\bullet}^*$. Recalling Definition 3, we conclude that the set $(\bigcup_{a \in R_3} T_a) \bigcup S$ contains the misclassified node set with respect to Π . It follows that

$$\sum_{i \in \mathcal{E}(\mathbf{\Pi})} \theta_i \leqslant \sum_{i \in S} \theta_i + \sum_{i \in \bigcup_{a \in R_2} T_a} \theta_i \leqslant \sum_{i \in S} \theta_i + |R_3| g.$$
 (7.9)

The matrix $\check{\Psi}$ consists of at most r distinct row vectors. Because R_2 is pure and R_3 is impure by definition, we have the inequality

$$|R_2| + 2|R_3| \le r = |R_1| + |R_2| + |R_3|,$$

which implies that

$$|R_3| \leqslant |R_1|. \tag{7.10}$$

Applying the bounds (7.9), (7.10), (7.8) and (7.7) in order, we obtain

$$\sum_{i \in \mathcal{E}(\mathbf{\Pi})} \theta_i \leqslant 2 \sum_{i \in S} \theta_i \lesssim \frac{1}{\delta g} r(n + rg\sqrt{np}),$$

thereby proving the inequality (3.9) in the theorem.

7.3 Proof of Theorem 3

Let us first recall and introduce some key notations and definitions. For each $k \in [r]$, define $\boldsymbol{\theta}^{(a)} \in \mathbb{R}^n_+$ such that $\theta_i^{(a)} = \theta_i$ if $i \in C_a^*$ and $\theta_i^{(a)} = 0$ otherwise. For any vector $\boldsymbol{v} \in \mathbb{R}^n$ and $1 \leq a \leq r$, we let $\boldsymbol{v}_{(a)} \in \mathbb{R}^{\ell_a}$ denote the restriction of \boldsymbol{v} to entries in C_a^* . For any matrix $\boldsymbol{M} \geq \boldsymbol{0}$, let $\boldsymbol{M}^{\frac{1}{2}}$ denote the matrix such that its (i,j)-entry is $\sqrt{M_{ij}}$. Similarly, for any matrix $\boldsymbol{M} > \boldsymbol{0}$, let $\boldsymbol{M}^{-\frac{1}{2}}$ denote the matrix such that its (i,j)-entry is $\frac{1}{\sqrt{M_{ij}}}$.

Let $G := \sum_{i=1}^n \theta_i = \|\boldsymbol{\theta}\|_1$ and we have for all $1 \leqslant a \leqslant r$,

$$H_a = \sum_{k=1}^{r} B_{ak} G_k = qG + (p-q)G_a.$$

A simple implication is

$$H_a \geqslant qG_a + (p-q)G_a = pG_a \geqslant pG_{\min}.$$

By the assumption (3.13) and the fact that $\delta < p$,

$$C_0^2 \frac{\log n}{G_{\min} \theta_{\min}} \le \frac{\delta^2}{p} < \delta. \tag{7.11}$$

We now turn to the proof of Theorem 3. In the proof we make use of several technical lemmas given in the Appendix.

Proof. Recall that $f_i = \theta_i H_a$, for each $i \in C_a^*$, a = 1, ..., r. The following lemma, complementing Lemma 1, characterizes the relationship between the degrees $d_1, ..., d_n$ and the population quantities $f_1, ..., f_n$.

Lemma 2. With probability at least $1 - \frac{2}{n^2}$, for all $i = 1, \ldots, n$,

$$|d_i - f_i| \le \max(\sqrt{12f_i \log n}, 4\log n + 1).$$
 (7.12)

If we further assume that the condition (3.13) holds with some large enough numerical constant C_0 , there holds for all i = 1, ..., n

$$|d_i - f_i| \le \frac{\delta}{5p} f_i. \tag{7.13}$$

We prove this lemma in Section 7.3.1 to follow.

Back to the proof of Theorem 3, we assume without loss of generality that the nodes in the same cluster have adjacent indices. Recall that for $1 \le a \le r$, ℓ_a is the size of community a. Then we have

$$\boldsymbol{Y}^* = \begin{bmatrix} \boldsymbol{J}_{l_1} & & \\ & \ddots & \\ & & \boldsymbol{J}_{l_r} \end{bmatrix} \in \mathbb{P}_{n,r}. \tag{7.14}$$

Recall the decomposition $Y^* = \Psi^*(\Psi^*)^\top$, where

$$oldsymbol{\Psi}^* := egin{bmatrix} oldsymbol{v}_1, \dots, oldsymbol{v}_r \end{bmatrix} := egin{bmatrix} oldsymbol{1}_{l_1} & oldsymbol{0} & \dots & oldsymbol{0} \ oldsymbol{0} & oldsymbol{1}_{l_2} & \dots & oldsymbol{0} \ oldsymbol{0} & oldsymbol{0} & \dots & oldsymbol{1}_{l_r} \end{bmatrix} \in \mathbb{M}_{n,r}.$$

To establish the theorem, it suffices to show for any feasible solution Y with $Y \neq Y^*$,

$$\Delta(\mathbf{Y}) := \langle \mathbf{Y}^* - \mathbf{Y}, \mathbf{A} - \lambda \mathbf{d} \mathbf{d}^{\top} \rangle > 0.$$

For a matrix $X \in \mathbb{R}^{n \times n}$, let $X_w \in \mathbb{R}^{n \times n}$ denote the matrix X restricted to entries in $\bigcup_{1 \leq k \leq r} C_k \times C_k$, and $X_b \in \mathbb{R}^{n \times n}$ denote the matrix X restricted to entries in $\bigcup_{1 \leq k < \ell \leq r} C_k \times C_\ell$. It yields the decomposition $X = X_w + X_b$. Moreover, for each fixed pair $1 \leq a, b \leq r$, the submatrix of X with entries in $C_k \times C_\ell$ is denoted as $X_{(a,b)} \in \mathbb{R}^{\ell_a \times \ell_b}$.

Let $\epsilon = \frac{\delta}{10}$. We propose to decompose $\Delta(Y)$ as

$$\Delta(\mathbf{Y}) = \langle \mathbf{A}_{w} - \lambda (\mathbf{d}\mathbf{d}^{\top})_{w} - \epsilon (\boldsymbol{\theta}\boldsymbol{\theta}^{\top})_{w}, \mathbf{Y}^{*} - \mathbf{Y} \rangle$$

$$+ \langle \epsilon (\boldsymbol{\theta}\boldsymbol{\theta}^{\top})_{w}, \mathbf{Y}^{*} - \mathbf{Y} \rangle$$

$$+ \langle \mathbb{E} \mathbf{A}_{b} - \lambda (\mathbf{d}\mathbf{d}^{\top})_{b}, \mathbf{Y}^{*} - \mathbf{Y} \rangle$$

$$+ \langle \mathbf{A}_{b} - \mathbb{E} \mathbf{A}_{b}, \mathbf{Y}^{*} - \mathbf{Y} \rangle.$$

$$=: S_{1} + S_{2} + S_{3} + S_{4}. \tag{7.15}$$

Below we establish lower bounds for the terms S_1 , S_2 , S_3 and S_4 respectively.

Lower bound of S_1

We plan to construct an $n \times n$ diagonal matrix D, such that with high probability,

$$\begin{cases} \mathbf{\Lambda} := \mathbf{D} + \epsilon \left(\boldsymbol{\theta} \boldsymbol{\theta}^{\top} \right)_{w} + \lambda \left(\boldsymbol{d} \boldsymbol{d}^{\top} \right)_{w} - \boldsymbol{A}_{w} \geq \mathbf{0}; \\ \mathbf{\Lambda} \boldsymbol{\Psi}^{*} = \mathbf{0}. \end{cases}$$
(7.16)

Such a diagonal matrix D implies that with high probability,

$$S_{1} = \langle \boldsymbol{A}_{w} - \lambda (\boldsymbol{d}\boldsymbol{d}^{\top})_{w} - \epsilon (\boldsymbol{\theta}\boldsymbol{\theta}^{\top})_{w}, \boldsymbol{Y}^{*} - \boldsymbol{Y} \rangle$$

$$\stackrel{(a)}{=} \langle \boldsymbol{A}_{w} - \lambda (\boldsymbol{d}\boldsymbol{d}^{\top})_{w} - \epsilon (\boldsymbol{\theta}\boldsymbol{\theta}^{\top})_{w} - \boldsymbol{D}, \boldsymbol{Y}^{*} - \boldsymbol{Y} \rangle$$

$$\stackrel{(b)}{=} \langle -\boldsymbol{\Lambda}, \boldsymbol{Y}^{*} - \boldsymbol{Y} \rangle \stackrel{(c)}{\geqslant} \langle -\boldsymbol{\Lambda}, \boldsymbol{Y}^{*} \rangle = 0,$$

where the step (a) follows $\operatorname{diag}(Y^*) = \operatorname{diag}(Y) = I_n$, (b) follows from the definition of Λ , (c) holds due to $Y \geq 0$ and $\Lambda \geq 0$, and the last equality follows because $\Lambda \Psi^* = 0$.

In what follows, we will show how to construct explicitly the diagonal matrix D satisfying the condition (7.16) with high probability. Notice that the condition (7.16) is equivalent to that with high probability, for all $1 \le a \le r$,

$$\begin{cases}
\boldsymbol{\Lambda}_{(a,a)} := \boldsymbol{D}_{(a,a)} + \epsilon \boldsymbol{\theta}_{(a)} \boldsymbol{\theta}_{(a)}^{\top} + \lambda \boldsymbol{d}_{(a)} \boldsymbol{d}_{(a)}^{\top} - \boldsymbol{A}_{(a,a)} \ge 0; \\
\boldsymbol{\Lambda}_{(a,a)} \mathbf{1}_{\ell_a} = \mathbf{0},
\end{cases}$$
(7.17)

where $\mathbf{1}_{\ell}$ denote the ℓ -dimensional vector whose coordinates all equal 1. The equality condition gives

$$\mathbf{D}_{(a,a)} = \operatorname{diag}\left(\mathbf{A}_{(a,a)}\mathbf{1}_{\ell_a} - \lambda \left(\sum_{j \in C_a^*} d_j\right) \mathbf{d}_{(a)} - \epsilon G_a \boldsymbol{\theta}_{(a)}\right). \tag{7.18}$$

The equality condition also implies that rank $(\Lambda_{(a,a)}) \leq \ell_a - 1$. Therefore, in order to prove $\Lambda_{(a,a)} \geq \mathbf{0}$, it suffices to prove $\lambda_{\ell_a-1}(\Lambda_{(a,a)}) > 0$. By Weyl's inequality [Horn and Johnson, 2013], we have

$$\lambda_{\ell_{a}-1}\left(\boldsymbol{\Lambda}_{(a,a)}\right)$$

$$=\lambda_{\ell_{a}-1}\left(\boldsymbol{D}_{(a,a)}-\boldsymbol{A}_{(a,a)}+\lambda\boldsymbol{d}_{(a)}\boldsymbol{d}_{(a)}^{\top}+\epsilon\boldsymbol{\theta}_{(a)}\boldsymbol{\theta}_{(a)}^{\top}\right)$$

$$\geqslant\lambda_{\ell_{a}}\left(\boldsymbol{D}_{(a,a)}-\boldsymbol{A}_{(a,a)}+p\boldsymbol{\theta}_{(a)}\boldsymbol{\theta}_{(a)}^{\top}\right)+\lambda_{\ell_{a}-1}\left(\lambda\boldsymbol{d}_{(a)}\boldsymbol{d}_{(a)}^{\top}+\epsilon\boldsymbol{\theta}_{(a)}\boldsymbol{\theta}_{(a)}^{\top}-p\boldsymbol{\theta}_{(a)}\boldsymbol{\theta}_{(a)}^{\top}\right)$$

$$\geqslant\lambda_{\ell_{a}}\left(\boldsymbol{D}_{(a,a)}-\boldsymbol{A}_{(a,a)}+p\boldsymbol{\theta}_{(a)}\boldsymbol{\theta}_{(a)}^{\top}\right).$$

The last inequality is due to the fact that $\lambda d_{(a)} d_{(a)}^{\top} + \epsilon \theta_{(a)} \theta_{(a)}^{\top} - p \theta_{(a)} \theta_{(a)}^{\top}$ has at most one negative eigenvalue. Therefore, to establish (7.16), we only need to prove

$$D_{(a,a)} - A_{(a,a)} + p\theta_{(a)}\theta_{(a)}^{\top} > 0$$

or equivalently,

$$\boldsymbol{\Lambda}_1 := \operatorname{diag}(\boldsymbol{\theta}_{(a)})^{-\frac{1}{2}} \left(\boldsymbol{D}_{(a,a)} - \boldsymbol{A}_{(a,a)} + p \boldsymbol{\theta}_{(a)} \boldsymbol{\theta}_{(a)}^{\top} \right) \operatorname{diag}(\boldsymbol{\theta}_{(a)})^{-\frac{1}{2}} > \boldsymbol{0}.$$

Define the matrices

$$\begin{cases} \boldsymbol{\Lambda}_{11} := \operatorname{diag}(\boldsymbol{\theta}_{(a)})^{-\frac{1}{2}} \boldsymbol{D}_{(a,a)} \operatorname{diag}(\boldsymbol{\theta}_{(a)})^{-\frac{1}{2}} = \boldsymbol{D}_{(a,a)} \operatorname{diag}(\boldsymbol{\theta}_{(a)})^{-1}, \\ \boldsymbol{\Lambda}_{12} := \operatorname{diag}(\boldsymbol{\theta}_{(a)})^{-\frac{1}{2}} \left(\boldsymbol{A}_{(a,a)} - p \boldsymbol{\theta}_{(a)} \boldsymbol{\theta}_{(a)}^{\top} \right) \right) \operatorname{diag}(\boldsymbol{\theta}_{(a)})^{-\frac{1}{2}}. \end{cases}$$

Then $\Lambda_1 = \Lambda_{11} + \Lambda_{12}$. By Weyl's inequality [Horn and Johnson, 2013], to prove $\Lambda_1 > 0$, we only need to show that

$$\lambda_{\ell_a}(\mathbf{\Lambda}_{11}) > \|\mathbf{\Lambda}_{12}\|. \tag{7.19}$$

Applying Lemma 5 in the appendix, we can prove that with probability at least $1 - \frac{1}{n^2}$,

$$\|\mathbf{\Lambda}_{12}\| \leqslant C_1 \left(\sqrt{p\ell_a \log n} + \frac{\log n}{\theta_{\min}} \right) + p, \tag{7.20}$$

for some numerical constant C_1 . Moreover,

$$\lambda_{\ell_a}(\mathbf{\Lambda}_{11}) = \min_{i \in C_a^*} \left(\frac{1}{\theta_i} \left(\sum_{j \in C_a^*} a_{ij} \right) - \lambda \left(\sum_{j \in C_a^*} d_j \right) \frac{d_i}{\theta_i} - \epsilon G_a \right), \tag{7.21}$$

where a_{ij} denotes the (i,j)-th entry of \boldsymbol{A} . By Chernoff's inequality, for each $i \in C_a^*$, with probability at least $1 - \frac{1}{n^3}$,

$$\sum_{j \in C_a^*} a_{ij} \ge p\theta_i \left(\sum_{j \in C_a^*/\{i\}} \theta_j \right) - \sqrt{6(\log n)\theta_i p \left(\sum_{j \in C_a^*/\{i\}} \theta_j \right)}$$

$$\ge p\theta_i \left(G_a - 1 \right) - \sqrt{6(\log n)\theta_i p G_a}.$$

By the bound (7.13) and the separation condition (3.12), with probability at least $1 - \frac{2}{n^2}$ there holds the bound

$$\lambda \left(\sum_{j \in C_a^*} d_j \right) \frac{d_i}{\theta_i} \leqslant \frac{p - \delta}{H_a^2 \theta_i} \left(1 + \frac{\delta}{5p} \right)^2 \left(\sum_{j \in C_a^*} f_j \right) f_i$$

$$= \frac{p - \delta}{H_a^2 \theta_i} \left(1 + \frac{\delta}{5p} \right)^2 \left(\sum_{j \in C_a^*} \theta_j H_a \right) \theta_i H_a$$

$$= (p - \delta) \left(1 + \frac{\delta}{5p} \right)^2 G_a \leqslant \left(p - \frac{3}{5} \delta \right) G_a.$$

Then by the fact $\epsilon = \frac{\delta}{10}$, the expression (7.21) and the union bound, we conclude that with probability at least $1 - \frac{3}{n^2}$,

$$\lambda_{\ell_a}(\mathbf{\Lambda}_{11}) \geqslant \frac{1}{2}\delta G_a - p - \sqrt{\frac{6(\log n)pG_a}{\theta_{\min}}}.$$

Therefore, to guarantee (7.19), it suffices to let

$$\frac{1}{2}\delta G_a - p - \sqrt{\frac{6(\log n)pG_a}{\theta_{\min}}} > C_1\left(\sqrt{p\ell_i\log n} + \frac{\log n}{\theta_{\min}}\right) + p.$$

Since $\ell_i \leq G_i/\theta_{\min}$ and $p \leq 1$, the above inequality is guaranteed by the assumption (3.13) and its implication (7.11) with sufficiently large C_0 . Thus for each $1 \leq a \leq r$, (7.17) holds with probability at least $1 - \frac{4}{n^2}$. By the union bound, (7.17) holds for all $1 \leq a \leq r$ with probability at least $1 - \frac{4}{n}$.

Lower bound of S_2

For any $(i,j) \in C_a^* \times C_a^*$ for some a = 1, ..., r, $Y_{ij}^* = 1 \ge Y_{ij}$. This implies that the matrix $Y_w^* - Y_w$ is entrywise nonnegative, and thus

$$S_2 = \langle \epsilon \left(oldsymbol{ heta} oldsymbol{ heta}^{ op}
ight)_w, oldsymbol{Y}^* - oldsymbol{Y}
angle = rac{\delta}{10} \| oldsymbol{Y}_w^* - oldsymbol{Y}_w \|_{1,oldsymbol{ heta}}.$$

Lower bound of S_3

For any $(i,j) \in C_a^* \times C_b^*$ with $a \neq b$, by the bound (7.13), with probability at least $1 - \frac{2}{n^2}$ there holds

$$d_i d_j \geqslant \left(1 - \frac{\delta}{5p}\right)^2 f_i f_j = \left(1 - \frac{\delta}{5p}\right)^2 \theta_i \theta_j H_a H_b.$$

The separation condition (3.12) implies that $\lambda > \frac{q+\delta}{H_aH_b}$, so with probability at least $1 - \frac{2}{n^2}$,

$$\lambda d_i d_j > (q + \delta) \left(1 - \frac{\delta}{5p}\right)^2 \theta_i \theta_j.$$

The inequalities

$$(q+\delta)\left(1-\frac{\delta}{5p}\right)^2 > q+\delta-\frac{2q\delta}{5p}-\frac{2\delta^2}{5p} > q+\delta-\frac{4\delta}{5} = q+\frac{1}{5}\delta$$

imply that with probability at least $1 - \frac{2}{n^2}$,

$$\lambda d_i d_j > \left(q + \frac{1}{5}\delta\right)\theta_i\theta_j.$$

Moreover, we know for any $(i, j) \in C_a^* \times C_b^*$ with $a \neq b$, $Y_{ij}^* = 0$. Therefore, with probability at least $1 - \frac{2}{n^2}$,

$$S_3 = \langle \mathbb{E} \mathbf{A}_b - \lambda \left(\mathbf{d} \mathbf{d}^{\top} \right)_b, \mathbf{Y}^* - \mathbf{Y} \rangle = \langle q(\boldsymbol{\theta} \boldsymbol{\theta}^{\top})_b - \lambda (\mathbf{d} \mathbf{d}^{\top})_b, -\mathbf{Y}_b \rangle \geqslant \frac{\delta}{5} \|\mathbf{Y}_b\|_{1,\boldsymbol{\theta}}.$$
 (7.22)

Lower bound of S_4

Define matrix $\mathbf{W} = (\mathbf{A}_b - \mathbb{E}[\mathbf{A}_b]) \circ \mathbf{\Theta}^{-\frac{1}{2}}$ and then

$$\langle \boldsymbol{A}_b - \mathbb{E} \left[\boldsymbol{A}_b \right], \boldsymbol{Y}^* - \boldsymbol{Y} \rangle = \langle \boldsymbol{W}, (\boldsymbol{Y}^* - \boldsymbol{Y}) \circ \boldsymbol{\Theta}^{\frac{1}{2}} \rangle.$$
 (7.23)

Let $U \in \mathbb{R}^{n \times r}$ be the weighted characteristic matrix for the clusters, i.e.,

$$U_{ia} = \begin{cases} \frac{\sqrt{\theta_i}}{\sqrt{\|\theta^{(a)}\|_1}} & \text{if node } i \in C_a^* \\ 0 & \text{otherwise,} \end{cases}$$

Let $\Sigma \in \mathbb{R}^{r \times r}$ be the diagonal matrix with $\Sigma_{aa} = \|\theta^{(a)}\|_1$ for $a \in [r]$. The weighted true cluster matrix $Y^* \circ \Theta^{\frac{1}{2}}$ has a rank-r singular value decomposition given by $Y^* \circ \Theta^{\frac{1}{2}}$

 $\mathbf{\Theta}^{\frac{1}{2}} = U \Sigma U^{\top}$. Define the projections $\mathcal{P}_T(M) = U U^{\top} M + M U U^{\top} - U U^{\top} M U U^{\top}$ and $\mathcal{P}_{T^{\perp}}(M) = M - \mathcal{P}_T(M)$. Let $\mathrm{Tr}(M)$ denote the trace of M.

It follows from Lemma 3 in the Appendix that with probability at least $1 - \frac{1}{n^2}$,

$$\|\boldsymbol{W}\| \leqslant c_2 \sqrt{qn} + c_2 \frac{\sqrt{\log n}}{\theta_{\min}}.$$

Notice that $UU^{\top} + \mathcal{P}_{T^{\perp}}\left(\frac{W}{\|W\|}\right)$ is a subgradient of $\|X\|_*$ at $X = Y^* \circ \Theta^{\frac{1}{2}}$. Hence, we have

$$0 \geqslant \operatorname{Tr}\left(\boldsymbol{Y} \circ \boldsymbol{\Theta}^{\frac{1}{2}}\right) - \operatorname{Tr}\left(\boldsymbol{Y}^* \circ \boldsymbol{\Theta}^{\frac{1}{2}}\right)$$
$$\geqslant \langle \boldsymbol{U}\boldsymbol{U}^{\top} + \mathcal{P}_{T^{\perp}}\left(\boldsymbol{W}/\|\boldsymbol{W}\|\right), (\boldsymbol{Y} - \boldsymbol{Y}^*) \circ \boldsymbol{\Theta}^{\frac{1}{2}}\rangle,$$

and as a consequence,

$$\left\langle \mathcal{P}_{T^{\perp}}\left(oldsymbol{W}
ight),\left(oldsymbol{Y^{*}}-oldsymbol{Y}
ight)\circoldsymbol{\Theta}^{rac{1}{2}}
ight
angle \geqslant \|oldsymbol{W}\|\langleoldsymbol{U}oldsymbol{U}^{ op},\left(oldsymbol{Y}-oldsymbol{Y^{*}}
ight)\circoldsymbol{\Theta}^{rac{1}{2}}
ight
angle$$

Therefore, we get that

$$\langle \boldsymbol{W}, (\boldsymbol{Y}^* - \boldsymbol{Y}) \circ \boldsymbol{\Theta}^{\frac{1}{2}} \rangle$$

$$= \langle \mathcal{P}_{T^{\perp}}(\boldsymbol{W}), (\boldsymbol{Y}^* - \boldsymbol{Y}) \circ \boldsymbol{\Theta}^{\frac{1}{2}} \rangle + \langle \mathcal{P}_{T}(\boldsymbol{W}), (\boldsymbol{Y}^* - \boldsymbol{Y}) \circ \boldsymbol{\Theta}^{\frac{1}{2}} \rangle$$

$$= \langle \mathcal{P}_{T^{\perp}}(\boldsymbol{W}), (\boldsymbol{Y}^* - \boldsymbol{Y}) \circ \boldsymbol{\Theta}^{\frac{1}{2}} \rangle - \langle \mathcal{P}_{T}(\boldsymbol{W}), \boldsymbol{Y}_{b} \circ \boldsymbol{\Theta}^{\frac{1}{2}} \rangle$$

$$\geq \|\boldsymbol{W}\| \langle \boldsymbol{U}\boldsymbol{U}^{\top}, (\boldsymbol{Y} - \boldsymbol{Y}^*) \circ \boldsymbol{\Theta}^{\frac{1}{2}} \rangle - \langle \mathcal{P}_{T}(\boldsymbol{W}), \boldsymbol{Y}_{b} \circ \boldsymbol{\Theta}^{\frac{1}{2}} \rangle$$

$$\geq - \|\boldsymbol{W}\| \|\boldsymbol{U}\boldsymbol{U}^{\top}\|_{\infty, \boldsymbol{\Theta}^{-\frac{1}{2}}} \|\boldsymbol{Y}^* - \boldsymbol{Y}\|_{1, \boldsymbol{\theta}} - \|\mathcal{P}_{T}(\boldsymbol{W})\|_{\infty, \boldsymbol{\Theta}^{-\frac{1}{2}}} \|\boldsymbol{Y}_{b}\|_{1, \boldsymbol{\theta}}, \tag{7.24}$$

where the second equality holds because $\mathcal{P}_T(\boldsymbol{W}) = 0$ on the diagonal blocks $C_k \times C_k$ for $1 \leq k \leq r$; the last inequality follows because for any matrix $\boldsymbol{M} \in \mathbb{R}^{n \times n}$, $\|\boldsymbol{M}\|_{\infty, \boldsymbol{\Theta}^{-\frac{1}{2}}} := \|\boldsymbol{M} \circ \boldsymbol{\Theta}^{-1/2}\|_{\infty}$. By the definition of \boldsymbol{U} , $\|\boldsymbol{U}\boldsymbol{U}^{\top}\|_{\infty, \boldsymbol{\Theta}^{-\frac{1}{2}}} = 1/G_{\min}$. It follows from the theorem assumption (3.13) that $\delta > \frac{10\|\boldsymbol{W}\|}{G_{\min}}$. Therefore, we have

$$\|\mathbf{W}\|\|\mathbf{U}\mathbf{U}^{\mathsf{T}}\|_{\infty,\mathbf{\Theta}^{-\frac{1}{2}}} = \frac{\|\mathbf{W}\|}{G_{\min}} < \frac{\delta}{10}.$$
 (7.25)

Below we bound the term $\|\mathcal{P}_T(\boldsymbol{W})\|_{\infty,\Theta^{-\frac{1}{2}}}$. From the definition of \mathcal{P}_T ,

$$egin{aligned} & \left\| \mathcal{P}_T(oldsymbol{W})
ight\|_{\infty, \Theta^{-rac{1}{2}}} \ & \leq & \left\| oldsymbol{U}oldsymbol{U}^ op oldsymbol{W}
ight\|_{\infty, \Theta^{-rac{1}{2}}} + \left\| oldsymbol{W}oldsymbol{U}oldsymbol{U}^ op
ight\|_{\infty, \Theta^{-rac{1}{2}}} + \left\| oldsymbol{U}oldsymbol{U}^ op oldsymbol{W}oldsymbol{U}oldsymbol{U}^ op oldsymbol{W}
ight]_{\infty, \Theta^{-rac{1}{2}}}. \end{aligned}$$

We bound $\|\boldsymbol{U}\boldsymbol{U}^{\top}\boldsymbol{W}\|_{\infty,\boldsymbol{\Theta}^{-\frac{1}{2}}}$ below. Notice that $(\boldsymbol{U}\boldsymbol{U}^{\top}\boldsymbol{W})_{ij}=0$ if i and j are from the same cluster. Thus, to bound the term $(\boldsymbol{U}\boldsymbol{U}^{\top}\boldsymbol{W})_{ij}$, it suffices to consider the case where i

belongs to cluster k and j belongs to a different cluster k' for $k' \neq k$, Recall C_k^* is the set of users in cluster k. Then

$$(\boldsymbol{U}\boldsymbol{U}^{\top}\boldsymbol{W})_{ij} = \frac{\sqrt{\boldsymbol{\theta}_i}}{\|\boldsymbol{\theta}^{(a)}\|_1} \sum_{i' \in C_k^*} \sqrt{\theta_{i'}} W_{i'j},$$

which is the weighted average of independent random variables. By Bernstein's inequality, with probability at least $1 - n^{-3}$,

$$\left| \sum_{i' \in C_k^*} \sqrt{\theta_{i'}} W_{i'j} \right| \leqslant \sqrt{6q \|\boldsymbol{\theta}^{(a)}\|_1 \log n} + \frac{2\log n}{\sqrt{\theta_j}}.$$

Then with probability at least $1 - n^{-1}$,

$$\|\boldsymbol{U}\boldsymbol{U}^{\top}\boldsymbol{W}\|_{\infty,\boldsymbol{\Theta}^{-\frac{1}{2}}} \leqslant c_1 \left(\sqrt{\frac{q\log n}{G_{\min}\theta_{\min}}} + \frac{\log n}{G_{\min}\theta_{\min}}\right).$$

Similarly we bound $\|\boldsymbol{W}\boldsymbol{U}\boldsymbol{U}^{\top}\|_{\infty,\boldsymbol{\Theta}^{-\frac{1}{2}}}$ and $\|\boldsymbol{U}\boldsymbol{U}^{\top}\boldsymbol{W}\boldsymbol{U}\boldsymbol{U}^{\top}\|_{\infty,\boldsymbol{\Theta}^{-\frac{1}{2}}}$. Therefore, with probability at least $1-3n^{-1}$,

$$\|\mathcal{P}_T(\boldsymbol{W})\|_{\infty,\boldsymbol{\Theta}^{-\frac{1}{2}}} \leq 3c_1 \left(\sqrt{\frac{q \log n}{G_{\min}\theta_{\min}}} + \frac{\log n}{G_{\min}\theta_{\min}} \right) < \delta/10, \tag{7.26}$$

where the last inequality follows from the theorem assumption (3.13). Substituting the bounds (7.25) and (7.26) into the inequality (7.24), we get that with probability at least $1 - 4n^{-1}$,

$$S_4 > -\frac{\delta}{10} \left(\| \boldsymbol{Y}^* - \boldsymbol{Y} \|_{1,\boldsymbol{\theta}} + \| \boldsymbol{Y}_b \|_{1,\boldsymbol{\theta}} \right).$$

Putting together

Combining the bounds for S_i with i = 1, 2, 3, 4, we conclude that with probability at least $1 - 10n^{-1}$,

$$S_{1} + S_{2} + S_{3} + S_{4}$$

$$> \frac{\delta}{10} \| \mathbf{Y}_{w}^{*} - \mathbf{Y}_{w} \|_{1,\theta} + \frac{\delta}{5} \| \mathbf{Y}_{b} \|_{1,\theta} - \frac{\delta}{10} \left(\| \mathbf{Y}^{*} - \mathbf{Y} \|_{1,\theta} + \| \mathbf{Y}_{b} \|_{1,\theta} \right)$$

$$\geqslant 0,$$

thereby proving that $\Delta(Y) > 0$ for any feasible $Y \neq Y^*$.

7.3.1 Proof of Lemma 2

Proof. The equation (7.12) can be obtained straightforwardly by Chernoff's inequality. To prove (7.13), we only need to establish for all i = 1, ..., n,

$$\delta \geqslant 5p \max\left(\sqrt{\frac{12\log n}{f_i}}, \frac{4\log n + 1}{f_i}\right). \tag{7.27}$$

For any $i \in C_a^*$, since

$$f_i = \theta_i H_a \geqslant p \theta_i G_{\min} \geqslant p \theta_{\min} G_{\min}$$

Therefore, the assumption (3.13) implies that

$$\delta > C_0 \sqrt{\frac{p \log n}{G_{\min} \theta_{\min}}} = C_0 p \sqrt{\frac{\log n}{p G_{\min} \theta_{\min}}} \geqslant C_0 p \sqrt{\frac{\log n}{f_i}}.$$

Therefore, as long as C_0 is large enough, we have

$$\delta \geqslant 5p\sqrt{\frac{12\log n}{f_i}}. (7.28)$$

Since $\delta < p$, for sufficiently large C_0 , we have that $\sqrt{\frac{12 \log n}{f_i}} \leqslant \frac{1}{5}$, and this implies

$$\frac{4\log n + 1}{f_i} \leqslant \frac{12\log n}{f_i} \leqslant \sqrt{\frac{12\log n}{f_i}}.$$

The bound (7.27) can then be deduced from (7.28).

Acknowledgment

Y. Chen was supported by the School of Operations Research and Information Engineering at Cornell University. X. Li was supported by a startup fund from the Statistics Department at University of California, Davis. J. Xu was supported by the National Science Foundation under Grant CCF 14-09106, IIS-1447879, OIS 13-39388, and CCF 14-23088, and Strategic Research Initiative on Big-Data Analytics of the College of Engineering at the University of Illinois, DOD ONR Grant N00014-14-1-0823, and Simons Foundation Grant 328025.

Appendices

A Supporting lemmas

In this section we state several additional technical lemmas concerning random matrices. These lemmas are used in the proof of our main theorems. Recall that o denotes the element-wise product between matrices.

Lemma 3. Let $\mathbf{W} = (\mathbf{A}_b - \mathbb{E}[\mathbf{A}_b]) \circ \mathbf{\Theta}^{-\frac{1}{2}}$. For any c > 0, there exists c' > 0, such that with probability at least $1 - n^{-c}$,

$$\|\boldsymbol{W}\| \leqslant c' \left(\sqrt{nq} + \frac{\sqrt{\log n}}{\theta_{\min}}\right).$$
 (A.1)

Proof. Let W' denote an independent copy of W. Let $M = (M_{ij})$ denote an $n \times n$ zero-diagonal symmetric matrix whose entries are Rademacher and independent from W and W'. We apply the usual symmetrization arguments:

$$\mathbb{E}[\|\boldsymbol{W}\|] = \mathbb{E}[\|\boldsymbol{W} - \mathbb{E}[\boldsymbol{W}']\|]$$

$$\stackrel{(a)}{\leq} \mathbb{E}[\|\boldsymbol{W} - \boldsymbol{W}'\|]$$

$$\stackrel{(b)}{=} \mathbb{E}[\|(\boldsymbol{W} - \boldsymbol{W}') \circ M\|]$$

$$\stackrel{(c)}{\leq} 2\mathbb{E}[\|\boldsymbol{W} \circ \boldsymbol{M}\|],$$

where (a) follow from the Jensen's inequality, (b) follows because W - W' has the same distribution as $(W - W') \circ M$, and (c) follow from the triangle inequality.

Next we upper bound $\mathbb{E}[\|\boldsymbol{W} \circ \boldsymbol{M}\|]$. Notice that $\boldsymbol{W} \circ \boldsymbol{M}$ is a $n \times n$ symmetric and zero-diagonal random matrix, where the entries $\{(\boldsymbol{W} \circ \boldsymbol{M})_{ij}, i < j\}$ are independent. Let $b_{ij} = \sqrt{q(1-q\theta_i\theta_j)}$ if i and j in two different clusters; otherwise $b_{ij} = 0$. Let $\{\xi_{ij}, i \leq j\}$ denote independent random variables with

$$\xi_{ij} = \begin{cases} -\frac{1 - q\theta_i\theta_j}{\sqrt{q(1 - q\theta_i\theta_j)\theta_i\theta_j}} & \text{w.p. } \frac{1}{2}q\theta_i\theta_j \\ -\frac{1 - q\theta_i\theta_j}{\sqrt{q(1 - q\theta_i\theta_j)\theta_i\theta_j}} & \text{w.p. } \frac{1}{2}q\theta_i\theta_j \\ \frac{q\sqrt{\theta_i\theta_j}}{\sqrt{q(1 - q\theta_i\theta_j)}} & \text{w.p. } \frac{1}{2}(1 - q\theta_i\theta_j) \\ -\frac{q\sqrt{\theta_i\theta_j}}{\sqrt{q(1 - q\theta_i\theta_j)}} & \text{w.p. } \frac{1}{2}(1 - q\theta_i\theta_j). \end{cases}$$

Notice that ξ_{ij} has a symmetric distribution with zero mean and unit variance. Let X denote the random matrix with $X_{ij} = X_{ij} = \xi_{ij}b_{ij}$. Then one can check that $W \circ M$ has the same distribution as X. Notice that $||X||_{\infty} \leq 1/\theta_{\min}$. It follows from [Bandeira and van Handel, 2015+, Corollary 3.6] that there exists some absolute constant $c_1 > 0$ such that

$$\mathbb{E}\left[\boldsymbol{W} \circ \boldsymbol{M}\right] = \mathbb{E}\left[\boldsymbol{X}\right] \leqslant c_1 \left(\sqrt{nq} + \frac{\sqrt{\log n}}{\theta_{\min}}\right).$$

Since the entries of $\|\mathbf{W}\|_{\infty} \leq 1/\theta_{\min}$, Talagrand's concentration inequality for 1-Lipschitz convex functions (see, e.g., [Tao, 2012, Theorem 2.1.13]) yields the bound

$$\mathbb{P}\{\|\boldsymbol{W}\|\} \ge \mathbb{E}[\|\boldsymbol{W}\|] + t/\theta_{\min}\} \le c_2 \exp(-c_3 t^2)$$

for some absolute constants c_2, c_3 , which implies that for any c > 0, there exists c' > 0, such that

$$\mathbb{P}\left\{\|\boldsymbol{W}\| \geqslant c'\left(\sqrt{nq} + \frac{\sqrt{\log n}}{\theta_{\min}}\right)\right\} \leqslant n^{-c}.$$

Lemma 4 (Theorem 6.1 in Tropp [2012]). Consider a finite sequence $\{X_k\}$ of independent, random, self-adjoint matrices with dimension d. Assume that

$$\mathbb{E} X_k = \mathbf{0}$$
 and $\|X_k\| \leqslant R$.

If the norm of the total variance satisfies

$$\left\| \sum_{k} \mathbb{E}(\boldsymbol{X}_{k}^{2}) \right\| \leqslant M^{2},$$

then, the following inequality holds for all $t \ge 0$

$$\mathbb{P}\left\{\left\|\sum_{k} \boldsymbol{X}_{k}\right\| \geqslant t\right\} \leqslant 2d \exp\left(\frac{-t^{2}/2}{M^{2} + Rt/3}\right).$$

Lemma 5. Let $\mathbf{A} = (A_{ij})_{1 \leq i,j \leq n}$ be a symmetric random matrix whose diagonal entries are all zeros. Moreover, suppose A_{ij} , $1 \leq i < j \leq n$ are independent zero-mean random variables satisfying $|A_{ij}| \leq R$ and $Var(A_{ij}) \leq \sigma^2$. Then, with probability at least $1 - \frac{2}{n^4}$, we have

$$\|\mathbf{A}\| \leqslant C_0 \left(\sigma \sqrt{n \log n} + R \log n\right)$$

for some numerical constant C_0 .

Proof. For each pair $(i, j) : 1 \le i < j \le n$, let X_{ij} be the matrix whose (i, j) and (j, i) entries are both A_{ij} , whereas other entires are zeros. Then we have

$$m{A} = \sum_{1 \leqslant i < j \leqslant n} m{X}_{ij}.$$

Moreover, we can easily show that $\mathbb{E} X_{ij} = 0$, $||X_{ij}|| \leq R$ and

$$\mathbf{0} \leq \sum_{1 \leq i < j \leq n} \mathbb{E} \, \boldsymbol{X}_{ij}^2 \leq (n-1)\sigma^2 \boldsymbol{I}_n.$$

Applying Lemma 4 completes the proof.

References

- A. Adamic and N. Glance. The political blogosphere and the 2004 us election: divided they blog. *Proceedings of the 3rd International Workshop on Link Discovery, ACM, New York*, pages 36–43, 2005.
- B. P. Ames and S. A. Vavasis. Convex optimization for the planted k-disjoint-clique. $Mathematical\ Programming,\ 143(1-2):299-337,\ 2014.$
- A. A. Amini, A. Chen, P. J. Bickel, and E. Levina. Pseudo-likelihood methods for community detection in large sparse networks. *Ann. Statist.*, 41(4):2097–2122, 2013.
- A. S. Bandeira and R. van Handel. Sharp nonasymptotic bounds on the norm of random matrices with independent entries. *Annals of Probability*, to appear, 2015+.
- M. Bastian, S. Heymann, and M. Jacomy. Gephi: An open source software for exploring and manipulating networks. In *International AAAI Conference on Weblogs and Social Media*, 2009.
- C. Bordenave, M. Lelarge, and L. Massoulié. Non-backtracking spectrum of random graphs: community detection and non-regular Ramanujan graphs. ArXiv 1501.06087, January 2015. URL http://arxiv.org/abs/1501.06087.
- T. Cai and X. Li. Robust and computationally feasible community detection in the presence of arbitrary outlier nodes. *Ann. Statist.*, 43(3):1027–1059, 2015.
- M. Charikar, S. Guha, E. Tardos, and D. B. Shmoys. A constant-factor approximation algorithm for the k-median problem (extended abstract). In *Proceedings of the Thirty-first Annual ACM Symposium on Theory of Computing*, STOC '99, pages 1–10, New York, NY, USA, 1999. ACM.
- K. Chaudhuri, F. Chung, and A. Tsiatas. Spectral clustering of graphs with general degrees in the extended planted partition model. In *Proceedings of the 25th Annual Conference* on Learning Theory (COLT), pages 35.1–35.23, 2012.
- Y. Chen and J. Xu. Statistical-computational phase transitions in planted models: The high-dimensional setting. In *Proceedings of the 31st International Conference on Machine Learning*, pages 244—252, 2014.
- Y. Chen, S. Sanghavi, and H. Xu. Clustering sparse graphs. Advances in Neural Information Processing Systems 25, pages 2213–2221, 2012.
- A. Coja-Oghlan and A. Lanka. Finding planted partitions in random graphs with general degree distributions. SIAM Journal on Discrete Mathematics, 23(4):1682–1714, 2009.

- A. Condon and R. M. Karp. Algorithms for graph partitioning on the planted partition model. *Random Structures and Algorithms*, 18(2):116 140, 2001.
- A. Dasgupta, J. Hopcroft, and F. McSherry. Spectral analysis of random graphs with skewed degree distributions. In the 45th IEEE FOCS, pages 602–610, 2004.
- S. Fortunato and M. Barthelemy. Resolution limit in community detection. *Proceedings of the National Academy of Sciences*, 104(1):36–41, 2007.
- C. Gao, Z. Ma, A. Y. Zhang, and H. H. Zhou. Achieving optimal misclassification proportion in stochastic block model. arXiv 1505.03772, Mar. 2015.
- A. Grothendieck. Résumé de la théorie métrique des produits tensoriels topologiques. Resenhas do Instituto de Matemática e Estatistica da Universidade de São Paulo, 2(4): 401–481, 1953.
- O. Guédon and R. Vershynin. Community detection in sparse networks via grothendieck's inequality. *Probability Theory and Related Fields*, pages 1–25, 2015.
- L. Gulikers, M. Lelarge, and L. Massoulié. A spectral method for community detection in moderately-sparse degree-corrected stochastic block models. arXiv preprint arXiv:1506.08621, 2015.
- P. W. Holland, K. B. Laskey, and S. Leinhardt. Stochastic blockmodels: First steps. *Social Networks*, 5(2):109–137, 1983.
- R. A. Horn and C. R. Johnson. Matrix Analysis, second edition. Cambridge, 2013.
- M. Jacomy, T. Venturini, S. Heymann, and M. Bastian. Forceatlas2, a continuous graph layout algorithm for handy network visualization designed for the gephi software. *PLoS ONE*, 9(6):e98679, 06 2014.
- J. Jin. Fast network community detection by score. Ann. Statist., 43(1):57–89, 2015.
- B. Karrer and M. Newman. Stochastic blockmodels and community structure in networks. Phys. Rev. E, 83:016107, 2011.
- F. Krzakala, C. Moore, E. Mossel, J. Neeman, A. Sly, L. Zdeborová, and P. Zhang. Spectral redemption in clustering sparse networks. *Proc. Natl. Acad. Sci. USA*, 110(52):20935– 20940, 2013.
- A. Lancichinetti and S. Fortunato. Limits of modularity maximization in community detection. Phys. Rev. E, 84(066122), 2011.

- C. M. Le and R. Vershynin. Concentration and regularization of random graphs. arXiv:1506.00669, June 2015.
- C. M. Le, E. Levina, and R. Vershynin. Optimization via low-rank approximation for community detection in networks. Ann. Statist., to apear, 2015+.
- J. Lei and A. Rinaldo. Consistency of spectral clustering in sparse stochastic block models. *Ann. Statist.*, 43(1):215 237, 2015.
- J. Lindenstrauss and A. Pełczyński. Absolutely summing operators in L_p -spaces and their applications. *Studia Mathematica*, 3(29):275–326, 1968.
- F. McSherry. Spectral partitioning of random graphs. Foundations of Computer Science. Proceedings. 42nd IEEE Symposium on, pages 529–537, 2001.
- M. E. J. Newman. Modularity and community structure in networks. PNAS, 103(23): 8577–8582, 2006. doi: 10.1073/pnas.0601602103.
- S. Oymak and B. Hassibi. Finding dense clusters via low rank + sparse decomposition. arXiv:1104.5186, 2011.
- T. Qin and K. Rohe. Regularized spectral clustering under the degree-corrected stochastic blockmodel. In *Advances in Neural Information Processing Systems*, pages 3120–3128, 2013.
- J. Reichardt and S. Bornholdt. Statistical mechanics of community detection. *Phys. Rev.* E, 74(016110), 2006.
- K. Rohe, S. Chatterjee, and B. Yu. Spectral clustering and the high-dimensional stochastic blockmodel. *Ann. Statist.*, 39(4):1878–1915, 2011.
- T. Tao. Topics in random matrix theory. American Mathematical Society, Providence, RI, USA, 2012.
- A. L. Traud, E. D. Kelsic, P. J. Mucha, and M. A. Porter. Comparing community structure to characteristics in online collegiate social networks. *SIAM Review*, 53(3):526–543, 2011.
- A. L. Traud, P. J. Mucha, and M. A. Porter. Social structure of facebook networks. *Physica A: Statistical Mechanics and its Applications*, 391(16):4165 4180, 2012.
- J. Tropp. User-friendly tail bounds for sums of random matrices. Foundations of Computational Mathematics, 12(4):389–434, 2012.
- A. Y. Zhang and H. H. Zhou. Minimax rates of community detection in stochastic block models. arXiv:1507.05313, July 2015.

- Y. Zhang, E. Levina, and J. Zhu. Detecting overlapping communities in networks using spectral methods. arXiv preprint arXiv:1412.3432, 2014.
- Y. Zhao, E. Levina, and J. Zhu. Consistency of community detection in networks under degree-corrected stochastic block models. *Annals of Statistics*, 40(4):1935–2357, 2012.