

Localized-Interaction-Induced Quantum Reflection and Filtering of Bosonic Matter in a One-Dimensional Lattice Guide

L. Barbiero,^{1,2} B. A. Malomed,³ and L. Salasnich⁴

¹*Dipartimento di Fisica e Astronomia "Galileo Galilei", Università di Padova, 35131 Padova, Italy*

²*CNR-IOM DEMOCRITOS Simulation Center and SISSA, Via Bonomea 265 I-34136 Trieste, Italy*

³*Department of Physical Electronics, School of Electrical Engineering,*

Faculty of Engineering, Tel Aviv University, Tel Aviv 69978, Israel

⁴*Dipartimento di Fisica e Astronomia "Galileo Galilei" and CNISM, Università di Padova, 35131 Padova, Italy
INO-CNR, Research Unit of Sesto Fiorentino, Via Nello Carrara, 1 - 50019 Sesto Fiorentino, Italy*

We study the dynamics of quantum bosonic waves in a one-dimensional tilted optical lattice. An effective spatially localized nonlinear two-body potential barrier is set at the center of the lattice. This version of the Bose-Hubbard model can be realized in atomic Bose-Einstein condensates, with the help of localized optical Feshbach resonance, controlled by a focused laser beam, and in quantum optics, using an arrayed waveguide with selectively doped guiding cores. Our numerical analysis demonstrates that the central barrier induces anomalous quantum reflection of incident wave packets, which acts solely on bosonic components with multiple onsite occupancies, while single-occupancy components pass the barrier, allowing one to distill them in the interaction zone. As a consequence, in this region one finds a hard-core-like state, in which the multiple occupancy is forbidden. Our results demonstrate that this regime can be attained dynamically, using relatively weak interactions, irrespective of their sign. Physical parameters necessary for the experimental implementation of the setting in ultracold atomic gases are estimated.

PACS numbers: 03.75.-b, 03.75.Lm, 05.10.Cc, 05.30.Jp

INTRODUCTION

Isolated quantum systems in out-of-equilibrium configurations have attracted a great deal of interest due to the possibility of observing new quantum effects [1]. An ideal platform to build such systems is offered by ultracold bosons in reduced dimensionality [2–4], where all parameters of the system can be controlled with a high level of accuracy and flexibility [5]. In this context, the band structure generated by optical lattices (OLs) [6] and the absence of dissipation have allowed the experimental observation of peculiar out-of-equilibrium effects [7–9] predicted several years ago [10]. Atomic motion induced by tilted OL potentials has been widely explored too, revealing remarkable quantum features [11, 12]. Furthermore, the study of the dynamics of bosonic waves in a continuous geometry opens the way to a novel applications in nonlinear optics [13, 14] and plasmas [15]. Scattering of bosonic solitary matter waves on narrow repulsive [16–21] and attractive [22, 23] potential barriers or wells has been extensively studied in a theoretical form too, suggesting experimental observations of the effect of the quantum reflection [24, 25]. In early work [26] and more recently [14, 27, 28], configurations where effective *nonlinear* potential barriers or wells are induced by spatially localized two-body interaction have been proposed as a possible mechanism to observe other various forms of the anomalous reflection and splitting [29].

In this work we combine the above-mentioned ingredients to study the scattering of wave packets, composed of non-interacting bosons in a tilted OL, on a localized interaction zone, by means of systematic simulations based on the time-dependent density-matrix-renormalization-group (t-DMRG) method. Exotic effects, such as selective quantum reflection, distillation and filtering, are revealed as a result of the scattering. In particular, we demonstrate that, even for a relatively small interaction strength, the nonlinear barrier acts as quantum filter, which almost completely reflects bosonic components with multiple onsite occupancies, while the components carrying the single occupancy (SO) are able to pass the barrier. In this way, a region where multiple occupancies (MO) are forbidden is found. We demonstrate that such a state can be *distilled* from the incident wave packet, using both repulsive and (rather unexpectedly) attractive localized interactions. Furthermore, our analysis reveals that the distillation effect, induced by the lattice's band structure, features its most pronounced form, i.e., the total MO reflection, at relatively small interaction strengths, and it is not essentially affected by variation of the potential tilt which drives the incident wave packets.

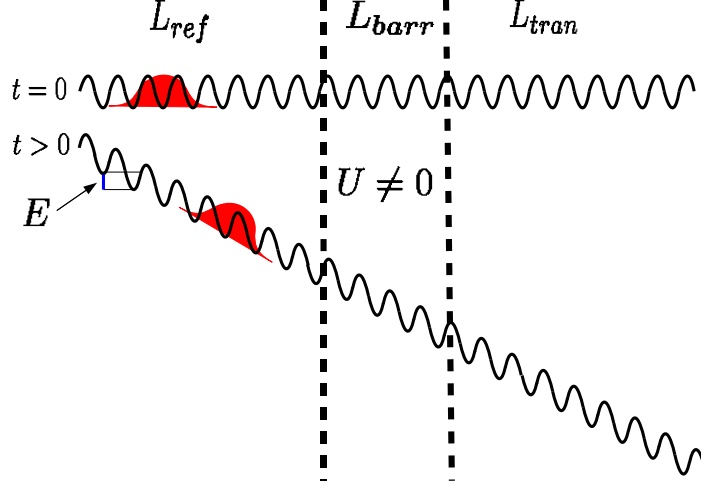


FIG. 1: The setting under the consideration. At $t = 0$, a bosonic wave packet is placed at the edge of the left part of the lattice, of size L_{ref} (in terms of the number of the OL sites), into which a part of the wave packet is *reflected* after the collision with the interaction zone ($U \neq 0$). At $t > 0$, the evolution of the input is governed by Hamiltonian (1), with tilt E driving the particles towards the central interaction zone (nonlinear *barrier*) of size L_{barr} . Adjacent to it on the right-hand side, is a part composed of L_{tran} OL sites, into which *transmitted* particles will move.

THE MODEL

We study the evolution of an initially localized bosonic wave packet moving in a one-dimensional (1D) tilted OL, with onsite interaction acting in a finite region (“barrier”) of size L_{barr} (measured in terms of the OL sites), where a part of incident waves may be trapped in the case of the attractive interaction, see Fig. 1. At $t = 0$, we place a Gaussian wave packet near the left edge of the whole lattice. Experimentally, the initial packet may be created by a very tight harmonic-oscillator trap, initially applied at the same spot, which is subsequently lifted. Potential tilt E can be produced and tuned by applying dc magnetic field along the vertical direction, with a gradient along the OL, its effect being to induce the accelerated motion of atoms towards the center, where a zone representing the nonlinear scatterer [26, 27, 29] is composed of a finite number of sites carrying onsite interaction strength ($U \neq 0$).

Spatially nonuniform interactions in ultracold atomic gases were recently realized in experiments [30–32], with the help of the Feshbach resonance controlled by inhomogeneous external fields. These results motivate the consideration of various settings based on effective nonlinear potentials [26, 27, 29, 33–36], which includes the prediction of one-dimensional quantum solitons in the Bose-Hubbard (BH) model with the strength of the onsite repulsive interaction ($U_i > 0$) growing with the distance from the center, $|i|$, at any rate faster than $|i|$ [37]. On the other hand, it was shown in detail in the context of another physical setting in Ref. [29] that a confined interaction zone, extending over the width corresponding to a few OL sites, can be induced by means of the optical Feshbach resonance controlled by a laser beam shone onto the lattice in the perpendicular direction.

Here we consider the evolution of the atomic condensate governed by the following Hamiltonian of the Bose-Hubbard (BH) type:

$$H = -J \sum_{i=1}^L (b_i^\dagger b_{i+1} + b_{i+1}^\dagger b_i) + \frac{U}{2} \sum_{i=L_{\text{ref}}+1}^{L_{\text{ref}}+L_{\text{barr}}} n_i(n_i - 1) - E \sum_{i=1}^L i n_i, \quad (1)$$

where b_i (b_i^\dagger) is the bosonic annihilation (creation) operator for an atom at the i -th site in the lattice of total length L , and n_i is the atomic population at the site. The hopping of atoms between nearest lattice sites is controlled, as usual, by the respective probability J , which sets scales for energy and time in the present system (i.e., $J = 1$ is set below), E is the potential tilt, and U the strength of the two-body interaction at those sites where it is present, i.e., $L_{\text{ref}} + 1 \leq i \leq L_{\text{ref}} + L_{\text{barr}}$. Since we apply the interaction in a small part of the lattice, it is relevant to distinguish three different regions: the left region with L_{ref} sites, into which the incident atoms are reflected, the central region of the nonlinear barrier with L_{barr} sites, and the right region with L_{tran} sites, into which the atoms

may be transmitted. Thus, the total number of sites in the lattice, which as a whole is embedded into a potential box, is $L = L_{\text{ref}} + L_{\text{barr}} + L_{\text{tran}}$, as shown in Fig 1.

To estimate a possibility of the experimental implementation of the proposed setting in ultracold gases, it is relevant to refer to recent experimental work [38], which used cesium atoms in the hyperfine ground state, $|F = 3, m_F = 3\rangle$, for realizing regular and chaotic regimes of the superfluid flow in tilted OLs, created by laser beams with wavelength $\lambda = 1.0645 \mu\text{m}$, with the corresponding depth equal to 7 recoil energies ($E_{\text{recoil}} = 1.325 \text{ kHz}$). This value of the depth translates into the atom's hopping rate $J = 52.3 \text{ Hz}$. Further, the scattering length $a_s = 21.4 a_0$ corresponds to the onsite interaction strength $U = 102 \text{ Hz}$, which, by means of the Feshbach resonance, could be increased up to $U = 533 \text{ Hz}$. Thus, the setting made it possible to easily realize values of the main control parameter, U/J , ranging between 2 and 5. Values of this parameter which are essential to the results reported below are virtually the same, $2 < U/J < 6$. The potential ramp was created in Ref. [38] using a combination of gravity and magnetic-field gradient, with values up to $\nabla B = 31.1 \text{ G/cm}$. This method makes it possible to readily adjust values of E/J to values relevant to the present analysis, which are $0.1 < E/J < 0.5$, see below.

In addition to atomic Bose-Einstein condensates (BECs), the same BH system may be implemented as a quantum-optics model of an array of evanescently coupled parallel waveguides [39] (possibly, photonic nanowires [?]). In that case, the localized interaction zone can be created by means of selectively doping the respective guiding cores by a material which resonantly enhances the Kerr nonlinearity [40], while the potential ramp can be used by tapering individual cores. In the optics model, the evolution variable, t , is replaced by the propagation distance, z . Typically, the hopping rate corresponds to the inter-core coupling length $J^{-1} \lesssim 1 \text{ cm}$, which makes it necessary to have the nonlinearity length as short as $U^{-1} \sim 2 \text{ mm}$. This value is challenging, but the use of the resonantly enhanced nonlinearity may make it possible.

NUMERICAL RESULTS

We report numerical results obtained by means of the t-DMRG technique [41] using 350 DMRG states in the time-evolution calculations and time step $\Delta t = 0.01$ (it was checked that taking smaller Δt does not affect the results). We simulated the system with $L = 20$ lattice sites and a variable number N of bosons, fixing the corresponding sizes in Eq. (1) as $L_{\text{ref}} = L_{\text{tran}} = 8$ and $L_{\text{barr}} = 4$. Although the total size used here, $L = 20$, is relatively small, it is comparable with that in experimentally realized systems [42]. It can be checked that the increase of L and, accordingly, of L_{ref} , L_{barr} , L_{tran} affects only characteristic time scales of the dynamical results reported below, but does not essentially alter outcomes of the scattering.

The Flat Repulsive Barrier

Usually, reflection and transmission of wave packets is revealed by tracking expectation values $\langle n_i \rangle$ of the density profile with respect to the evolving many-body quantum state, $|\psi(t)\rangle$. Note that $\langle n_i \rangle$ can be precisely measured in the experiment, by means of the recently developed in-situ imaging technique [43, 44]. The Gaussian shape of $\langle n_i \rangle$ at $t = 0$ is localized on five lattice sites populated by $N = 8, 10, 12$ bosons, respectively, in the first, second and third row of Fig. 2. Once at $t > 0$ the bosons are free to move toward the central part of the system, the initial Gaussian density profile is deformed [45], and its actual shape depends on N , as is evident in the first column of Fig 2.

Figures 2a), d) and g) show typical quantum-reflection effects for $E = 0.3$ and $U = 6.0$. Indeed, it is seen that, as the bosons approach the interaction zone with $U \neq 0$ [46], a large fraction of them bounce back, with only a small part being able to pass L_{barr} . At the first glance, this behavior is similar to the one induced by the usual linear potential barrier, see, e.g., Ref. [25]. However, a crucial difference is that the *nonlinear* (interaction-induced) barrier in our setting acts only on two- and many-body states. Therefore, it is necessary to distinguish between the SO and MO scattering behaviors. To this end, we define two operators acting on the many-body quantum state, $|\psi(t)\rangle$. One operator counts SO sites, with occupancy $\langle n_i \rangle \leq 1$:

$$n_i^s |\psi(t)\rangle = \alpha |\psi(t)\rangle \quad \text{with} \quad \alpha = \langle n_i \rangle \quad \text{if} \quad \langle n_i \rangle \leq 1, \quad \text{and} \quad \alpha = 0 \quad \text{if} \quad \langle n_i \rangle > 1. \quad (2)$$

The operator counting MO sites is $n_i^p = n_i(n_i - 1)/2$, which acts according to

$$n_i^p |\psi(t)\rangle = \beta |\psi(t)\rangle \quad \text{with} \quad \beta = 0 \quad \text{if} \quad \langle n_i \rangle \leq 1, \quad \text{and} \quad \beta = \langle n_i(n_i - 1) \rangle / 2 \quad \text{if} \quad \langle n_i \rangle > 1. \quad (3)$$

Thus we can separately take into account sites where the interaction, if present, is effective, i.e. $\langle n_i^p \rangle \neq 0$, and where it is not, i.e., $\langle n_i^s \rangle \neq 0$. In the second and third columns of Fig. 2, respectively, we show the evolution of the expectation

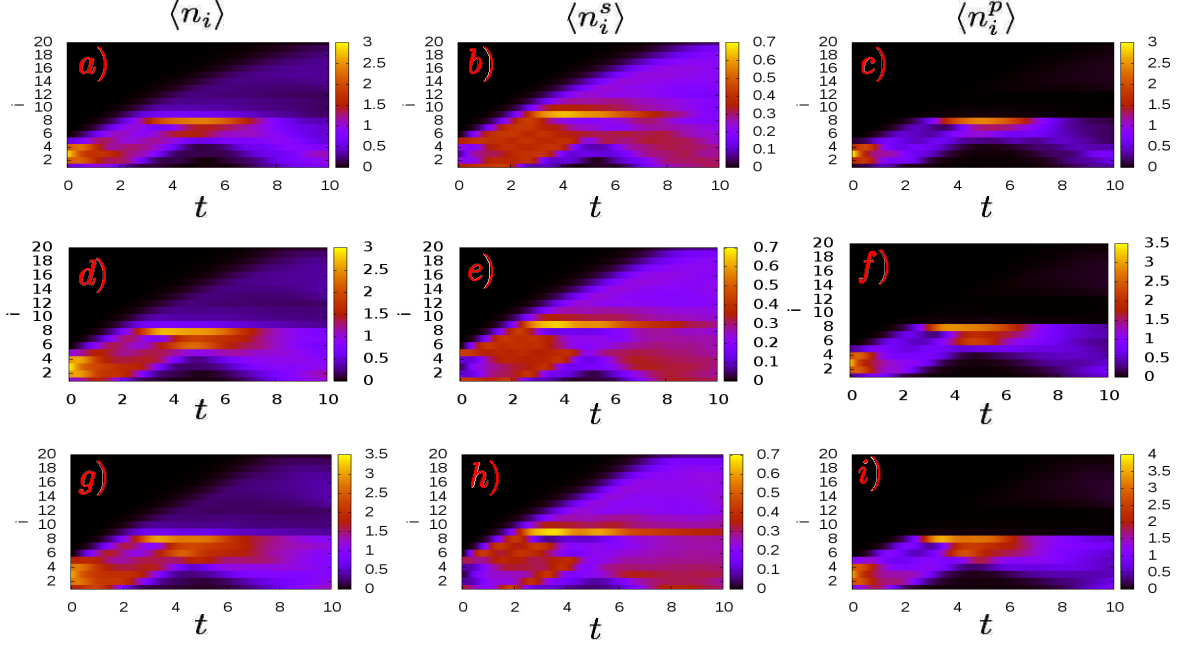


FIG. 2: The first, second and third columns show the evolution of $\langle n_i \rangle$, $\langle n_i^s \rangle$, and $\langle n_i^p \rangle$, respectively. The single- and multiple-occupancy expectation values, $\langle n_i^s \rangle$ and $\langle n_i^p \rangle$, are produced by the operators defined in Eqs. (2) and (3), respectively. They are evaluated in the system with $N = 8, 10$, and 12 bosons, in the first, second and third rows, respectively. All the results refer to a lattice with $L = 20$ sites, with N bosons placed at $t = 0$ on 5 lattice sites. The other parameters are $L_{\text{ref}} = L_{\text{tran}} = 8$, $L_{\text{barr}} = 4$, $U = 6.0$, and $E = 0.3$.

values of operators n_i^s and n_i^p . While it is evident from Figs. 2b), e), and h) that the SO, represented by $\langle n_i^s \rangle$, freely passes the nonlinear barrier, Figs. 2c), f), and i) make it clear that the MO, represented by $\langle n_i^p \rangle$, bounces back from it. More precisely, we notice that, after an initial decrease due to the propagation in the non-interaction regime, $\langle n_i^p \rangle$ consistently grows at the right edge of L_{ref} at intermediate times. The accumulation of the MO is followed by its nearly complete rebound. On the other hand, the SO features the behavior reverse to that of $\langle n_i^p \rangle$ in the L_{ref} section of the lattice. In particular, dissociation (formation) of the MO is coupled to the increase (decrease) of $\langle n_i^s \rangle$.

The crucial point is the behavior of the bosons inside the central interaction zone, where, on the contrary to the MO, the SO can evidently reside. This fact is a drastic difference with respect to the usual settings, with a linear-potential barrier acting at the single-particle level. Thus, as already stated, the quantum transmission observed in Figs. 2a), d), and g) is totally accounted for by the SO motion. In other words, the interaction zone acts as a *quantum filter*, which sends all the occupancies with $\langle n_i \rangle > 1$ back, and lets those with $\langle n_i \rangle < 1$ pass. In this way, the interaction zone, cleared of the MO, displays an effective hard-core on-site repulsion, with bosonic particles emulating fermions. A quantum gas where the pair- and multiple-occupations are forbidden due to the interaction is usually associated to the appearance of the Tonks-Girardeau (TG) regime. The latter was originally predicted in a configuration preserving the Galilean invariance [47–49], but it has later been demonstrated both theoretically [50] and experimentally [51] that the presence of a lattice preserves the main features of the TG gas. Noticeably, in Fig. 2 the hard-core constraint is generated for all considered values of the boson number, N . The latter fact signals that the interaction strength, U , is responsible for the filtering effect. To check the efficiency of the filter, in Fig. 3 we plot densities which are, respectively, the observation values of n_i , n_i^p and n_i^s , averaged over three different parts of the lattice, $L_{r,t,t} \equiv \{L_{\text{ref}}, L_{\text{barr}}, L_{\text{tran}}\}$, for different values of the interaction strength, U :

$$\rho = L_{r,b,t}^{-1} \sum_{L_{r,b,t}} \langle n_i \rangle, \quad \rho_p = L_{r,b,t}^{-1} \sum_{L_{r,b,t}} \langle n_i^p \rangle, \quad \rho_s = L_{r,b,t}^{-1} \sum_{L_{r,b,t}} \langle n_i^s \rangle \quad (4)$$

It is clearly seen in Fig. 3 that, in the course of the evolution the value of ρ_p is conspicuously different from zero in region L_{barr} only for a relatively weak interaction strength, namely, $U = 2$. Once a stronger interaction acts in L_{barr} , the MO density practically vanishes. As a result, at intermediate values of time, a gas composed of the SO is stabilized

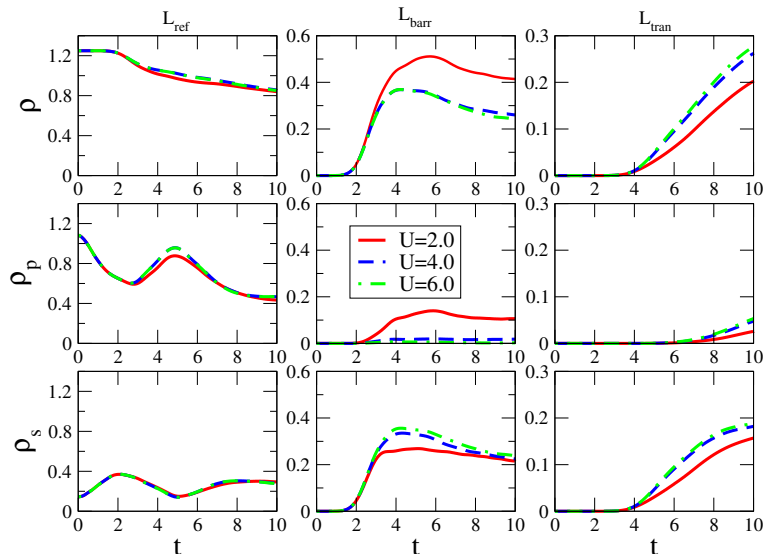


FIG. 3: The three rows display, respectively, the evolution of average densities of the total number of bosons, SO (single occupancy), and MO (multiple occupancy), in the three sections of the lattice, which are defined as per Eq. (4). The three columns refer to sections L_{ref} , L_{barr} and L_{tran} , as indicated in the top line. The data were collected for $N = 10$ bosons and $L = 20$ sites, with N bosons placed, at $t = 0$, on 5 lattice sites. The other parameters are $L_{\text{ref}} = L_{\text{tran}} = 8$, $L_{\text{barr}} = 4$, $E = 0.3$, and different values of U , as indicated in the figure.

in the distilled form inside the interaction zone. Obviously, the number of particles approaching the barrier does not depend on the interaction strength present in L_{barr} , as is evident in the first column of Fig. 3. In the same time, once the interaction capable to support the quantum filtering is applied in L_{barr} , the value of ρ_s becomes independent of the interaction strength U . This is confirmed by the fact that in Fig. 3 we see that, for $U = 4$ and 6 , ρ_p is actually zero in region L_{barr} , hence ρ_s has the same value for these two interaction strengths. As seen in the third column of Fig. 3, this aspect has its consequences also in the behavior of bosons in region L_{tran} . Indeed, the filtering process allows a larger number of bosons to enter L_{tran} , which means that, effectively, the dynamically induced hard-core constraint increases the speed of the particles. In particular, our measurements yield $\rho(U = 4, 6)/\rho(U = 2) \approx 1.25$ at $t = 10$. Interestingly this larger amount of particles allows the formation of higher SO and MO alike, see values of ρ_s and ρ_p in the third column of Fig. 3.

The Flat Attractive Barrier

The quantum reflection of the MO might seem a rather obvious consequence of the repulsive nature of the interaction. For this reason, it is interesting to consider the system with attractive interactions, i.e., $U < 0$, too. The analysis of static configurations for $U < 0$ and relatively large $|U|$ has previously revealed collapsed states, see Refs. [27, 52] and references therein. This fact suggests that MO may not bounce back from the interaction zone, L_{trap} , and get partly trapped in it. Nevertheless, Fig. 4, which displays the same characteristics of the dynamical scattering as in Fig. 3, but for $U < 0$, shows that this *does not happen* – in fact, the self-attraction zone does not accumulate the MO. Actually we observe that this system again stabilizes an effectively “distilled” quasi-TG state in this zone, although with a higher density than in the case of $U > 0$.

The approximate symmetry between the cases of $U > 0$ and $U < 0$, revealed by the comparison of Figs. 3 and 4, agrees with findings of Ref. [53], where a similar symmetry was discovered in the transport of fermion atoms. In the present contexts, it is related to properties of the energy spectrum of lattice bosons, which demonstrates the symmetry with respect to $U \leftrightarrow -U$. Moreover, the consideration of the attractive interaction helps one to understand how the present BH model gives rise to the quantum filtering, distillation, and rebound effects. First, it is obvious that, in either case, the system conserves the total energy (along with the total number of bosons). Further, the band structure produced by the OL imposes a limitation on possible values of the kinetic energy. In fact, the formation of MO in the interaction zone would induce energy variation that cannot be supported by the system in which any gain/loss in the potential energy must be converted into the opposite change of the kinetic energy. A precise many-body quantification

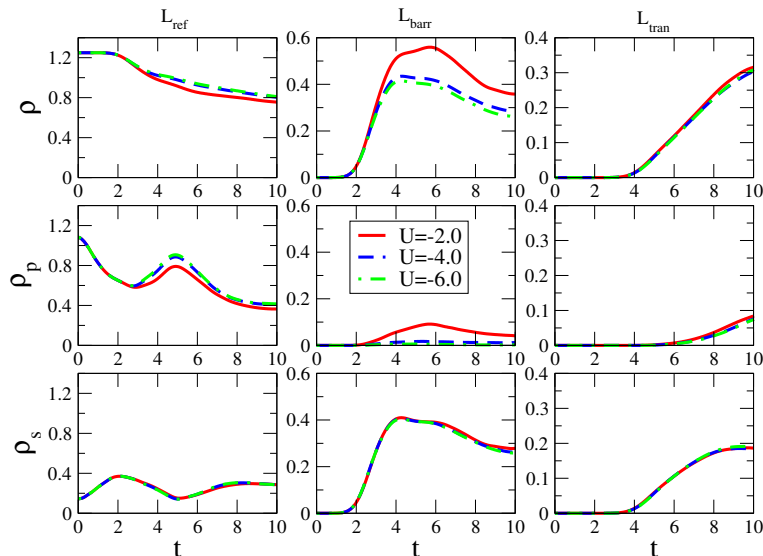


FIG. 4: The same as in Fig. 3, but for the system with the attraction ($U < 0$) acting in the interaction zone (L_{barr}).

of this effect is a very hard problem, due to the non-integrability of eq. 1. Nevertheless, arguments regarding the two- [7–9] and three-body [54] bound states may be sufficient to explain many significant dynamical quantum effects in 1D lattice systems [7–9, 55]. In our case, the derivation of the two- and three-body energy spectrum is substantially complicated by the presence of the tilted potential. Nevertheless, the same energy arguments make it possible to explain the above-mentioned effect.

Actually, the rebound of the MO bosonic component from the self-attraction region, observed in Fig. 4, is alike to the commonly known effect of the partial reflection of an incident wave from a quantum-mechanical potential well [56], and also to the possibility of the rebound of a moving soliton from a potential well in the nonlinear model [57].

A Linearly Shaped Repulsive Barrier

All the results presented above refer to a configuration where the bosons are subject to spatially uniform interactions in region L_{barr} . A essential issue is whether a barrier with spatially inhomogeneous interactions gives rise to similar filtering effects.

In Fig. 5 we show the behavior of $\langle n_i^p \rangle$, evaluated at different times in region L_{barr} in the system with the interaction strength growing linearly with the distance. More precisely, we study a configuration where the bosons are subject to the site-dependent interaction $U(i)$, with minimum value U_{min} at site $i = 9$, and maximum strength U_{max} at $i = 12$, i.e. $U(i) = U_{\text{min}}(i - 8)$. As might be expected, it is observed in Fig. 5 a), corresponding to $U_{\text{min}} = 0.5$, that such a weak potential is not able to support any filtering. Noticeably, at site $i = 12$, where the strength is $U(i = 12) = 2$, we find that $\langle n_i^p \rangle$ has the same value of ρ_p as evaluated in region L_{barr} in Fig. 3 for $U = 2$ [58]. A similar feature is shown in Fig. 5 b), where $U_{\text{min}} = 1$. Here we note that, at site $i = 10$, where $U(10) = 2$, we again find the same value of ρ_p , averaged over L_{barr} , as in Fig. 3 for $U = 2$. Moreover, it is relevant to point out that the only site where MO is actually forbidden is the point where $U(i = 12) = 4$, again in agreement with Fig. 3 for $U = 4$. Finally, the same correspondence with Fig. 3 is observed in in Fig. 5 c), where $U_{\text{min}} = 2$. Here, the strong interaction produces filtering effects at all sites but $i = 9$, where the local interaction strength is not strong enough, $U(9) = 2$. Notice that the number of particles and single-/multiple-occupations at $i > 12$ is exactly the same as in the case of the flat barrier. In particular, the state at $i > 12$ for $U_{\text{min}} = 0.5$ is exactly the same as that observed in column 3 of Fig. 3 (the red curve).

Finally, we make conclusions for the present case. First, we conclude, as expected, that the only ingredient generating the filtering is the strength of the interaction, but not its spatial distribution. Moreover, the comparison of Figs. 5 and 3 makes it clear that the size of the interaction zone does not play any role in the generation of the effective hard-core constraint on the MO. More precisely, the larger is the number of sites with sufficiently strong interaction, the broader is the region where the effective hard-core repulsion is present.

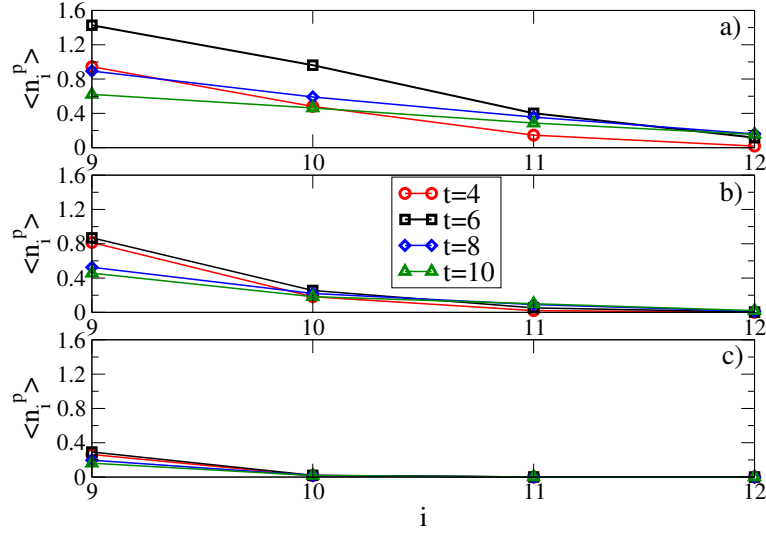


FIG. 5: The expectation value of $\langle n_i^p \rangle$ in region L_{barr} , namely, at sites $i = 9, 10, 11, 12$, in the system with $N = 10$ bosons initially placed on 5 lattice sites, and $E = 0.3$. The local interaction strength, $U(i) = U_{\min} \cdot (i - 8)$, grows linearly with the distance, with slope $U_{\min} = 0.5, 1.0$, and 2.0 in a), b) and c), respectively.

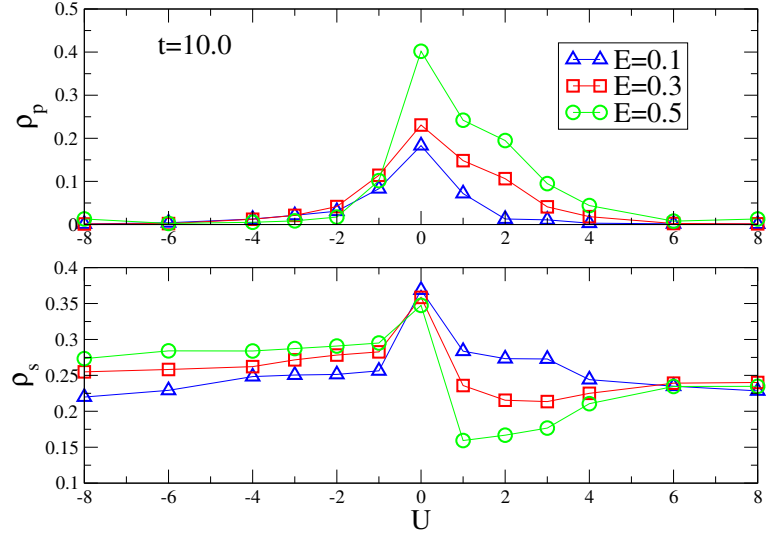


FIG. 6: Average MO and SO densities, ρ_p and ρ_s , in the interaction zone, defined as per Eq. (4) (with $L_{r,t,t} = L_{\text{barr}}$), taken at $t = 10$, as functions of the interaction strength U , at different fixed values of the potential tilt, E . Initially, $N = 10$ bosons are placed on 5 lattice sites.

Different Initial Configurations

As pointed out above, the energy considerations determine the filtering and reflection effects outlined above. Actually, the energy of the initial state in eq. (1) depends on several parameters, such as the potential tilt, E , the spatial extension of the wave packet at $t = 0$, and the number of bosons, N , which is the crucial quantity controlling the effects described above. For this reason, it is relevant to explore how different initial configurations affect our findings. As clearly seen in Fig. 1, a small variation of N does not bring any conspicuous variation in the filtering properties. A different role is played by E . The respective results are displayed in Fig. 6, where we plot the average MO and SO densities, ρ_p and ρ_s , in the interaction zone for different values of E at a fixed evolution time, $t = 10$. The figure clearly shows that the MO density in the interaction zone is conspicuously affected by E only at sufficiently small values of the interaction strength, $|U|$ [59], while ρ_p practically vanishes at larger values of $|U|$.

On the other hand, the average SO density in the interaction zone, ρ_s , shows a weak dependence on E at almost

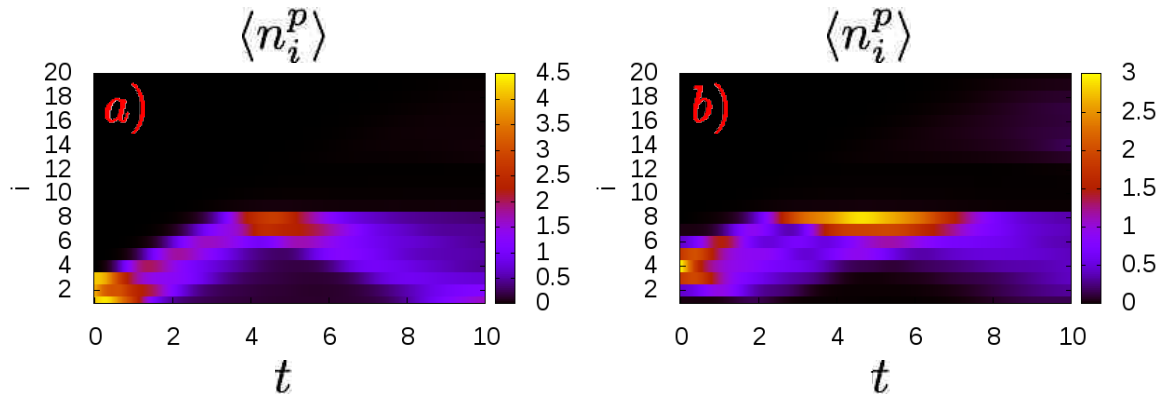


FIG. 7: Evolution of $\langle n_i^p \rangle$ in the system with $N = 10$, $E = 0.3$, and $U = 6$ in the central part of the lattice. *a)* and *b)* refer to a configuration where the initial Gaussian profile is localized over 3 or 7 sites, respectively.

all values of U , as shown in the lower panel of Fig. 6, suggesting that E can be used to adjust the density of the TG state “distilled” in the interaction zone. We thus conclude that the effects of the quantum filtering and MO reflection persist in the present version of the BH system at small and intermediate values of E . On the contrary, the situation becomes trivial at large E , when the potential ramp becomes a dominant factor determining the dynamics of the wave packets. Finally, in Fig. 7 we display the evolution of $\langle n_i^p \rangle$ for wave packets initially localized on different numbers of sites, but with the same number of particles, $N = 10$.

Thus, we infer that the variation induced by a difference in the localization of the initial density profile does not cause any appreciable modification of the physical features described above. Of course, much larger variations in the number of the initially occupied sites may alter the critical value of U which gives rise to the effective hard-core behavior. Nevertheless, we conclude that, due to energy considerations, it is always possible, in the one-dimensional isolated quantum system, to find a critical strength of the interaction able to give rise to the filtering precesses.

CONCLUSION

We have introduced a version of the Bose-Hubbard system composed of two sections which do not carry onsite two-body interactions, with an interaction zone sandwiched between them. The cases of spatially uniform repulsive and attractive interactions, as well as inhomogeneous interactions, were considered. This is a fully quantum counterpart of models with nonlinear potential barriers or wells, that were recently studied in optics and mean-field description of matter waves in atomic BEC. In those contexts, the spatially localized interactions may be induced, respectively, by means of selective doping, or by the Feshbach resonance controlled by an inhomogeneous external field. Using the quasi-exact numerically implemented t-DMRG method, we have considered the scattering problem, where the potential tilt sends a wave packet to collide with the effective nonlinear barrier (interaction zone). The result is that the nonlinear barrier, being transparent to the bosonic-wave component with the onsite SO (single occupancy), induces strong quantum reflection of the MO (multiple-occupancy) bosonic components. These properties make it possible to realize the quantum distillation of the SO component in the interaction zone, which is tantamount to inducing an effective on-site hard-core repulsion. The absence of the MO, which was experimentally demonstrated to be a characteristic feature of the TG state [51, 60], makes it possible to dynamically realize a similar state in the interaction zone of the present system. Furthermore, we have shown that, in contrast to the static configuration, where the hard-core regime occurs for very strong repulsive interaction (while strong attraction may generate a highly excited state in the form of the super-TG gas [61–64]), our dynamical setting makes it possible to reach this hard-core-like regime, using relatively weak repulsion, or even weak attraction (which is an unexpected finding), in the interaction zone. Further investigations are currently in progress, to better characterize this peculiar regime. It has been demonstrated that the predicted results can be implemented using currently available experimental settings.

ACKNOWLEDGMENTS

We appreciate a valuable discussion with M. D. Lukin. This work was supported by MIUR (FIRB 2012, Grant No. RBF12NLNA-002; PRIN 2013, Grant No. 2010LLKJBX). L.B. thanks CNR-INO BEC Center in Trento for CPU time.

-
- [1] Polkovnikov A, Sengupta K, Silva A, and Vengalattore M 2011 *Rev. Mod. Phys.* **83** 863
 - [2] Salasnich L, Parola A, and Reatto L 2002 *Phys. Rev. A* **65** 043614
 - [3] Mateo Muñoz A and Delgado V 2008 *Phys. Rev. A* **77** 013617
 - [4] Cazalilla M A, Citro R, Giamarchi T, Orignac E, and Rigol E 2011 *Rev. Mod. Phys.* **83** 1405 and references therein.
 - [5] Bloch I, Dalibard J and Zwerger W 2008 *Rev. Mod. Phys.* **80** 885
 - [6] Jaksch D, Bruder C, Cirac J I, Gardiner C W, and Zoller P 1998 *Phys. Rev. Lett.* **81** 3108 (1998)
 - [7] Winkler K, Thalhammer G, Lang F, Grimm R, Hecker-Denschlag J, Daley A J, Kantian A, Büchler A P, and Zoller P 2006 *Nature* **441** 853
 - [8] Strohmaier N, Greif D, Jördens R, Tarruell L, Moritz H, Esslinger T, Sensarma R, Pekker D, Altman E, and Demler E 2010 *Phys. Rev. Lett.* **104** 080401
 - [9] Mark M J, Haller E, Lauber K, Danzl J G, Janisch A, Büchler H P, Daley A J, and Nägerl H C 2012 *Phys. Rev. Lett.* **108** 215302
 - [10] Hubbard J 1963 *Proc. Roy. Soc. A* **276** 238
 - [11] Simon J, Bakr W S, Ma R, Tai M E, Preiss M P, and Greiner M 2011 *Nature* **472** 307
 - [12] Meinert F, Mark M J, Kirilov E, Lauber K, Weinmann P, Gröbner M, Daley A J, Nägerl H C 2014 *Science* **344** 1259-1262
 - [13] Kivshar Y S and Agrawal G 2003 *Optical Solitons: From Fibers to Photonic Crystals* Elsevier Science
 - [14] Kartashov Y V, Malomed B A, and Torner L 2011 *Rev. Mod. Phys.* **83** 247
 - [15] Stasiewicz K, Shukla P K, Gustafsson G, Buchert S, Lavraud B, Thide B, and Klos Z 2003 *Phys. Rev. Lett.* **90** 085002
 - [16] Helm J L, Billam T P, and Gardiner S A 2012 *Phys. Rev. A* **85** 05362
 - [17] Martin A D and Ruostekoski J 2012 *New J. Phys.* **14** 043040
 - [18] Cuevas J, Kevrekidis P G, Malomed B A, Dyke P, and Hulet R 2013 *New J. Phys.* **15** 063006
 - [19] Polo J and Ahufinger V 2013 *Phys. Rev. A* **88** 053628
 - [20] Helm J L, Rooney S J, Weiss C, and Gardiner S A 2014 *Phys. Rev. A* **89** 033610
 - [21] Helm J L, Cornish S L, and Gardiner S A 2015 *Phys. Rev. Lett.* **114** 134101
 - [22] Lee C and Brand J 2006 *Eur. Phys. Lett* **73** 321
 - [23] Ernst T and Brand J 2010 *Phys. Rev. A* **81** 033614
 - [24] Marchant A L, Billam T P, Wiles T P, Yu M M H, Gardiner S A, and Cornish S L 2013 *Nat. Commun.* **4** 1865
 - [25] Marchant A L, Billam T P, Yu M M H, Rakonjac A, Helm J L, Polo J, Weiss C, Gardiner S A, Cornish S L *arXiv:1507.04639*
 - [26] Malomed B A and Azbel M Ya 1993 *Phys. Rev. B* **47** 10402
 - [27] Dror N and Malomed B A 2011 *Phys. Rev. A* **83** 033828
 - [28] Maor O, Dror N, and Malomed, B A 2013 *Opt. Lett.* **38** 5454 (2013)
 - [29] Sakaguchi H and Malomed B A 2016 *New J. Phys.* **18** 025020
 - [30] Bauer D M, Lettner M, Vo C, Rempe G, and Dürr S 2009 *Nature Phys.* **5** 339.
 - [31] Yamazaki R, Taie S, Sugawa S, and Takahashi Y 2010 *Phys. Rev. Lett.* **105** 050405
 - [32] Clark L W, Ha L-C, Xu C-Y, and Chin C 2015 *Phys. Rev. Lett.* **115** 155301
 - [33] Maytevarunyoo T, Malomed B A, and Dong G 2008 *Phys. Rev. A* **78**, 053601)
 - [34] Borovkova O V, Kartashov Y V, Malomed B A, and Torner L 2011 *Opt. Lett.* **36** 3088
 - [35] Borovkova O V, Kartashov Y V, Torner L, and Malomed B A 2011 *Phys. Rev. E* **84** 035602(R)
 - [36] Gligorić G, Maluckov A, Hadzievski L, and Malomed B A 2013 *Phys. Rev. E* **88** 032905
 - [37] Barbiero L, Malomed B A, and Salasnich L 2014 *Phys. Rev. A* **90** 063611
 - [38] Meinert F, Mark M J, Kirilov E, Lauber K, Weinmann P, Grobner M, and Näger H C 2014 *Phys. Rev. Lett.* **112** 193003
 - [39] Krimer D O and Khomeriki R 2011 *Phys. Rev. A* **84** 041807
 - [40] Hukriede J, Runde D, and Kip D 2003 *J. Phys. D* **36** R1.
 - [41] White S R and Feiguin A E 2004 *Phys. Rev. Lett.* **93** 076401; White S R and Feiguin A E 2005 *Phys. Rev. B* **72** 020404(R)
 - [42] Fukuhara T, Schauss P, Endress M, Hild S, Cheneau M, Bloch I, and Gross C 2013 *Nature* **502** 76
 - [43] Bakr W S, Gillen J I, Peng A, Foelling S, Greiner M 2009 *Nature* **462** 74
 - [44] Sherson J F, Weitenberg C, Endres M, Cheneau M, Bloch I, Kuhr S 2010 *Nature* **467** 68
 - [45] In a tilted lattice the motion of a wave packet with a permanent shape is impossible due to the constrain imposed by the energy conservation.
 - [46] In all the cases shown the $U \neq 0$ term is located only at sites with $i = 9, 10, 11, 12$.
 - [47] Tonks L 1936 *Phys. Rev.* **50** 955
 - [48] Bijl A 1936 *Physica* **4** 329
 - [49] Girardeau M 1960 *J. Math. Phys.* **1** 516

- [50] Cazalilla M A 2003 *Phys. Rev. A* **67** 053606; Cazalilla M A 2004 *Phys. Rev. A* **70** 041604 (R)
- [51] Paredes B, Widera A, Murg V, Mandel O, Fölling S, Cirac I J, Shlyapnikov G W, Hansch T W, and Bloch I 2004 *Nature* **429** 277
- [52] Barbiero L and Salasnich L 2014 *Phys. Rev. A* **89** 063605
- [53] Schneider U, Hackermüller L, Ronzheimer J P, Will S, Braun S, Best T, Bloch I, Demler E, Mandt S, Rasch D, and Rosch A 2012 *Nat. Phys.* **8** 213
- [54] Johnson R, Tiesinga E, Porto J V, and Williams C J 2009 *New J. Phys.* **11** 093022
- [55] Barbiero L, Menotti C, Recati A, and Santos L 2015 *Phys. Rev. B* **92** 180406(R)
- [56] Landau L D and Lifshitz E M 1974 *Quantum Mechanics* (Nauka Publishers: Moscow).
- [57] Ernst T and Brand J 2010 *Phys. Rev. A* **81** 033614
- [58] Note that we are here referring to the value of $\langle n_i^p \rangle$ at the i -th site. It actually corresponds to having the barrier with interaction constant $U = 2$ on one lattice site. For this reason, we have $\langle n_i^p \rangle = \rho_p$ following the definition of 4.
- [59] Actually we observe that the value of ρ_p is more affected by U in the case of the repulsive interaction.
- [60] Kinoshita H, Wenger T T, and Weiss D S 2004 *Science* **305** 1125
- [61] Chen S, Guan L, Yin X, Hao Y I, and Guan X M 2010 *Phys. Rev. A* **81** 031609
- [62] Muth D and Fleischhauer M 2010 *Phys. Rev. Lett.* **105** 150403
- [63] Girardeau M D and Astrakharchik G E 2012 *Phys. Rev. Lett.* **109** 235305
- [64] Panfil M, De Nardis J, and Caux J-S 2013 *Phys. Rev. Lett.* **110** 125302