Placement and Assignment of Servers in Virtualized Radio Access Networks

Rashid Mijumbi^{*}, Joan Serrat^{*}, Juan-Luis Gorricho^{*}, Javier Rubio-Loyola[‡] and Steven Davy[†] ^{*}Universitat Politècnica de Catalunya, 08034 Barcelona, Spain

[‡]CINVESTAV, Tamaulipas, Mexico

[†]Telecommunications Software and Systems Group, Waterford Institute of Technology, Ireland

Abstract—The virtualization of Radio Access Networks (RANs) has been proposed as one of the important use cases of Network Function Virtualization (NFV). In Virtualized Radio Access Networks (VRANs), some functions from a Base Station (BS), such as those which make up the Base Band Unit (BBU), may be implemented in a shared infrastructure located at either a data center or distributed in network nodes. For the latter option, one challenge is in deciding which subset of the available network nodes can be used to host the physical BBU servers (the placement problem), and then to which of the available physical BBUs each Remote Radio Head (RRH) should be assigned (the assignment problem). These two problems constitute what we refer to as the VRAN Placement and Assignment Problem (VRAN-PAP). In this paper, we start by formally defining the VRAN-PAP before formulating it as a Binary Integer Linear Program (BILP) whose objective is to minimize the server and front haul link setup costs as well as the latency between each RRH and its assigned BBU. Since the BILP could become computationally intractable, we also propose a greedy approximation for larger instances of the VRAN-PAP. We perform simulations to compare both algorithms in terms of solution quality as well as computation time under varying network sizes and setup budgets.

Keywords—network function virtualization, server placement, resource assignment, virtualized radio access networks.

I. INTRODUCTION

The telecommunications sector continues to be faced with an apparent insatiable demand for higher data rates by subscribers. This explosive traffic demand is forecast to continue doubling every year to 2020 [1]. To keep up with this demand, new infrastructure is often needed, which leads to high CAPital EXpenses (CAPEX) and OPerating EXpenses (OPEX) for Telecommunication Service Providers (TSPs). However, due to competition both against each other and from services provided over-the-top (OTT) on their data channels, TSPs cannot respond to the increases in CAPEX and OPEX with increased subscription fees. This has significantly reduced profitability, and forced TSPs to find new ways of expanding the capacity of their networks while still remaining profitable [2]. These new solutions need to identify parts of the network which contribute highly to CAPEX and OPEX, and to find ways of efficiently utilizing their resources.

Evolved Node Bs (eNodeBs) are usually dimensioned so as to be able to handle peak-hour traffic, leading to inefficient resource utilization during non-peak hours, or due to mobility of subscribers [3]. In addition, up to 80% of CAPEX and 60% of OPEX is spent on RANs [3]. These factors have made RANs an important candidate for achieving reduced CAPEX and OPEX through more efficient resource utilization. This can be achieved by employing virtualization technology and network programming to decouple RAN functions from the physical devices on which they run. This is the concept of **nfv, mano!** (**nfv, mano!**) [2], which continues to draw immense attention from not only standardization bodies but also researchers in both industry and academia.

In the proposed VRAN [4], RAN functions such as the BBU – including Base Band Processing (BBP), Media Access Control (MAC), Radio Link Control (RLC), Packet Data Convergence Protocol (PDCP), Radio Resource Control (RRC), Control and Coordinated Multi-Point (CoMP) transmission and reception - can be dispatched to a TSP as an instance of plain software. The left part of Fig. 1 shows the current implementation of a RAN. It can be observed that in a traditional implementation, the RRH in each cell is associated with a dedicated BBU, which is then connected to the Evolved Packet Core (EPC). In the VRAN scenario (the right part of Fig. 1), the servers responsible for the BBU functions are transferred to a shared physical infrastructure and virtualized. They are then connected to the RRHs over front haul links - possibly based on optical fiber. The physical BBU servers may be located at a data center or distributed across the TSP's RAN node locations.

However, despite the promising gains, VRANs present some challenges especially with regard to front haul links, which are not only capital intensive, but also introduce high latency [5]. In order to achieve the gains expected from VRANs, i.e. energy and spectral efficiency, front haul links must be able to provide a high bandwidth, at low capital and operating costs and low latency. To this end, there have been efforts to enhance the efficiency of sharing the constrained and expensive front haul resources [5], [6], [7]. However, to the best of our knowledge, all current approaches assume that the physical BBU servers have already been setup, and RRH sites assigned to them. The total number of physical BBU servers required to serve the whole RAN, together with their location relative to the RRH sites they serve is important since it does not only determine costs of server and front haul link deployment and maintenance, but also the resulting latency between each RRH and its assigned BBU server. Therefore, the design of efficient placement and assignment algorithms is an important initial step towards achieving the expected CAPEX and OPEX gains, as well ensuring that the resulting latency is acceptable.

In this paper, we propose algorithms for placing BBU servers and assigning RRH sites to them. In particular, we consider a TSP that already has an existing topology of BSs. To virtualize the RAN, the TSP should determine a subset of its

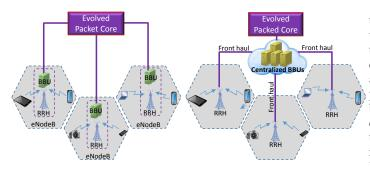


Fig. 1. Virtualization of LTE Radio Access Networks

existing network nodes where physical BBUs may be placed. In addition, for each of the RRHs at sites where no physical BBU has been placed, we should assign them to one of the placed BBUs. These two problems constitute what we refer to as the VRAN-PAP. The placement and assignment should be performed based on a set of constraints. For example, there is a maximum budget which restricts the number of physical BBUs which can be placed. In addition, the assignment should ensure that physical server capacity is not exceeded and that front haul link latency is minimized.

The main contributions of this paper are three-fold: (1) To the best of our knowledge, this is the first attempt to define the VRAN-PAP, (2) a BILP formulation of the VRAN-PAP which may be used for smaller problem instances or where high accuracy is required, and (3) a greedy approximation which may be used to solve larger instances of the VRAN-PAP. Being the first foray into defining, formulating and solving of the VRAN-PAP, we hope that the proposed algorithms may be used as benchmarks for future work in the same area.

The rest of the paper is organized as follows: We discuss related work in section II before describing the VRAN-PAP in section III. In section IV, we formulate the VRAN-PAP as a BILP and propose a greedy approximation for it in section V. The two algorithms are evaluated and discussed in Section VI, and the paper concluded in Section VII.

II. RELATED WORK

To be able to capture both the maximum number of BBU servers, cost and latency objectives, the VRAN-PAP defined in this paper involves a non-trivial integration of ideas from both the Maximal Covering Location Problem (MCLP) [8] as well as the Capacitated Facility Location Problem (CFLP) [9]. It may also be reduced to the classical Bin Packing Problem (BPP) [10]. However, in VRAN, front haul links will have costs that must be considered. In addition, compared to each of the above problems, the VRAN-PAP presents more design considerations such as cost, scalability, latency and resource utilization efficiency. These considerations do not only provide an extra degree of freedom which may be used to align the solution towards specific NFV objectives (such as dynamic resource scaling), but also increase the complexity of the problem.

The management of resources in Centralized Radio Access Networks (CRANs) has been considered in [11], [12], where the problem is formulated as an optimization problem with varying objectives and solved using different approaches. Yegui et al. [13] apply a decision-theoretic framework to the

topology configuration and rate allocation problem in CRAN with the objective of optimizing the end-to-end performance of the users, while Yuanming et al. [14] propose a framework to design a "green Cloud-RAN". They formulate the problem as a joint RRH selection and power minimization beamforming problem, and solve it using both greedy and group sparse beamforming algorithms. FluidNet [15] is a framework for dynamically re-configuring the front haul of a CRAN to meet the dual objective of improved RAN performance with reduced resource usage in the BBU pool. While this is not an exhaustive list of all proposals with regard to resource management in CRANs, we note that unlike our proposal these approaches are mainly focused on either front haul or back haul resource allocation and not the placement of servers that creates these resources in the first place.

The placement of servers in VRANs is related to the Function Placement Problem (FPP) [2]. The FPP involves the need to determine on to which physical resources (servers) network functions are *placed*, and be able to move functions from one server to another for such objectives as load balancing, energy saving, recovery from failures, etc. The FPP can be formulated as an optimization problem, with a particular objective. Such an approach has been followed by [16], [17], [18]. Since optimal solutions could become intractable, some authors [2], [19], [20] have proposed heuristics for the same purpose. Similarly, Rappaport et al. [21] formulate an optimization problem based on the soft-CFLP with the objective of placing applications and their related data over a cloud infrastructure. Finally, the placement of servers is related to Virtual Data Center Embedding (VDCE) [22] and Virtual Network Embedding (VNE) [23], [24], [25], [26], [27], [28], [29], both of which are well studied problems. With regard to VDCE, most current approaches such as [30], [31] focus on resource sharing through mapping Virtual Machines (VMs) to physical servers with the aim of improving server resource (e.g., CPU, memory and disk) utilization, and maximizing the number of mapped VMs. Similarly, VNE deals with mapping nodes and links of a Virtual Network (VN) onto nodes and and links in a Physical Network (PN), with the objective of embedding as many VNs as possible onto a given substrate.

III. PROBLEM DESCRIPTION

The VRAN-PAP considered in this paper is represented in Fig. 2. In the figure, a number of RRH sites are grouped together, as represented by cells with the same color. All RRH sites in a given group are *assigned* to a physical BBU server *placed* in one of the cells in that group. As an example, it can be seen from the figure that cells 1, 2, 3 and 4 share a common BBU server located in cell 3. For this group of RRHs, there are front haul links from cells 1, 2 and 4 to cell 3. In what follows, we propose a representation of the three main components of the scenario shown in Fig. 2.

A. RRH Sites

We consider a RAN with a set I of RRH sites that must be served by another set J of BBU servers, where $|J| \leq |I|$. The location of each RRH site $i \in I$ is given by $P_i(x, y)$, where x may be the latitude, and y the longitude. Each RRH site $i \in I$ provides service to U_i associated User Equipments (UEs) whose combined average processing requirements are

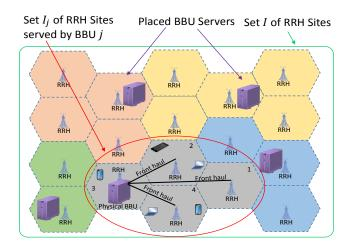


Fig. 2. Placement and Assignment Problem Representation

 δ_i . For each RRH site, we define a maximum desired level of latency τ_i , which gives a measure of the desired maximum distance from the RRH to the BBU.

B. BBU Servers

Due to budget restrictions, we consider that a TSP is able to set up a maximum of $p = |J| \leq |I|$ physical BBU servers to serve all the RRH sites in the RAN. Each physical server $j \in J$ has a maximum processing capacity of η_j . This maximum processing capacity is aimed at reflecting the fact that in practice, we would not be able to have a physical BBU server (or multiples of them in a single location) with unlimited processing capacity. Placing a physical BBU $j \in J$ involves a cost of f_j , which may be defined as a linear-cost function shown in (1). The cost is composed of two parts: a fixed initial cost u_j which takes care of the fixed investments such as space and installations, and a marginal/incremental cost v_j per unit of the processing capacity installed at the BBU server.

$$f_j = u_j + v_j \eta_j \tag{1}$$

Each BBU server is located at the site of one of the RRHs. Each subset $I_j \subseteq I$ of RRH sites is served by a single BBU server j located in one of the RRH sites.

C. Front Haul Links

Each RRH site *i* is connected to the corresponding BBU server *j* by a front haul link $l_{ij} \in L$, where *L* is the set of all front haul links. Each front haul link $l_{ij} \in L$ has a latency t_{ij} , which is dependent on the distance d_{ij} between the site *i* and the server *j* and the speed of signals in the transport medium used. The cost of setting up a front haul link between a site *i* and a physical server *j* is c_{ij} , and is defined as a linear combination of an initial fixed cost ω_{ij} and a variable part dependent on the bandwidth B_{ij} required on the link as shown in (2). In turn, we define the bandwidth B_{ij} required for a front haul link between BBU *j* and RRH *i* as being directly related to the processing requirements δ_i of the RRH site, and is hence given by $B_{ij} = \gamma \delta_i$, where γ and χ are a constants.

$$c_{ij} = \omega_{ij} + \chi B_{ij} \tag{2}$$

TABLE I. SUMMARY OF PROBLEM PARAMETERS AND DECISION VARIABLES

Symbol	Description
$i \in I$	Index for the set of RRHs sites that must be served
$j \in J$	Index for the set of potential BBU servers $(J \leq I)$
p = J	Maximum number of physical BBU servers that may be installed
$\delta_i > 0$	Average processing requirements of all subscribers using the RRH at site i
$\eta_j > 0$	Processing capacity of a physical server placed at location j
$\tau_i > 0$	Desired maximum latency for users using RRH site i
$f_j \ge 0 \in \mathbb{R}_+$	Cost of placing and/or installing a physical server at location \boldsymbol{j}
$c_{ij} \ge 0 \in \mathbb{R}_+$	Cost of establishing the front haul link $l_{ij} \in L$ between RRH i and BBU j
$t_{ij} > 0$	Actual latency for a front haul link $l_{ij} \in L$ connecting RRH i and BBU j
y_j	Binary variable that takes on value 1 if BBU i exists, 0 otherwise
x_{ij}	Binary variable that takes on value 1 if RRH i is assigned to BBU j , 0 otherwise

For a given solution, the maximum latency that any RRH site would experience while communicating with its assigned physical BBU is a measure of the worst possible latency performance of the system.

IV. BILP FORMULATION

A. Definition of Decision Variables

Let y_j be a binary decision variable that takes on a value of 1 if a physical BBU server j should be setup, and 0 otherwise. In addition, we define x_{ij} as a binary variable that takes on value 1 if the RRH site $i \in I$ is assigned to a BBU server $j \in J$. The task is to assign values to all possible occurrences of y_j and x_{ij} , such that both latency and total (server + front haul link) costs are minimized. For ease of reference, we summarize all parameters and decision variables in Table I.

B. Objective

=

minimize
$$\alpha \left(\sum_{j \in J} \left(f_j \times y_j \right) + \sum_{i \in I} \sum_{j \in J} \left(c_{ij} \times x_{ij} \right) \right) + \beta \sum_{i \in I} \sum_{j \in J} \left(t_{ij} - \tau_i \right) x_{ij}$$
(3)

The objective in (3) is to minimize the latency as well as costs. In particular, the first term of the objective gives the total costs of installing the BBU servers, while the second term includes the costs of setting up front haul links between each RRHs and the BBU that serves it. Finally, the last term gives the total deviation of the actual latency from the desired levels between each RRH and the corresponding RRH. While both latency and front haul link cost depend on the length of the link, the motivation of the third term in the objective is that irrespective of cost, it is possible to use it to give better priority QoS to users served by certain RRH sites by defining their desired latencies as being very low, and hence ensuring

that they get served by the closest BBUs. The constants α and β may be used not only to give more importance either to costs or to latency, but also to scale the values of costs to be comparable to those of latency so as to have a meaningful summation.

C. Constraints

1) Placement and Assignment:

$$\sum_{j \in J} x_{ij} = 1 \qquad \forall i \in I \tag{4}$$

$$x_{ij} - y_i \le 0 \qquad \forall i \in I, j \in J \tag{5}$$

Constraint (4) ensures that each RRH is attached to one physical BBU server. This constraint ensures that each RRH is assigned to at least one eligible BBU by creating a front haul link between them. Constraint (5) ensures that a front haul link is created between a RRH site i and a BBU server j, only if j has been placed. Together, constraints (4) and (5) ensure that the required number of BBUs are placed to serve all RRH sites, and that RRHs are only assigned to sites where BBUs have been placed.

2) Resource Capacity and Budget Conservation:

$$\sum_{j \in J} y_j \le p \tag{6}$$

$$\sum_{i \in I} \left(\delta_i \times x_{ij} \right) \le \eta_j \qquad \forall j \in J \tag{7}$$

Constraint (6) ensures that the maximum number of BBU servers does not exceed the budget p, while (7) is a server capacity constraint that ensures that the total processing requirements of all RRHs assigned to a given BBU server do not exceed the actual physical resources installed at the server. Finally, (8) and (9) give the binary domain variables.

3) Domain Constraints:

$$x_{ij} \in \{0, 1\} \qquad \forall j \in J, i \in I \tag{8}$$

$$y_i \in \{0, 1\} \qquad \forall i \in I \tag{9}$$

V. GREEDY APPROXIMATION ALGORITHM

The BILP formulation in (3) - (9) could be solved by using one of the available commercial BILP solvers. However, the formulated BILP can be reduced to some known NP-Hard problems. For example, if we simplify the objective function and eliminate some constraints and variables such as (4), (7) and (8), the resulting sub-problem can be reduced to the MCLP which is known to be NP-hard [8]. By extension, this implies that the much harder BILP in (3) - (9) would be computationally intractable for networks of realistic sizes.

In this section, we propose a Cost-Aware Greedy Algorithm (CAGA) that is more computationally viable for larger instances of the problem. CAGA is aimed at minimizing the combined cost of BBU servers and front

Algorithm 1 CAGA (p, I, J)1: Initialize: x = 0, T = I, Placed BBUs $B = \emptyset$, RRH Assignment $M_{IJ}: I \longrightarrow J$ Sort J in increasing values of initial cost f_i 2: 3: for BBU $j \in J$ do if $(x \leq p) \land (T \neq \emptyset)$ then 4: 5: Sort T in increasing values of front haul cost c_{ii} for RRH $i \in T$ do 6: 7: if $\delta_i < \eta_j$ then if B DoesNotContain j then 8: **BBU Placement**: Add j to B9: 10: x = x + 1end if 11: **RRH Assignment**: $M_{IJ}: i \longrightarrow j$ 12: $\begin{aligned} \eta_j &= \eta_j - \delta_i \\ \text{Remove } i \text{ from } T \end{aligned}$ 13: 14: end if 15: end for 16: end if 17: 18: end for 19: if $T \neq \emptyset$ then 20: Return: Placement and Assignment Failed 21: **else** Return: B, M_{IJ} . 22: 23: end if

haul links. CAGA works as follows: we start by sorting the possible BBU servers in ascending values of the installation cost. For each of the BBUs, we also sort the RRH sites according to the cost of creating a front haul link between the BBU and the RRH. Then, choosing the BBUs with the lowest cost, we assign RRHs to it starting with those with the lowest front haul link cost, until the processing capacity of the server is used up. This is repeated until either all the RRHs have been assigned, or the maximum BBU budget p is reached before assigning all RRHs, in which case the algorithm would have failed to find a feasible solution. The psuedo code for CAGA is shown in Algorithm 1.

Time Complexity: Since the main objective of CAGA is to achieve better time complexity, we now analyze the time complexity of Algorithm 1. Line 2 involves sorting of a vector of size |J|, which has an average computation complexity of O(|J|log|J|) using the quicksort algorithm [32]. The for loop between lines 6 and 16 involves a maximum of 5 operations (on lines 9, 10, 12, 13 and 14) performed a maximum of |I| times, and can therefore be performed in time 5|I|. Line 5 also involves sorting of a vector whose maximum possible size is |I|, and hence has a maximum average computation complexity of O(|I|log|I|) using the quicksort algorithm. Therefore, the for loop from line 3 to line 18 may have a maximum number of |J| operations, each involving O(|I|log|I|) plus 5|I| operations. This gives a computation complexity of O(|J|(|I|log|I| + 5|I|)) for the lines 3 - 18, which is the dominating factor in CAGÁ. This gives an overall polynomial time computation of O(|I||J|(log|I|)) for the proposed greedy algorithm.

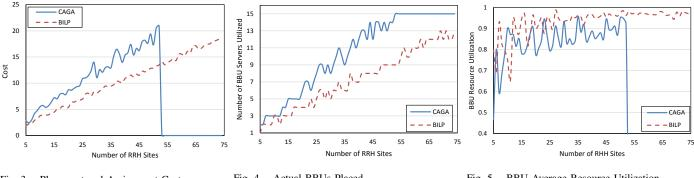
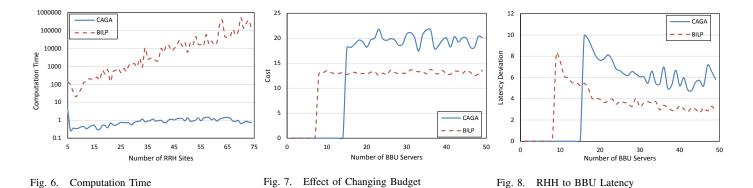


Fig. 3. Placement and Assignment Cost

Fig. 4. Actual BBUs Placed

Fig. 5. BBU Average Resource Utilization



VI. EVALUATION

A. Simulation Setup

In order to evaluate the proposed algorithms, a simulator was programmed in Java. The RAN was generated on a 500 by 500 grid, with its topology determined using Brite with similar setting as those in [33]. Where no direct link exists between nodes i and j, the front haul link, and hence its cost c_{ij} are determined as a sum of costs of creating the front haul link along the shortest path over the RAN topology from i to j using Dijkstra's algorithm. We used the tool ILOG CPLEX 12.60 [34] to solve the BILP. Simulations were run on Windows 8.1 Pro running on a 16.00GB RAM, Intel i7 4.8GHz Processor Machine. The processing capacities of BBU servers are uniformly distributed between 250 and 500 units respectively, while the processing demand for RRH sites is uniformly distributed between 50 and 100 units. Each RRH site has a desired latency determined from a uniform distribution between 1×10^{-7} and $1 \times ^{-6}$ Units. The fixed cost u_j or ω_{ij} of each BBU server or each hop of a front haul link respectively is 500 units. Constants η_i , γ and χ are set to default values of 1.

B. Results

Fig. 3 shows the variation of total BBU servers' and front haul links' cost with a changing size of RAN. As the number of RRH sites to be served increases, the costs increase. This is attributed to increases in the number of required front haul links as well as BBU servers to serve them. As expected, it can also be observed that the BILP performs better than CAGA. In fact, beyond a given number of RRH sites, it can be noted that the cost of CAGA reduces to zero. This is explained by the fact

that at that point, CAGA is no longer able to find placement and assignment solution as the maximum allowed budget has been reached. For this simulation the maximum budget was 15 BBU servers. Fig. 4 confirms this by showing the actual number of utilized BBU servers. It is evident that CAGA reaches the maximum allowed number faster than BILP.

In Fig. 5, we represent resource utilization. This is defined as the proportion of the total processing resources of all placed BBUs which have been assigned to all the RRHs assigned to them. We observe that while both approaches achieve a utilization ratio close to 1, that of BILP is not only slightly higher, but is also more stable. As expected, the resource utilization drops to zero when CAGA is not able to produce feasible solutions. Once again, the different profiles can be attributed to the superior efficiency of BILP which ensures that each placement and assignment utilizes the most appropriate of the available resources.

In Fig. 6, we represent (log scale) the computation times of the two approaches. Compared to BILP, it can be seen that the time required to find a solution using CAGA is not only lower, but also almost un affected by increasing the number of RRH sites. In fact, even when the algorithm is not able to find a feasible solution it utilizes a the same amount of time to determine this. This superiority in time complexity is not surprising since BILP is expected to become computationally intractable for larger problem instances. Therefore, Figs. 3 and 6 represent the trade-off that has to be taken either for solution quality or for faster solution. The decision on which of the two to utilize may depend both on network size as well as how often the placement and/or assignment has to be done.

Finally, Figs. 7 and 8 show the effect of varying the budget (maximum allowed number of BBU servers) on both the cost as well as latency. We define latency deviation as the average of all differences between the desired latency of a given RRH site and what is actually obtained after it is assigned to a given BBU. These simulations are performed for a fixed number of 25 RRH sites. We observe that initially, both cost and latency are zero. This is because a very low number of BBU servers does not produce enough resources to serve all the RRH sites. In addition, it can be observed that owing to its superior placement and assignment quality, BILP is able to produce feasible solutions earlier than CAGA. In addition, with regard to the latency, we observe that as the number of available BBUs increases, the latency reduces. This can be explained since when we have more BBU servers, there is more flexibility such that RRUs are assigned to those BBU servers closest to them.

VII. CONCLUSION

In this paper, we have formally defined the problem of placing and assigning resources in virtualized radio access networks. We also formulated a binary integer linear programming formulation of the same, and proposed a greedy algorithm for solving bigger instances of the problem. Simulations have shown that these two algorithms allow us to trade solution simplicity and enhanced computation time for better resource management. We hope that these algorithms could be used as a starting point to designing more advanced heuristics that share both the characteristics of solution quality and time complexity.

ACKNOWLEDGMENT

This work is partly funded by FLAMINGO, a Network of Excellence project (318488) supported by the European Commission under its Seventh Framework Programme, and project TEC2012-38574-C02-02 from Ministerio de Economia y Competitividad.

References

- R. Mijumbi, J. Serrat, J.-L. Gorricho, N. Bouten, F. De Turck, and R. Boutaba, "Network function virtualization: State-of-the-art and research challenges," 2015.
- [2] R. Mijumbi, J. Serrat, J.-L. Gorricho, N. Bouten, F. De Turck, and S. Davy, "Design and evaluation of algorithms for mapping and scheduling of virtual network functions," in *IEEE Conference on Network Softwarization (NetSoft). University College London*, April 2015.
- [3] China Mobile Research Institute, "C-RAN: The Road Towards Green RAN. White Paper. Version 2.5." October 2011.
- [4] ETSI Industry Specification Group on NFV, "Network Function Virtualization (NFV): Use Cases," October 2013.
- [5] C.-L. I, J. Huang, R. Duan, C. Cui, J. Jiang, and L. Li, "Recent progress on c-ran centralization and cloudification," *Access, IEEE*, vol. 2, pp. 1030–1039, 2014.
- [6] S.-H. Park, O. Simeone, O. Sahin, and S. Shamai, "Robust and efficient distributed compression for cloud radio access networks," *Vehicular Technology, IEEE Transactions on*, vol. 62, no. 2, pp. 692–703, Feb 2013.
- [7] J. Li, M. Peng, A. Cheng, Y. Yu, and C. Wang, "Resource allocation optimization for delay-sensitive traffic in fronthaul constrained cloud radio access networks," *Systems Journal, IEEE*, vol. PP, no. 99, pp. 1–12, 2014.
- [8] R. Church and C. ReVelle, "The maximal covering location problem," *Papers of the Regional Science Association*, vol. 32, no. 1, pp. 101–118, 1974. [Online]. Available: http://dx.doi.org/10.1007/BF01942293
- J. Vygen, Approximation algorithms facility location problems. Forschungsinstitut f
 ür Diskrete Mathematik, Rheinische Friedrich-Wilhelms-Universität, 2005.

- [10] C. Kenyon, "Best-fit bin-packing with random order," in *In 7th Annual ACM-SIAM Symposium on Discrete Algorithms*, 1997, pp. 359–364.
- [11] V. N. Ha, L. B. Le, and N.-D. Dao, "Cooperative transmission in cloud ran considering fronthaul capacity and cloud processing constraints," in *Wireless Communications and Networking Conference (WCNC)*, 2014 *IEEE*, April 2014, pp. 1862–1867.
- [12] J. Tang, W. P. Tay, and T. Quek, "Cross-layer resource allocation in cloud radio access network," in *Signal and Information Processing* (*GlobalSIP*), 2014 IEEE Global Conference on, Dec 2014, pp. 158– 162.
- [13] Y. Cai, F. Yu, and S. Bu, "Cloud radio access networks (c-ran) in mobile cloud computing systems," in *Computer Communications Workshops* (*INFOCOM WKSHPS*), 2014 IEEE Conference on, April 2014, pp. 369–374.
- [14] Y. Shi, J. Zhang, and K. Letaief, "Group sparse beamforming for green cloud-ran," *Wireless Communications, IEEE Transactions on*, vol. 13, no. 5, pp. 2809–2823, May 2014.
- [15] K. Sundaresan, M. Y. Arslan, S. Singh, S. Rangarajan, and S. V. Krishnamurthy, "Fluidnet: A flexible cloud-based radio access network for small cells," in *Proceedings of the 19th Annual International Conference on Mobile Computing & Networking*, ser. MobiCom '13. New York, NY, USA: ACM, 2013, pp. 99–110. [Online]. Available: http://doi.acm.org/10.1145/2500423.2500435
- [16] A. Basta, W. Kellerer, M. Hoffmann, H. J. Morper, and K. Hoffmann, "Applying NFV and SDN to LTE Mobile Core Gateways, the Functions Placement Problem," in *Proceedings of the 4th Workshop on All Things Cellular: Operations, Applications, & Challenges*, ser. AllThings-Cellular '14. New York, NY, USA: ACM, 2014, pp. 33–38.
- [17] H. Moens and F. D. Turck, "Vnf-p: A model for efficient placement of virtualized network functions," in *Network and Service Management* (CNSM), 2014 10th International Conference on, Nov 2014, pp. 418– 423.
- [18] M. Bagaa, T. Taleb, and A. Ksentini, "Service-aware network function placement for efficient traffic handling in carrier cloud," in *Wireless Communications and Networking Conference (WCNC)*, 2014 IEEE, April 2014, pp. 2402–2407.
- [19] M. Xia, M. shirazipour, Y. Zhang, H. Green, and A. Takacs, "Network Function Placement for NFV Chaining in Packet/Optical Datacenters," *Lightwave Technology, Journal of*, vol. PP, no. 99, pp. 1–1, 2015.
- [20] M. Yoshida, W. Shen, T. Kawabata, K. Minato, and W. Imajuku, "MORSA: A multi-objective resource scheduling algorithm for NFV infrastructure," in *Network Operations and Management Symposium* (APNOMS), 2014 16th Asia-Pacific, Sept 2014, pp. 1–6.
- [21] A. Rappaport and D. Raz, "Update aware replica placement," in Network and Service Management (CNSM), 2013 9th International Conference on, Oct 2013, pp. 92–99.
- [22] M. Bari, R. Boutaba, R. Esteves, L. Z. Granville, M. Podlesny, M. G. Rabbani, Q. Zhang, and M. F. Zhani, "Data center network virtualization: A survey," *Communications Surveys Tutorials, IEEE*, vol. 15, no. 2, pp. 909–928, 2013.
- [23] R. Mijumbi, J. Serrat, and J.-L. Gorricho, "Self-managed resources in network virtualisation environments," in *Integrated Network Management (IM)*, 2015 IFIP/IEEE International Symposium on, May 2015, pp. 1099–1106.
- [24] R. Mijumbi, J. Serrat, J.-L. Gorricho, and R. Boutaba, "A path generation approach to embedding of virtual networks," *Network and Service Management, IEEE Transactions on*, vol. 12, no. 3, pp. 334–348, 2015.
- [25] R. Mijumbi, J.-L. Gorricho, J. Serrat, M. Claeys, F. De Turck, and S. Latré, "Design and evaluation of learning algorithms for dynamic resource management in virtual networks," in *Network Operations and Management Symposium (NOMS)*, 2014 IEEE. IEEE, 2014, pp. 1–9.
- [26] R. Mijumbi, J.-L. Gorricho, and J. Serrat, "Contributions to efficient resource management in virtual networks," in *Monitoring and Securing Virtualized Networks and Services*. Springer Berlin Heidelberg, 2014, pp. 47–51.
- [27] R. Mijumbi, J. Serrat, J. Rubio-Loyola, N. Bouten, F. De Turck, and S. Latré, "Dynamic resource management in sdn-based virtualized networks," in *Network and Service Management (CNSM)*, 2014 10th International Conference on. IEEE, 2014, pp. 412–417.
- [28] R. Mijumbi, J.-L. Gorricho, J. Serrat, M. Shen, K. Xu, and K. Yang, "A

neuro-fuzzy approach to self-management of virtual network resources," *Expert Systems with Applications*, vol. 42, no. 3, pp. 1376–1390, 2015.

- [29] R. Mijumbi, J.-L. Gorricho, J. Serrat, M. Claeys, J. Famaey, and F. De Turck, "Neural network-based autonomous allocation of resources in virtual networks," in *Networks and Communications (EuCNC)*, 2014 *European Conference on*. IEEE, 2014, pp. 1–6.
- [30] X. Meng, V. Pappas, and L. Zhang, "Improving the scalability of data center networks with traffic-aware virtual machine placement," in *INFOCOM*, 2010 Proceedings IEEE, March 2010, pp. 1–9.
- [31] M. Rabbani, R. Pereira Esteves, M. Podlesny, G. Simon, L. Zambenedetti Granville, and R. Boutaba, "On tackling virtual data center embedding problem," in *Integrated Network Management (IM 2013)*, 2013 IFIP/IEEE International Symposium on, May 2013, pp. 177–184.
- [32] M. H. Alsuwaiyel, Algorithms: Design Techniques and Analysis, ser. (Lecture Notes Series on Computing. New York, NY, USA: World Scientific Pub Co Inc, 1998, vol. 7.
- [33] R. Mijumbi, J. Serrat, J.-L. Gorricho, and R. Boutaba, "A path generation approach to embedding of virtual networks," *Network and Service Management, IEEE Transactions on*, vol. PP, no. 99, pp. 1–1, 2015.
- [34] "IBM ILOG CPLEX Optimizer," http://www-01.ibm.com/software/ integration/optimization/cplex-optimizer/about/, 2015, Accessed: 2015-07-19.