On the Linear Algebraic Structure of Distributed Word Representations

Lisa Seung-Yeon Lee

Advised by Professor Sanjeev Arora

4 May 2015

A thesis submitted to the Princeton University Department of Mathematics in partial fulfillment of the requirements for the degree of Bachelor of Arts.

Abstract

In this work, we leverage the linear algebraic structure of distributed word representations to automatically extend knowledge bases and allow a machine to learn new facts about the world. Our goal is to extract structured facts from corpora in a simpler manner, without applying classifiers or patterns, and using only the co-occurrence statistics of words. We demonstrate that the linear algebraic structure of word embeddings can be used to reduce data requirements for methods of learning facts. In particular, we demonstrate that words belonging to a common category, or pairs of words satisfying a certain relation, form a low-rank subspace in the projected space. We compute a basis for this low-rank subspace using singular value decomposition (SVD), then use this basis to discover new facts and to fit vectors for less frequent words which we do not yet have vectors for.

This thesis represents my own work in accordance with university regulations.

LisaLee

Lisa Lee

Contents

1	Introduction 1.1 Distributed word representations 1.2 Extending existing knowledge bases 1.3 Overview of the paper	
2	Word embeddings 2.1 Notation	3 3
		4
		4
		5
	2.2.3 Squared Norm	5
	2.3 Justification for why the word embedding methods work	5
	2.3.1 Justification for explicit, high-dimensional word embeddings	6
	2.3.2 Justification for low-dimensional embeddings	6
	2.3.3 Motivation behind the Squared Norm objective	8
3	Methods	9
0	3.1 Training the word vectors	
	3.2 Preprocessing the corpus	9
4	Categories and relations	11
•	4.1 Notation	11
	4.2 Obtaining training examples of categories and relations	
	4.3 Experiments in the subsequent chapters	12
5	Low-rank subspaces of categories and relations	17
5	5.1 Computing a low-rank basis using SVD	
	5.1.1 Experiment	
	5.2 Results	19
	5.3 Conclusion	19
6	Extending a knowledge base	24
	6.1 Motivation	
	6.2 Learning new words in a category	25
	6.2.1 Performance	25

	6.3	Learning new word pairs in a relation	27
		6.3.1 Experiment	27
		6.3.2 Performance	27
		6.3.3 Varying levels of difficulty for different relations	
	6.4	Conclusion	
7		rning vectors for less frequent words	33
	7.1	Learning a new vector	33
	•	7.1.1 Motivation behind the optimization objective	35
	7.2	Éxperiment	
	, 7.3	Performance	
	/ 5	7.3.1 Order and cosine score of the learned vector	
		7.3.2 Evaluation	
	7.4	Conclusion	
8	Usiı	ng an external knowledge source to reduce false-positive rate	40
		Analogy queries	40
		Wordnet	
		Experiment	
	-	Performance	
	-	Conclusion	
9	Con	clusion	48

Acknowledgements

First and foremost, I would like to thank Professor Sanjeev Arora for his patient guidance, advice, and support during the planning and development of this research work. I also would like to express my very great appreciation to Dr. Yingyu Liang, without whom I could not have completed this research project; thank you so much for the time and effort you took to help me run experiments and understand concepts, and for suggesting new ideas and directions to take when I felt stuck. I would also like to deeply thank Tengyu Ma for his valuable ideas and suggestions during this research project.

I am also greatly indebted to Ming-Yee Tsang, who helped me format my thesis, and debug the complicated regular expressions code for preprocessing the huge Wikipedia corpus (see Section 3.2). Many thanks to Victor Luu, Irene Lo, Eliott Joo, Christina Funk, and Ante Qu for proofreading my thesis and providing invaluable feedback.

Channing, thank you so much for keeping me company while I was writing this thesis, for impromptu coffee runs in the middle of the night so that I wouldn't fall asleep, for always motivating and encouraging me, and a myriad other things.

I would also like to thank my wonderful friends and famiLee for their support. Mimi, thank you for being the silliest, kindest, coolest, most patient sister and best friend that you are to me. Joonhee, you will always be my cute little brother no matter how old you are. Thank you for all the fun Naruto missions we went on when you were little, for all your hilarious jokes, and for playing LoL/Pokemon/Minecraft with me. Happy, I love you too. Too bad you can't read this. Woof woof. Thank you Laon for always being by my side since I was five. Thank you umma and abba for raising me and my siblings (and Happy), and for always encouraging me to try my best.

Billy, thanks for always challenging me to think more rigorously, and for all the fun musicmaking we did (yay Brahms, Rachmaninoff, Saint-Saens, Chopin, Piazzolla, Hisaishi, Pokemon). I am also extremely grateful to have found such a loving community in Manna Christian Fellowship during my freshman year.

Last but not least, thank you God for giving me these four precious years at Princeton University to meet all these wonderful people and to study math.

Chapter 1

Introduction

1.1 Distributed word representations

Distributed representations of words in a vector space represent each word with a real-valued vector, called a *word vector*. They are also known as *word embeddings* because they embed an entire vocabulary into a relatively low-dimensional linear space whose dimensions are latent continuous features. One of the earliest ideas of distributed representations dates back to 1986 [14], and has since been applied to statistical language modeling with considerable success. These word vectors have shown to improve performance in a variety of natural language processing tasks including automatic speech recognition [25], information retrieval [17], document classification [26], and parsing [28].

The word vectors are trained over large corpora¹ typically in a totally unsupervised manner, using the co-occurrence statistics of words.² Past methods to obtain word embeddings include matrix factorization methods [10], variants of neural networks [24, 2, 3, 9, 20, 18, 30], and energy-based models [23, 1]. The learned word vectors explicitly capture many linguistic regularities and patterns, such as semantic and syntactic attributes of words. Therefore, words that appear in similar contexts, or belong to a common "category" (e.g., country names, composer names, or university names), tend to form a cluster in the projected space.

Recently, Mikolov et al. [30] demonstrated that word embeddings created by a recurrent neural net (RNN) and by a related energy-based model called word2vec exhibit an additional *linear* structure which captures the relation between *pairs* of words, and allows one to solve analogy queries such as "man:woman::king:??" using simple vector arithmetics. More specifically, "queen" happens to be the word whose vector v_{queen} is the closest approximation to the vector $v_{woman} - v_{man} + v_{king}$. Other subsequent works [23, 16, 21] produced word vectors that can be used to solve analogy queries in the same way. It remains a mystery as to why these radically different embedding methods, including highly non-linear ones, produce vectors exhibiting similar linear structure. A summary of current justifications for this phenomenon is provided in Section 2.3.

¹A corpus (plural corpora) is a large and structured set of unlabeled texts.

²We say two words *co-occur* in a corpus if they appear together within a certain (fixed) distance in the text.

1.2 Extending existing knowledge bases

In this work, we aim to leverage the linear algebraic structure of word embeddings to extend *knowledge bases*³ and learn new facts. Knowledge bases such as Wordnet [19] or Freebase [5] are a key source for providing structured information about general human knowledge. Building such knowledge bases, however, is an extremely slow and labor-intensive process. Consequently, there has been much interest in finding methods for automatically learning new facts and extending knowledge bases, e.g., by applying patterns or classifiers on large corpora [27, 12, 29]. Carlson et al.'s NELL (Never-Ending Language Learning) system [6], for instance, extracts structured facts from the web to build a knowledge base, using over 1500 different classifiers and extraction methods in combination with a large-scale semi-supervised multi-task learning algorithm.

Our goal is to extract structured facts from corpora in a *simpler* manner, without applying classifiers or patterns, and using only the co-occurrence statistics of words. More specifically, we use the word co-occurrence statistics to produce word vectors, and then leverage their linear structure to learn new facts, such as new words belonging to a known *category*, or new pairs of words satisfying a known *relation* (see Chapter 4). Our methods can supplement other methods for extending knowledge bases to reduce false positive rate, or narrow down the search space for discovering new facts.

1.3 Overview of the paper

In this paper, we will demonstrate that the linear algebraic structure of word embeddings can be used to reduce data requirements for methods of learning facts. In Chapter 2, we present a few methods for learning word vectors, and provide intuition as to why the embedding methods work. Chapter 3 describes how the word vectors used in our experiments were trained. Chapter 4 introduces the notion of *categories* and *relations*, which can be used to represent facts about the world in a knowledge base. In Chapter 5, we explore the linear algebraic structure of word embeddings. In particular, we demonstrate that words belonging to a common category, or pairs of words satisfying a certain relation, form a low-rank subspace in the projected space. We compute a basis for this low-rank subspace using singular value decomposition (SVD), then use this basis to discover new facts (Chapter 6) and to fit vectors for less frequent words which we do not yet have vectors for (Chapter 7). We also demonstrate that, using an external knowledge source such as Wordnet [19], one can improve accuracy on analogy queries of the form "a:b::c:??" (Chapter 8).

³A knowledge base is a collection of information that represents facts about the world.

Chapter 2

Word embeddings

In this chapter, we introduce the reader to recent word embedding methods, and provide justifications for why these methods work.

In Section 2.2, we present three different methods for producing word vectors that exhibit the desired linear properties¹: Mikolov et al.'s skip-gram with negative sampling (SGNS) method [30], Pennington et al.'s GloVe method [23], and Arora et al.'s Squared Norm (SN) objective [1]. In Section 2.3, we provide a summary of current justifications for why these methods work. For further details and evaluations of these methods, see [30, 23, 1].

The three methods presented in Section 2.2 achieve similar, state-of-the-art performance on analogy query tasks. In our experiments, we use the SN objective (2.2) to train the word vectors because it is perhaps the simplest method thus far for fitting word embeddings, and it is also the only method out of the three which *provably* finds the near-optimum fit² (see Arora et al. [1]).

2.1 Notation

We first introduce some notation. Let \mathcal{D} be the set of distinct words that appear in a corpus \mathcal{C} ; then we say \mathcal{D} is a set of *vocabulary* words that appear in \mathcal{C} . We can enumerate the sequence of words (or *tokens*) in \mathcal{C} as $w_1, w_2, \ldots, w_{|\mathcal{C}|}$, where $|\mathcal{C}|$ is the total number of tokens in \mathcal{C} . Let $k \in \mathbb{N}$ be fixed; then the *context window* of size k around a word $w_i \in \mathcal{C}$ is the multiset consisting of the k tokens appearing before and after w_i in the corpus,

window_k(
$$w_i$$
) := { $w_{i-k}, w_{i-k+1}, \dots, w_{i-1}$ } \cup { $w_{i+1}, w_{i+2}, \dots, w_{i+k}$ }.

Typically, the context window size k is chosen to be a fixed number between 5 and 10. For a vocabulary word $w \in D$, let

$$\kappa(w) := \bigcup_{\substack{i \in \{1, \dots, |\mathcal{C}|\}:\\ w_i = w}} \operatorname{window}_k(w_i)$$

be the set of all tokens appearing in some context window around w. Each distinct word $\chi \in \kappa(w)$ is called a *context* word for w.³ Let $\mathcal{D}_{context}$ be the set of all context words; that is, $\mathcal{D}_{context}$ is the

¹That is, allowing one to solve analogy queries using linear algebraic vector arithmetics.

²(according to their generative model for text corpora described in their paper [1])

³This is just one way of defining *context*, and other types of contexts can be considered; see [15].

set of all distinct words in $\bigcup_{w \in D} \kappa(w)$. Note that, because of the way we define context, we have $\mathcal{D}_{context} = \mathcal{D}$ and the distinction between a word and a context word is arbitrary, i.e., we are free to interchange the two roles.

For two words $w, w' \in \mathcal{D}$, let

$$X_{ww'} := |\{w_i \in \kappa(w) : w_i = w'\}|$$

i.e., $X_{ww'}$ is the number of times word w' appears in any context window around w. Then $X_w := \sum_{w'} X_{ww'} = |\kappa(w)|$, and $p(w' | w) := \frac{X_{ww'}}{X_w}$ is the empirical probability that word w' appears in *some* context window around w (i.e., w' is a context word for w). Also, $p(w) := \frac{X_w}{\sum_{w'} X_{w'}}$ is the empirical probability that a randomly selected word of the corpus is w. The matrix X whose rows and columns are indexed by the words in \mathcal{D} , and whose entries are $X_{ww'}$, is called the *word co-occurrence matrix* of \mathcal{C} .

In this paper, let $d \in \mathbb{N}$ be the dimension⁴ of the word vectors $v_w \in \mathbb{R}^d$. The word co-occurrence statistics are used to train the word vectors $v_w \in \mathbb{R}^d$ for words $w \in \mathcal{D}$.

2.2 Methods for learning word vectors

Below, we present a few methods for obtaining word embeddings which allow one to solve analogy queries using linear algebraic vector arithmetics. Other methods include large-dimensional embeddings that explicitly encode co-occurrence statistics [16] (see Section 2.3) and noise-contrastive estimation [21].

2.2.1 Skip-gram

For a word $w \in D$ and a context $\chi \in D_{context}$, we say the pair (w, χ) is *observed in the corpus* and write $(w, \chi) \in C$, if χ appears in some context window around w (i.e., $\chi \in \kappa(w)$). In Mikolov et al.'s skip-gram with negative sampling (SGNG) model [30, 13], the probability that a word-context pair (w, χ) is observed in the corpus is parametrized by

$$p(w,\chi) = \frac{1}{1 + \exp(-v_w \cdot v_\chi)},$$

where $v_w, v_{\chi} \in \mathbb{R}^d$ are the vectors for w and χ respectively. SGNS tries to maximize $p(w, \chi)$ for observed (w, χ) pairs in the corpus C, while minimizing $p(w, \chi)$ for randomly sampled "negative" samples⁵ (w, χ) . Their optimization objective is the log-likelihood,

$$\arg \max_{\{v_{w}: w \in \mathcal{D}\}} \left(\prod_{(w,\chi) \in \mathcal{C}} p(w,\chi) \right) \left(\prod_{(w,\chi) \notin \mathcal{C}} (1-p(w,\chi)) \right)$$
$$= \arg \max_{\{v_{w}: w \in \mathcal{D}\}} \sum_{(w,\chi) \in \mathcal{C}} \log p(w,\chi) + \sum_{(w,\chi) \notin \mathcal{C}} \log (1-p(w,\chi)),$$

⁴The dimension *d* of the word vectors is a parameter that can be chosen, and is typically much smaller than the number of vocabulary words |D| or the size of the corpus |C|. In the three methods presented in Section 2.2, a dimension between 50 and 300 is used.

⁵We assume that the randomly generated negative samples (w, χ) are not observed in the corpus.

where $\arg \max_{x} f(x) := \{x : f(x) \ge f(y) \forall y\}$ is the set of arguments for which the given function f attains its maximum value.

2.2.2 GloVe

Pennington et al.'s GloVe ("Global Vectors for Word Representation") method [23] fits, for each word $w \in D$, two low-dimensional vectors $v_w, \tilde{v}_w \in \mathbb{R}^d$ and scalars $b_w, \tilde{b}_w \in \mathbb{R}$ so as to minimize the cost function

$$\sum_{w,w'} f(X_{ww'}) \Big(v_w \cdot \tilde{v}_{w'} + b_w + \tilde{b}_{w'} - \log X_{ww'} \Big)^2,$$
(2.1)

where $f(x) = \min\left\{\left(\frac{x}{x_{\max}}\right)^{\alpha}, 1\right\}$ for some constants x_{\max} and α . In their experiments, they use $\alpha = 0.75$ and $x_{\max} = 100$. The purpose of the weighing function f is twofold:

- f(x) is non-decreasing, so that rare co-occurrences (which tend to have greater noise) are not overweighted.
- f(x) is relatively small for large values of x, so that frequent co-occurrences are not overweighted.

For the motivation behind the GloVe objective (2.1), we refer the reader to their paper [23].

2.2.3 Squared Norm

Arora et al.'s Squared Norm (SN) method [1] fits a scalar $Z \in \mathbb{R}$ and, for each word $w \in D$, a vector $v_w \in \mathbb{R}^d$ so as to minimize the objective

$$\sum_{w,w'} f(X_{ww'}) \Big(\log(X_{w,w'}) - \|v_w + v_{w'}\|^2 - Z \Big)^2,$$
(2.2)

where f is the same weighting function as in the GloVe objective (2.1). For the motivation behind the SN objective (2.2), see Section 2.3.3.

2.3 Justification for why the word embedding methods work

Once the word vectors have been produced, one can answer analogy queries of the form "a:b::c:??" by finding the word \tilde{d} whose vector is closest to $v_b - v_a + v_c$ according to cosine similarity, i.e.,

$$\begin{split} \tilde{d} &= \arg\max_{d} v_{d} \cdot (v_{b} - v_{a} + v_{c}) \\ &= \arg\min_{d} (v_{a} - v_{b} - v_{c}) \cdot v_{d} \\ &= \arg\min_{d} 2(v_{a} - v_{b} - v_{c}) \cdot v_{d} + ||v_{a} - v_{b} - v_{c}||^{2} + ||v_{d}||^{2} \\ &= \arg\min_{d} ||v_{a} - v_{b} - v_{c} + v_{d}||^{2} \end{split}$$
(2.3)

⁶In this paper, $\|\cdot\|$ refers to Euclidean norm, or $\|\cdot\|_2$.

where⁷ the vectors v_w for each word w have been normalized so that $||v_w|| = 1$.

It remains a mystery as to why such vastly different embedding methods, including highly nonlinear ones, produce vectors exhibiting similar linear structure, and achieve fairly similar accuracy on analogy queries. In the rest of this chapter, we provide a summary of the current justifications for this phenomenon.

2.3.1 Justification for explicit, high-dimensional word embeddings

Levy and Goldberg [16] and Pennington et al. [23] provide a statistical intuition as to why the answer to the analogy "man:woman::king:??" must be "queen". The reason is that most contexts $\chi \in D_{\text{context}}$ satisfy

$$\frac{p(\chi \mid \text{man})}{p(\chi \mid \text{woman})} \approx \frac{p(\chi \mid \text{king})}{p(\chi \mid \text{queen})}$$

where $p(\chi | w)$ is the conditional probability that χ appears in some context window around word w. For example, both ratios are around 1 for most contexts (e.g., "sleep", "the", "food"), but the ratio deviates from 1 when χ is not gender-neutral (e.g., "dress", "he", "she", "Elizabeth", "Henry"). Therefore, a reasonable answer to the analogy query "a:b::c:??" is the word d that minimizes

$$\sum_{\chi \in \mathcal{D}_{\text{context}}} \left(\log \frac{p(\chi \mid a)}{p(\chi \mid b)} - \log \frac{p(\chi \mid c)}{p(\chi \mid d)} \right)^2.$$
(2.4)

Hence, Levy and Goldberg [16] proposed a very high-dimensional embedding that explicitly encodes correlation statistics between words and contexts: The vector for word $w \in D$ is given by $v_w \in \mathbb{R}^{|\mathcal{D}_{context}|}$, where v_w is indexed by all possible contexts $\chi \in \mathcal{D}_{context}$, and the entry $(v_w)_{\chi}$ in coordinate χ is equal to

$$PMI(w,\chi) := \log \frac{p(w,\chi)}{p(w)p(\chi)} = \log \frac{p(\chi \mid w)}{p(\chi)}.$$
(2.5)

Note that with this word embedding, the objective (2.4) is *equivalent* to (2.3):

$$\begin{split} \min_{d} \|v_{a} - v_{b} - v_{c} + v_{d}\|_{2}^{2} &= \min_{d} \sum_{\chi} \left(\log \frac{p(\chi \mid a)}{p(\chi)} - \log \frac{p(\chi \mid b)}{p(\chi)} - \log \frac{p(\chi \mid c)}{p(\chi)} + \log \frac{p(\chi \mid d)}{p(\chi)} \right)^{2} \\ &= \min_{d} \sum_{\chi} \left(\log \frac{p(\chi \mid a)}{p(\chi \mid b)} - \log \frac{p(\chi \mid c)}{p(\chi \mid d)} \right)^{2}. \end{split}$$

And indeed, Levy and Goldberg [16] show that the explicit word embeddings solve analogies via linear algebraic queries empirically.

2.3.2 Justification for low-dimensional embeddings

However, the above justification only applies to *large*-dimensional embeddings that explicitly encode correlation statistics between words and contexts. Recently, Arora et al. [1] gave a justification for why *low*-dimensional embeddings are successful in solving analogy queries. More specifically, they postulate that the PMI matrix⁸ and the word vectors $v_w \in \mathbb{R}^d$ satisfy the following properties:

⁷ The second to last equality follows because $||v_d||^2 = 1$ is a constant.

⁸The PMI (pointwise mutual information) matrix is a $|\mathcal{D}| \times |\mathcal{D}_{context}|$ matrix whose rows are indexed by words $w \in \mathcal{D}$ and columns are indexed by contexts $\chi \in \mathcal{D}_{context}$, and whose entries are PMI(w, χ) as defined in (2.5).

- Property A. The PMI matrix can be approximated by a positive semidefinite matrix of fairly low rank, which is closer to $\log n$ than to n. This yields natural word embeddings v_w that are implicit in the co-occurrence data itself: $PMI(w, w') \approx v_w \cdot v_{w'}$.
- Property B. The word vectors v_w are approximately *isotropic* meaning the expectation $\mathbb{E}_w[v_w v_w^T]$ is approximately like the identity matrix *I*, in that every one of its eigenvalues lies in $[1, 1+\delta]$ for some small $\delta > 0$.

They provide a plausible generative model for text corpora using log-linear distributions⁹, under which both properties hold. Using this generative model, they prove that, up to a constant $\log Z$ and some small error,

$$\log p(w, w') \propto ||v_w + v_{w'}||^2 - 2\log Z$$
(2.6)

$$\log p(w) \propto ||v_w||^2 - \log Z \tag{2.7}$$

where p(w, w') is the probability that the words w and w' appear together in the corpus, and p(w) is the prior of seeing word w in the corpus. Therefore,

$$PMI(w, w') := \log p(w, \chi) - \log p(w) - \log p(\chi)$$

$$\propto ||v_w + v_{w'}||^2 - ||v_w||^2 - ||v_{w'}||^2 \qquad \text{by (2.6) and (2.7)}$$

$$= 2v_w \cdot v_{w'}$$

$$\propto v_w \cdot v_{w'}. \qquad (2.8)$$

Property B implies that, for every vector $v \in \mathbb{R}^d$,

$$\|v\|^{2} \approx v^{T} \mathbb{E}_{w}[v_{w}v_{w}^{T}]v \qquad (\text{up to error } 1+\delta)$$
$$= \mathbb{E}_{w}[(v \cdot v_{w})^{2}],$$

and so the query (2.3) for solving "a:b::c:??" becomes

$$\begin{aligned} \arg\min_{d} \|v_{a} - v_{b} - v_{c} + v_{d}\|^{2} &\approx \arg\min_{d} \mathbb{E}_{w} (v_{a} \cdot v_{w} - v_{b} \cdot v_{w} - v_{c} \cdot v_{w} + v_{d} \cdot v_{w})^{2} \\ &= \arg\min_{d} \mathbb{E}_{w} (\mathrm{PMI}(a, w) - \mathrm{PMI}(b, w) - \mathrm{PMI}(c, w) + \mathrm{PMI}(d, w))^{2} \qquad \text{by (2.8)} \\ &= \arg\min_{d} \mathbb{E}_{w} \left(\log \frac{p(\chi \mid a)}{p(\chi)} - \log \frac{p(\chi \mid b)}{p(\chi)} - \log \frac{p(\chi \mid c)}{p(\chi)} + \log \frac{p(\chi \mid d)}{p(\chi)} \right)^{2} \\ &= \arg\min_{d} \mathbb{E}_{w} \left(\log \frac{p(w \mid a)}{p(w \mid b)} - \log \frac{p(w \mid c)}{p(w \mid d)} \right)^{2}, \end{aligned}$$

which is close to (2.4), with word w acting as context χ .

⁹The generative model directly models how words are produced as the corpus is being generated, and captures latent semantic structure in the text. For details about their generative model, see [1]. For an overview of log-linear models, which are very widely used in natural language processing, see [8].

2.3.3 Motivation behind the Squared Norm objective

Note that by (2.6), we have $\log p(w, w') \propto ||v_w + v_{w'}||_2^2 + C$ where $C := -2 \log Z$ is an unknown constant. Then since the empirical probability p(w, w') is given by

$$p(w, w') = p(w' | w)p(w)$$
$$= \frac{X_{ww'}}{X_w} \frac{X_w}{\sum_{\hat{w}} X_{\hat{w}}}$$
$$\propto X_{ww'},$$

this gives us the Squared Norm (SN) objective (2.2).

Chapter 3

Methods

3.1 Training the word vectors

Our training corpus C is an english Wikipedia corpus¹ consisting of roughly 3.5 billion tokens, which was preprocessed before training so that multi-word named-entities (e.g., "princeton university") are treated as a single word (e.g., "princeton_university"); see Section 3.2.

We use a fixed context window of size 10 to compute the co-occurrence data. Since it is too memory-expensive to store the co-occurrence count between all distinct words that appear in C, and because the co-occurrence data for infrequent words are too noisy to generate good word vectors with, we fix a minimum threshold $m_0 \in \mathbb{N}$, and only consider the set D of vocabulary words that appear at least m_0 times in the training corpus.² In our experiments, we set $m_0 = 1000$, and the resulting vocabulary size is |D| = 60, 265. Words which appear fewer than 1000 times in the corpus are not included in the vocabulary D, and hence, we do not learn vectors for these words. In Chapter 7, we provide a way of learning vectors for less frequent words with only a small amount of co-occurrence data.

To train the word vectors $V_{\mathcal{D}} := \{v_w : w \in \mathcal{D}\}$, we optimize the Squared Norm (SN) objective (2.2) using Adagrad [11]. We use d = 300 as the dimension of the word vectors $v_w \in \mathbb{R}^d$, which is also the dimension used in [30, 23, 1] for their experiments on analogy query tasks. After training, we normalize the learned word vectors $v_w \in V_{\mathcal{D}}$ so that $||v_w|| = 1$.

3.2 **Preprocessing the corpus**

Word embeddings are inherently limited by their inability to represent multi-word, idiomatic phrases whose meanings are not simple compositions of the individual words. For instance, "kevi-n_bacon" is the name of an individual, and so it is not a natural combination of the meanings of "kevin" and "bacon". Many facts about the world are concerned with multi-word entities, and hence, it is important to learn vectors for these entities.

¹http://dumps.wikimedia.org/enwiki/latest/enwiki-latest-pages-articles.xml.bz2

²Words which appear *less* than $m_0 = 1000$ times are ignored in the sense that (1) co-occurrence counts for these words are not computed, and (2) these words are ignored when computing co-occurrence counts for other words. They do not affect or change the context window around any word (i.e., they are not deleted from the corpus).

To allow training of vectors for multi-word named-entities, we preprocessed the corpus C before training in the following manner: We used the named-entity recognition³ library in the Natural Language Toolkit (NLTK) [4] to identify strings ξ which correspond to multi-word named-entities in the corpus, and replaced each space in ξ with an underscore to make ξ a single word. (For example, we replaced every instance of the string "princeton university" in the corpus with "princeton_university".) After preprocessing, we train vectors for multi-word named-entities in the same way as with other words.

The preprocessing decreased the size of D (i.e., the number of vocabulary words that appear at least $m_0 = 1000$ times in the corpus) from 68,430 to 60,265, but *increased* the number of words that appear at least 100 times in the corpus from 296,376 to 344,112.

³Named-entity recognition (NER) is the task of labeling sequences of words in a text which are the names of things, such as the names of persons, organizations, and locations. NER is beyond the scope of this paper, and we refer the reader to [22].

Chapter 4

Categories and relations

In this chapter, we introduce the notion of *categories* and *relations*, which can be used to represent facts about the world in a knowledge base¹. In Figures 4.1 and 4.2, we list the categories and relations that are used for experiments in the subsequent chapters.

4.1 Notation

Let \mathcal{D} be the set of vocabulary words that appear in a corpus \mathcal{C} . Words $w \in \mathcal{D}$ belong to certain *categories*: for example, the word princeton belongs to the categories university and municipality, while the word christianity belongs to the category religion. Moreover, a pair of words sometimes satisfy a certain *relation*: e.g., the word pair (united_states, dollar) satisfies the relation currency_used.

Given a category *c*, let $D_c \subseteq D$ be the set of words that belong to *c*, and let

$$V_c := \{ v_w : w \in \mathcal{D}_c \}.$$

Similarly, given a relation *r*, let $D_r \subseteq D \times D$ be the set of word pairs that satisfy the relation *r*, and let

$$V_r := \{v_a - v_b : (a, b) \in \mathcal{D}_r\}.$$

The vector subspace spanned by V_c is called the *subspace of category c*, and similarly, the vector subspace spanned by V_r is called the *subspace of relation r*. Moreover, we say a relation *r* is *well-defined* if there exists categories c_A and c_B such that, for all $(a, b) \in D_r$, *a* belongs to c_A and *b* belongs to c_B .

For example, if c = country, then \mathcal{D}_c contains words such as germany, japan, and united_states. If $r = \text{capital_city}$, then \mathcal{D}_r contains pairs such as (germany, berlin), (japan, tokyo), and (united_states, washington_dc). Also, the relation $r = \text{capital_city}$ is well-defined, with $c_A = \text{country}$ and $c_B = \text{city}$. See Figure 6.4(a)-(h) for other examples of well-defined relations.

¹Freebase [5] is an example of a knowledge base whose data items are organized using categories and relations.

4.2 Obtaining training examples of categories and relations

We obtained training examples of different categories and relations from various sources including Freebase [5] and the GloVe demo code [23]. Figures 4.1 and 4.2 list the category and relation files that are used for experiments in the subsequent chapters. Note that some words in the category and relation files, such as maremma_sheepdog in the category animal, are not in the set \mathcal{D} of vocabulary words because they appear fewer than $m_0 = 1000$ times in the corpus \mathcal{C} . Since we do not have learned vectors for these words, we remove them from the category and relation files in the experiments.

4.3 Experiments in the subsequent chapters

In Chapter 5, we will show that the subspace of a category c, or the subspace of a well-defined relation r, can be approximated well by a relatively low-dimensional subspace, whose basis vectors can be computed using SVD. In Chapter 6, we use this basis to discover new words belonging to a category, or new word pairs satisfying a well-defined relation. In Chapter 7, we also use this basis to learn vectors for words with substantially less co-occurrence data.

Chapter 8 explores the idea of using external knowledge sources such as Wordnet [19] to improve accuracy on analogy queries, and uses the relation files in Figure 4.2 as a benchmark.

On the Linear Structure of Word Embeddings

Chapter 4. Categories and relations | 13

maremma_sheepdog	beijing	shaun_livingston
pheasant	shanghai	baron_davis
rabbit	tokyo	larry_bird
english_springer_spaniel	seoul	lebron_james
laika	pyeongyang	joakim_noah
(a) animal (927 words)	(b) asian_city (15 words)	(c) basketball_player (45 words)
raclette	kiev	debussy
castelrosso	budapest	beethoven
beal_organic	speyer	mahler
lincolnshire_poacher	zagreb	dvorak
mascarpone	da_lat	ravel
(d) cheese (518 words)	(e) city (560 words)	$(f) \ \texttt{classical_composer} \ (7 \ \texttt{words})$
sake_screwdriver	kievan_rus	peso
la_cucaracha	hungary	rial
manhattan		dollar
	bishopric_of_speyer	
beton	kingdom_of_croatiaslavonia	cedi
wine_cooler	french_indochina	euro
(g) cocktail (386 words)	(h) country (643 words)	(i) currency (112 words)
pi_day	hiligaynon	january
lag_baomer	pangasinan	february
lao_new_year	moldovan	march
	saami ume	
canada_day	_	april
child_health_day	judeotunisian_arabic	may
(j) holiday (956 words)	(k) languages (534 words)	(l) month (12 words)
mellotron	tswana_music	roanoke_logperch
shvi	rap_opera	amanita_parvipantherina
	. – .	
xiqin	african_reggae	platyzoa
friction_drum	glam_punk	troides_haliphron
soprano_cornet	barcarolle	solo_man
$(m) \; \texttt{musical_instrument} \; (994 \; \texttt{words})$	<pre>(n) music_genre (997 words)</pre>	(O) organism_group (999 words)
arnold schwarzenegger	buddhism_in_japan	extreme_ironing
joe_pickett	anglican	cammag
	3	0
alan_greenspan	kirant_mundhum	skeleton
john_maynard_keynes	saura	speed_skating
karl_marx	congregational_church	water_aerobics
(p) politician (1786 words)	(q) religion (593 words)	(r) sport (686 words)
john_rider_house	princeton	
brevard_zoo	harvard	
butaritari	yale	
time_and_tide_museum	oxford	
museo_liverino	cambridge	
(s) tourist_attraction (9905 words)	(t) university (15 words)	

Figure 4.1: For each category file, we list the first 6 words and the total number of words it contains.

algeria dinar	valentine february
angola kwanza	halloween october
argentina peso	thanksgiving november
armenia dram	christmas december
brazil real	
bulgaria lev	
cambodia riel	
canada dollar	
croatia kuna	
(a) country-currency (30 pairs)	(b) holiday-month (4 pairs)
(1) · · · · · · · · · · · · · · · · · · ·	(c)
hanukkah judaism	spanish spain
passover judaism	welsh wales
passover samaritanism	french france
sukkot judaism	polish poland
shavuot judaism	dutch netherlands
purim judaism	japanese japan
diwali sikhism	chinese china
diwali jainism	german germany
diwali hinduism	korean korea
(c) holiday-religion (58 pairs)	(d) country-language (38 pairs)
athens greece	chicago illinois
baghdad irag	houston texas
bangkok thailand	fort worth texas
beijing china	kansas_city missouri
berlin germany	philadelphia pennsylvania
bern switzerland	phoenix arizona
cairo egypt	knoxville tennessee
canberra australia	san jose california
hanoi vietnam	newark california
(e) country-capital2 (63 pairs)	(f) city-in-state (87 pairs)
kievan rus kiev	chile peso
hungary budapest	iran rial
5 5	persia rial
bishopric_of_speyer speyer	
kingdom_of_croatiaslavonia zagreb	ghana cedi
french_indochina da_lat	san_marino euro
republic_of_afghanistan kabul	tonga paanga
moravian_serbia krusevac	gambia dalasi
<pre>somali_democratic_republic mogadishu</pre>	grand_duchy_of_tuscany florin
guatemala guatemala_city	indonesia rupiah
(g) capital_country (869 pairs)	(h) currency_used (381 pairs)

Figure 4.2: A list of facts-based relation files. For each relation file, we list the first 9 word pairs and the total number of word pairs it contains. Note that (a) is a smaller subset of (h), and (e) is a smaller subset of (g), the former containing only the more "well-known" pairs.

On the Linear Structure of Word Embeddings

acceptable unacceptable aware unaware
certain uncertain
clear unclear
comfortable uncomfortable
competitive uncompetitive
consistent inconsistent
convincing unconvincing
convenient inconvenient

(i) gram1-adj-adv (32 pairs)

(j) gram2-opposite (29 pairs)

bad worst
big biggest
bright brightest
cold coldest
cool coolest
dark darkest
easy easiest
fast fastest
good best

(k) gram₃-comparative (37 pairs)

(l) gram4-superlative (34 pairs)

code coding	albania albanian
dance dancing	argentina argentinean
debug debugging	australia australian
decrease decreasing	austria austrian
describe describing	belarus belorussian
discover discovering	brazil brazilian
enhance enhancing	bulgaria bulgarian
fly flying	cambodia cambodian
generate generating	chile chilean

(m) gram5-present-participle (33 pairs)

dancing danced decreasing decreased describing described enhancing enhanced falling fell feeding fed flying flew generating generated going went

(o) gram7-past-tense (40 pairs)

decrease decreases describe describes eat eats enhance enhances estimate estimates find finds generate generates go goes implement implements (n) gram6-nationality-adj (40 pairs)

banana bananas bird birds bottle bottles building buildings car cars cat cats child children cloud clouds color colors

(p) gram8-plural (37 pairs)

(q) gramg-plural-verbs (30 pairs)

Figure 4.2: A list of grammar-based relation files. For each relation file, we list the first 9 word pairs and the total number of word pairs it contains.

On the Linear Structure of Word Embeddings

triangle three	tub bathroom
quadrangle four	stove kitchen
pentagon five	nurse hospital
hexagonal six	waiter restaurant
heptagon seven	bed bedroom
octagon eight	desk classroom
january one	priest church
february two	aircraft sky
march three	submarine water
(\mathbf{r}) associated-number (18 pairs)	(s) associated-position (10 pairs)
warm hot	dead alive
cool cold	black white
cold freezing	sick healthy
good great	rich poor
bad terrible	fat skinny
pretty beautiful	young old
interested obsessed	old new
scared terrified	bright dim
tasty delicious	smooth rough
(t) common-very (10 pairs)	(u) graded-antonym (37 pairs)
fire hot	ear hear
ice cold	eye see
genius smart	tongue taste
idiot stupid	nose smell
	mouth eat
	feet walk
	broom clean
	stove cook
	hammer hit
(v) has-characteristic (4 pairs)	(w) has-function (19 pairs)
hind Costhon	cat kitten
bird feather dog fur	dog puppy
cat fur	cow calf
hamster fur	rooster chick
alligator leather	human baby
snake skin	bear cub
fish scale	fish minow
human skin	stone pebble
	mountain hill
(x) has-skin (8 pairs)	(y) noun-baby (12 pairs)
eyes see	
ears hear	
nose smell	
tongue taste	
skin feel	

(z) senses (5 pairs)

Figure 4.2: A list of semantics-based relation files. For each relation file, we list the first 9 word pairs and the total number of word pairs it contains.

Chapter 5

Low-rank subspaces of categories and relations

We demonstrate that the subspace of a category c, or the subspace of a well-defined relation r, can be approximated well by a relatively low-dimensional subspace in the projected space. More specifically, we use singular value decomposition (SVD) to approximate a low-rank basis $U_k = \{u_1, \ldots, u_k\}$ for the subspace of category c or relation r (see Algorithm 5.1). Section 5.1.1 outlines an experiment where we use cross-validation to show that U_k captures most of the vectors in $V_c = \{v_w : w \in D_c\}$ or $V_r = \{v_a - v_b : (a, b) \in D_r\}$ (see Figure 5.2). Moreover, we show that the first basis vector u_1 captures the most information about a category c or a relation r (see Figures 5.3 and 5.4).

5.1 Computing a low-rank basis using SVD

The function GET_BASIS (Algorithm 5.1) uses SVD to compute a rank-*k* basis for the subspace spanned by a set of vectors *V*. So GET_BASIS(V_c , k) and GET_BASIS(V_r , k) return a rank-*k* basis for the subspace of category *c* and for the subspace of relation *r*, respectively.

In the following experiment, we use cross-validation to assess how much the low-rank basis $U_k = \{u_1, ..., u_k\}$ returned by GET_BASIS captures the subspace of a category c or a relation r. We demonstrate that the first basis vector u_1 (corresponding to the largest singular value σ_1) captures the most information. In particular, we show that the first basis vector u_1 captures significantly more mass of the subspace than any other basis vector (see Figure 5.2), and that the only $i \in \{1, ..., k\}$ satisfying

 $v \cdot u_i > 0 \quad \forall v \in V_c \quad (\text{or } \forall v \in V_r)$

is i = 1 (see Figures 5.3 and 5.4).

5.1.1 Experiment

Let *c* be a category where we have a set $S_c \subseteq D_c$ of words that belong to the category *c*, with size $|S_c| > 50$. For each rank $k \in \{1, 2, ..., 25\}$, we perform the following experiment¹ over T = 50 repeated trials:

¹The same experiment is done for a relation r, by replacing V_c with V_r , and $S_c \subseteq \mathcal{D}_c$ with $S_r \subseteq \mathcal{D}_r$.

function GET_BASIS(*V*, *k*): Returns a rank-*k* basis for the subspace spanned by *V*.

Inputs:

- $V = \{v_1, v_2, \dots, v_n\}$, a set of vectors in \mathbb{R}^d . Let |V| := n denote the number of vectors in V.
- $k \in \mathbb{N}$, the rank of the basis (where $k \ll d$)

Step 1. Let *X* be a $d \times |V|$ matrix whose column vectors are $v \in V$. Using SVD, factorize *X* as

 $X = U\Sigma W^T$,

where $U \in \mathbb{R}^{d \times d}$ and $W \in \mathbb{R}^{|V| \times |V|}$ are orthogonal matrices, and $\Sigma \in \mathbb{R}^{d \times |V|}$ is the diagonal matrix of the singular values of X in descending order.

Step 2. Let U_k be the $d \times k$ submatrix obtained by taking the first k columns u_1, \ldots, u_k of U (which correspond to the k largest singular values of X). Since U is orthogonal, the columns of U_k form a rank-k orthonormal basis.

Step 3. Scale u_1 by ± 1 so that $\sum_{v \in V} v \cdot u_1 > 0$.

Step 4. Return U_k .

end function

Algorithm 5.1: GET_BASIS(V, k) returns a rank-k basis, $U_k \in \mathbb{R}^{d \times k}$, for the subspace spanned by a set of vectors V.

- Step 1. Randomly partition S_c into a training set S_1 and a testing set S_2 , where the training set size is $|S_1| = 0.7|S_c|$. For each $i \in \{1, 2\}$, let $V_i := \{v_w : w \in S_i\}$.
- Step 2. Compute a rank-*k* basis U_k for the subspace spanned by V_1 , using Algorithm 5.1:

$$U_k \leftarrow \text{GET}_\text{BASIS}(V_1, k).$$

Step 3. To measure how much a vector $v \in \mathbb{R}^d$ is captured by the span of $U_k \in \mathbb{R}^{d \times k}$, define

$$\phi(U_k, v) := \frac{\|U_k^T v\|}{\|v\|}.$$

Now, test how much U_k captures the vectors V_2 of the testing set, by computing the *capture rate*

$$\phi(U_k, V_2) := \frac{1}{|V_2|} \sum_{v \in V_2} \phi(U_k, v).$$
(5.1)

If $\phi(U_k, V_2)$ is large, i.e., the vectors in V_2 have a large projection onto U_k , then it would indicate that U_k is a good low-rank approximation for the subspace of category *c*.

Step 4. Look at the distribution of the values in $\{u_i \cdot v\}_{v \in V_2}$ for each $i \in \{1, ..., k\}$.

5.2 Results

For each rank $k \in \{1, 2, ..., 25\}$, we plot the average capture rate $\bar{\phi}_k := \frac{1}{T} \sum_{t=1}^T \phi(U_k^{(t)}, V_2^{(t)})$ over T = 50 repeated trials² in Figure 5.2. Notice that when k = 1, $\bar{\phi}_k$ is already between 0.420 and 0.673. For $k \ge 2$ on the other hand, the increase from $\bar{\phi}_{k-1}$ to $\bar{\phi}_k$ is relatively small.

We found that the values $\{v \cdot u_1\}_{v \in V_2}$ all have the same sign³, whereas for $i \ge 2$, the values $\{v \cdot u_i\}_{v \in V_2}$ are more evenly distributed around o. Figure 5.3 shows the distribution $\{v \cdot u_i\}_{v \in V_2}$ for i = 1 and i = 2; the distribution $\{v \cdot u_i\}_{v \in V_2}$ for $i \ge 2$ is similar to the distribution for i = 2.

5.3 Conclusion

Our results show that the subspace of many categories and relations are low-dimensional. Moreover, we demonstrated that the first basis u_1 is the "defining" vector that encodes the most *general* information about a category c (or a relation r): Letting $v = v_w$ for any $w \in D_c$ (or $v = v_a - v_b$ for any $(a,b) \in D_r$), the first coordinate $v \cdot u_1$ has the largest magnitude, and the sign of $v \cdot u_1$ is always positive. All other subsequent basis vectors u_i for $i \ge 2$ encode more "specific" information pertaining to individual words in D_c (or word pairs in D_r).

It remains to be discovered what specific features are captured by these basis vectors for various categories and relations. For example, if U_k is a basis for the subspace of category c = country,

²For each trial $t \in \{1, ..., T\}$, $\phi(U_k^{(t)}, V_2^{(t)})$ is the capture rate attained in trial t, where $V_2^{(t)} = \{v_w : w \in S_2^{(t)}\}$ is the set of vectors for words in the testing set $S_2^{(t)}$ (which is randomly generated in Step 1), and $U_k^{(t)}$ is the rank-k basis computed in Step 2.

³Recall that, in Step 3 of Algorithm 5.1, we scale u_1 by ± 1 so that $\sum_{v \in V_1} v \cdot u_1 > 0$.

then perhaps having a positive second coordinate $v_w \cdot u_2$ in the basis indicates that w is a *developed* country, and having a negative fourth coordinate $v_w \cdot u_4$ indicates that country w is located in Europe. We leave this to future work.

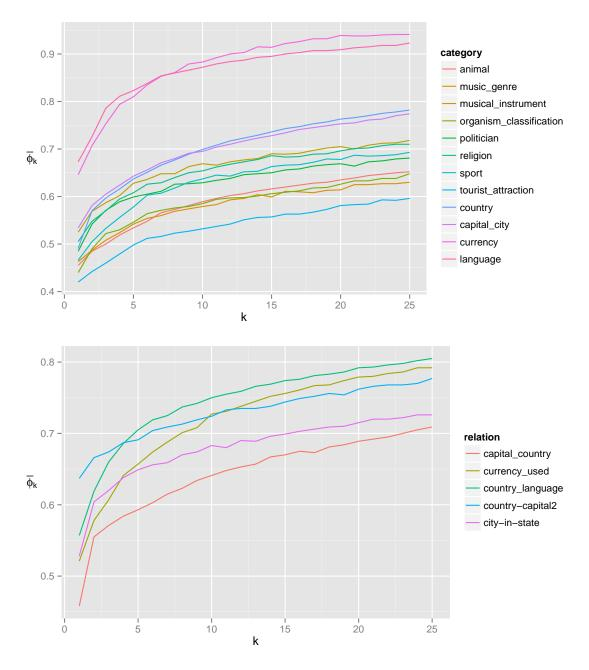


Figure 5.2: Results from the experiment in Section 5.1.1, where we use cross-validation over T = 50 repeated trials to assess how much the low-rank basis U_k returned by GET_BASIS (Algorithm 5.1) captures the subspace of a category c (or a relation r). In each trial $t \in \{1, ..., T\}$, we randomly split V_c (or V_r) into a training set $V_1^{(t)}$ and a testing set $V_2^{(t)}$, then compute a rank-k basis $U_k^{(t)}$ for the subspace spanned by $V_1^{(t)}$. For each rank $k \in \{1, 2, ..., 25\}$, we plot the average capture rate $\bar{\phi}_k := \frac{1}{T} \sum_{t=1}^T \phi(U_k^{(t)}, V_2^{(t)})$ (5.1), where a higher capture rate means that the vectors in V_2 have a large projection onto U_k . When rank is k = 1, $\bar{\phi}_k$ is already between 0.420 and 0.673. For ranks $k \ge 2$ on the other hand, the increase from $\bar{\phi}_{k-1}$ to $\bar{\phi}_k$ is relatively small. This shows that the first basis vector u_1 is the "defining" vector that encodes the most information about a category c (or a relation r).

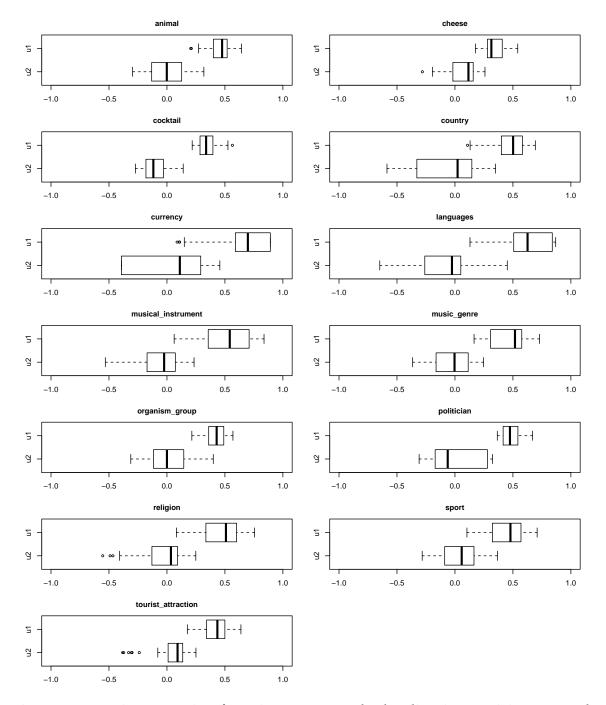


Figure 5.3: For various categories *c* from Figure 4.1, we randomly split V_c into a training set V_1 and a testing set V_2 , then compute a rank-*k* basis $U_k = \{u_1, u_2, ..., u_k\}$ for the subspace spanned by V_1 . Here, we provide a boxplot of the distribution of $\{v \cdot u_1\}_{v \in V_2}$ (denoted by u1) and the distribution of $\{v \cdot u_2\}_{v \in V_2}$ (denoted by u2). Note that for each category *c*, we have $v \cdot u_1 > 0$ for all $v \in V_2$, whereas $\{v \cdot u_2\}_{v \in V_2}$ is more evenly distributed around o. The distribution of $\{v \cdot u_i\}_{v \in V_2}$ for $i \ge 2$ is similar to the distribution for i = 2, so we omit them here.

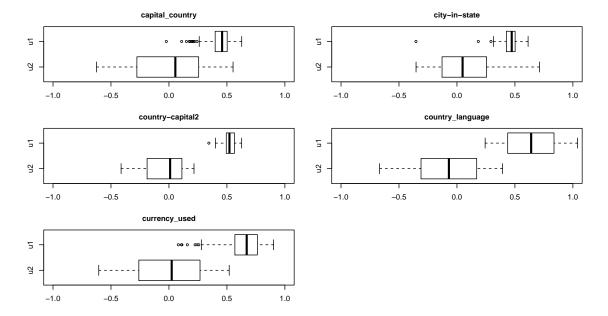


Figure 5.4: For various relations r from Figure 4.2, we randomly split V_r into a training set V_1 and a testing set V_2 , then compute a rank-k basis $U_k = \{u_1, u_2, \dots, u_k\}$ for the subspace spanned by V_1 . Here, we provide a boxplot of the distribution of $\{v \cdot u_1\}_{v \in V_2}$ (denoted by u1) and the distribution of $\{v \cdot u_2\}_{v \in V_2}$ (denoted by u2). Note that for each relation r, we have $v \cdot u_1 > 0$ for all $v \in V_2$ (except for one outlier in $r = \text{capital}_\text{country}$, and one outlier in r = city-in-state), whereas $\{v \cdot u_2\}_{v \in V_2}$ is more evenly distributed around o. The distribution of $\{v \cdot u_i\}_{v \in V_2}$ for $i \ge 2$ is similar to the distribution for i = 2, so we omit them here.

Chapter 6 Extending a knowledge base

Let KB denote the current knowledge base, which consists of facts about the world that the machine currently knows. We assume that KB is incomplete, and that there are new facts to be learned. In other words, there exists categories *c* such that KB only knows a subset $S_c \subset \mathcal{D}_c$ of words that belong to *c*, and similarly, there exists relations *r* such that KB only knows a subset $S_r \subset \mathcal{D}_r$ of word pairs that satisfy *r*. Our goal is to discover new facts outside KB, such as words in $\mathcal{D} \setminus S_c$ that also belong to the category *c*, or word pairs in $(\mathcal{D} \times \mathcal{D}) \setminus S_r$ that also satisfy the relation *r*.

In Section 6.2, we provide an algorithm called EXTEND_CATEGORY for discovering words in $\mathcal{D}\setminus S_c$ that also belong to *c* (see Algorithm 6.1). Table 6.1 lists the top 5 words returned by EX-TEND_CATEGORY for various categories, and shows that the algorithm performs very well. Then in Section 6.3, we present an algorithm called EXTEND_RELATION for discovering new word pairs in $(\mathcal{D} \times \mathcal{D})\setminus S_r$ that also satisfy *r* (see Algorithm 6.2). Its accuracy for returning correct word pairs is provided in Figure 6.3.

We demonstrate that the low-dimensional subspace of categories and relations can be used to discover new facts with fairly low false-positive rates. The performance of EXTEND_RELATION (Algorithm 6.2) is especially surprising, given the simplicity of the algorithm and the fact that it returns plausible word pairs out of all $|\mathcal{D}|(|\mathcal{D}|-1) \approx 3.6e+09$ possible word pairs in $\mathcal{D} \times \mathcal{D}$.

6.1 Motivation

In Socher et. al's paper [7], a neural tensor network (NTN) model is used to learn semantic word vectors that can capture relationships between two words. More specifically, their NTN model computes a score of how plausible a word pair (a, b) satisfies a certain relationship r by the following function:

$$g(v_a, r, v_b) = b \cdot f\left(v_a^T W_r^{[1:m]} v_b + \theta_r \begin{bmatrix} v_a \\ v_b \end{bmatrix} + c_r\right)$$
(6.1)

where $v_a, v_b \in \mathbb{R}^d$ are the vector representations of the words a, b respectively, $f = \tanh$ is a sigmoid function, and $W_r^{[1:m]} \in \mathbb{R}^{d \times d \times m}$ is a tensor. The remaining parameters for relation r are the standard form of a neural network: $\theta_r \in \mathbb{R}^{m \times 2d}$ and $b, c_r \in \mathbb{R}^m$.

With this model, however, we see a potential danger of overfitting the data because the number of parameters in the term $v_a^T W_r^{[1:m]} v_b$ in (6.1) is *quadratic* in *d*. Hence, our motivation is to employ

function EXTEND_CATEGORY(S_c , k, δ): Returns a set of words in $\mathcal{D} \setminus S_c$.

Inputs:

- A subset $S_c \subset D_c$ of words that belong to some category c
- $k \in \mathbb{N}$, the rank of the basis for the subspace of category *c*
- $\delta \in [0, 1]$, a threshold value

Step 1. Compute a rank-*k* basis $U_k \in \mathbb{R}^{d \times k}$ for the subspace of category *c* using Algorithm 5.1:

$$U_k \leftarrow \mathsf{GET}_\mathsf{BASIS}(\{v_w : w \in S_c\}, k).$$

Let u_1 be the first (column) basis vector of U_k .

Step 2. Return the set of words $w \in D \setminus S_c$ whose vectors have (i) a positive first coordinate $v_w \cdot u_1$ in the basis U_k , and (ii) a large enough projection $||v_w U_k|| > \delta$ in the subspace of category *c*:

$$\{w \in \mathcal{D} \setminus S_c : v_w \cdot u_1 > 0, \|v_w U_k\| > \delta\}.$$

end function

Algorithm 6.1: EXTEND_CATEGORY(S_c , k, δ) returns a set of words in $\mathcal{D} \setminus S_c$ which are likely to belong to category c.

the linear structure of the word embeddings to fit a more general model. The low-dimensional subspace of categories, as demonstrated in Chapter 5, gives rise to a simple algorithm that allows one to discover new facts that are not in KB.

6.2 Learning new words in a category

Let *c* be a category such that KB only knows a subset $S_c \subset D_c$ of words that belong to *c*. We provide a method called EXTEND_CATEGORY (Algorithm 6.1) for discovering new words in $D \setminus S_c$ that also belong to *c*.

6.2.1 Performance

We tested EXTEND_CATEGORY(S_c, k, δ) on various categories c from Figure 4.1, using rank k = 10and threshold $\delta = 0.6$. Table 6.1 lists the top 5 words returned by the algorithm, where the words $w \in \mathcal{D} \setminus S_c$ are ordered in descending magnitude of the projection $||v_w U_k||$ onto the subspace U_k of category c. The algorithm makes a few mistakes, e.g., it returns london as a tourist_attraction, and aren as a basketball_player. But overall, the algorithm seems to work very well and returns correct words that belong to the category.

(a)	c = c	lassical	_composer
---	----	-------	----------	-----------

word	projection
schumann	0.841
beethoven	0.840
stravinsky	0.796
liszt	0.789
schubert	0.788

(c) c = university

word	projection
cambridge_university	0.897
university_of_california	0.889
new_york_university	0.868
stanford_university	0.824
yale university	0.822

(e) c = religion

word	projection
christianity	0.899
hinduism	0.880
taoism	0.863
buddhist	0.846
judaism	0.830

(g) c = holiday

word	projection
diwali	0.821
christmas	0.806
passover	0.784
new_year	0.783
rosh_hashanah	0.749

(i) c = animal

word	projection
horses	0.806
moose	0.784
elk	0.783
raccoon	0.763
goats	0.762

Chapter 6. Extending a knowledge base | 26

(b) c = sport

word	projection
biking	0.881
volleyball	0.870
skiing	0.810
softball	0.809
soccer	0.801

(d) c =	basketba	11_{-}	player
----	-------	----------	----------	--------

word	projection
dwyane_wade	0.788
aren	0.721
kobe_bryant	0.715
chris_bosh	0.712
tim_duncan	0.708

(f) $c = tourist_attraction$

word	projection
	0.822
<pre>metropolitan_museum_of_art</pre>	
museum_of_modern_art	0.813
london	0.764
national_gallery	0.764
tate_gallery	0.756

(h) c = month

word	projection
august	0.988
april	0.987
october	0.985
february	0.983
november	0.980

(j) c = asian_city

word	projection
taipei	0.837
taichung	0.819
kaohsiung	0.818
osaka	0.806
tianjin	0.765

Table 6.1: Given a set $S_c \subset D_c$ of words belonging to a category c, EXTEND_CATEGORY (Algorithm 6.1) returns new words in $D \setminus S_c$ which are also likely to belong to c. Here, we list the top 5 words returned by EXTEND_CATEGORY(S_c, k, δ) for various categories c in Figure 4.1, using rank k = 10 and threshold $\delta = 0.6$. The words $w \in D \setminus S_c$ are ordered in descending magnitude of the projection $||v_w U_k||$ onto the category subspace. The algorithm makes a few mistakes, e.g., it returns london as a tourist_attraction, and aren as a basketball_player. But overall, the algorithm seems to work very well, and returns correct words that belong to the category.

6.3 Learning new word pairs in a relation

Let *r* be a well-defined relation such that KB only knows a subset $S_r \subset D_r$ of word pairs that satisfy *r*. We now present a method called EXTEND_RELATION (Algorithm 6.2) for discovering new word pairs in $(\mathcal{D} \times \mathcal{D}) \setminus S_r$ that also satisfy *r*.

6.3.1 Experiment

We tested EXTEND_RELATION on three well-defined relations from Figure 4.2: capital_city, city_in_state, and currency_used. For each of the relations r, let $S_r \subseteq D_r$ be the set of word pairs contained in the corresponding relation file (see Figure 4.2(f)-(h)). We used cross-validation to assess the accuracy rate of Algorithm 6.2, as follows. For each rank $k \in \{1, 2, ..., 9\}$ and threshold $\delta \in \{0.4, 0.45, ..., 0.75\}$, we repeated the following experiment over T = 50 trials:

- Step 1. Randomly partition S_r into a training set S_1 and a testing set S_2 , where the training set size is $|S_1| = 0.3|S_r|$. Let $A := \{a : (a, b) \in S_2\}$ and $B := \{b : (a, b) \in S_2\}$.
- Step 2. Use Algorithm 6.2 to find a set S of word pairs in $(\mathcal{D} \times \mathcal{D}) \setminus S_1$ which are likely to satisfy relation *r*:

 $S \leftarrow \text{EXTEND_RELATION}(S_1, \{k, k, k\}, \{\delta, \delta, \delta\}).$

Step 3. Let $S' := \{(a, b) \in S : a \in A \text{ or } b \in B\}$.¹ For each answer $(a, b) \in S'$, we count it as correct if $(a, b) \in S_2$, and incorrect otherwise. So the resulting accuracy of EXTEND_RELATION using parameters k and δ is

$$\operatorname{acc}(k, \delta) := \frac{\# \text{ correct answers}}{\# \text{ total answers}} = \frac{|\mathcal{S}' \cap S_2|}{|\mathcal{S}'|}.$$

6.3.2 Performance

For each rank $k \in \{1, 2, ..., 9\}$ and threshold $\delta \in \{0.4, 0.45, 0.5, ..., 0.75\}$, we plot the average accuracy $\frac{1}{T} \sum_{t=1}^{T} \operatorname{acc}^{(t)}(k, \delta)$ over T = 50 trials² in Figure 6.3a. The table in Figure 6.3b lists the parameters k and δ that attained the highest average accuracy. The algorithm achieved significantly higher accuracy for $r = \operatorname{capital_city}$ than for the other two relations; we discuss why in Section 6.3.3. However, the performance of EXTEND_RELATION is still quite remarkable, considering the fact that it returns reasonable word pairs out of the $\binom{|\mathcal{D}|}{2} \approx 1.8e+09$ possible word pairs in $\mathcal{D} \times \mathcal{D}$.

As the threshold δ is increased, the algorithm filters out more words in Step 2 and word pairs in Step 3 of the algorithm, resulting in a smaller number of word pairs returned by the algorithm. Figure 6.5 illustrates this effect for $r = \text{capital_city}$.

Note that the algorithm's accuracy can be further improved by fine-tuning the parameters. In our experiment (Section 6.3.1), we used the same rank k for k_A , k_B , and k_r , and also used the same threshold δ for δ_A , δ_B , and δ_r ; but one can vary each of these parameters separately to achieve better performance.

¹We ignore the answers $(a, b) \in S$ such that $a \notin A$ and $b \notin B$, because we do not have an automated way of determining whether it is correct or incorrect. One could check each of these answers manually using an external knowledge source (e.g., Google search), but doing so would be very time-consuming.

²where $acc^{(t)}(k, \delta)$ is the accuracy obtained in trial *t*.

function EXTEND_RELATION(S_r , { k_A , k_B , k_r }, { δ_A , δ_B , δ_r }): Returns a set of word pairs in $(\mathcal{D} \times \mathcal{D}) \setminus S_r$.

Inputs:

- A subset $S_r \subset D_r$ of word pairs that satisfy some well-defined relation r. Let $A := \{a : (a,b) \in S_r\}$ and $B := \{b : (a,b) \in S_r\}$. Let c_A be the category such that, for all $a \in A$, a belongs to category c_A . Similarly, let c_B be the category such that, for all $b \in B$, b belongs to category c_B .
- $k_A, k_B, k_r \in \mathbb{N}$, the rank of the basis for the subspaces of c_A, c_B , and r respectively
- $\delta_A, \delta_B, \delta_r \in [0, 1]$, threshold values
- Step 1. Use Algorithm 6.1 to get a set of words $S_A \subseteq \mathcal{D} \setminus A$ whose vectors have a large enough projection $(\geq \delta_A)$ in the rank- k_A subspace of category c_A , and a set of words $S_B \subseteq \mathcal{D} \setminus B$ whose vectors have a large enough projection $(\geq \delta_B)$ in the rank- k_B subspace of category c_B :

 $S_A \leftarrow \mathsf{EXTEND_CATEGORY}(A, k_A, \delta_A)$ $S_B \leftarrow \mathsf{EXTEND_CATEGORY}(B, k_B, \delta_B).$

Step 2. Compute a rank- k_r basis for the subspace of relation r using Algorithm 5.1:

 $U_{k_r} \leftarrow \mathsf{GET}_\mathsf{BASIS}(\{v_a - v_b : (a, b) \in S_r\}, k_r).$

Let u_1 be the first (column) basis vector of U_{k_r} .

Step 3. Return the set of word pairs $(a, b) \in S_A \times S_B$ whose difference vectors have (i) a positive first coordinate $(v_a - v_b) \cdot u_1$ in the basis U_{k_r} , and (ii) a large enough projection $||(v_a - v_b)U_{k_r}|| > \delta_r$ in the subspace of relation r:

 $\{(a,b) \in S_A \times S_B : (v_a - v_b) \cdot u_1 > 0, ||(v_a - v_b)U_k|| > \delta_r\}.$

end function

Algorithm 6.2: EXTEND_RELATION(S_r , { k_A , k_B , k_r }, { δ_A , δ_B , δ_r }) returns a set of word pairs (a, b) $\in (\mathcal{D} \times \mathcal{D}) \setminus S_r$ which are likely to satisfy relation r.

6.3.3 Varying levels of difficulty for different relations

We provide two explanations as to why EXTEND_RELATION underperforms on relations such as city_in_state and currency_used:

1. For $r = \text{capital_city}$, there is a one-to-one mapping³ between the sets $A_r := \{a : (a, b) \in S_r\}$ and $B_r := \{b : (a, b) \in S_r\}$, whereas the same does not hold for $r = \text{city_in_state}$ or $r = \text{currency_used}$ (see Figure 6.4). This causes the algorithm to return many false-positive answers for the relations city_in_state and currency_used, as we illustrate with an example below.

Consider the relation $r = \text{currency}_used$. In the set S_r of word pairs contained in the relation file for r (see Figure 4.2(h)), there are 30 country-currency pairs $(a, b) \in S_r$ where b = franc. For 24 of these pairs $\{(a, \text{franc}) \in S_r\}$, the country word a belongs to the category $c = \text{african}_\text{country}$. Because the low-rank basis U_{k_r} for relation r (computed in Step 2 of Algorithm 6.2) tries to capture the vectors in the set $\{v_a - v_{\text{franc}} : (a, \text{franc}) \in S_r\}$, and the vectors of words belonging to the category $c = \text{african}_\text{country}$ are clustered together, the algorithm returns many false-positive pairs consisting of an African country and the currency franc. For example, in many trial runs, the algorithm returns incorrect pairs such as (kenya, franc), (uganda, franc), and (sudan, franc). False-positive answers such as these cause the algorithm's accuracy to drop.

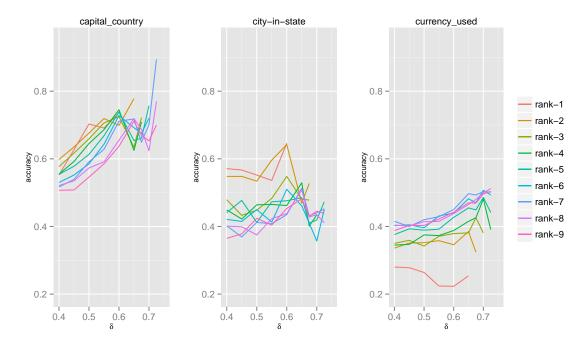
2. Some relations are just inherently more difficult than others to represent using word vectors. For example, Figure 8.2 shows that solving analogy queries of the form "a:b::c:??" for pairs (a,b), (c,d) in the relation file for country-currency is more difficult than for pairs (a,b), (c,d) satisfying the relation country-capital2. This may explain why EXTEND_RELATION performs worse on currency_used than on capital_city.⁴

6.4 Conclusion

We have demonstrated that the low-dimensional subspace of categories and relations can be used to discover new facts with fairly low false-positive rates. The performance of EXTEND_RELATION (Algorithm 6.2) is especially surprising, given the simplicity of the algorithm and the fact that it returns plausible word pairs out of all possible word pairs in $\mathcal{D}\times\mathcal{D}$. The algorithms EXTEND_CATEGORY (Algorithm 6.1) and EXTEND_RELATION (Algorithm 6.2) are computationally efficient, are shown to drastically narrow down the search space for discovering new facts, and can be used to supplement other methods for extending knowledge bases.

³In other words, given a word $a \in A_r$, there exists a unique word $b \in B_r$ such that (a, b) satisfies the relation r; and conversely, given a word $b \in B_r$, there exists a unique word $a \in A_r$ such that (a, b) satisfies r.

⁴country-currency is a smaller subset of the relation file for currency_used, and country-capital2 is a smaller subset of capital_city; see Figure 4.2.



(a) For each rank $k \in \{1, 2, ..., 9\}$ and threshold $\delta \in \{0.4, 0.45, ..., 0.75\}$, we plot the average accuracy $\frac{1}{T} \sum_{t=1}^{T} \operatorname{acc}^{(t)}(k, \delta)$ over T = 50 trials, where for each trial t, $\operatorname{acc}^{(t)}(k, \delta) = \frac{\# \operatorname{correct} answers}{\# \operatorname{total} answers}$ is the accuracy of the answers returned by EXTEND_RELATION $(S_1^{(t)}, \{k, k, k\}, \{\delta, \delta, \delta\})$. (Here, each $S_1^{(t)} \subset \mathcal{D}_r$ is a random subset of the word pairs contained in the relation file of r (see Figure 4.2(f)-(h)). $S_1^{(t)}$ is generated randomly, at each trial t, in Step 1 of the experiment in Section 6.3.1.).

r	$\max_{k,\delta} \operatorname{acc}(k,\delta)$	rank k	threshold δ
capital_city	0.909	7	0.75
city_in_state	0.646	1	0.6
currency_used	0.507	6	0.7

(b) For each relation r, we list the parameters k and δ that achieved the highest average accuracy in (a).

Figure 6.3: Given a set $S_r \subset D_r$ of word pairs satisfying a relation r, EXTEND_RELATION (Algorithm 6.2) returns new word pairs in $(D \times D) \setminus S_r$ which are also likely to satisfy relation r. We use cross-validation to assess the accuracy rate of EXTEND_RELATION on three well-defined relations from Figure 4.2(f)-(h). Note that EXTEND_RELATION performs very well on $r = \text{capital_city}$, achieving accuracy as high as 0.909. We discuss why the accuracy is lower for the other two relations in Section 6.3.3. For details about the experiment, see Section 6.3.1.

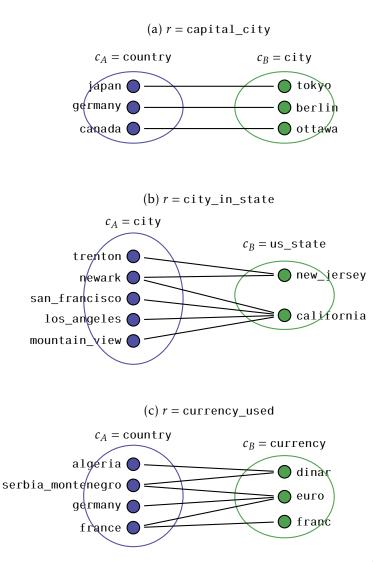


Figure 6.4: For $r = \text{capital_city}$, there is a one-to-one mapping between $A_r := \{a : (a, b) \in S_r\}$ and $B_r := \{b : (a, b) \in S_r\}$, since a country has exactly one capital city. The same does not hold for (b) or (c), however: (b) Each U.S. state contains multiple cities, and some cities in different U.S. states have identical names (e.g., both California and New Jersey have a city named Newark). (c) A country can have multiple currencies (either concurrently or over history), and the same currency can be used in multiple countries. This causes EXTEND_RELATION to return a higher number of false-positive (incorrect) answers for (b) and (c); see Section 6.3.3 for a detailed explanation.

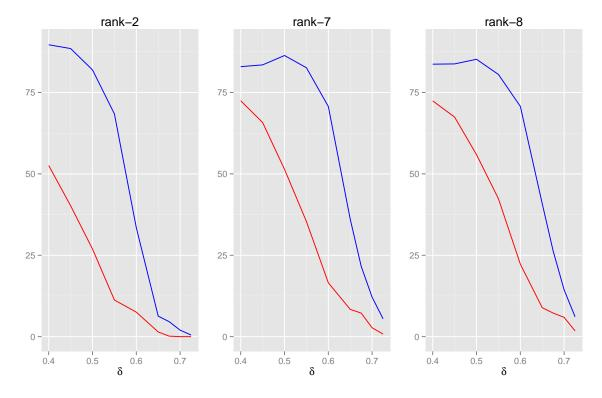


Figure 6.5: Let $r = \operatorname{capital_city}$, and let $S_1 \subset D_r$ be a random subset of the word pairs contained in the relation file of r (see Figure 4.2(g)). We plot the number of correct (blue) and incorrect (red) word pairs returned, respectively, by calling EXTEND_RELATION(S_1 , {k, k, k}, { δ, δ, δ }) for varying threshold values δ (see Algorithm 6.2). We only provide plots for the ranks $k \in \{2, 7, 8\}$; the plots for other ranks are similar. As the threshold δ is increased, the algorithm filters out more word pairs in Steps 2 and 3 of the algorithm, resulting in a smaller number of word pairs returned by the algorithm.

Chapter 7

Learning vectors for less frequent words

Since the size of the co-occurrence data is quadratic in the size of the vocabulary \mathcal{D} , and since the co-occurrence data for infrequent words are too noisy to generate good word vectors with, we restrict the vocabulary \mathcal{D} to only the words that appear at least $m_0 = 1000$ times in the corpus. Hence, we do not have vectors for words that appear fewer than 1000 times in the corpus.¹ These words include the famous composer claude_debussy (994 times), Malaysian currency ringgit (369 times), the famous actor adam_sandler (982 times), and the historical event boston_massacre (342 times). In order to continually extend the knowledge base KB, it becomes necessary to learn vectors for these less frequent words.

We demonstrate that, using the low-dimensional subspace of categories, one can substantially reduce the amount of co-occurrence data needed to learn vectors for words. In particular, we present an algorithm called LEARN_VECTOR (Algorithm 7.1) for learning vectors of words with only a small amount of co-occurrence data. We test the algorithm on seven words \hat{w} (listed in Table 7.1) which we already have vectors for, and compare the "true" vector $v_{\hat{w}} \in V_D$ to the vector \hat{v} returned by LEARN_VECTOR. The algorithm's performance is given in Figure 7.2. In general, the algorithm achieves very good performance while using only a small fraction of the total amount of co-occurrence data in the Wikipedia corpus C.

One can extend this method to learn vectors for *any* words – even words that do not appear at all in the Wikipedia corpus – using web-scraping tools, such as Google search, to obtain additional co-occurrence data.

7.1 Learning a new vector

Let \hat{w} be a word such that (i) we know the category *c* that \hat{w} belongs in, and (ii) we have a small corpus Γ (where $|\Gamma| \ll |\mathcal{C}|$) containing co-occurrence data for \hat{w} . Then we provide a method LEARN_VECTOR for learning its word vector $\hat{v} \in \mathbb{R}^d$ (see Algorithm 7.1).

 $^{^1}$ There are a total of 283,847 words that occur between 100 and 999 times in the corpus, which are not included in \mathcal{D} .

function LEARN_VECTOR($\hat{w}, c, \Gamma, k, \eta, \lambda$): Returns a learned vector $\hat{v} \in \mathbb{R}^d$ for word \hat{w} .

Inputs:

- *ŵ*, a word
- *c*, the category that \hat{w} belongs in. Let $V_c := \{v_w : w \in D_c\}$ be the vectors of words belonging to *c*.
- Γ , a small corpus containing co-occurrence data for \hat{w}
- $k \in \mathbb{N}$, the rank of the basis for the category subspace
- $\eta \in (0, 1]$, the learning rate for Adagrad
- $\lambda > 0$, the weight of the regularization term in the objective (7.1)

Step 1. Compute a rank-*k* basis $U_k \in \mathbb{R}^{d \times k}$ for the subspace of category *c* using Algorithm 5.1:

$$U_k \leftarrow \text{GET}_\text{BASIS}(V_c, k).$$

- Step 2. Consider only the set D' of vocabulary words that appear at least $m'_0 = 10$ times in Γ . For each word $w \in D'$, compute $Y_{\hat{w}w}$, the number of times word w appears in any context window around \hat{w} in Γ .
- Step 3. Use Adagrad with learning rate η to train parameters $\hat{v} \in \mathbb{R}^d$, $b \in \mathbb{R}^k$, and $Z \in \mathbb{R}$ so as to minimize the objective

$$\sum_{w \in D' \cap D} g(Y_{\hat{w}w}) \Big(\|\hat{v} + v_w\|^2 - \log(Y_{\hat{w}w}) + Z \Big)^2 + \lambda \|\hat{v} - U_k b\|^2,$$
(7.1)

where $\{v_w\}_{w \in D}$ are the already-learned word vectors, and $g(x) := \min\left\{\left(\frac{x}{10}\right)^{0.75}, 1\right\}$. Note that \hat{v} , b, and Z are initialized randomly.

Step 4. Normalize \hat{v} so that $\|\hat{v}\| = 1$.

Step 5. Return \hat{v} , the learned word vector for \hat{w} .

end function

Algorithm 7.1: LEARN_VECTOR($\hat{w}, c, \Gamma, k, \eta, \lambda$) returns a vector $\hat{v} \in \mathbb{R}^d$ for word \hat{w} learned using the objective (7.1).

ŵ	С	k	$X_{\hat{w}}$
california	us_state	10	4.094e+06
christianity	religion	3	4.173e+05
germany	country	10	3.082e+06
hinduism	religion	3	1.037e+05
japan	country	10	2.729e+06
massachusetts	us_state	3	1.312e+06
princeton	university	3	2.829e+05

Table 7.1: In the experiment, we train vectors for the words \hat{w} by minimizing the objective (7.1). c is the category that \hat{w} belongs in. For the words california, germany, and japan, we used k = 10 as the rank of the basis of the category subspace; for the remaining four words, we used rank k = 3. $X_{\hat{w}} := \sum_{w \in \mathcal{C}} X_{\hat{w}w}$ measures the amount of co-occurrence data for \hat{w} in the original corpus \mathcal{C} .

7.1.1 Motivation behind the optimization objective

The objective (7.1) is nearly identical to the Squared Norm (SN) objective (2.2), except for a few differences: (i) we have an additional regularization term $\lambda \|\hat{v} - U_k b\|^2$, (ii) the co-occurrence counts $Y_{\hat{w}w}$ are taken from the smaller corpus Γ , and (iii) the summation is taken over words $w \in D' \cap D$. Note that *b* has a closed-form solution, since to minimize $\|\hat{v} - U_k b\|^2$, one can just take *b* to be the projection of \hat{v} onto U_k . The regularization term $\lambda \|\hat{v} - U_k b\|^2$ serves as a prior knowledge, forcing the new vector \hat{v} to be trained *near* the subspace U_k of category *c*, but also allowing \hat{v} to lie *outside* the subspace. The hope is that the regularization term reduces the amount of co-occurrence data needed to fit \hat{v} . Note that in general, the regularization weight λ should be decreasing in the size of Γ , since less prior knowledge is needed with more data.

7.2 Experiment

For our experiment, we chose seven words \hat{w} (listed in Table 7.1) which we already have vectors for, fitted a vector \hat{v} using LEARN_VECTOR (Algorithm 7.1), and compared \hat{v} to the true vector $v_{\hat{w}} \in V_{\mathcal{D}}$ (see Figure 7.2). We withheld the true vector $v_{\hat{w}} \in V_{\mathcal{D}}$ from training, by taking \hat{w} out of the summation over $D' \cap D$ in the objective (7.1). For the words california, germany, and japan, we used k = 10 as the rank of the basis of the category subspace; for the remaining four words, we used rank k = 3.

For each word \hat{w} , we use $Y_{\hat{w}}(\Gamma) := \sum_{w \in D'} Y_{\hat{w}w}$ to quantify the amount of co-occurrence data for word \hat{w} in a corpus Γ with vocabulary set D', and evaluate the algorithm in Section 7.1 for varying values of $Y_{\hat{w}}(\Gamma)$. More specifically, we extracted six subcorpora $\Gamma_1, \ldots, \Gamma_6$ from the original corpus C, where $\Gamma_1 \subset \Gamma_2 \subset \cdots \subset \Gamma_6 \subset C$ and $Y_{\hat{w}}(\Gamma_1) < Y_{\hat{w}}(\Gamma_2) < \cdots < Y_{\hat{w}}(\Gamma_6) \ll Y_{\hat{w}}(C) = X_{\hat{w}}$. For each $i \in \{1, \ldots, 6\}$, we ran the algorithm with various learning rates η_i and regularization weights λ_i ; Table 7.2 lists the parameter values that resulted in the best performance for each corpus size and each word.

7.3 Performance

We evaluate the performance of LEARN_VECTOR by considering the *order* and the *cosine score* of the learned vector \hat{v} returned by the algorithm, defined below.

7.3.1 Order and cosine score of the learned vector

Let \hat{w} be one of the seven words we trained a vector for, \hat{v} the learned vector returned by the algorithm, and $v_{\hat{w}} \in V_{\mathcal{D}}$ the "true" vector for word \hat{w} . Number the vectors $v_1, v_2, \dots, v_{|\mathcal{D}|} \in V_{\mathcal{D}}$ in order of decreasing cosine similarity from \hat{v} , so that $v_1 \cdot \hat{v} > v_2 \cdot \hat{v} > \dots > v_{|\mathcal{D}|} \cdot \hat{v}$. Then the *order* of \hat{v} is the number $k \in \mathbb{N}$ such that $v_{\hat{w}} = v_k$, i.e., the true vector $v_{\hat{w}}$ has the *k*th largest cosine similarity from \hat{v} out of all the words in \mathcal{D} . The *cosine score* of \hat{v} is the cosine similarity between the true vector $v_{\hat{w}}$ and the vector \hat{v} returned by the algorithm, i.e., $v_{\hat{w}} \cdot \hat{v}$.

7.3.2 Evaluation

In Figure 7.2, we provide a plot of the order and cosine score of \hat{v} for varying values of $\ln(Y_{\hat{w}})$, where $Y_{\hat{w}} := \sum_{w \in D'} Y_{\hat{w}w}$ is the amount of co-occurrence data for \hat{w} in the training corpus Γ with vocabulary set D'. Note that in general, the order of \hat{v} is decreasing, and the cosine score of \hat{v} is increasing, in the amount of co-occurrence data $Y_{\hat{w}}$. Moreover, the algorithm seems to achieve a higher cosine score by using a smaller rank k for the basis of the category subspace: The words for which rank k = 10 was used (california, germany, and japan) have lower cosine scores than the words for which rank k = 3 was used.

We provide an explanation as to why using a smaller rank k improves the algorithm's performance. For a category c, let U_k be a rank-k basis for the subspace of c. The regularization term $\lambda || v - U_k b ||$ in the objective (7.1) serves to train \hat{v} near the subspace U_k , which by definition only captures the general notion of category c. Recall from Chapter 5 that the first basis vector u_1 of U_k is the defining vector that encodes the most information about c, while the subsequent basis vectors u_i for $i \ge 2$ capture more specific information about individual words in c. By using a smaller rank k, we throw away the more "noisy" vectors u_i for $i \ge k \ge 1$, allowing U_k to capture the generation notion of category c better. This allows the regularization term to train the "category" component of \hat{v} more accurately. Note that the other component, which is specific to word \hat{w} and lies outside the category subspace, is trained by the term $g(Y_{ww'})(||v + v_{w'}||^2 - \log(Y_{ww'}) + Z)^2$ in the objective (7.1).

To illustrate our point, we trained two vectors for the same word \hat{w} , one using a low rank k and the other using a high rank k, and compared their order and cosine score (see Figure 7.3). For both $\hat{w} = \text{massachusetts}$ and $\hat{w} = \text{hinduism}$, the vector learned using the lower rank resulted in a lower order and a much higher cosine score. This demonstrates that using a smaller rank k results in better performance for LEARN_VECTOR.

To compare the amount of co-occurrence data for \hat{w} in a subcorpus Γ to the amount of cooccurrence data for \hat{w} in the Wikipedia corpus C, we look at the fraction $Y_{\hat{w}}(\Gamma)/X_{\hat{w}}$, which is listed in Table 7.2. Note that the algorithm achieves very good performance while using only a small fraction of the total amount of co-occurrence data in the Wikipedia corpus C. For example, by using only $Y_{\hat{w}}(\Gamma)/X_{\hat{w}} = 1.846e - 02$ of the total amount of co-occurrence data for the word w =christianity, the algorithm is able to learn a vector whose order is 1 and cosine score is 0.84.

Lastly, note that the performance depends heavily on the parameter values chosen, and can be further improved by fine-tuning the parameters.

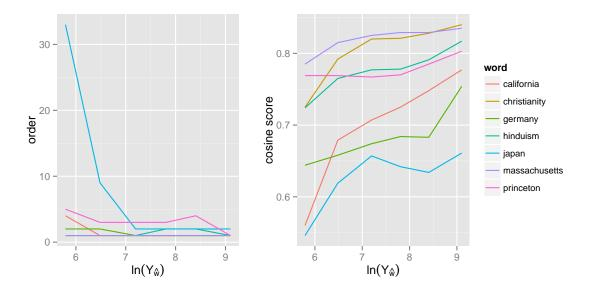


Figure 7.2: The order and cosine score of the learned vector \hat{v} returned by LEARN_VECTOR (Algorithm 7.1) for word \hat{w} , using varying amounts of co-occurrence data $Y_{\hat{w}}$. (See Section 7.3.1 for the definitions of order and cosine score.) Note that in general, the order of \hat{v} is decreasing, and the cosine score of \hat{v} is increasing, in the amount of co-occurrence data $Y_{\hat{w}}$. (The occasional decrease in the cosine score is due to random initialization of the vector \hat{v} .) Also, observe that the words for which rank k = 10 was used (california, germany, and japan) have lower cosine scores than the words for which rank k = 3 was used. The algorithm achieves very good performance while using only a small fraction of the total amount of co-occurrence data in the Wikipedia corpus C: For example, by using only $Y_{\hat{w}}(\Gamma)/X_{\hat{w}} = 1.846e-02$ of the total amount of co-occurrence data for the word w = christianity, the algorithm is able to learn a vector whose order is 1 and cosine score is 0.84.

7.4 Conclusion

We have demonstrated that, in principle, one can learn vectors with substantially less data by using the low-dimensional subspace of categories. An interesting experiment to try is the following: Use Algorithm 7.1 to learn vectors for rare words, and see if new facts can be discovered using these vectors. We leave this to future work.

Moreover, one can extend this method to learn vectors for any words – even words that do not appear at all in the Wikipedia corpus – using web-scraping tools, such as Google search, to obtain additional co-occurrence data. However, the corpora obtained from Google search may be drawn from a different distribution than the wikipedia corpus, and hence skew the data in a certain way. We leave this to future work.

One weakness of LEARN_VECTOR is that it requires having prior knowledge of what category a word \hat{w} belongs in. If our prior knowledge is wrong, then the fitted vector for \hat{w} may be very bad. One could come up with an automatic method classifying which category w belongs to.

(a) w = california

i	$\ln Y_w(\Gamma_i)$	$Y_w(\Gamma_i)/X_w$	η_i	λ_i
1	5.459	5.735e-05	8.9e-05	1.72
2	6.353	1.403e-04	6.0e-05	1.70
3	7.087	2.921e-04	4.5e-05	1.70
4	7.688	5.332e-04	3.3e-05	1.67
5	8.297	9.802e-04	5.7e-05	0.81
6	8.993	1.966e-03	5.5e-05	0.60

(c) w = germany

i	$\ln Y_w(\Gamma_i)$	$Y_w(\Gamma_i)/X_w$	η_i	λ_i
1	5.698	9.676e-05	8.9e-05	1.72
2	6.454	2.061e-04	1.0e-04	1.70
3	7.101	3.936e-04	6.0e-05	2.08
4	7.682	7.038e-04	3.3e-05	1.67
5	8.266	1.262e-03	2.3e-05	1.26
6	8.943	2.484e-03	4.9e-05	0.73

(e) w = japan

i	$\ln Y_w(\Gamma_i)$	$Y_w(\Gamma_i)/X_w$	η_i	λ_i
1	5.531	9.252e-05	8.9e-05	1.72
2	6.481	2.392e-04	6.0e-05	1.70
3	7.110	4.485e-04	6.0e-05	2.08
4	7.693	8.036e-04	3.3e-05	1.67
5	8.276	1.440e-03	2.3e-05	1.26
6	8.946	2.813e-03	4.3e-05	0.73

(b) w = christianity

i	$\ln Y_w(\Gamma_i)$	$Y_w(\Gamma_i)/X_w$	η_i	λ_i
1	5.353	5.064e-04	9.6e-05	2.27
2	6.408	1.453e-03	7.7e-05	3.14
3	7.090	2.876e-03	5.8e-05	3.14
4	7.681	5.191e-03	4.3e-05	3.14
5	8.311	9.746e-03	3.1e-05	2.96
6	8.949	1.846e-02	1.8e-05	2.75

(d) w = hinduism

i	$\ln Y_w(\Gamma_i)$	$Y_w(\Gamma_i)/X_w$	η_i	λ_i
1	5.521	2.409e-03	1.1e-04	2.89
2	6.419	5.917e-03	6.9e-05	3.14
3	7.120	1.193e-02	5.2e-05	3.14
4	7.768	2.279e-02	4.3e-05	3.14
5	8.330	3.999e-02	3.1e-05	2.96
6	8.976	7.627e-02	4.7e-05	2.31

(f) w = massachusetts

i	$\ln Y_w(\Gamma_i)$	$Y_w(\Gamma_i)/X_w$	η_i	λ_i
1	5.604	2.069e-04	1.1e-03	2.95
2	6.354	4.380e-04	9.2e-05	4.40
3	7.073	8.994e-04	7.0e-05	4.40
4	7.684	1.656e-03	4.7e-05	4.08
5	8.293	3.045e-03	3.4e-05	3.85
6	8.964	5.960e-03	2.2e-05	3.25

(g) w = princeton

i	$\ln Y_w(\Gamma_i)$	$Y_w(\Gamma_i)/X_w$	η_i	λ_i
1	5.791	1.157e-03	1.3e-04	2.89
2	6.484	2.314e-03	1.0e-04	4.00
3	7.197	4.723e-03	7.8e-05	4.00
4	7.807	8.689e-03	5.8e-05	4.00
5	8.405	1.580e-02	4.1e-05	3.77
6	9.101	3.170e-02	6.2e-05	2.94

Table 7.2: For each word \hat{w} , we extracted six subcorpora $\Gamma_1, \ldots, \Gamma_6$ from the original corpus C, where $\Gamma_1 \subset \Gamma_2 \subset \cdots \subset \Gamma_6$. We use $Y_{\hat{w}}(\Gamma) := \sum_{w \in D'} Y_{\hat{w}w}$ to quantify the amount of co-occurrence data for word \hat{w} in a corpus Γ with vocabulary set D'. For each $i \in \{1, \ldots, 6\}$, we trained the algorithm on the subcorpus Γ_i for various learning rates η_i and regularization weights λ_i . In the tables above, we list the parameter values η_i , λ_i that resulted in the best performance (shown in Figure 7.2). To compare the amount of co-occurrence data for \hat{w} in Γ to the amount of co-occurrence data for \hat{w} in C, we look at the fraction $Y_{\hat{w}}(\Gamma)/X_{\hat{w}}$.

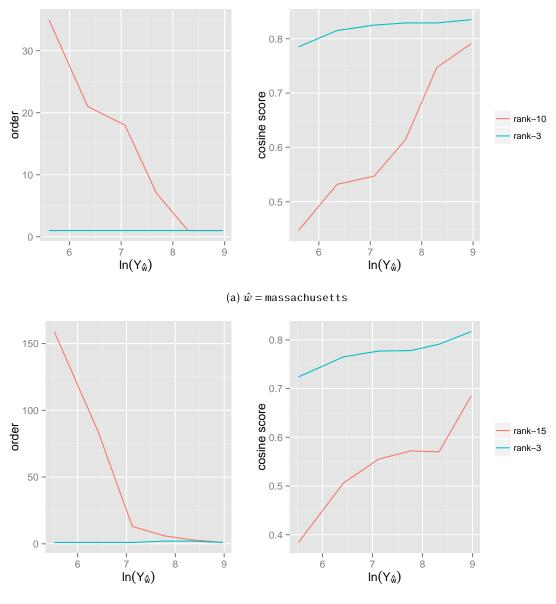




Figure 7.3: Using LEARN_VECTOR (Algorithm 7.1), we trained two vectors for the same word \hat{w} , one using a low rank k (blue) and the other using a high rank k (red), and compared their order and cosine score. (For each rank k, we tried various learning rates η and regularization weights λ to try to optimize performance; here, we provide the best performance found for each k.) For both $\hat{w} = \text{massachusetts}$ and $\hat{w} = \text{hinduism}$, the vector learned using the lower rank resulted in a lower order and a much higher cosine score. This demonstrates that using a smaller rank k results in better performance for LEARN_VECTOR.

Chapter 8

Using an external knowledge source to reduce false-positive rate

One can use external knowledge sources such as a dictionary or Wordnet [19] to *filter* false-positive answers and improve accuracy on analogy queries. In this section, we focus on analogy queries "a:b::c:??" where there exists categories c_A , c_B such that both a and c belong in c_A , and both b and the correct answer d belong in c_B . In other words, (a, b) and (c, d) both satisfy a common relation r that is well-defined.

SOLVE_QUERY (Algorithm 8.1) is a generic method for returning the top *N* answers to an analogy query "a:b::c:??".¹ In Section 8.2, we present two ways for filtering the candidate list of answers to reduce false-positive rate: *POS filter* and *LEX filter*. Figures 8.2, 8.3, and 8.4 compare the accuracy of SOLVE_QUERY with and without these filters on 24 different relations *r*. We show that the POS filter always *increases* the accuracy (either slightly or significantly, depending on the relation *r*), unless the accuracy is already 100% without filter. On the other hand, the performance for the LEX filter varies widely, depending on the nature of the relation *r*. When used on appropriate relations *r*, such as facts-based relations (see Figure 4.2(a)-(h)), the LEX filter can improve the accuracy by as much as +19.2% than without filter, and +17.7% than with POS filter (see Figure 8.2(a)).

8.1 Analogy queries

Recall that word embeddings allow one to solve analogy queries of the form "a:b::c:??" using simple vector arithmetics. More specifically, for two word pairs (a, b), (c, d) satisfying a common relation r, their word vectors satisfy

$$v_a - v_b \approx v_c - v_d.$$

Hence, a method to solve the analogy query "a:b::c:??" is to find the word $d \in D$ whose vector v_d is closest to $v_b - v_a + v_c$.

Given a set of words $\Delta \subseteq D$ and a number $N \in \{1, ..., |\Delta|\}$, SOLVE_QUERY (Algorithm 8.1) returns the top N answers in Δ for the analogy query "a:b::c:??". More specifically, it returns N words in Δ corresponding to the top N vectors in $V_{\Delta} := \{v_w : w \in \Delta\}$ that are closest to the vector $v_b - v_a + v_c$.

¹It is also used in other works (e.g. [30, 23, 1]) to evaluate a method's performance on analogy tasks.

function SOLVE_QUERY($\{a, b, c\}, \Delta, N$): Returns a list of N words in Δ .

Inputs:

- Words *a*, *b*, *c* for which we want to solve the analogy query "a:b::c:??"
- $\Delta \subseteq D$, a set of candidate answers
- $N \in \{1, 2, ..., |\Delta|\}$, the number of answers to return.
- Step 1. Let $V_{\Delta} := \{v_w : w \in \Delta\}$. Number the vectors $v_1, v_2, \dots, v_{|\Delta|} \in V_{\Delta}$ in order of decreasing cosine similarity from the vector $v_b v_a + v_c$. Let $S := \{v_1, v_2, \dots, v_N\}$.
- Step 2. Return the list $\{w \in \Delta : v_w \in S\}$.

end function

Algorithm 8.1: SOLVE_QUERY($\{a, b, c\}, \Delta, N$) returns top N answers from Δ for the analogy query "a:b::c:??".

We say SOLVE_QUERY *returns the correct answer* if the correct answer *d* is in the set returned by the algorithm.

8.2 Wordnet

In Wordnet, each word is labeled with POS ("part-of-speech") and LEX ("lexicographic") tags. The POS tag indicates the syntactic category of a word, such as noun, verb, adjective, and adverb. The LEX tag is more specific: See Table 8.1 for a complete list of the LEX tags in Wordnet. For any word $w \in D$, let pos(w) and lex(w) be the set of POS and LEX tags for w, respectively. For example, for the currency word w = euro,

Define the following sets:

$$\mathcal{D}_{pos(w)} := \{ w' \in \mathcal{D} : pos(w') \cap pos(w) \neq \emptyset \},\$$

$$\mathcal{D}_{lex(w)} := \{ w' \in \mathcal{D} : lex(w') \cap lex(w) \neq \emptyset \}.$$

In other words, $\mathcal{D}_{\text{pos}(w)}$ is the set of words that share a common POS tag with w, and similarly, $\mathcal{D}_{\text{lex}(w)}$ is the set of words that share a common LEX tag with w. For example, $\mathcal{D}_{\text{pos}(\text{euro})}$ contains all the noun words in \mathcal{D} , and $\mathcal{D}_{\text{lex}(\text{euro})}$ contains words such as dollar and kilometer which have the LEX tag noun.quantity.

Consider the analogy query "a:b::c:??" where there exists categories c_A and c_B such that both a and c belong in c_A , and both b and the correct answer d belong in c_B . If we assume that every

word in category c_B share a common POS (or LEX) tag, then we can use Wordnet to filter out words in \mathcal{D} which cannot belong in c_B . More specifically, we only search among the words in $\mathcal{D}_{\text{pos}(b)}$ (or $\mathcal{D}_{\text{lex}(b)}$) for the correct answer d. Note that LEX is a *stronger* filter than POS, in the sense that $\mathcal{D}_{\text{lex}(b)} \subset \mathcal{D}_{\text{pos}(b)}$.

8.3 Experiment

We tested SOLVE_QUERY (Algorithm 8.1) on 24 relations from Figure 4.2 in the following manner. For each relation r, let $S_r \subset D_r$ be the set of word pairs contained in the corresponding relation file (see Figure 4.2). For each $N \in \{1, 5, 10, 25, 50\}$, we performed the following experiment:

Step 1. Initialize $n = n_{pos} = n_{lex} = 0$.

Step 2. For each $(a,b) \in S_r$, and for each $(c,d) \in S_r$ such that $(c,d) \neq (a,b)$, solve the analogy query "a:b::c:??" using Algorithm 8.1:

$$S \leftarrow \text{SOLVE}_Q\text{UERY}(\{a, b, c\}, \mathcal{D}, N)$$

$$S_{\text{pos}} \leftarrow \text{SOLVE}_Q\text{UERY}(\{a, b, c\}, \mathcal{D}_{\text{pos}(b)}, N)$$

$$S_{\text{lex}} \leftarrow \text{SOLVE}_Q\text{UERY}(\{a, b, c\}, \mathcal{D}_{\text{lex}(b)}, N).$$

We say S, S_{pos} , and S_{lex} are the answers returned by the algorithm *without filter*, *with POS filter*, and *with LEX filter*, respectively.

- If $d \in S$, then increment *n* by 1.
- If $d \in S_{pos}$, then increment n_{pos} by 1.
- If $d \in S_{\text{lex}}$, then increment n_{lex} by 1.

In other words, we test the algorithm on the analogy queries "a:b::c:??" and "c:d::a:??" for every possible pairs $(a, b), (c, d) \in S_r$. The total number of times the algorithm returns the correct answer without filter, with POS filter, and with LEX filter are n, n_{pos} , and n_{lex} , respectively. Since the total number of analogy queries tested on is $|S_r|(|S_r|-1)$, the *accuracy* of the algorithm without filter, with POS filter, and with LEX filter are given by $\frac{n}{|S_r|(|S_r|-1)}, \frac{n_{\text{pos}}}{|S_r|(|S_r|-1)}$, and $\frac{n_{\text{lex}}}{|S_r|(|S_r|-1)}$, respectively.

8.4 Performance

Figures 8.2, 8.3, and 8.4 compare the accuracy of SOLVE_QUERY with and without filters on 24 different relations r, which are taken from Figure 4.2. We ignore the performance on relation (n) gram6-nationality-adj in Figure 8.3, due to the fact that Wordnet does not have an entry for the word "argentinean" which is included in the test bed.²

Depending on the relation r, the POS filter always *increases* the accuracy, either slightly (see (a), (c), (j), (l), (m), (o)-(z)) or significantly (see (i)), unless the accuracy is already 100% without filter (see (b), (d), (e), (f), (k)).

²So for all analogy queries "a:b::c:??" where either *b* or the correct answer *d* is the word argent inean, both POS and LEX filter out the correct answer from D, causing the algorithm to get the analogy query wrong and therefore lower its accuracy slightly.

#		Description
#	LEX tag	Description
00	adj.all	all adjective clusters
01	adj.pert	relational adjectives (pertainyms)
02	adv.all	all adverbs
03	noun.Tops	unique beginner for nouns
04	noun.act	nouns denoting acts or actions
05	noun.animal	nouns denoting animals
06	noun.artifact	nouns denoting man-made objects
07	noun.attribute	nouns denoting attributes of people and objects
08	noun.body	nouns denoting body parts
09	noun.cognition	nouns denoting cognitive processes and contents
10	noun.communication	nouns denoting communicative processes and contents
11	noun.event	nouns denoting natural events
12	noun.feeling	nouns denoting feelings and emotions
13	noun.food	nouns denoting foods and drinks
14	noun.group	nouns denoting groupings of people or objects
15	noun.location	nouns denoting spatial position
16	noun.motive	nouns denoting goals
17	noun.object	nouns denoting natural objects (not man-made)
18	noun.person	nouns denoting people
19	noun.phenomenon	nouns denoting natural phenomena
20	noun.plant	nouns denoting plants
21	noun.possession	nouns denoting possession and transfer of possession
22	noun.process	nouns denoting natural processes
23	noun.quantity	nouns denoting quantities and units of measure
24	noun.relation	nouns denoting relations between people or things or ideas
25	noun.shape	nouns denoting two and three dimensional shapes
26	noun.state	nouns denoting stable states of affairs
27	noun.substance	nouns denoting substances
28	noun.time	nouns denoting time and temporal relations
29	verb.body	verbs of grooming, dressing and bodily care
30	verb.change	verbs of size, temperature change, intensifying, etc.
31	verb.cognition	verbs of thinking, judging, analyzing, doubting
32	verb.communication	verbs of telling, asking, ordering, singing
33	verb.competition	verbs of fighting, athletic activities
34	verb.consumption	verbs of eating and drinking
35	verb.contact	verbs of touching, hitting, tying, digging
36	verb.creation	verbs of sewing, baking, painting, performing
37	verb.emotion	verbs of feeling
38	verb.motion	verbs of walking, flying, swimming
39	verb.perception	verbs of seeing, hearing, feeling
40	verb.possession	verbs of buying, selling, owning
40	verb.social	verbs of political and social activities and events
41	verb.stative	verbs of being, having, spatial relations
42	verb.weather	verbs of raining, snowing, thawing, thundering
43 44	adj.ppl	participial adjectives
44	~~J·hh+	

Table 8.1: List of all LEX tags in Wordnet.

On the other hand, the performance for the LEX filter varies widely depending on the nature of the relation r, due to the fact that LEX is a stronger filter than POS. For relations where words belonging to c_B share a common LEX tag (e.g., (a), (c), (i), (j), (l), (r)-(v), (z)), LEX improves the accuracy significantly by filtering out false-positive answers. On the contrary, for relations where words belonging to c_B have different LEX tags (e.g., (m), (o)-(q), (w), (y)), LEX filters out the correct answer from D, and hence worsens the accuracy significantly. When used on appropriate relations r, such as facts-based relations (see Figure 4.2(a)-(h)), the LEX filter can improve the accuracy by as much as +19.2% than without filter, and +17.7% than with POS filter (see the plot in Figure 8.2(a) for N = 50).

8.5 Conclusion

We have shown that external knowledge sources such as Wordnet can be used to improve accuracy on analogy queries, sometimes significantly, by filtering out false-positive answers. As an extension of the idea, we can apply the Wordnet filter to EXTEND_CATEGORY (Algorithm 6.1) for learning new words in a category, or EXTEND_RELATION (Algorithm 6.2) for learning new word pairs in a relation, to decrease the false-positive rate and improve its performance. We leave this to future work.

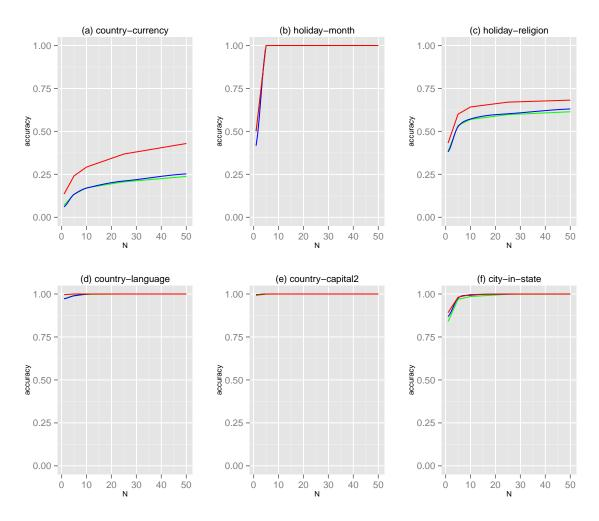


Figure 8.2: Accuracy of the algorithm without filter (green), with POS filter (blue), and with LEX filter (red) on the facts-based relation files from Figure 4.2(a)-(f). For (a) and (c), the LEX filter improves the accuracy significantly, while the POS filter improves the accuracy only slightly. For all other relation files, the algorithm already achieves an accuracy of 1 without filter.

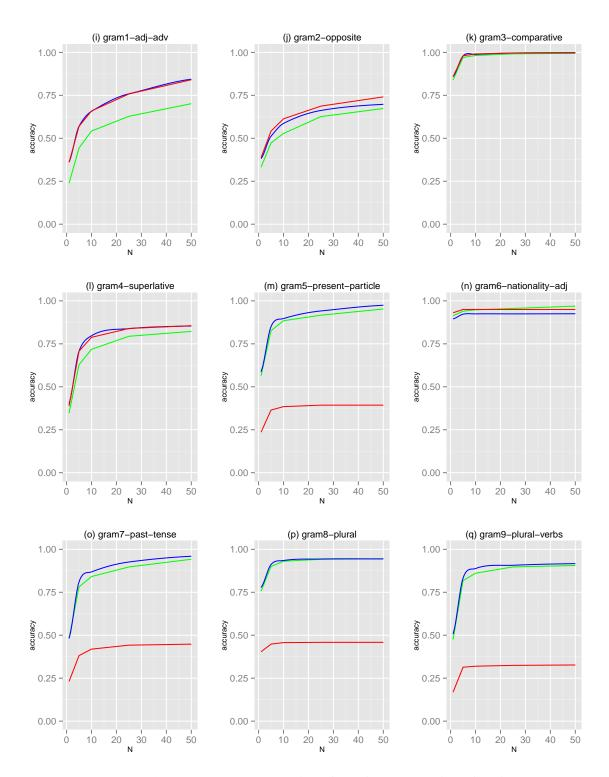


Figure 8.3: Accuracy of the algorithm without filter (green), with POS filter (blue), and with LEX filter (red) on the grammar-based relation files from Figure 4.2(i)-(q). For (n), both the LEX filter and the POS filter worsen the accuracy slightly, due to the fact that Wordnet does not have an entry for the word "argentinean". For all other relation files, POS improves the accuracy by a modest amount. LEX improves the accuracy for (i), (j), and (l), but performs very poorly for (m), (o)-(q), due to the fact that words belonging to c_B have different LEX tags, causing LEX to filter out the correct answer.

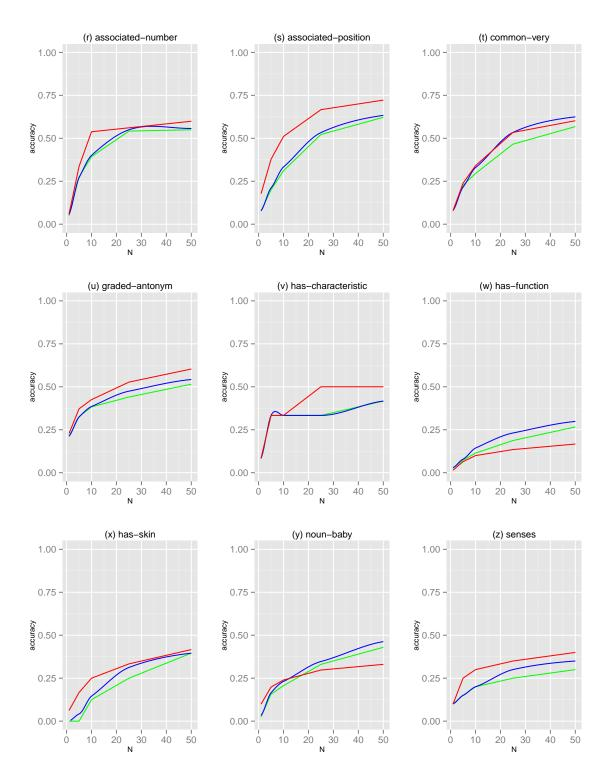


Figure 8.4: Accuracy of the algorithm without filter (green), with POS filter (blue), and with LEX filter (red) on the semantics-based relation files from Figure 4.2(r)-(z). LEX filter worsens the accuracy for (w) and (y), but improves the accuracy significantly on all other relation files. POS filter consistently improves the accuracy on all relation files.

Chapter 9 Conclusion

We have demonstrated that the linear algebraic structure of word embeddings can be used to reduce data requirements for methods of learning facts. In particular, we demonstrated that categories and relations form a low-rank subspace $U_k = \{u_1, ..., u_k\}$ in the projected space (Chapter 5), and this subspace can be used to discover new facts with fairly low false-positive rates (6) and learn new vectors for words with substantially less co-occurrence data (Chapter 7).

In Chapter 5, we demonstrated that the first basis vector u_1 of a low-rank subspace encodes the most general information about a category c (or a relation r), whereas the subsequent basis vectors u_i for $i \ge 2$ encode more "specific" information pertaining to individual words in \mathcal{D}_c (or word pairs in \mathcal{D}_r). It remains to be discovered what specific features are captured by these basis vectors for various categories and relations. For example, if U_k is a basis for the subspace of category c = country, then perhaps having a positive second coordinate $v_w \cdot u_2$ in the basis indicates that w is a developed country, and having a negative fourth coordinate $v_w \cdot u_4$ indicates that country w is located in Europe. We leave this to future work.

In Chapter 6, we used the low-dimensional subspace of categories and relations to discover new facts with fairly low false-positive rates. The performance of EXTEND_RELATION (Algorithm 6.2) is fairly surprising, given the simplicity of the algorithm and the fact that it returns plausible word pairs out of all possible word pairs in $\mathcal{D} \times \mathcal{D}$. At the very least, EXTEND_RELATION has shown to drastically narrow down the search space for discovering new word pairs satisfying a given relation, and allows for sharper classification than simple clustering. It can supplement other methods for extending knowledge bases to improve efficiency and attain even higher accuracy rates. One could also combine EXTEND_RELATION with POS and LEX filters described in Chapter 8, or explore other ways of utilizing external knowledge sources (e.g., a dictionary) to filter falsepositive answers.

In Chapter 7 we demonstrated that, in principle, one can learn vectors with substantially less data by using the low-dimensional subspace of categories. An interesting experiment to try is the following: Use LEARN_VECTOR to learn vectors for rare words in the Wikipedia corpus, and see if new facts can be discovered using these vectors. It would also be interesting to try variants of the objective (7.1), perhaps by adding the regularization term $\lambda ||\hat{v} - U_k b||^2$ to other existing objectives such as GloVe [23].

Moreover, one can extend this method to learn vectors for *any* words – even words that do not appear at all in the Wikipedia corpus – using web-scraping tools, such as Google search, to obtain

additional co-occurrence data. However, the corpora obtained from Google search may be drawn from a different distribution than the Wikipedia corpus, and hence could skew the data in a certain way. We leave this to future work.

Bibliography

- [1] Sanjeev Arora, Yuanzhi Li, Yingyu Liang, Tengyu Ma, and Andrej Risteski. Random walks on context spaces: Towards an explanation of the mysteries of semantic word embeddings. *CoRR*, abs/1502.03520, 2015.
- Yoshua Bengio, Réjean Ducharme, and Pascal Vincent. A neural probabilistic language model. In T. K. Leen and T.G. Dietterich, editors, *Advances in Neural Information Processing Systems* 13 (NIPS'00). MIT Press, 2001.
- [3] Yoshua Bengio, Réjean Ducharme, Pascal Vincent, and Christian Jauvin. A neural probabilistic language model. *Journal of Machine Learning Research*, 3:1137–1155, 2003.
- [4] Steven Bird. NLTK: the natural language toolkit. In Proceedings of the COLING/ACL on Interactive presentation sessions, COLING-ACL '06, pages 69–72. Association for Computational Linguistics, 2006.
- [5] Kurt D. Bollacker, Colin Evans, Praveen Paritosh, Tim Sturge, and Jamie Taylor. Freebase: A collaboratively created graph database for structuring human knowledge. In *Proceedings of the ACM SIGMOD International Conference on Management of Data, SIGMOD 2008, Vancouver, BC, Canada*, June 2008.
- [6] Andrew Carlson, Justin Betteridge, Bryan Kisiel, Burr Settles, Estevam R. Hruschka, and Tom M. Mitchell. Toward an architecture for never-ending language learning. In *In AAAI*, 2010.
- [7] Danqi Chen, Richard Socher, Christopher D. Manning, and Andrew Y. Ng. Learning new facts from knowledge bases with neural tensor networks and semantic word vectors. *CoRR*, abs/1301.3618, 2013.
- [8] Michael Collins. Log-linear models, 2013.
- [9] Ronan Collobert and Jason Weston. A unified architecture for natural language processing: deep neural networks with multitask learning. In William W. Cohen, Andrew McCallum, and Sam T. Roweis, editors, *ICML*, volume 307 of *ACM International Conference Proceeding Series*, pages 160–167. ACM, 2008.
- [10] S. Deerwester, S.T. Dumais, G.W. Furnas, T.K. Landauer, and R.A. Harshman. Indexing by latent semantic analysis. *Journal of the American Society for Information Science* 41, pages 391– 407, 1990.

- [11] John Duchi, Elad Hazan, and Yoram Singer. Adaptive subgradient methods for online learning and stochastic optimization. Technical Report UCB/EECS-2010-24, EECS Department, University of California, Berkeley, Mar 2010.
- [12] Anthony Fader, Stephen Soderland, and Oren Etzioni. Identifying relations for open information extraction. In EMNLP, pages 1535–1545. ACL, 2011.
- [13] Yoav Goldberg and Omer Levy. word2vec explained: deriving mikolov et al.'s negativesampling word-embedding method. In *arXiv preprint arXiv:1402.3722*, 2014.
- [14] Geoffrey E. Hinton. Learning distributed representations of concepts. In *Proceedings of the eighth annual conference of the cognitive science society*, pages 1–12. Amherst, MA, 1986.
- [15] Omer Levy and Yoav Goldberg. Dependency-based word embeddings. In Proceedings of the 52nd Annual Meeting of the Association for Computational Linguistics (Volume 2: Short Papers), pages 302–308, Baltimore, Maryland, June 2014. Association for Computational Linguistics.
- [16] Omer Levy and Yoav Goldberg. Linguistic regularities in sparse and explicit word representations. Baltimore, Maryland, USA, June 2014. Association for Computational Linguistics.
- [17] Christopher D. Manning, Prabhakar Raghavan, and Hinrich SchÄijtze. Introduction to Information Retrieval. Cambridge University Press, 2008.
- [18] Tomáš Mikolov, Stefan Kombrink, Lukáš Burget, Jan Černocký, and Sanjeev Khudanpur. Extensions of recurrent neural network language model. In Proceedings of the 2011 IEEE International Conference on Acoustics, Speech, and Signal Processing, ICASSP 2011, pages 5528–5531. IEEE Signal Processing Society, 2011.
- [19] George A. Miller. WordNet: A lexical database for English. Communications of the ACM, 38(11):39–41, November 1995.
- [20] Andriy Mnih and Geoffrey E. Hinton. A scalable hierarchical distributed language model. In D. Koller, D. Schuurmans, Y. Bengio, and L. Bottou, editors, *Advances in Neural Information Processing Systems* 21, pages 1081–1088. Curran Associates, Inc., 2009.
- [21] Andriy Mnih and Koray Kavukcuoglu. Learning word embeddings efficiently with noisecontrastive estimation. In C.J.C. Burges, L. Bottou, M. Welling, Z. Ghahramani, and K.Q. Weinberger, editors, Advances in Neural Information Processing Systems 26, pages 2265–2273. Curran Associates, Inc., 2013.
- [22] David Nadeau and Satoshi Sekine. A survey of named entity recognition and classification. *Lingvisticae Investigationes*, 30(1):3–26, 2007.
- [23] Jeffrey Pennington, Richard Socher, and Christopher Manning. Glove: Global vectors for word representation. In Proceedings of the 2014 Conference on Empirical Methods in Natural Language Processing (EMNLP), pages 1532–1543. Association for Computational Linguistics, 2014.
- [24] David E. Rumelhart, Geoffrey E. Hinton, and Ronald J. Williams. Neurocomputing: Foundations of research. chapter Learning Representations by Back-propagating Errors, pages 696–699. MIT Press, Cambridge, MA, USA, 1988.

- [25] Holger Schwenk. Continuous space language models. Comput. Speech Lang., 21(3):492–518, July 2007.
- [26] Fabrizio Sebastiani. Machine learning in automated text categorization. ACM COMPUTING SURVEYS, 34:1-47, 2002.
- [27] Rion Snow, Daniel Jurafsky, and Andrew Y. Ng. Learning syntactic patterns for automatic hypernym discovery. In Lawrence K. Saul, Yair Weiss, and Léon Bottou, editors, Advances in Neural Information Processing Systems 17, pages 1297–1304. MIT Press, Cambridge, MA, 2005.
- [28] Richard Socher, John Bauer, Christopher D. Manning, and Andrew Y. Ng. Parsing With Compositional Vector Grammars. In *ACL*. 2013.
- [29] F. M. Suchanek, G. Kasneci, and G. Weikum. Yago: a core of semantic knowledge. *Proceedings* of the 16th international conference on World Wide Web, pages 697–706, 2007.
- [30] Tomas Mikolov, Ilya Sutskever, Kai Chen, Greg S. Corrado, and Jeff Dean. Distributed representations of words and phrases and their compositionality. In *Advances in Neural Information Processing Systems*, pages 3111–3119, 2013.