## Dynamics of spin-orbit coupled Bose-Einstein condensates in a random potential

Sh. Mardonov,<sup>1,2,3</sup> M. Modugno,<sup>4,5</sup> and E. Ya. Sherman<sup>1,4</sup>

<sup>1</sup>Department of Physical Chemistry, University of the Basque Country UPV/EHU, 48080 Bilbao, Spain

<sup>2</sup> The Samarkand Agriculture Institute, 140103 Samarkand, Uzbekistan

<sup>3</sup> The Samarkand State University, 140104 Samarkand, Uzbekistan

<sup>5</sup>Department of Theoretical Physics and History of Science,

University of the Basque Country UPV/EHU, 48080 Bilbao, Spain

(Dated: July 31, 2021)

Disorder plays a crucial role in spin dynamics in solids and condensed matter systems. We demonstrate that for a spin-orbit coupled Bose-Einstein condensate in a random potential two mechanisms of spin evolution, that can be characterized as "precessional" and "anomalous", are at work simultaneously. The precessional mechanism, typical for solids, is due to the condensate displacement. The unconventional "anomalous" mechanism is due to the spin-dependent velocity producing the distribution of the condensate spin polarization. The condensate expansion is accompanied by a random displacement and fragmentation, where it becomes sparse, as clearly revealed in the spin dynamics. Thus, different stages of the evolution can be characterized by looking at the condensate spin.

PACS numbers: 03.75.Mn, 71.70.Ej, 03.75.Kk

Spin-orbit coupling (SOC) is responsible for many fascinating properties of solids [1] and cold atoms [2, 3]. Bose-Einstein condensates (BECs) of (pseudo)spin-1/2 particles provide novel opportunities for visualizing unconventional phenomena extensively studied experimentally (e.g. [4–7]) and theoretically (e.g. [8–16]).

In the presence of SOC, the spin of a particle rotates with a rate dependent on the particle's momentum. In disordered solids, randomization of momentum leads to the Dyakonov-Perel mechanism of spin relaxation [17] in macroscopic ensembles. Studies of BEC spin dynamics in a random potential are strongly different from those in solids in the following aspects: (i) one can access the evolution of a single wavepacket; (ii) one can study the effects of the anomalous spin-dependent velocity [18] in different regimes of disorder and SOC, and (iii) the spin dynamics of a BEC is influenced by interatomic interactions inside each wavepacket, which are impossible for electrons. Here we investigate these qualitatively new, unobservable in solids, effects in the spin evolution of a quasi one-dimensional Bose-Einstein condensate. Usually, one is interested in the long time behavior, where localization takes over [19–27]. In the presence of SOC, the localization was studied in Ref. [28]. Motivated by the fact that the evolving spin density is well-defined for the experimental observation only at short time intervals, we consider here the initial stage of the evolution.

We consider a SOC condensate tightly confined in the transverse directions to produce a quasi one-dimensional system, subject to a random optical field producing a disorder potential  $U_{\rm rnd}(x)$ . The two-component wave function  $\Psi(x,t) \equiv [\psi_{\uparrow}(x,t),\psi_{\downarrow}(x,t)]^{\rm T}$ , characterizing the spin 1/2 system with the density  $|\Psi|^2 = |\psi_{\uparrow}(x,t)|^2 + |\psi_{\downarrow}(x,t)|^2$  normalized to the total number of particles

 $N \gg 1$ , is obtained as a solution of the nonlinear Schrödinger equation  $i\hbar \partial_t \Psi = \hat{H}(t)\Psi$ . The effective Hamiltonian:

$$\widehat{H}(t) = \frac{\widehat{p}^2}{2M} + \frac{M\omega^2(t)}{2}x^2 + U_{\rm rnd}(x) + g\hbar\omega_0 a_{\rm ho}|\Psi|^2 + \frac{\alpha}{\hbar}\sigma_z\widehat{p} + \frac{\Delta_Z(t)}{2}\left(\boldsymbol{\sigma}\cdot\boldsymbol{m}\right)$$
(1)

includes the interatomic interaction in the Gross-Pitaevskii form [29, 30] with the dimensionless constant g [31]. Here M is the particle mass and the frequency of the trap  $\omega(t \leq 0) = \omega_0$ ,  $\omega(t > 0) = 0$  corresponds to a sudden switch off. The energy quantum  $\hbar\omega_0$  and the length  $a_{\rm ho} = \sqrt{\hbar/M\omega_0}$  represent the natural scales for the system description both for  $t \leq 0$  and t > 0. The SOC constant is  $\alpha$  and  $\sigma$  is the Pauli matrix vector. The Zeeman term  $\Delta_Z(t) (\boldsymbol{\sigma} \cdot \boldsymbol{m})/2$ , with  $\boldsymbol{m}$  being the synthetic magnetic field direction, prepares the initial spin state, and it is switched off at t = 0.

We assume a disorder produced by a random distribution of local potentials  $U_0 f(x - x_j)$  at positions  $x_j$  with the mean concentration n as:

$$U_{\rm rnd}(x) = U_0 \sum_j s_j f(x - x_j).$$
 (2)

Here  $s_j = \pm 1$  is a random function of j with  $\langle s_j \rangle = 0$ and  $\langle U_{\rm rnd}(x) \rangle = 0$ . We consider  $f(z) \equiv \exp\left(-z^2/\xi^2\right)$ with a small width  $\xi \ll a_{\rm ho}$  and assume a white-noise distribution of impurities, resulting in [32]:

$$\langle U_{\rm rnd}(x_1)U_{\rm rnd}(x_2)\rangle = \langle U_{\rm rnd}^2\rangle e^{-(x_1 - x_2)^2/2\xi^2},$$
 (3)

with  $\langle U_{\rm rnd}^2 \rangle = \sqrt{\pi/2} U_0^2 n \xi$ . By using Fermi's golden rule we define a scattering time  $\tau = v_{\rm ho} \hbar^2 / \pi n U_0^2 \xi^2$ , and a free path  $\ell = v_{\rm ho} \tau$  with the velocity  $v_{\rm ho} = \sqrt{\hbar \omega_0 / M}$  [33], and

<sup>&</sup>lt;sup>4</sup>IKERBASQUE Basque Foundation for Science, Bilbao, Spain

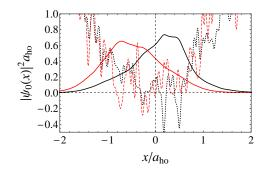


FIG. 1: (Color online.) Solid lines: two realizations of the ground state of a BEC with g = 0,  $\alpha = 0$  in the total potentials (in  $\hbar\omega_0$ -units) shown by dashed lines. Here and below we use  $U_0 = \hbar\omega_0$ ,  $\xi = a_{\rm ho}/32$ , and  $n = 80/a_{\rm ho}$ , corresponding to  $\omega_0 \tau \approx 4$ . The state with  $\langle x(0) \rangle > 0$  will be used for calculations of the wavepacket evolution. For illustrative reasons,  $U_{\rm rnd}(x)$  is rescaled by a factor 0.2.

require  $\ell/a_{\rm ho} \equiv \omega_0 \tau \gg 1$  as a weak disorder condition of our interest. As the initial condition, we take the ground state of  $\hat{H}(t < 0)$  in Eq. (1) at sufficiently strong  $\Delta_Z > 0$ and  $\boldsymbol{m} = (-1, -1, 0)/\sqrt{2}$ :

$$\Psi(x,t=0) = \psi_0(x) \left[1,1\right]^{\mathrm{T}} / \sqrt{2}.$$
 (4)

Two possible  $|\psi_0^2(x)|$  for g = 0 are shown in Fig. 1.

We characterize the spatial motion by three densitybased quantities: the center of mass position  $\langle x(t) \rangle$  and two shape-related parameters such as the width  $W(t) \equiv [\langle x^2(t) \rangle - \langle x(t) \rangle^2]^{1/2}$  and the normalized participation ratio  $\zeta(t)$  [34]:

$$\zeta(t) = \left[\sqrt{2\pi} \int_{-\infty}^{\infty} \left|\Psi(x,t)\right|^4 \frac{dx}{N^2}\right]^{-1}.$$
 (5)

To study the dynamics, we consider the force  $F_{\Psi}$ , defined as the derivative of the potential energy with respect to an infinitesimal "virtual" displacement  $\delta x$  as  $\Psi(x,t) \rightarrow \Psi(x + \delta x, t)$ . For a given realization of  $U_{\rm rnd}(x)$  one obtains

$$F_{\Psi} = -\frac{1}{N} \int_{-\infty}^{\infty} U_{\rm rnd}(x) \partial_x \left| \Psi(x,t) \right|^2 dx, \qquad (6)$$

with the disorder-averaged [32] variance:

$$\langle F_{\Psi}^2 \rangle = \frac{4\pi}{N^2} U_0^2 n \, \xi^2 \int \left[ \partial_x \left| \Psi(x,t) \right|^2 \right]^2 dx.$$
 (7)

This force with  $\langle F_{\Psi}^2 \rangle^{1/2} \sim \sqrt{n} \xi U_0 \zeta^{-3/2}(t)$ , being determined by the spatial derivative of the density, is sensitive to the local structure of the condensate, resulting in a strong decrease for smooth density distributions. Since at  $t \leq 0$  the ground state equilibrium requires  $F_{\psi_0} = M \omega_0^2 \langle x(0) \rangle$ , the disorder potential causes the displacement of the wavepacket from the center of the trap (cf. Fig. 1) by  $\langle x(0) \rangle = F_{\psi_0}/M \omega_0^2 \sim a_{\rm ho} \sqrt{a_{\rm ho}/\ell}$ .

The spin state is fully described by the reduced density matrix  $\rho(t)$  with

$$\rho_{11}(t) = \int |\psi_{\uparrow}(x,t)|^2 \frac{dx}{N}, \quad \rho_{22}(t) = \int |\psi_{\downarrow}(x,t)|^2 \frac{dx}{N}, \quad (8)$$
$$\rho_{12}(t) = \rho_{12}^*(t) = \int \psi_{\uparrow}^*(x,t)\psi_{\downarrow}(x,t)\frac{dx}{N}. \quad (9)$$

The rescaled purity  $P(t) = 2 \operatorname{tr} \rho^2(t) - 1$  with  $0 \le P(t) \le 1$ in the spin subspace is given by

$$P(t) = 1 + 4(|\rho_{12}(t)|^2 - \rho_{11}(t)\rho_{22}(t)).$$
(10)

The spin components  $\langle \sigma_i(t) \rangle \equiv \operatorname{tr} (\sigma_i \boldsymbol{\rho}(t))$  yield  $\rho_{12}(t) = (\langle \sigma_x(t) \rangle - i \langle \sigma_y(t) \rangle) / 2$ . With the initial state in Eq.(4) one obtains:  $\rho_{11}(t) = \rho_{22}(t) = 1/2$ ,  $P(t) = \langle \sigma_x(t) \rangle^2 + \langle \sigma_y(t) \rangle^2 = 4 |\rho_{12}(t)|^2$ , and  $\langle \sigma_z(t) \rangle = 0$ . The evolution of  $\rho_{12}(t)$  is given by  $\rho_{12}(t) = |\rho_{12}(t)| e^{i\phi_{12}(t)}$ . If  $|\rho_{12}(t)| = 1/2$  is conserved, the purity P(t) = 1, remains constant, and the spin evolution is a precession with  $\langle \sigma_x(t) \rangle = \cos \phi_{12}(t)$  and  $\langle \sigma_y(t) \rangle = -\sin \phi_{12}(t)$ . Equation (9) shows that the spin dynamics is determined by the condensate structure in terms of the overlap of  $\psi_{\uparrow}(x, t)$  and  $\psi_{\downarrow}(x, t)$ . This relation allows one to match the spin dynamics with the evolution of the wavepacket.

To understand the effect of disorder on the spin evolution, one needs to consider two mechanisms, which we will denote as "precessional" and "anomalous". To characterize the "precessional" mechanism, we introduce the precession length  $L_{\rm so} \equiv \hbar^2/M\alpha$ , where  $\phi_{12}(t) =$  $2(\langle x(t) \rangle - \langle x(0) \rangle)/L_{\rm so}$  is due to the condensate displacement [35]. The "anomalous" mechanism [18] appears owing to the fact that in the presence of SOC the velocity operator becomes spin-dependent:

$$\widehat{v} = \frac{i}{\hbar} \left[ \frac{\widehat{p}^2}{2M} + \frac{\alpha}{\hbar} \sigma_z \widehat{p}, \widehat{x} \right] = \frac{\widehat{p}}{M} + \frac{\alpha}{\hbar} \sigma_z, \qquad (11)$$

causing the experimentally observable spin-dipole oscillations [5] and a Zitterbewegung [6]. As a result, any initial  $\Psi(x, 0)$ , if it is not an eigenstate of  $\sigma_z$ , splits into spin-projected components. Therefore, the SOC leads, in addition to the precession, to a reduced  $|\rho_{12}(t)|$ , decreasing the purity and modifying the spin evolution making it dependent on the spin density distribution inside the condensate.

Noninteracting condensate. In Fig. 2 we present the evolution of W(t) and  $\zeta(t)$  obtained from the numerical solution [36] of the Schrödinger equation with g = 0. The corresponding P(t) (Eq. (10)) is shown in Fig. 3 and spin evolution is presented in Fig. 4. A somewhat irregular behavior of the presented quantities corresponds to propagation of a wavepacket in a random potential with a finite correlation length.

Immediately after releasing the harmonic potential, the condensate starts moving due to the random force in the direction of  $\langle x(0) \rangle$  with the acceleration  $F_{\psi_0}/M$ . The

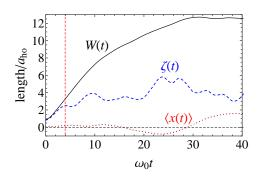


FIG. 2: (Color online) The wavepacket parameters (as marked near the lines) of a noninteracting BEC. The picture shows the wavepacket fragmentation, where W(t) exceeds  $\zeta(t)$ . The time dependences do not show qualitative changes with the realization of  $U_{\rm rnd}(x)$ . The vertical line corresponds to  $t = \tau$ .

spin precesses accordingly to the  $\langle x(t) \rangle$ -displacement, with  $\langle \sigma_y(t) \rangle = -\omega_0^2 t^2 \langle x(0) \rangle / L_{so}$ . The evolution of  $\langle \sigma_x(t) \rangle = \sqrt{P(t) - \langle \sigma_y(t) \rangle^2}$  has a different origin. In the precessional mechanism with P(t) = 1, one expects  $\langle \sigma_x(t) \rangle = \sqrt{1 - \langle \sigma_y(t) \rangle^2}$ , and, therefore, a quartic  $\sim t^4$ initial behavior. However, the initial behavior in Fig. 4(a) is parabolic rather than quartic since the time dependence of P(t) is important. At small t the wavefunction behaves as

$$\Psi(x,t) = \left[\psi_0(x - \alpha t), \psi_0(x + \alpha t)\right]^{\rm T}, \qquad (12)$$

and Eq.(9) with  $\Psi(x,t)$  in Eq. (12) yields P(t) = $1 - M\alpha^2 E_{\rm kin} t^2 / \hbar^4$ , where  $E_{\rm kin} \approx \hbar \omega_0 / 4$  is the initial kinetic energy. In addition, the condensate starts to spread due to the coordinate-momentum uncertainty. As a result of this spread, the force and the acceleration decrease, and  $\langle x(t) \rangle$  and  $\phi_{12}(t)$  acquire a sub- $t^2$  dependence. Thus, time-dependence of the spin is strongly related to the  $U_{\rm rnd}(x)$  where the condensate moves. The behavior of  $\langle \sigma_x(t) \rangle$  at this stage is always due to the component separation, demonstrating that two mechanisms of spin evolution are at work simultaneously. On the time scale of the initial wavepacket broadening (~  $\omega_0^{-1}$ ), the effect of the precession angle  $1 - \cos \phi_{12}(t)$  is of the order of  $a_{\rm ho}^2/L_{\rm so}^2 \times a_{\rm ho}/\ell$ , while the change in the purity 1 - P(t)is of the order of  $a_{\rm ho}^2/L_{\rm so}^2$ . Therefore, for  $\langle \sigma_x(t) \rangle$ , the effect of components separation is larger than the effect of precession by a factor of  $\sim \ell/a_{\rm ho}$ . Thus, at a weak disorder, the initial evolution of  $\langle \sigma_x(t) \rangle$  is due to the purity decrease, while  $\langle \sigma_u(t) \rangle$  evolves due to the spin precession.

At the following stage, for  $t \geq \tau$ , fragmentation of the condensate in the random potential begins, and  $\zeta(t)$ becomes smaller than W(t) (Fig. 2). The density distribution becomes relatively sparse and consists of several peaks of different width, in agreement with Ref. [20]. At this stage, the purity is related to the details of the wave function components. The evolution of P(t) in Fig. 3 shows a crossover to the oscillating plateau at time satis-

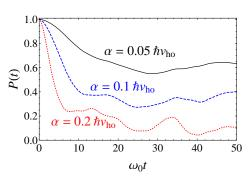


FIG. 3: (Color online) Purity of the spin state of a noninteracting BEC for different values of SOC. This Figure shows the crossover from decreasing P(t) to the randomly oscillating behavior.

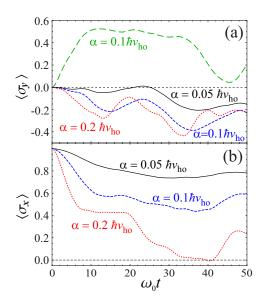
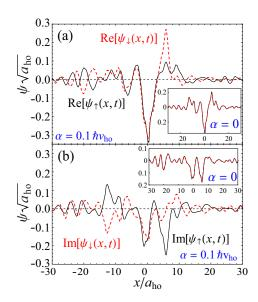


FIG. 4: (Color online) Time dependence of  $\langle \sigma_y(t) \rangle$  and  $\langle \sigma_x(t) \rangle$ for different values of  $\alpha$ . The upper curve in (a) is for the realization of the random potential in Fig. 1 with  $\langle x(0) \rangle < 0$ . The behavior of  $\langle \sigma_y(t) \rangle$  is mainly due to the spin precession.

fying condition  $2\alpha t/\hbar \sim \zeta(t)$ . The reasons for the change in the purity (Fig. 3) and the corresponding spin dynamics (Fig. 4) can be understood from Fig. 5, showing  $\operatorname{Re}[\psi_{\uparrow,\downarrow}(x,t)]$  and  $\operatorname{Im}[\psi_{\uparrow,\downarrow}(x,t)]$  after the fragmentation in a random potential has produced the irregular shape of the wavefunction [37]. In the presence of SOC, the spinor components are considerably different, and their relative oscillations lead to a decrease in  $|\rho_{12}(t)|$ , resulting in the purity decrease. If  $2\alpha\tau/\hbar \leq a_{\text{ho}}$ , the purity does not fall to zero and the spin length  $\sqrt{P(t)}$  remains approximately a constant at this stage. The oscillations correlate with the displacement  $\langle x(t) \rangle$  changing on the time scale of the order of  $\tau$  due to a nonvanishing force  $F_{\Psi}$ . The spin precesses with  $\langle \sigma_y(t) \rangle \sim \langle x(t) \rangle / L_{\text{so}}$  as can be seen in Fig. 4(a). Since  $|\langle x(t) \rangle|$  is of the order of



25 2 (a) 1 20 length/ $a_{\rm ho}$ 15 20 ò W(t)10  $\zeta(t)$ (b)0.8 g = 00.6 P(t)gN = 40.4 0.2  $\alpha = 0.1\hbar v_{\rm hc}$ 0 10 20 30 40 50  $\omega_0 t$ 

FIG. 5: (Color online) Components  $\psi_{\uparrow}(x,t)$  and  $\psi_{\downarrow}(x,t)$  (as marked near the plots) at  $t = 18\omega_0^{-1}$ . The small integral overlap of these functions corresponds to the oscillating plateau in Fig. 3. The insets show the two components at  $\alpha = 0$  [37].

 $\zeta(t) \sim \ell \ll L_{\rm so}$ , at sufficiently weak SOC  $\langle \sigma_y(t) \rangle \ll 1$ .

Effects of interaction. Here we address the effect of a moderately strong repulsion  $gN \sim 1$ , causing an increase in W(t) and  $\zeta(t)$ , as shown in Fig. 6, and, as a result, decreasing the random force (6) acting at the condensate. The repulsion accelerates the packet spread and the purity decreases faster due to the resulting decrease in  $|\rho_{12}(t)|$ . As a result, the effect of disorder in the spin dynamics weakens. The comparative behavior of purity is shown in Fig. 6. The corresponding spin evolution is presented in [37]. At  $gN \gg 1$ , the spin dynamics becomes mainly interaction-determined.

Conclusions. We have studied the dynamics of a single wavepacket of spin-orbit coupled Bose-Einstein condensate in a random potential on a time scale of tens of the scattering times. We have predicted experimentally observable features of the spin evolution such as the dependence of the spin dynamics on the initial state and a qualitative difference between spin components including a crossover from decreasing to a plateau-like behavior. The striking feature of this process is that two different mechanisms of spin dynamics - a precessional one and the other one due to the change in the spatial overlap of the spin components, take place simultaneously. The former mechanism is due to the spin precession related to the condensate displacement, while the latter one, not seen in solids, is caused by the spatial separation of the spin components attributed to the anomalous spin-dependent velocity [18].

This work was supported by the University of Basque Country UPV/EHU under program UFI 11/55, Spanish

FIG. 6: (Color online) (a) The wavepacket parameters for g = 0 (solid lines) and for gN = 4 (dashed lines);  $\alpha = 0.1\hbar v_{\text{ho}}$ . (b) The spin purity for  $\alpha = 0.1\hbar v_{\text{ho}}$ . This Figure is obtained for a different realization of disorder with respect to that in Fig. 2.

MEC (FIS2012-36673-C03-01 and FIS2012-36673-C03-03), and Grupos Consolidados UPV/EHU del Gobierno Vasco (IT-472-10). S.M. acknowledges EU-funded Erasmus Mundus Action 2 eASTANA, "evroAsian Starter for the Technical Academic Programme" (Agreement No. 2001-2571/001-001-EMA2).

- Spin Physics in Semiconductors Springer Series in Solid-State Sciences, Ed. by M. I. Dyakonov, Springer (2008).
- [2] H. Zhai, Int. J. Mod. Phys. B 26, 1230001 (2012).
- [3] V. Galitski and I. B. Spielman, Nature **494**, 49 (2013).
- [4] Y.-J. Lin, K. Jiménez-García, and I. B. Spielman, Nature 471, 83 (2011).
- [5] J.-Y. Zhang, S.-C. Ji, Z. Chen, L. Zhang, Z.-D. Du, B. Yan, G.-S. Pan, B Zhao, Y.-J. Deng, H. Zhai, S. Chen, and J.-W. Pan, Phys. Rev. Let. **109**, 115301 (2012).
- [6] Ch. Qu, Ch. Hamner, M. Gong, Ch. Zhang, and P. Engels, Phys. Rev. A 88, 021604 (2013).
- [7] S.-C. Ji, J.-Y. Zhang, L. Zhang, Z.-D. Du, W. Zheng, Y.-J. Deng, H. Zhai, Sh. Chen, and J.-W. Pan, Nature Physics 10, 314 (2014).
- [8] T. D. Stanescu, B. Anderson, and V. Galitski, Phys. Rev. A 78, 023616 (2008).
- [9] Y. Li, G. I. Martone, and S. Stringari, EPL 99, 56008 (2012);
  G. I. Martone, Y. Li, L. P. Pitaevskii, and S. Stringari, Pys. Rev. A 86, 063621 (2012).
- [10] Y. Zhang, L. Mao, and Ch. Zhang, Phys. Rev. Lett. 108, 035302 (2012).
- [11] V. Achilleos, D. J. Frantzeskakis, P. G. Kevrekidis, and D. E. Pelinovsky, Phys. Rev. Lett. **110**, 264101 (2013).
- [12] T. Ozawa, L. P. Pitaevskii, and S. Stringari, Phys. Rev.

A 87, 063610 (2013).

- [13] R. M. Wilson, B. M. Anderson, and Ch. W. Clark, Phys. Rev. Lett. 111, 185303 (2013).
- [14] Q.-Q. Lü and D. E. Sheehy, Phys. Rev. A 88, 043645 (2013).
- [15] B. M. Anderson, I. B. Spielman, and G. Juzeliuñas, Phys. Rev. Lett. **111**, 125301 (2013).
- [16] L. Dong, L. Zhou, B. Wu, B. Ramachandhran, and H. Pu, Phys. Rev. A 89, 011602 (2014).
- [17] M. I. Dyakonov and V. I. Perel, Sov. Phys. Solid State 13, 3023 (1972).
- [18] E. N. Adams and E. I. Blount, J. Phys. Chem. Solids 10, 286 (1959).
- [19] L. Sanchez-Palencia, D. Clément, P. Lugan, P. Bouyer, G. V. Shlyapnikov, and A. Aspect, Phys. Rev. Lett. 98, 210401 (2007).
- [20] Ch. Skokos, D. O. Krimer, S. Komineas, and S. Flach, Phys. Rev. E **79**, 056211 (2009).
- [21] A. S. Pikovsky and D. L. Shepelyansky, Phys. Rev. Lett. 100, 094101 (2008).
- [22] S. Flach, D. O. Krimer, and Ch. Skokos, Phys. Rev. Lett. 102, 024101 (2009).
- [23] M. Larcher, F. Dalfovo, and M. Modugno, Phys. Rev. A 80, 053606 (2009).
- [24] I. L. Aleiner, B. L. Altshuler, and G. V. Shlyapnikov, Nature Physics 6, 900 (2010).
- [25] M. Larcher, T. V. Laptyeva, J. D. Bodyfelt, F. Dalfovo, M. Modugno, and S. Flach, New J. Phys. 14, 103036 (2012).
- [26] B. Min, T. Li, M. Rosenkranz, and W. Bao, Phys. Rev. A 86, 053612 (2012).
- [27] J. Dujardin, T. Engl, and P. Schlagheck, cond-mat arXiv:1510.06857.
- [28] L. Zhou, H. Pu, and W. Zhang, Phys. Rev. A 87, 023625 (2013).
- [29] F. Dalfovo, S. Giorgini, L. P. Pitaevskii, and S. Stringari, Rev. Mod. Phys. 71, 463 (1999).
- [30] L. Pitaevskii and S. Stringari, Bose-Einstein Condensation (International Series of Monographs on Physics), Oxford University Press (2003).
- [31] For simplicity we assume spin-independent interactions. A possible spin dependence of g does not have a strong impact on our results. For <sup>87</sup>Rb in the presence of a transverse harmonic confinement with frequency  $\omega_{\perp} = 2\pi \times 100$  Hz, the constant g is of the order of  $10^{-3}$  [29, 30]. With  $\omega_0 = 2\pi \times 10$  and  $N = 10^3$ , the mean distance between the atoms in the condensate is of the order of  $10^{-4}$  cm. This value greatly exceeds the interatomic scattering length of the order of  $5 \times 10^{-7}$  cm, justifying the applicability of the mean-field theory.
- [32] For the averaging technique, see: A.L. Efros and B.I. Shklovskii, *Electronic Properties of Doped Semiconduc*tors (Springer, Heidelberg, 1989).
- [33] For a <sup>87</sup>Rb condensate and  $\omega_0 = 2\pi \times 10$  Hz, we obtain  $a_{\rm ho} \approx 3 \times 10^{-4}$  cm and  $v_{\rm ho} \approx 0.02$  cm/s.
- [34] The normalization factor  $\sqrt{2\pi}$  is chosen for satisfying condition  $W = \zeta$  for Gaussian wavepackets.
- [35] The conventional Dyakonov-Perel' mechanism would demonstrate itself in ensembles of spin-orbit coupled Bose-Einstein condensates as the total spin dephasing due to different  $\langle x(t) \rangle$  and, therefore,  $\phi_{12}(t)$  for each condensate in the ensemble. The analysis of this mechanism is beyond the scope of our interest.
- [36] Same results can be obtained by gauging spin-orbit cou-

pling out by a coordinate-dependent spin rotation: I. V. Tokatly and E. Ya. Sherman, Phys. Rev. B **82** 161305 (2010); V. A. Slipko and Y. V. Pershin, Phys. Rev. B **84**, 155306 (2011).

[37] See Supplemental Material for the shapes of the spinor components before and after the fragmentation for a stronger spin-orbit coupling and dynamics of spin components in the presence of moderate interatomic interaction.

## Supplemental Material for "Dynamics of spin-orbit coupled Bose-Einstein condensate in a random potential"

## SPIN COMPONENTS OF CONDENSATE WAVEFUNCTIONS.

Here we present wavefunctions of spin-orbit coupled condensate at different stages, corresponding to the times before and after the fragmentation.

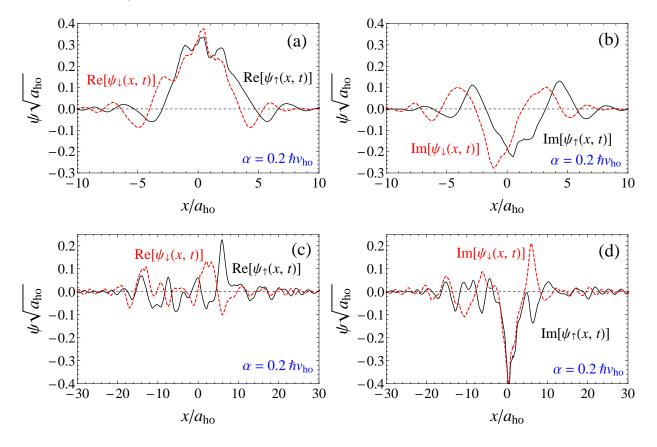


FIG. 7: Real and imaginary components of the wavefunction at different times for  $\alpha = 0.2\hbar v_{\rm ho}$ . The upper row corresponds to a relatively short time  $t = 3\omega_0^{-1}$  where the condensate is not yet fragmented, while the lower row corresponds to the fragmented BEC at  $t = 12\omega_0^{-1}$ . Panels (a) and (b) show that before the fragmentation starts, the spin-projected components  $\psi_{\uparrow}(x,t)$  and  $\psi_{\downarrow}(x,t)$  are very similar. At the fragmentation a multiple peak structure is formed and the spinor components become considerably different to decrease the rescaled purity P(t) of the system (Eq. (10) of the main text). The relative stabilization and oscillations of the purity are due to the fact that for the multiple peak structure there is no a monotonous decrease in  $|\rho_{12}(t)|$  (as defined in Eq. (9) of the main text) with time.

## EFFECT OF INTERATOMIC REPULSION ON SPIN DYNAMICS.

Here we present the effect of moderate repulsion gN = 4 on the spin dynamics.



7

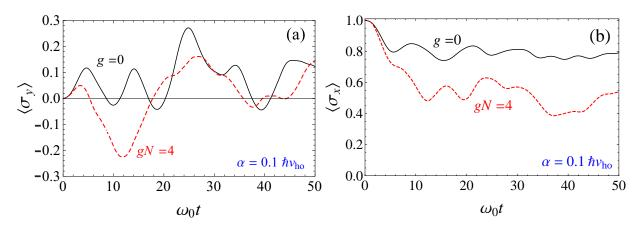


FIG. 8: Time dependence of the spin components. Solid lines are for noninteracting condensate and dashed lines are for the interacting (as marked near the plots) one. At small t the behavior of the spin components rather weakly depends on the interaction since the initial width and position of the wave packet is almost the same for g = 0 and gN = 4. With the course of time the difference increases. We note that in this case  $|\langle \sigma_y(t) \rangle| \ll 1$  and  $\langle \sigma_x(t) \rangle \approx P^{1/2}(t)$ . The qualitative features of the behavior of  $\langle \sigma_y(t) \rangle$ , dependent on the displacement of the entire condensate, do not change for gN = 4 since the interaction does not lead to an *external* force acting on the condensate.