Shell model predictions for ¹²⁴Sn double-beta decay

Mihai Horoi^{*} and Andrei Neacsu[†]

Department of Physics, Central Michigan University, Mount Pleasant, Michigan 48859, USA

(Dated: February 21, 2018)

Neutrinoless double-beta $(0\nu\beta\beta)$ decay is a promising beyond Standard Model process. Twoneutrino double-beta $(2\nu\beta\beta)$ decay is an associated process that is allowed by the Standard Model, and it was observed in about 10 isotopes, including decays to the excited states of the daughter. ¹²⁴Sn was the first isotope whose double-beta decay modes were investigated experimentally, and despite few other recent efforts, no signal has been seen so far. Shell model calculations were able to make reliable predictions for $2\nu\beta\beta$ decay half-lives. Here we use shell model calculations to predict the $2\nu\beta\beta$ decay half-life of ¹²⁴Sn. Our results are quite different from the existing quasiparticle randomphase approximation (QRPA) results, and we envision that they will be useful for guiding future experiments. We also present shell model nuclear matrix elements for two potentially competing mechanisms to the $0\nu\beta\beta$ decay of ¹²⁴Sn.

PACS numbers: 14.60.Pq, 21.60.Cs, 23.40.-s, 23.40.Bw

I. INTRODUCTION

Neutrinoless double-beta decay is a low-energy nuclear process that could identify beyond Standard Model (BSM) physics, especially the lepton number violation (LNV) effects and exotic neutrino properties, such as the neutrino mass scale and whether neutrino is a Dirac or a Majorana fermion [1]. Neutrino oscillation experiments have successfully measured the squared mass differences among neutrino mass eigenstates [2-7], yet the nature of the neutrinos and the absolute neutrino masses cannot be obtained from such measurements. This has led to both theoretical and experimental efforts dedicated to the discovery of the $0\nu\beta\beta$ decay mode, as reflected by the large numbers of recent reviews [8–10]. The simplest and most studied mechanism is the exchange of light Majorana neutrinos in the presence of left handed weak interaction, but other possible mechanisms contributing to the total $0\nu\beta\beta$ decay rate are taken into consideration [11–14]. Such mechanisms include the contribution of the right-handed currents [15, 16], and mechanisms involving super-symmetry [10, 17]. $0\nu\beta\beta$ decay and the analysis of the same-sign dilepton decay channels at hadron colliders [18–21] are the best approaches to investigate these mechanisms. However, $0\nu\beta\beta$ decay results from several isotopes would be necessary to disentangle contributions of different mechanisms [13, 14, 22]. Additional information regarding the neutrino physics parameters could be obtained from large-baseline and new reactor neutrino oscillation experiments [23], and from cosmology [24].

Two-neutrino double-beta decay is an associated process that is allowed by the Standard Model, and it was observed in about 10 isotopes, including decays to the excited states of the daughter [25]. ¹²⁴Sn was the first isotope whose double-beta decay modes were investigated experimentally [26, 27]. The Q-value for the decay to the ground state (g.s.), 2.289 MeV, is slightly smaller than those of ¹³⁰Te and ¹³⁶Xe, but it is larger than that of ⁷⁶Ge decay. As a consequence, the phase space factor (see below) for $2\nu\beta\beta$ decay of ¹²⁴Sn is about ten times larger than that of ⁷⁶Ge, while the $0\nu\beta\beta$ phase space factor of 124 Sn is about four times larger than that of 76 Ge. Double-beta decay modes of ¹²⁴Sn were also recently investigated experimentally by several groups [28–31], but no signal has been seen so far. The best upper limit obtained was about 1×10^{21} yr [28], very close to the QRPA prediction of 2.7×10^{21} yr for the $2\nu\beta\beta$ transition to the first excited 0_1^+ state of the daughter [32], which was used as guidance (see also Table 21 in Ref. [33]). The QRPA prediction [32, 33] for the $2\nu\beta\beta$ transition to the g.s. of the daughter was available at the time of these experiments, $\tilde{T}_{1/2}^{2\nu} = 7.8 \times 10^{19}$ yr, but this transition was also not observed.

¹²⁴Sn is still considered for the experimental investigations of its double-beta decay modes by the TIN.TIN experiment [34], and reliable predictions of $2\nu\beta\beta$ decav half-lives and $0\nu\beta\beta$ nuclear matrix elements (NME) would energize the experimental effort and could save millions of dollars and time. Shell model calculations were able to make a reliable prediction for $2\nu\beta\beta$ decay half-life of 48 Ca [35], which was later confirmed by the experimental data [36]. We calculated the $2\nu\beta\beta$ for several isotopes of immediate experimental interest, including 48 Ca [12, 37], 76 Ge [38], 82 Se [39], 130 Te, and 136 Xe [40]. Here we use shell model calculations to predict the $2\nu\beta\beta$ decay half-lives of ¹²⁴Sn, including transitions to the g.s., and to the first excited 2^+_1 and 0^+_1 states of the daughter. Our results are different from those of the existing QRPA [32] and shell model [41] calculations.

Recent experimental proposals to investigate the $0\nu\beta\beta$ decay of ¹²⁴Sn [34] raised the need for accurate calculations of the $0\nu\beta\beta$ nuclear matrix elements for this isotope to guide the experimental effort. The accuracy of the calculated nuclear matrix elements still represents the largest uncertainty in the theoretical analyses of the neutrinoless double-beta decay. These NME are currently in-

^{*} mihai.horoi@cmich.edu

[†] neacs1a@cmich.edu

vestigated by several methods, such as Interacting Shell Model (ISM) [12, 38–40, 42–49], QRPA [22, 50–53], Interacting Boson Model (IBM-2) [54–57], Projected Hartree Fock Bogoliubov (PHFB) [58], Energy Density Functional (EDF) [59], and the Relativistic Energy Density Functional (REDF) [60] method. There are still large differences among the NME calculated with different methods and by different groups, and that has been a topic of many debates in the literature (see e.g. [61, 62]).

We calculate the NME for $2\nu\beta\beta$ and $0\nu\beta\beta$ decay of ¹²⁴Sn in a shell model approach, using a recently proposed effective Hamiltonian, which was fine-tuned with experimental data for Sn isotopes. Realistic effective nucleon-nucleon (nn) interactions, derived from free nnpotentials, form the microscopic basis of shell model calculations [63]. However, these effective Hamiltonians often require additional fine-tuning to the available data to gain real predictive power. For the calculations reported in this paper, we use a recently proposed shell model effective Hamiltonian (called SVD here) [64] and the shell model space jj55 consisting of the $0g_{7/2}$, $1d_{5/2}$, $1d_{3/2}$, $2s_{1/2}$ and $0h_{11/2}$ valence orbitals. To ensure the reliability of the results, we investigate this Hamiltonian by performing calculations of spectroscopic quantities, and comparing them to the latest experimental data available for the nuclei involved in the decay, i.e. ¹²⁴Sn and ¹²⁴Te. These tests include the energy spectra, the $B(E2) \uparrow$ transition probabilities, the Gamow-Teller (GT) strengths, and the occupation probabilities for both neutrons and protons [40].

The paper is organized as follows. In the following Section we briefly present the formalism for NME involved in the expressions of $\beta\beta$ decay half-lives via exchange of both light Majorana neutrinos and heavy neutrinos mechanisms. Section III presents some shell model results of the SVD effective Hamiltonian validating the spectroscopy of ¹²⁴Sn and ¹²⁴Te. The NME are shown in Section IV, $2\nu\beta\beta$ calculations in subsection IV A, and the $0\nu\beta\beta$ results in subsection IV B, including an overview of recently reported NME results in IV C. Section V is dedicated to conclusions.

II. $\beta\beta$ DECAY FORMALISM

The $0\nu\beta\beta$ half-lives are usually expressed as a product of a leptonic phase space factor (PSF), a NME that depends on the nuclear structure of the mother and that of the daughter nuclei, and a LNV parameter related to the BSM mechanism considered. To obtain reliable limits for the LNV parameters, accurate measurements of the $0\nu\beta\beta$ decay half-lives accompanied by precise calculations of the PSF and NME are needed. Considering the exchange of light left-handed neutrinos and heavy righthanded neutrinos, the following expression for $0\nu\beta\beta$ de-

$$\left[T_{1/2}^{0\nu}\right]^{-1} = G_{01}^{0\nu} g_A^4 \left(\left|M_{\nu}^{0\nu}\right|^2 \left|\eta_{\nu L}\right|^2 + \left|M_N^{0\nu}\right|^2 \left|\eta_{NR}\right|^2\right).$$
(1)

Here $G_{01}^{0\nu}$ is the phase space factor for this decay mode [33, 65, 66] that depends on the decay energy and nuclear charge, $M_{\nu,N}^{0\nu}$ are the the NME, $\eta_{\nu L}$ and η_{NR} are the neutrino physics parameters associated to the light neutrino-exchange and the heavy neutrino-exchange mechanisms, respectively [12, 22]. The expressions for $M_{\nu,N}^{0\nu}$ have the following structure:

$$M_{\nu,N}^{0\nu} = M_{GT}^{0\nu} - \left(\frac{g_V}{g_A}\right)^2 \cdot M_F^{0\nu} + M_T^{0\nu} , \qquad (2)$$

where g_V and g_A are the vector and the axial-vector coupling strengths, respectively, while $M_{GT}^{0\nu}$, $M_F^{0\nu}$ and $M_T^{0\nu}$ are the Gamow-Teller (GT), the Fermi(F) and the Tensor (T) components, respectively. Explicit expressions for $M_{\alpha}^{0\nu}$ ($\alpha = GT$, F, T) can be found in several papers, for example Ref. [39]. They are defined to be dimensionless. Our method includes short-range correlations (SRC), finite nucleon size effects (FNS), and higher order corrections of the nucleon current [12, 39, 46–49].

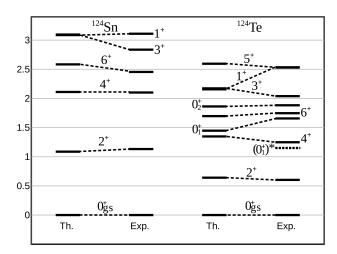


FIG. 1. The calculated energy levels (in MeV) for 124 Sn and 124 Te (left columns) compared to experiment (right columns).

For $2\nu\beta\beta$ decay, the half-life for the transition to a state of angular momentum J (J = 0 or 2) of the daughter nucleus is given to a good approximation by [37]

$$\left[T_{1/2}^{2\nu}\right]^{-1} = G^{2\nu}(J)g_A^4 \left| (m_e c^2)^{J+1} M_{2\nu}(J) \right|^2, \quad (3)$$

where $G^{2\nu}(J)$ is a phase space factor [33, 67, 68], and $M_{2\nu}(J)$ is the $2\nu\beta\beta$ NME, which can be calculated as [33, 37]

$$M_{2\nu}(J) = \frac{1}{\sqrt{J+1}} \sum_{k} \frac{\left\langle J_{f} || \sigma \tau^{-} || 1_{k}^{+} \right\rangle \left\langle 1_{k}^{+} || \sigma \tau^{-} || 0_{i}^{+} \right\rangle}{\left(E_{k} + E_{J} \right)^{J+1}}.$$
(4)

Here the k-sum is taken over the 1_k^+ states with excitation energies E_k in the intermediate nucleus, ¹²⁴Sb in this case. $E_J = \frac{1}{2}Q_{\beta\beta}(J) + \Delta M$, where $Q_{\beta\beta}(J)$ is the Qvalue for the transition to the state of angular momentum J in the daughter nucleus, and ΔM is the difference in mass between the intermediate nucleus and the decaying nucleus. The nuclear matrix elements can be calculated efficiently using a strength function approach [69].

III. ANALYSIS AND VALIDATION OF THE EFFECTIVE HAMILTONIAN

For the shell model calculations of the $^{124}\mathrm{Sn}\ \beta\beta$ decay NME, we need a suitable effective Hamiltonian, one which can reliably describe the structure of the nuclei involved in the decay. One option is the use an effective Hamiltonian in a large model space that includes the $0g_{9/2}, 0g_{7/2}, 1d_{5/2}, 1d_{3/2}, 2s_{1/2}, 0h_{11/2}$, and $0h_{9/2}$ orbitals (called ij77). This approach was successfully used in the case of 136 Xe [48]. However, the shell-model dimensions for ¹²⁴Sn in this model space are too large. Another option is using the jj55 model space and an effective Hamiltonian fine-tuned to the experimental data. Extending our previous analysis from Ref. [40], we now investigate the SVD Hamiltonian reported in Ref. [64]. This effective Hamiltonian was obtained starting with a realistic CD-Bonn nn potential [70], and the core-polarization effects have been taken into account via many-body perturbation theory [63]. The resulting jj55 Hamiltonian was further fine-tuned using the experimental data for Sn isotopes. Ref. [64] presents a detailed study of this effective Hamiltonian for Sn isotopes. Here we analyze how accurately it describes the nuclei of interest for this study by comparing to the available experimental data.

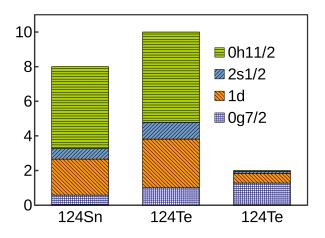


FIG. 2. (Color online) Theoretical neutron shell vacancies for 124 Sn and 124 Te, and proton shell occupancies for 124 Te (right column).

Using this effective Hamiltonian, we calculate and compare with the experimental data, when available, the following spectroscopic quantities for the nuclei in the region of interest: the energy spectra for some $[0^+ - 6^+]$ states, $B(E2) \uparrow$ transition probabilities, occupation probabilities and the Gamow-Teller strengths. For some of these quantities, such as the occupancies and the GT strengths, experimental data is not yet available, but we present our theoretical results hoping that future experimental investigations will be validating these predictions. This Hamiltonian was previously investigated in a similar analysis [40] done for ¹³⁰Te and ¹³⁶Xe.

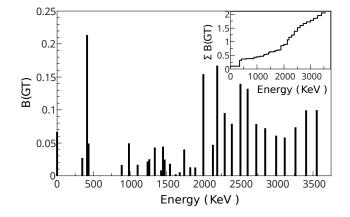


FIG. 3. Calculated $^{124}{\rm Sn}$ GT strengths. The inset presents the calculated GT running sum.

A. Energy levels

We use the SVD Hamiltonian to investigate the lowenergy states for the initial and the final nuclei, 124 Sn and 124 Te, respectively. Fig. 1 presents the low-energy spectra calculated with the SVD Hamiltonian compared the experimental data [71]. In the case of the initial nucleus, 124 Sn, our shell model calculations describe the experimental levels with very good accuracy. This is expected since this Hamiltonian was fine-tuned using experimental energies of yrast states for Sn isotopes, including 124 Sn.

Describing the daughter nucleus, ¹²⁴Te, is more challenging. First, because it was not included in the finetuning, and in addition, the experimental data available is not very clear about the first excited 0^+ state, which is very important for our analysis. In particular, although the recent double-beta decay experimental studies [28– 30] assume that this state is at 1.156 MeV excitation energy, the latest Nuclear Data Sheets [71, 72] analyzing this mass region exclude this level and put the first excited 0^+ state at 1.657 MeV. Refs. [28–30] relied on two editions of Table of Isotopes [73, 74] when considering this state, but the associated gamma rays included in the Table of Isotopes are extremely weak and unreliable. Moreover, QRPA theoretical predictions of the $2\nu\beta\beta$ transitions to the first excited 0⁺ state of ¹²⁴Te [32, 33, 75] were using until recently the Table of Isotopes assignment. Our calculation puts this level at 1.44 MeV, in-between 1.156 MeV and 1.657 MeV. Given the known uncertainty of the shell model results, one cannot exclude the 1.156 MeV assignment. The calculated second excited 0^+ state, however, is just very close to the experimental energy listed in the Nuclear Data Sheets (see Fig. 1). This result favors the Nuclear Data Sheets assignment. However, we decided to still consider the Table of Isotopes assignment for energy of the first excited 0^+ state as an alternative possibility. This state, the first excited 0^+ state assumed to have 1.156 MeV excitation energy when calculating the phase space factors, is denoted with $(0^+_1)^*$ throughout this paper (see Fig. 1, and Tables III and IV).

For the yrast states of 124 Te we get reasonable results, only the first 1⁺ state being underestimated by 350 MeV. In addition, for the second 2⁺ (not included in Fig. 1) we get an excitation energy of 1.294 MeV, very close to the experimental value of 1.326 MeV. This leads us to consider this effective Hamiltonian as well suited for the description of the spectra for these initial and final nuclei involved in the $\beta\beta$ decay.

TABLE I. The calculated $B(E2) \uparrow (e^2 b^2)$ values of ¹²⁴Sn and ¹²⁴Te nuclei compared to the adopted values [76, 77].

	$^{124}\mathrm{Sn}$			
$B(E2)\uparrow_{th.} B(E2)\uparrow_{ad.}$	0.146	0.579	0.505	0.340
$B(E2)\uparrow_{ad.}$	0.162	0.560	0.474	0.380

B. $B(E2) \uparrow$ transitions

When calculating the $B(E2) \uparrow$ values, we use the neutron effective charge $(e_n^{eff} = 0.88e)$ recommended [64] for Sn isotopes when using this effective Hamiltonian. For the proton effective charge, we consider $e_p^{eff} = 1.88e$, which appears to describe well the $B(E2) \uparrow$ transitions in Te isotopes. The results for ¹²⁴Sn, ¹²⁴Te, ¹²⁶Te, and ¹²⁸Te are displayed in Table I where we find very good agreement with the adopted $B(E2) \uparrow$ data [76, 77].

C. Occupation probabilities

A good description of the experimental occupation probabilities, although not always sufficient, it is generally necessary to validate shell model predictions. For the nuclei of interest we could not find reliable experimental data for the comparison of the neutron vacancies in 124 Sn and 124 Te, and of the proton occupancies in 124 Te. We include our theoretical predictions for the occupation probabilities in Table II and in Fig. 2. The occupation probabilities of the $1d_{5/2}$ and $1d_{3/2}$ orbitals are summed up and presented as 1d, similar to the Figures 2-4 of Ref. [40].

TABLE II. Theoretical neutron (n) shell vacancies for ¹²⁴Sn and ¹²⁴Te, and proton (p) shell occupancies for ¹²⁴Te denoted with p.

	$0g_{7/2}$	1d	$2s_{1/2}$	$0h_{11/2}$
n $^{124}\mathrm{Sn}$	0.578	2.078	0.609	4.735
n $^{124}\mathrm{Te}$	1.003	2.813	0.970	5.214
p $^{124}\mathrm{Te}$	1.276	0.545	0.128	0.050

D. *GT* strengths

The validation of the Gamow-Teller strength distribution is particularly relevant for a good description of double-beta decay rates. Using this effective Hamiltonian, the spin-orbit partners orbitals of $0g_{9/2}$ and $0h_{9/2}$ are missing in the ij55 model space, and therefore the Ikeda sum-rule is not satisfied. In a previous paper [40], we have studied the effects of GT sum-rule for 130 Te and 136 Xe, and we were able to compare with the experimental data. In this case of the $^{124}\mathrm{Sn}$ nucleus no reliable experimental data could be found, and we can not present a comparison. Fig. 3 shows our calculated GT strengths for the transition of ¹²⁴Sn to ¹²⁴Sb. The running GT sum is displayed in the inset of the plot. A quenching factor $q_f = 0.74$ was used in the calculations presented in Fig. 3, the same value that was utilized in the $2\nu\beta\beta$ NME calculations from Section IV A.

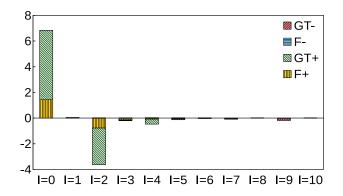


FIG. 4. (Color online) *I*-pair NME decomposition: Gamow-Teller and Fermi (multiplied by $-(g_V/g_A)^2$) matrix elements for the $0\nu\beta\beta$ decay of ¹²⁴Sn (light neutrino-exchange) for configurations with pairs of neutrons/protons coupled to some spin (*I*) and some parity (positive or negative). CD-Bonn SRC parameterization was used.

IV. NUCLEAR MATRIX ELEMENTS FOR ¹²⁴Sn

Following the investigation of the SVD Hamiltonian for spectroscopic quantities of the initial ¹²⁴Sn and the final ¹²⁴Te nuclei, we present the NME for the doublebeta decay of ¹²⁴Sn. Calculations of the $2\nu\beta\beta$ decay are presented in Subsection IV A. We consider these results

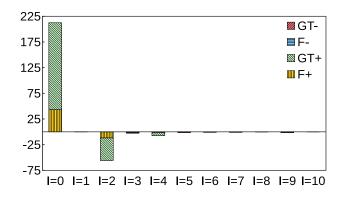


FIG. 5. (Color online) Same as Fig. 4, for heavy neutrinoexchange.

as particularly important for the upcoming Sn $\beta\beta$ experiments [34], as predictions of the half-lives can be made. Subsection IV B presents the results of our calculations for the $0\nu\beta\beta$ decay NME. These calculations are compared with other results from the literature in Table V for the light neutrino-exchange mechanism, and in Table VI for the heavy neutrino-exchange case. For a better overview of the spread of the NME obtained with different nuclear structure methods and by different groups, we also display these values in Fig. 6 (light) and Fig. 7 (heavy). $g_A = 1.27$ was used in Eqs. (1) and (3) to calculate all the half-lives reported below.

A. $2\nu\beta\beta$ decay of ¹²⁴Sn NME

As we mentioned in the Introduction, double-beta decay modes of ¹²⁴Sn were recently investigated experimentally by several groups [28–31]. The emphasis was on decays to the excited states, but no signal has been seen so far. The best upper limit obtained for the halflife, 1×10^{21} yr, was reported in Ref. [28] (which seems that was using the QRPA prediction for the $2\nu\beta\beta$ transition to the first excited 0_1^+ state of the daughter given in Refs. [32, 33], 2.7×10^{21} yr, as guidance). A QRPA prediction for the $2\nu\beta\beta$ half-life for the transition to the ground state of the ¹²⁴Te was available at the time of these experiments, 7.8×10^{19} yr, but this transition was also not observed. However, as discussed in section III A, all these studied, experimental and theoretical, used an assignment for the first excited 0_1^+ state that was not validated by the recent Nuclear Data Sheets [71]. We also mentioned in the Introduction, that the shell model calculations were able to make reliable predictions for $2\nu\beta\beta$ decay half-life of ⁴⁸Ca [35] before the experimental measurements. At the time when the above experiments for ¹²⁴Sn were performed a shell model half-life for the $2\nu\beta\beta$ decay to the g.s. of ¹²⁴Te was available in Ref.[41], but this conference proceedings reference provided little information about the calculations.

We calculated the $2\nu\beta\beta$ NME for several isotopes of immediate experimental interest, including ⁴⁸Ca [12, 37],

 76 Ge [38], 82 Se [39], 130 Te, and 136 Xe [40]. Here we use shell model calculations to predict the $2\nu\beta\beta$ decay halflives of ¹²⁴Sn, including transitions to the g.s., and to the first excited 2_1^+ and 0_1^+ states of 124 Te. One of the main sources of uncertainty of the associated NME is the quenching factor q_f of the Gamow-Teller operator, $\sigma\tau^$ in Eq. (4), which was observed in many shell model calculations. The typical q_f value for the pf-shell model space is 0.74 [78], but it varies in model spaces such as ij55 due to the missing spin-orbit partners that breaks the Ikea sum-rule [48]. However, for a fine-tuned Hamiltonian, the Gamow-Teller strength gets distorted towards lowenergy, and the q_f that describes the $2\nu\beta\beta$ NME seems to be more stable and closer to 0.7 [38–40, 79]. In Ref. [40] we found for the same SVD Hamiltonian and the same jj55 model space that the quenching factors that describe well the $2\nu\beta\beta$ NME of ¹³⁰Te and ¹³⁶Xe were 0.71 and 0.68, respectively. In Ref. [40] we compared the calculated NME for ¹³⁰Te with that reported in Ref. [80] (for 136 Xe we use the NME from Ref. [64] in [40]) to extract these quenching factors. An updated analysis of the experimental data [25], which is using updated halflives and phase space factors [68] for both isotopes, became recently available. We reanalyzed the calculations of ¹³⁰Te and ¹³⁶Xe NME [40] using the newly recommended values, and we found that the quenching factors need to be slightly changed to 0.79 and 0.69, respectively. Given the new range of the quenching factors for 130 Te and ¹³⁶Xe we chose $q_f = 0.74$ for the calculations of the $2\nu\beta\beta$ NME and half-lives of ¹²⁴Sn. Based on this range of q_f values one can estimate a theoretical uncertainty of at least $\pm 20\%$ for the $2\nu\beta\beta$ half-lives of ¹²⁴Sn. A more microscopic theory of the shell model quenching factors in heavy nuclei is needed, but not yet available. A recent paper [81] suggests that the quenching could be related to the two-body currents induced by the three-body forces. but there is not wide agreement with that interpretation, and it is known that the distortion of the Gamow-Teller strength in calculated in reduced valence spaces could play a significant role [79].

Table III presents our predictions for the $2\nu\beta\beta$ halflives of 124 Sn. Transitions to ground state and to the first excited 0_1^+ and 2_1^+ states are considered. Table III also shows for comparison the old [33] and the updated [75] QRPA half-lives, which we associated with the $(0^+_1)^*$ (see discussion in section III A), as well as shell model [41] and isospin-fixed QRPA [82] half-lives for the transition to the g.s. of ¹²⁴Te. Included in the table are also the state-dependent Q-values $(Q_{\beta\beta})$, and the associated phase space factors (G^{2n}) and NME. Updated $2\nu\beta\beta$ PSF for the excited states of 124 Sn are only available for the first excited 0^+ state identified by Ref. [71] (see Table II of Ref. [65]). Therefore we used the more comprehensive results of Ref. [68] for guidance to obtain the phase space factor for the $(0_1^+)^*$ state. The PSF for the transition to the first excited 2+ state in Ref. [68] are inaccurate, but we obtained updated values [83, 84]. We were able to reproduce with about 3% accuracy the PSF from Tables

I, II, and III of Refs. [68, 84] using Eqs. (A.1)-(A.5) and (A.27)-(A.28) of Ref. [33], and a 0.95 screening factor for the charge of the daughter [85]. The PSF for ¹²⁴Sn obtained with this method were used in Table III. The $2\nu\beta\beta$ transition to the 2⁺ state is suppressed due to the larger power entering the denominator of the NME, Eq. (4). A discussion of the suppression of the transitions to 2⁺ states can be found in Refs. [16, 67]. The $2\nu\beta\beta$ transition to the first excited 0⁺₁ state in ¹²⁴Te is also highly suppressed due to small Q-value resulting in a very small phase space factor. If the first excited (0⁺₁)^{*} exists at the excitation energy suggested by the Table of Isotopes, then the predicted half-life for this state could be within experimental reach.

B. $0\nu\beta\beta$ decay NME for ¹²⁴Sn

The $0\nu\beta\beta$ decay NME calculations performed in this paper are done within the closure approach. We use a recently proposed method [38] to obtain the optimal closure energy [39], $\langle E \rangle$, for ¹²⁴Sn by calculating the optimal closure energy for ¹³⁶Xe with this effective Hamiltonian, and we find $\langle E \rangle = 3.5 \ MeV$.

The analysis of the $0\nu\beta\beta$ NME is extended, similar to that of Ref. [40], by looking to the decomposition of the NME over the angular momentum I of the proton (or neutron) pairs (see Eq. (B4) in Ref. [47]), called I-pair decomposition. In this case, the NME can be written as $M_{\alpha} = \sum_{I} M_{\alpha}(I)$, where $M_{\alpha}(I)$ represent the contributions from each pair-spin I to the α part of the NME. Fig. 4. presents this decomposition for the light neutrinoexchange mechanism, where one can see the cancellation between I = 0 and I = 2, similar to the case of ¹³⁰Te and 136 Xe [40], 82 Se [39] and 48 Ca [47]. We perform this analysis in the case of heavy neutrino-exchange mechanism and we find a behavior similar to that of the light neutrino-exchange mechanism. Fig. 5 displays the I-pair decomposition for the heavy neutrino-exchange mechanism. Since the tensor contribution is small, we exclude it from the decomposition. In Fig. 4 and Fig. 5 we use the effective values for the Fermi NME, by multiplying them with $-(g_V/g_A)^2$ (see Eq. (2)). As a consequence, the bars in Fig. 4 and Fig. 5 can be added directly to get the total NME. This representation is slightly different from the similar one of Refs. [38-40], in which the raw sign of the Fermi contribution was considered. The new representation clearly shows that the shell model light neutrino-exchange NME are smaller due to the dramatic cancellation between the I = 0 and I = 2 contributions, while for the heavy neutrino-exchange NME the cancellation is not as pronounced (see also the discussion of the 76 Ge case in Ref. [79]).

The numerical results for the NME corresponding to the two mechanisms can be found in Tables V and VI calculated for two SRC, Argonne-V18/Cd-Bonn. If one uses a neutrino effective mass $m_{\beta\beta} \approx 0.1$ eV (| $\eta_{\nu L}$ |= 2×10^{-7}), one obtains for ¹²⁴Sn a $0\nu\beta\beta$ decay half-life in the range $2.3 \times 10^{26} - 2.7 \times 10^{26}$ yr (the lower limit corresponds to CD-Bonn SRC). If the heavy neutrino mechanism dominates, for a neutrino physics parameter $|\eta_{NR}| = 3 \times 10^{-9}$ (the present experimental upper limit of this parameter is 7×10^{-9} [11]) one gets a $0\nu\beta\beta$ decay half-life in the range $2.4 \times 10^{26} - 5.0 \times 10^{26}$ yr. Here we used $G_{01}^{2\nu} = 9.06 \times 10^{-15}$ yr⁻¹ [13]. We also extracted the neutrino physics parameters, $|\eta_{\nu L}| \approx 10^{-6}$ (corresponding to $m_{\beta\beta} \approx 0.5$ eV) and $|\eta_{NR}| \approx 1.2 \times 10^{-8}$ from the half-life lower limit for ¹³⁶Xe using the NME of Ref. [40]. Using these parameters we calculated the corresponding half-life lower limits for the transitions to the 0⁺ states of ¹²⁴Te. The results are presented in Table IV.

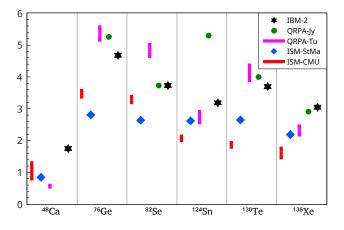


FIG. 6. (Color online) Comparison of light neutrino-exchange $0\nu\beta\beta$ NME obtained with different nuclear structure methods. Order left to right in the data for each isotope corresponds to order down to up in the legend box.

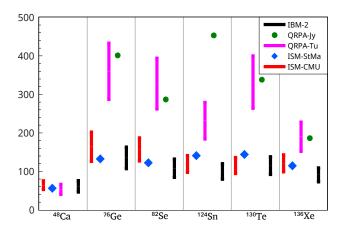


FIG. 7. (Color online) Same as Fig. 6 for heavy neutrino-exchange NME.

C. Overview of the $0\nu\beta\beta$ NME

The NME are still responsible for the largest uncertainties in the half-life predictions, but recent theoretical

TABLE III. The $2\nu\beta\beta$ half-lives (in units of $10^{21} yr$) for decays to the g.s., the first 0_1^+ excited state, for the alternate first excited $(0_1^+)^*$ state, and the first 2_1^+ excited state of ¹²⁴Te, compared with other results reported in the literature. Ref. [75] provides two values, WS/Adj, which are listed here in this order.

J_i^{π}	$Q_{\beta\beta}(\mathrm{MeV})$	$G^{2\nu} (10^{-21} yr^{-1})$	$M^{2\nu} \; ({\rm MeV}^{-(J+1)})$	$T_{1/2}^{2\nu}$	$T_{1/2}^{2\nu}$ [33]	$T_{1/2}^{2\nu}$ [75]	$T_{1/2}^{2\nu}$ [82]	$T_{1/2}^{2\nu}$ [41]
$0^{+}_{g.s.}$	2.289	531	0.0423	1.6	0.078	0.13/0.043	0.18	0.29
0_{1}^{+}	0.630	0.0199	0.0418	6.2×10^5				
$(0_1^+)^*$	1.120	1.51	0.0418	558	2.7	88/94		
2^{+}_{1}	1.686	9.12	0.00328	2.2×10^5	6.5×10^5	$(4.8/44) \times 10^2$		

TABLE IV. The on-axis $0\nu\beta\beta$ half-lives in yr for light $(T_{1/2}^{0\nu})$ and heavy $(T_{1/2}^{0N})$ neutrino-exchange decays to the g.s., and the first 0_1^+ excited state of ¹²⁴Te, using the on-axis neutrino physics parameters extracted from the ¹³⁶Xe half-life: $|\eta_{\nu L}| = 10^{-6}$ and $|\eta_{NR}| = 1.2 \times 10^{-8}$. These estimates are based on NME calculated with the CD-Bonn SRC.

J_i^{π}	$Q_{\beta\beta}(\mathrm{MeV})$	$G^{0\nu} (10^{-15} yr^{-1})$	$M_{\nu}^{0\nu}$	$M_N^{0\nu}$	$T_{1/2}^{0\nu}$	$T_{1/2}^{0N}$
$0^{+}_{g.s.}$	2.289	9.06	2.17	144	2.3×10^{25}	3.7×10^{25}
0_{1}^{+}	0.630	0.216	0.456	32.6	2.2×10^{28}	3.0×10^{28}
$(0_1^+)^*$	0.63	0.953	0.456	32.6	5.0×10^{27}	6.9×10^{27}

efforts to restore the isospin symmetry in QRPA [82, 86] and IBM-2 [57] have significantly reduced some of the very large differences between NME results obtained with different nuclear structure methods. Given the recently reported QRPA [86] and IBM-2 [57] results, we decided to update the NME overview of Ref. [40], also adding the ¹²⁴Sn $0\nu\beta\beta$ decay NME for light and heavy neutrinoexchange mechanisms reported in this paper. Figs. 6 and 7 also show NME for the other five nuclei of experimental interest compared with results recently reported in the literature. In particular, we include the new heavy neutrino-exchange QRPA results from Jyvaskyla group [86].

Table V presents our new ¹²⁴Sn light neutrinoexchange $0\nu\beta\beta$ decay NME results with two SRC parametrizations (Argonne-V18 and CD-Bonn), together with the NME of five other nuclei from our group (ISM-CMU), ⁴⁸Ca [47], ⁷⁶Ge [38], ⁸²Se [39], ¹³⁰Te [40], and 136 Xe [40, 48], compared with the most recent results that were obtained with nuclear structure methods that preserve the isospin symmetry and provide NME for both mechanisms. Included in Figure 6 (but not in Table V) are also shell model light neutrino-exchange NME for 48 Ca [87], 76 Ge, and 82 Se [88] that are using the same shell model calculations but an effective transition operator obtained in many-body perturbation theory. The updated IBM-2 NME [57] are only available for the Argonne-V18 SRC. The updated QRPA-Jy NME [86] are only available for CD-Bonn SRC. The QRPA-Tu results [53] are presented with both CD-Bonn and Argonne-V18 SRC. The bars in the figures correspond to the range of the two SRC (the higher end of the bars correspond to CD-Bonn SRC). The ISM-StMa shell model NME results from Ref. [44] are calculated with UCOM SRC and with effective Hamiltonians different of those used in the ISM-CMU calculations.

The new ¹²⁴Sn heavy neutrino-exchange $0\nu\beta\beta$ decay NME results reported here are presented in Table VI. Similar to the light neutrino-exchange case, we use two SRC parametrizations, and we include our results for the other five nuclei (⁴⁸Ca [47], ⁷⁶Ge [38], ⁸²Se [39], ¹³⁰Te [40], and ¹³⁶Xe [40, 48]). They are compared with the results of the other methods included in Table V, when available. Since it does not appear to be much difference between the IBM-2 heavy neutrino NME reported in Ref. [57] and those of Ref. [56] we kept the old results, as they include both CD-Bonn and Argonne-V18 SRC. The QRPA-Jy results are from the recent Ref. [86], and the QRPA-Tu are from Ref. [53]. The ISM-StMa are from Refs. [89, 90].

Other methods investigating the light neutrinoexchange NME, such as Projected Hartree Fock Bogoliubov [58], Energy Density Functional [59], and the Relativistic Energy Density Functional [60, 91], do not fall within our selection criteria, and are not included in our Figures.

V. CONCLUSIONS

This paper presents our shell model calculations for the double-beta decay of ¹²⁴Sn in the jj55 model space, using the SVD effective Hamiltonian [64] that was finetuned with experimental data for the Sn isotopes. We validate the effective Hamiltonian by performing calculations of several spectroscopic quantities (energy spectra, $B(E2) \uparrow$ transitions), finding good agreement with the experimental data. We also provide results for occupation probabilities and GT strengths that could be investigated and validated by future experiments.

We provide half-lives for $2\nu\beta\beta$ decay to the ground state, $T_{2\nu}^{1/2}(g.s.) = 1.6 \times 10^{21}$ yr, to the first excited 0_1^+

TABLE V. $0\nu\beta\beta$ NME obtained with different nuclear structure methods for the light neutrino-exchange mechanism. When two values are given the lowest corresponds to Argonne-V18 SRC and the other to CD-Bonn SRC. See text for details.

	48 Ca	$^{76}\mathrm{Ge}$	82 Se	124 Sn	$^{130}\mathrm{Te}$	$^{136}\mathrm{Xe}$
ISM-CMU	0.80/0.88	3.37/3.57	3.19/3.39	2.00/2.15	1.79/1.93	1.63/1.76
ISM-StMa	0.85	2.81	2.64	2.62	2.65	2.19
QRPA-Tu	0.54/0.59	5.16/5.56	4.64/5.02	2.56/2.91	3.89/4.37	2.18/2.46
QRPA-Jy		5.26	3.73	5.30	4.00	2.91
IBM-2	1.75	4.68	3.73	3.19	3.70	3.05

TABLE VI. Same as Table V for the heavy neutrino-exchange mechanism.

	48 Ca	$^{76}\mathrm{Ge}$	82 Se	124 Sn	$^{130}\mathrm{Te}$	$^{136}\mathrm{Xe}$
ISM-CMU	52.9/75.5	126/202	127/187	97.4/141	94.5/136	98.8/143
ISM-StMa	56.5	132.7	122.4	141	144.2	114.9
QRPA-Tu	40.3/66.3	287/433	262/394	184/279	264/400	152/228
QRPA-Jy		401.3	287.1	453.4	338.3	186.3
IBM-2	46.3/76.0	107/163	84.4/132	79.6/120	92.0/138	72.8/109

state, $T_{2\nu}^{1/2}(0_1^+) = 6.2 \times 10^{26}$ yr, and to the first excited 2_1^+ state, $T_{2\nu}^{1/2(2_1^+)}(2^+) = 2.2 \times 10^{26}$ yr, of ¹²⁴Te. We estimate a theoretical uncertainty of at least $\pm 20\%$ for these predictions. The half-life for the g.s. is just beyond the current experimental limit [28], but the transitions to the excited states are not accessible. If the $(0_1^+)^*$ state from Ref. [74] is validated by future experimental investigations, then the half-life for the transition to this state is predicted to be $T_{2\nu}^{1/2(0^+)} = 5.6 \times 10^{23}$ yr. Our results are quite different from other similar results reported in the literature. We believe that our predicted $2\nu\beta\beta$ half-lives for ¹²⁴Sn can be used to guide future experimental efforts, and potentially save considerable resources.

In the case of $0\nu\beta\beta$ decay, we report new ¹²⁴Sn NME in the range 2.00 – 2.15 for the light left-handed neutrino-exchange mechanism. For the heavy right-handed neutrino-exchange mechanism, we obtain ¹²⁴Sn NME in the range 97.4 – 141. We also present an analysis of the *I*-pair decomposition of the ¹²⁴Sn NME for the light and heavy neutrino-exchange mechanisms. An optimal closure energy was used for the light neutrino-exchange NME. In both cases we found that the main contribution to the NME is provided by the cancellation between I = 0 and I = 2 pairs, similar to the case of ⁴⁸Ca [47], ⁸²Se [39], ¹³⁰Te and ¹³⁶Xe [40]. Using a neutrino effective mass $m_{\beta\beta} \approx 0.1$ eV (| $\eta_{\nu L} \mid = 2 \times 10^{-7}$), one obtains for ¹²⁴Sn a $0\nu\beta\beta$ decay half-life lower limit $T_{0\nu}^{1/2} \approx 2.4 \times 10^{26}$ yr. Should the heavy neutrino mechanism dominate, this half-life would require a neutrino physics parameter | $\eta_{NR} \mid \approx 3 \times 10^{-9}$ (the present exper-

imental upper limit of this parameter is 7×10^{-9} [11]).

Finally we present an up-to-date overview of the NME for both light neutrino and heavy neutrino-exchange mechanisms recently reported in the literature. We include in our comparison results of methods that enforce or restore the isospin symmetry, and that provide NME for both mechanisms. Although the approximate restoration of isospin symmetry lowers some of the highest NME, the ratio between the lowest and the highest NME for each isotope is still about 2 - 2.5 for the light neutrino-exchange mechanism, and about 3-5 for the heavy neutrino-exchange mechanism. One can also notice the reduced discrepancy between the IBM-2 and the shell model results. The larger spread of heavy neutrino-exchange NME, compared to that of the light neutrino-exchange NME, also indicates a higher sensitivity of these calculations with respect to the SRC parameterization. This uncertainty could be improved by obtaining an effective transition operator [88], which is regularized together with the underlying nuclear Hamiltonian [92].

ACKNOWLEDGMENTS

Support from the NUCLEI SciDAC Collaboration under U.S. Department of Energy Grant No. de-sc0008529 is acknowledged. MH also acknowledges U.S. NSF Grant No. PHY-1404442

 J. Schechter and J. W. F. Valle, Phys. Rev. D 25, 2951 (1982). [2] F. Kaether, W. Hampel, G. Heusser, J. Kiko, and

T. Kirsten, Phys. Lett. B 685, 47 (2010).

- [3] K. Abe, Y. Hayato, T. Iida, M. Ikeda, C. Ishihara, K. Iyogi, J. Kameda, K. Kobayashi, Y. Koshio, Y. Kozuma, et al., Phys. Rev. D 83, 052010 (2011).
- [4] Y. Abe, C. Aberle, T. Akiri, J. C. dos Anjos, F. Ardellier, A. F. Barbosa, A. Baxter, M. Bergevin, A. Bernstein, T. J. C. Bezerra, et al., Phys. Rev. Lett. **108**, 131801 (2012).
- [5] F. P. An, J. Z. Bai, A. B. Balantekin, H. R. Band, D. Beavis, W. Beriguete, M. Bishai, S. Blyth, K. Boddy, R. L. Brown, et al., Phys. Rev. Lett. **108**, 171803 (2012).
- [6] B. Aharmim, S. N. Ahmed, A. E. Anthony, N. Barros, E. W. Beier, A. Bellerive, B. Beltran, M. Bergevin, S. D. Biller, K. Boudjemline, et al., Phys. Rev. C 81, 055504 (2010).
- [7] A. Gando, Y. Gando, K. Ichimura, H. Ikeda, K. Inoue, Y. Kibe, Y. Kishimoto, M. Koga, Y. Minekawa, T. Mitsui, et al., Phys. Rev. D 83, 052002 (2011).
- [8] F. T. Avignone, III, S. R. Elliott, and J. Engel, Rev. Mod. Phys. 80, 481 (2008).
- [9] H. Ejiri, Prog. Part. Nucl. Phys. 64, 249 (2010).
- [10] J. D. Vergados, H. Ejiri, and F. Simkovic, Rep. Prog. Phys. 75, 106301 (2012).
- [11] J. Barry and W. Rodejohann, J. High Energy Phys. 9, 153 (2013).
- [12] M. Horoi, Phys. Rev. C 87, 014320 (2013).
- [13] D. Stefanik, R. Dvornicky, F. Simkovic, and P. Vogel, arXiv:1506.07145 [hep-ph] (2015).
- [14] M. Horoi and A. Neacsu (2015), arXiv:1511.00670 [hepph].
- [15] R. N. Mohapatra and J. C. Pati, Phys. Rev. D 11, 566 (1975).
- [16] M. Doi, T. Kotani, H. Nishiura, and E. Takasugi, Progr. Theor. Exp. Phys. 69, 602 (1983).
- [17] M. Hirsch, H. KlapdorKleingrothaus, and S. Kovalenko, Phys. Rev. D 53, 1329 (1996).
- [18] S. Chatrchyan, V. Khachatryan, A. M. Sirunyan, A. Tumasyan, W. Adam, T. Bergauer, M. Dragicevic, J. Eroe, C. Fabjan, M. Friedl, et al. (CMS Collaboration), J. High Energy Phys. 6, 077 (2011).
- [19] G. Aad, B. Abbott, J. Abdallah, A. A. Abdelalim, A. Abdesselam, O. Abdinov, B. Abi, M. Abolins, H. Abramowicz, H. Abreu, et al. (ATLAS Collaboration), J. High Energy Phys. **10**, 107 (2011).
- [20] R. Aaij, C. Abellan Beteta, B. Adeva, M. Adinolfi, C. Adrover, A. Affolder, Z. Ajaltouni, J. Albrecht, F. Alessio, M. Alexander, et al. (LHCb Collaboration), Phys. Rev. D 85, 112004 (2012).
- [21] R. Aaij, C. Abellan Beteta, B. Adeva, M. Adinolfi, C. Adrover, A. Affolder, Z. Ajaltouni, J. Albrecht, F. Alessio, M. Alexander, et al. (LHCb Collaboration), Phys. Rev. Lett. **108**, 101601 (2012).
- [22] A. Faessler, A. Meroni, S. T. Petcov, F. Simkovic, and J. Vergados, Phys. Rev. D 83, 113003 (2011).
- [23] A. de Gouvea et al. (Intensity Frontier Neutrino Working Group), in Community Summer Study 2013: Snowmass on the Mississippi (CSS2013) Minneapolis, MN, USA, July 29-August 6, 2013 (2013), 1310.4340.
- [24] P. A. R. Ade, N. Aghanim, C. Armitage-Caplan, M. Arnaud, M. Ashdown, F. Atrio-Barandela, J. Aumont, C. Baccigalupi, A. J. Banday, R. B. Barreiro, et al., Astron. Astrophys. 571, A16 (2014).
- [25] A. Barabash, Nucl. Phys. A 935, 52 (2015).
- [26] E. L. Fireman, Phys. Rev. **74**, 1238 (1948).

- [27] E. L. Fireman and D. Schwarzer, Phys. Rev. 86, 451 (1952).
- [28] A. Barabash, P. Hubert, A. Nachab, S. Konovalov, I. Vanyushin, and V. Umatov, Nucl. Phys. A 807, 269 (2008).
- [29] J. Dawson, R. Ramaswamy, C. Reeve, J. Wilson, and K. Zuber, Nucl. Phys. A799, 167 (2008).
- [30] J. Dawson, D. Degering, M. Köhler, R. Ramaswamy, C. Reeve, J. R. Wilson, and K. Zuber, Phys. Rev. C 78, 035503 (2008).
- [31] Kims Collaboration, M. J. Hwang, Y. J. Kwon, H. J. Kim, J. W. Kwak, S. C. Kim, S. K. Kim, T. Y. Kim, S. Y. Kim, H. S. Lee, et al., Astroparticle Physics **31**, 412 (2009).
- [32] M. Aunola and J. Suhonen, Nucl. Phys. A602, 133 (1996).
- [33] J. Suhonen and O. Civitarese, Phys. Rep. 300, 123 (1998).
- [34] V. Nanal, in INPC 2013 International Nuclear Physics Conference, VOL. 2 (2014), vol. 66 of EPJ Web of Conferences, p. 08005, ISBN 978-2-7598-1176-2, ISSN 2100-014X.
- [35] E. Caurier, A. Poves, and A. P. Zuker, Phys. Lett. B 252, 13 (1990).
- [36] A. Balysh, A. DeSilva, V. I. Lebedev, K. Lou, M. K. Moe, M. A. Nelson, A. Piepke, A. Pronskiy, M. A. Vient, and P. Vogel, Phys. Rev. Lett. 77, 5186 (1996).
- [37] M. Horoi, S. Stoica, and B. A. Brown, Phys. Rev. C 75, 034303 (2007).
- [38] R. A. Sen'kov and M. Horoi, Phys. Rev. C 90, 051301(R) (2014).
- [39] R. A. Sen'kov, M. Horoi, and B. A. Brown, Phys. Rev. C 89, 054304 (2014).
- [40] A. Neacsu and M. Horoi, Phys. Rev. C 91, 024309 (2015).
- [41] E. Caurier, F. Nowacki, A. Poves, and J. Retamosa, Nucl Phys. A 654, 973c (1999).
- [42] J. Retamosa, E. Caurier, and F. Nowacki, Phys. Rev. C 51, 371 (1995).
- [43] E. Caurier, J. Menendez, F. Nowacki, and A. Poves, Phys. Rev. Lett. 100, 052503 (2008).
- [44] J. Menendez, A. Poves, E. Caurier, and F. Nowacki, Nucl. Phys. A 818, 139 (2009).
- [45] E. Caurier, G. Martinez-Pinedo, F. Nowacki, A. Poves, and A. P. Zuker, Rev. Mod. Phys. 77, 427 (2005).
- [46] M. Horoi and S. Stoica, Phys. Rev. C 81, 024321 (2010).
- [47] R. A. Sen'kov and M. Horoi, Phys. Rev. C 88, 064312 (2013).
- [48] M. Horoi and B. A. Brown, Phys. Rev. Lett. 110, 222502 (2013).
- [49] A. Neacsu and S. Stoica, J. Phys. G 41, 015201 (2014).
- [50] F. Simkovic, G. Pantis, J. D. Vergados, and A. Faessler, Phys. Rev. C 60, 055502 (1999).
- [51] J. Suhonen and O. Civitarese, Nucl. Phys. A 847, 207 (2010).
- [52] M. T. Mustonen and J. Engel, Phys. Rev. C 87, 064302 (2013).
- [53] A. Faessler, M. Gonzalez, S. Kovalenko, and F. Simkovic, Phys. Rev. D 90, 096010 (2014).
- [54] J. Barea and F. Iachello, Phys. Rev. C 79, 044301 (2009).
- [55] J. Barea, J. Kotila, and F. Iachello, Phys. Rev. Lett. 109, 042501 (2012).
- [56] J. Barea, J. Kotila, and F. Iachello, Phys. Rev. C 87, 014315 (2013).
- [57] J. Barea, J. Kotila, and F. Iachello, Phys. Rev. C 91,

034304 (2015).

- [58] P. K. Rath, R. Chandra, K. Chaturvedi, P. Lohani, P. K. Raina, and J. G. Hirsch, Phys. Rev. C 88, 064322 (2013).
- [59] T. R. Rodriguez and G. Martinez-Pinedo, Phys. Rev. Lett. 105, 252503 (2010).
- [60] L. S. Song, J. M. Yao, P. Ring, and J. Meng, Phys. Rev. C 90, 054309 (2014).
- [61] A. Faessler, V. Rodin, and F. Simkovic, J. Phys. G 39, 124006 (2012).
- [62] P. Vogel, J. Phys. G **39**, 124002 (2012).
- [63] M. Hjorth-Jensen, T. T. Kuo, and E. Osnes, Physics Reports 261, 125 (1995).
- [64] C. Qi and Z. X. Xu, Phys. Rev. C 86, 044323 (2012).
- [65] J. Kotila and F. Iachello, Phys. Rev. C 85, 034316 (2012).
- [66] S. Stoica and M. Mirea, Phys. Rev. C 88, 037303 (2013).
- [67] M. Doi, T. Kotani, and E. Takasugi, Prog. Theor. Phys. Suppl. 83, 1 (1985).
- [68] M. Mirea, T. Pahomi, and S. Stoica, arXiv:1411.5506 [nucl-th] (2014).
- [69] M. Horoi, in Proceedings of Carpathian Summer School, Sinaia, Romania, June 20 - July 3, 2010, AIP Proceedings 1304 (2011), p. 106.
- [70] R. Machleidt, Phys. Rev. C 63, 024001 (2001).
- [71] J. Katakura and Z. Wu, Nuclear Data Sheets 109, 1655 (2008).
- [72] H. Iimura, J. Katakura, K. Kitao, and T. Tamura, Nuclear Data Sheets 80, 895 (1997).
- [73] V. Shirley, C. Lederer, and E. Browne, Table of Isotopes 7th edition (Wiley, 1978), ISBN 9780471041795.
- [74] R. B. Firestone, C. M. Baglin, and S. Chu, *Ta-ble of isotopes* 8th edition, v.4 (Wiley, 1999), ISBN 9780471356332.
- [75] J. Suhonen, Nucl. Phys. A 864, 63 (2011).

- [76] B. Pritychenko, M. Birch, B. Singh, and M. Horoi, BNL-103516-2013-JA (2013), arXiv:1312.5975 [nucl-th].
- [77] B. Pritychenko, M. Birch, M. Horoi, and B. Singh, Nucl. Data Sheets **120**, 111 (2014), arXiv:1302.6881 [nucl-th].
- [78] A. L. Cole, T. S. Anderson, R. G. T. Zegers, S. M. Austin, B. A. Brown, L. Valdez, S. Gupta, G. W. Hitt, and O. Fawwaz, Phys. Rev. C 86, 015809 (2012).
- [79] B. A. Brown, D. L. Fang, and M. Horoi, Phys. Rev. C 92, 041301(R) (2015).
- [80] A. S. Barabash, Phys. Rev. C 81, 035501 (2010).
- [81] J. Menendez, D. Gazit, and A. Schwenk, Phys. Rev. Lett. 107, 062501 (2011).
- [82] F. Simkovic, V. Rodin, A. Faessler, and P. Vogel, Phys. Rev. C 87, 045501 (2013).
- [83] S. Stoica, private communication (2015).
- [84] M. Mirea, T. Pahomi, and S. Stoica, Rom. Rep. Phys. 67, 872 (2015).
- [85] A. Neacsu and M. Horoi (2015), arXiv:1510.00882 [nuclth].
- [86] J. Hyvarinen and J. Suhonen, Phys. Rev. C 91, 024613 (2015).
- [87] A. A. Kwiatkowski, T. Brunner, J. D. Holt, A. Chaudhuri, U. Chowdhury, M. Eibach, J. Engel, A. T. Gallant, A. Grossheim, M. Horoi, et al., Phys. Rev. C 89, 045502 (2014).
- [88] J. D. Holt and J. Engel, Phys. Rev. C 87, 064315 (2013).
- [89] M. Blennow, E. Fernandez-Martinez, J. Lopez-Pavon, and J. Menendez, JHEP 07, 096 (2010).
- [90] J. Menendez, private communication (2014).
- [91] J. M. Yao, L. S. Song, K. Hagino, P. Ring, and J. Meng, Phys. Rev. C **91**, 024316 (2015).
- [92] S. K. Bogner, H. Hergert, J. D. Holt, A. Schwenk, S. Binder, A. Calci, J. Langhammer, and R. Roth, Phys. Rev. Lett. **113**, 142501 (2014).