arXiv:1510.04924v2 [q-fin.RM] 2 Feb 2023

Optimal Investment in a Dual Risk Model

Arash Fahim¹, Lingjiong Zhu²

February 6, 2023

Abstract

Dual risk models are popular for modeling a venture capital or high tech company, for which the running cost is deterministic and the profits arrive stochastically over time. Most of the existing literature on dual risk models concentrated on the optimal dividend strategies. In this paper, we propose to study the optimal investment strategy on research and development for the dual risk models to minimize the ruin probability of the underlying company. We will also study the optimization problem when in addition the investment in a risky asset is allowed.

1 Introduction

The classical Cramér-Lundberg model, or the classical compound Poisson risk model assumes that the surplus process of an insurance company follows the dynamics:

$$dX_t = \rho dt - dJ_t, \qquad X_0 = x > 0,$$
 (1.1)

where $\rho > 0$ is the premium rate and $J_t = \sum_{i=1}^{N_t} Y_i$ is a compound Poisson process, where N_t is a Poisson process with intensity $\lambda > 0$ and claim sizes Y_i are i.i.d. positive random variables independent of the Poisson process with $\mathbb{E}[Y_1] < \infty$. One central question in the ruin theory is to study the ruin probability $\mathbb{P}(\tau < \infty)$, where $\tau := \inf\{t > 0 : X_t < 0\}$.

In recent years, there have been a lot of studies in the insurance and finance literature on the so-called dual risk model, see e.g. [1, 3, 2, 6, 12, 13, 36, 37, 40, 46], with wealth process following the dynamics:

$$dX_t = -\rho dt + dJ_t, \qquad X_0 = x > 0, \tag{1.2}$$

where $\rho > 0$ is the cost of running the company and $J_t = \sum_{i=1}^{N_t} Y_i$, is the stream of profits, where N_t is a Poisson process with intensity $\lambda > 0$ and Y_i are i.i.d. \mathbb{R}^+ valued random variables with common probability density function p(y), y > 0, independent of the Poisson process. The dual risk model is used to model the wealth of a venture capital, whose profits depend on the research and development. The classical risk model (1.1) is most often interpreted as the surplus of an insurance company. On the other hand, the dual risk model (1.2) can be understood as the wealth of a venture capital or high tech

¹Department of Mathematics, Florida State University, 1017 Academic Way, Tallahassee, FL-32306, United States of America; Email: arash@math.fsu.edu;

²Corresponding Author. Department of Mathematics, Florida State University, 1017 Academic Way, Tallahassee, FL-32306, United States of America; Email: zhu@math.fsu.edu.

company. The analogue of the premium in the classical model is the running cost in the dual model, and the claims become the future profits of the company. The ruin probability and the Laplace transform of the ruin time have been well studied for the dual risk model; see e.g. Afonso et al. [1]. When there is a random delay for the innovations turned to profits, the dual risk model becomes time inhomogeneous and the ruin probabilities and the distribution of the ruin times are studied in [51].

One of the most fundamental questions in the dual risk model is the optimal dividend strategy. Avanzi et al. [3] worked on optimal dividends in the dual risk model where the optimal strategy is a barrier strategy. Avanzi et al. [2] studied a dividend barrier strategy for the dual risk model whereby dividend decisions are made only periodically, but still allow ruin to occur at any time. A dual model with a threshold dividend strategy, with exponential interclaim times was studied in Ng [36]. Afonso et al. [1] also worked on dividend problem in the dual risk model, assuming exponential interclaim times. A new approach for the calculation of expected discounted dividends was presented and ruin and dividend probabilities, number of dividends, time to a dividend, and the distribution for the amount of single dividends were studied. Dividend moments in the dual risk model were considered in Cheung and Drekic [13]. They derived integro-differential equations for the moments of the total discounted dividends which can be solved explicitly assuming the jump size distribution has a rational Laplace transform. The expected discounted dividends assuming the profits follow a Phase Type distribution were studied in Rodríguez et al. [40]. The Laplace transform of the ruin time, expected discounted dividends for the Sparre-Andersen dual model were derived in Yang and Sendova [46]. More recently, [47] obtained an explicit expression of the expected discounted discounted dividends in a dual risk model with the threshold dividend strategy and the optimal threshold level was derived. [4] considered the optimal periodic dividend strategies for a general class of dual risk models with fixed transaction costs. In [15], they obtained the asymptotic analysis for optimal dividends in the dual risk model. [30] studied the optimal dividend strategy for the dual model with surplus-dependent expense.

So far the optimization problems studied in the literature on dual risk models are almost exclusively devoted to the optimal dividend strategy. In this paper, we consider a different type of optimization problem. For a venture capital, or a high tech company, the investment strategy on research and development (R&D) is crucial. A decision to increase the investment on research and development will increase the running cost of the company, but that will also boost the possibility of the future profits. Therefore, we believe that it is of fundamental interest to understand the optimal investment strategy to strengthen the position of the company.

It is well known that research and development is a basic engine of economic and social growth. It is a considerable amount of spending among many leading corporations in the world. A 2014 FORTUNE article listed the top ten biggest R&D spenders worldwide in the year 2013, including Volkswagen, Samsung, Intel, Microsoft, Roche, Novartis, Toyota, Johnson & Johnson, Google and Merck, with Intel spent as much as 20.1% of their rev-

enue on R&D, see [11]. Many technology giants increase their R&D spending consistently. year over year, see e.g. Table 1 for the R&D and percentage of the revenues of Alphabet, Amazon, Tesla in the years $2018-2021^3$. Notice that in the case of Alphabet, even though the R&D expenditure increases year by year, it increases in line with the increase of the total revenues so that as the percentage of revenues, the number does not change much. The same can be said about Amazon. For some companies, both the absolute R&D expenditure amount and the percentage as the revenues remain reasonably stable, see e.g. Table 1 for Merck in the years 2018-2021, with the year of 2020 the only exception which witnessed an unusually high R&D expenditure³. For some companies, both the absolute R&D expenditure amount and the revenues can change dramatically, see e.g. Table 1 for Alphabet, Amazon, Tesla in the years $2018-2021^3$. The case of Tesla is exceptional but not unusual for a new high-tech company in the sense that the total revenues has astronomical growth and the R&D expenditure as the percentage of revenues actually declines during this period even though it had a spectacular increase in R&D expenditure in the year of 2021. Another company that has enjoyed similar phenomenal growth as Tesla is the Amazon, see Table 1. But Amazon's overall growth is not as fast as Tesla.

Since it is expensed rather than capitalized, cuts on research and development increases in profit in the short term, but it can hart the strength of a company in the long run, even if the detrimental impact of the cuts may not be felt for a few years. In the most recent recession, firms with revenues greater than 100 million USD reduced their research and development intensity (divided by revenue) by 5.6%, even though the advertising intensity actually increased 3.4%, see [31]. In the long run, the research and development does help the company grow and increase the value of a company. Using a measure of the so-called research quotient, a study over all publicly traded US companies from 1981 through 2006 suggested that a 10% increase in research quotient, results an increase in market value of 1.1%, see [31]. Indeed, the US government also encourages the research and development activities. The Research & Experimentation Tax Credit, is a general business tax credit passed by the Congress in 1981, as a response to the concerns that research spending declines had adversely affected the country's economic growth, productivity gains, and competitiveness within the global marketplace. According to a study by Ernst & Young, in the year 2005, 17,700 US corporations claimed 6.6 billion USD R&D tax credits on their $tax returns^4$.

Optimal investment problems have a long history in finance and related fields. For example, [32, 33] formulated and studied the problem of optimal allocation between risky assets and a risk-free asset to maximize expected utility; [18] considered the optimal investment and consumption problem where short-selling is not allowed but borrowing is allowed. [14, 44] studied optimal investment and consumption with proportional transac-

³Available at https://www.macrotrends.net/

⁴See Supporting innovation and economic growth: The broad impact of the R&D credit in 2005. Prepared by Ernst & Young LLP for the R&D Coalition. April 2008. Available at https://www.scribd.com/document/207312025/e-y-RatiosR-DTaxCreditStudy2008final

Alphabet	2018	2019	2020	2021
R&D (millions)	\$21,419	\$26,018	\$27,573	\$31,562
Revenues (millions)	\$136,819	\$161,857	\$182,527	\$257,637
As % of Revenues	15.7%	16.1%	15.1%	12.3%
Amazon	2018	2019	2020	2021
R&D (millions)	\$28,837	\$35,931	\$42,740	\$56,052
Revenues (millions)	\$232,887	\$280,522	\$386,064	\$469,822
As $\%$ of Revenues	12.4%	12.8%	11.1%	11.9%
Tesla	2018	2019	2020	2021
R&D (millions)	\$1,460	\$1,343	\$1,491	\$2,593
Revenues (millions)	\$21,461	\$24,578	\$31,536	\$58,823
As % of Revenues	6.8%	5.5%	4.7%	4.4%
Merck	2018	2019	2020	2021
R&D (millions)	\$9,752	\$9,724	\$13,397	\$12,245
Revenues (millions)	\$42,294	\$39,121	\$41,518	\$48,704
As % of Revenues	23.1%	24.9%	32.3%	25.1%

Table 1: R&D spending by Alphabet, Amazon, Tesla and Merck during 2018-2021.

tion costs and [35] considered optimal portfolio management with fixed transaction costs. [25] studied optimal investment strategies for controlling drawdowns. [16] studied the optimal investment problem to maximize the long-term growth rate of expected utility of wealth. [27] studied the optimal investment for insurers. [10] considered the problem of optimal investment in a risky asset, and in derivatives written on the price process of this asset. Finally, there are also a limited number of works on the optimal venture capital investments, see e.g. [6]. However, to the best of our knowledge, the optimal investment in research and development for the dual risk model has never been studied in the previous literature, and our paper is the first one that considers this problem.

We propose to study the optimal investment strategy on research and development for the dual risk models to minimize the ruin probability of the underlying company. In addition to the investment in research and development, we will also allow the investment in a risky asset, e.g. a market index. The possibility that an insurer can invest part of the surplus into a risky asset to minimize the ruin probability has been studied by Browne [9] for the case that the insurance business is modeled by a Brownian motion with constant drift and the risky asset is modeled as a geometric Brownian motion. Later, Hipp and Plum [27] studied the optimal investment in a market index for insurers in the classical compound Poisson risk model. We will study the the optimal investment problem when both investment in research and development and investment in a risky asset are allowed. Unlike the problem of minimizing the ruin probability for an insurer in the classical risk model [27], we will obtain closed-form formulas in the dual risk model.

Since the works of Browne [9] and Hipp and Plum [27], the optimal investment in the market for the classical risk model and related models have been extensively studied. In Liu and Yang [29], they generalized the works by Hipp and Plum [27] by including a riskfree asset. In Schmidli [42], the optimization problem of minimizing the ruin probability for the classical risk model is studied when investment in a risky assent and proportional reinsurance are both allowed. The asymptotic ruin probability for the classical risk model under the optimal investment in a risky asset is obtained by Gaier et al. [20] for large initial wealth. The asymptotics for small claim sizes were obtained in Hipp [28]. In Yang and Zhang [48], they studied the optimal investment for an insurer when the risk process is compound Poisson process perturbed by a standard Brownian motion and the insurer can invest in the money market and in a risky asset. In Gaier and Grandits [21], the case when the claim sizes are of regularly varying tails were studied. The results were then extended to include interest rates in [19]. The case for subexponential claims was investigated in Schmidli [43]. In Promislow and Young [39], they studied the problem of minimizing the probability of ruin of an insurer when the claim process is modeled by a Brownian motion with drift optimizing over the investment in a risky asset and purchasing quota-share reinsurance. In Wang et al. [45], they adopted the martingale approach to study the optimal investment problem for an insurer when the insurer's risk process is modeled by a Lévy process with possible investment in a security market described by the standard Black-Scholes model. When the underlying investor is an individual rather than an insurance company, the optimal investment problem of minimizing the ruin probability was studied in e.g. Bayraktar and Young [7]. In Azcue and Muler [5], they studied the minimization of the ruin probability for the classical risk model with possible investment in a risky asset that follows a geometric Brownian motion under the borrowing constraints. There have been many other works in this area. For a survey, we refer to Paulsen [38] and the references therein.

This paper is organized as follows. We first introduce a state-dependent dual risk model that generalizes the classical dual risk model (Section 2). When the size of a company increases, the cost usually also increases, while the resource of income will also increase in general, which makes it natural to study a state-dependent dual risk model. Then we study the optimal investment strategy on research and development to minimize the ruin probability of the company (Section 3), with a further discussion of a state-dependent example in Section 3.1. As a special case, the state-independent model is discussed in Section 3.2, with a further discussion of a state-independent example in Section 3.3. Next, we study the joint investment in research and development and a market index to minimize the ruin probability in Section 4. Finally, we provide some numerical studies in Section 5 to better understand how the minimized ruin probability and the optimal strategy depend on the parameters in the model.

2 A State-Dependent Dual Risk Model

We introduce a state-dependent dual risk model with the wealth process being defined as follows:

$$dX_t = -\rho(X_t)dt + dJ_t, \qquad X_0 > 0,$$
 (2.1)

where $J_t = \sum_{i=1}^{N_t} Y_i$, where N_t is a simple point process with intensity $\lambda(X_{t-})$ at time t, and Y_i are i.i.d. positive random variables with finite mean and independent of \mathcal{F}_{τ_i-} , where \mathcal{F}_t is the natural filtration generated by X_t process, τ_i is the *i*-th arrival time of N_t and we further assume that $\rho(\cdot), \lambda(\cdot) : \mathbb{R}_+ \to \mathbb{R}_+$ are increasing functions. The state-dependent dual risk model (2.1) was first introduced in [50], in which ruin probability and the Laplace transform of the ruin time were studied.

The motivation of introducing state-dependence for the dual risk model is the following. First, the cost of a company usually increases as the size of the company increases. For example, the running cost of a small business and a Fortune 500 company are vastly different. Second, as the size of a company increases, the arrival intensity of the future profits might increase. It may be due to the fact that the larger a company gets, the more resources for income it will get. It is also well known in the finance literature that as a company gets larger and stronger, it can enjoy more benefits, e.g. net present value (NPV), which for example might be due to the opportunities brought by franchising. As we can see from Table 1, the R&D expenditure may be far from being constant as the size of the company and the revenue of the company change. More realistically, the R&D expenditure and other costs of running the company should be state-dependent.

Let $\tau := \inf\{t > 0 : X_t \leq 0\}$ be the run time of X_t process. The eventual run probability is defined as the function $\psi(x) := \mathbb{P}(\tau < \infty | X_0 = x)$ to emphasize the dependence on the initial wealth x. Note that for the state-independent dual risk model, $\lambda(\cdot) \equiv \lambda$ and $\rho(\cdot) \equiv \rho$, under the assumption $\lambda \mathbb{E}[Y_1] > \rho$, the run probability $\psi(x)$ is less than 1. Indeed, $\psi(x) = e^{-\alpha x}$, where $\alpha > 0$ is the unique solution to the equation; see e.g. Afonso et al. [1]:

$$\rho\alpha + \lambda \int_0^\infty [e^{-\alpha y} - 1]p(y)dy = 0.$$
(2.2)

For the state-dependent dual risk model, there is no simple closed-form formula for the ruin probability. Nevertheless, for the special case when the jump sizes Y_i are i.i.d. exponentially distributed, there is a closed-form expression for the ruin probability; see Theorem 1 in [50].

Finally, we notice that the X_t process in (2.1) is an extension of the (nonlinear) marked Hawkes process with exponential kernel (see e.g. [26, 8, 24, 23, 49]), that is, N_t is a simple point process with intensity $\lambda(X_t)$, where

$$X_t := X_0 e^{-\beta t} + \sum_{i:\tau_i < t} Y_i e^{-\beta(t-\tau_i)},$$
(2.3)

where τ_i is the *i*-th arrival time of N_t , and Y_i are i.i.d. positive random variables independent of \mathcal{F}_{τ_i-} with finite mean and $X_0, \beta > 0$ are given constants, where X_t in (2.3)

satisfies the dynamics (2.1) with $\rho(x) := \beta x$. When $\lambda(\cdot)$ is linear, it is called linear Hawkes process, named after Hawkes [26]. When $\lambda(\cdot)$ is nonlinear, the Hawkes process is said to be nonlinear which was first introduced by Brémaud and Massoulié [8]. Hawkes processes have wide applications in finance, neuroscience, social networks, criminology, seismology, and many other fields; see [22] and the references therein. Since the X_t process in (2.1) is an extension of the (nonlinear) marked Hawkes process with exponential kernel, our paper also contributes to the literature of the Hawkes process.

3 Minimizing the Ruin Probability

In this section, we study the optimization control problem of minimizing the ruin probability for the dual risk model. The management of the underlying company can decide whether or not to increase the capital spending on research and development to boost the future profits. Our goal is to find the optimal expenditure on research and development to minimize the probability that the company is eventually ruined.

Before we proceed, we introduce the investment on research and development $C \in C$, where C is the set of all admissible strategies, defined as

$$\mathcal{C} := \{ C : [0, \infty) \times \Omega \to \mathbb{R}_{\geq 0} : C \text{ is progressively measurable, bounded and predictable} \}.$$
(3.1)

Given the control $C \in \mathcal{C}$, the wealth process has the dynamics

$$dX_t^C = -(\rho(X_t) + C_t)dt + dJ_t^C, (3.2)$$

where $\rho : \mathbb{R}_+ \to \mathbb{R}_+$ is increasing and $J_t = \sum_{i=1}^{N_t} Y_i$, where Y_i are defined same as before and N_t is a simple point process with intensity $F(X_{t-}, C_{t-})$ at time t, where F(x, c) : $\mathbb{R}_+ \times \mathbb{R}_+ \to \mathbb{R}_+$ is measurable in (x, c) and increasing in both x and c and $F(x, 0) = \lambda(x)$ for every $x \in \mathbb{R}_+$, where $\lambda : \mathbb{R}_+ \to \mathbb{R}_+$ is increasing. We define τ^C as the ruin time of the X^C process under the control $C \in \mathcal{C}$ by $\tau^C :=$

We define τ^C as the run time of the X^C process under the control $C \in \mathcal{C}$ by $\tau^C := \inf\{t \ge 0 : X_t^C \le 0\}$. We are interested in studying the optimization problem:

$$V(x) := \min_{C \in \mathcal{C}} \mathbb{P}\left(\tau^C < \infty | X_0^C = x\right).$$
(3.3)

From the optimal control point of view, it is also interesting to study the state-dependent case, which adds a technical contribution to the literature of stochastic optimal control theory. We will show that the optimal strategy is in general state-dependent when the underlying dual risk model is state-dependent, and it exhibits a closed-form expression.

Theorem 1. The optimal strategy C^* is given by

$$C_t^* = C^*(X_t) \in \underset{C \ge 0}{\operatorname{arg\,min}} \frac{\rho(X_t) + C}{F(X_t, C)},$$
(3.4)

provided that the minimum exists.

Proof of Theorem 1. For any control $C \in \mathcal{C}$, we have

$$dX_t^C = -(\rho(X_t) + C_t)dt + dJ_t^C, (3.5)$$

where $J_t^C = \sum_{i=1}^{N_t^C} Y_i$, where N_t^C is a simple point process with intensity $F(X_{t-}, C_{t-})$ at time t and Y_i are i.i.d. with probability density function p(y) defined as before.

Let us introduce a random time change and define the random time T(t) via:

$$\int_{0}^{T(t)} F(X_{s-}, C_{s-}) ds = t.$$
(3.6)

Then, it is easy to see that T(0) = 0 and $T(t) \to \infty$ as $t \to \infty$ since $C \in \mathcal{C}$ is bounded. It follows from (3.5) that

$$dX_{T(t)} = -(\rho(X_{T(t)}) + C_{T(t)})dT(t) + dJ_{T(t)}^C.$$
(3.7)

Under the random time change (3.6), we have

$$\frac{dT(t)}{dt} = \frac{1}{F(X_t, C_t)},$$

and $J_{T(t)}^C$ is distributed as $\overline{J}_t := \sum_{i=1}^{\overline{N}_t} Y_i$, where \overline{N}_t is a standard Poisson process with intensity 1; see e.g. Meyer [34] for the random time change for simple point processes. Therefore, we obtain

$$dX_{T(t)} = -\frac{\rho(X_{T(t)}) + C_{T(t)}}{F(X_t, C_t)}dt + d\overline{J}_t.$$
(3.8)

Let us also notice that $\mathbb{P}(X_t \text{ ever gets ruined}) = \mathbb{P}(X_{T(t)} \text{ ever gets ruined})$. Therefore, the optimal strategy is given by (3.4) provided that the minimum exists. This completes the proof.

In Theorem 1, we obtain the closed-form expression of the optimal strategy C^* . However, we do not have a closed-form for the minimized ruin probability $\mathbb{P}(\tau^{C^*} < \infty | X_0^{C^*} = x)$. Next, we will show that we can obtain a closed-form for the ruin probability in the special case when the jump sizes Y_i follow exponential distributions. We first recall the following result from [50], which states that the ruin probability for a state-dependent dual risk model with the exponentially distributed Y_i has a closed-form expression.

Theorem 2 (Theorem 1 in [50]). Consider the dual risk model: $dX_t = -\rho(X_t)dt + dJ_t$, where $X_0 = x > 0$, $J_t = \sum_{i=1}^{N_t} Y_i$, where Y_i are exponential random variables with the probability density function $p(y) = \nu e^{-\nu y}$, $\nu > 0$, and N_t is a simple point process with intensity $\lambda(X_{t-})$ at time t, where $\rho(\cdot), \lambda(\cdot) : \mathbb{R}_+ \to \mathbb{R}_+$ are increasing functions. Then,

$$\mathbb{P}\left(\tau < \infty | X_0 = x\right) = \frac{\int_x^\infty \frac{\lambda(y)}{\rho(y)} e^{\nu y - \int_0^y \frac{\lambda(w)}{\rho(w)} dw} dy}{\int_0^\infty \frac{\lambda(y)}{\rho(y)} e^{\nu y - \int_0^y \frac{\lambda(w)}{\rho(w)} dw} dy}.$$
(3.9)

As a corollary of Theorem 1 and Theorem 2, we obtain the closed-form for the minimized ruin probability when the jump sizes Y_i are i.i.d. exponentially distributed.

Proposition 3. Assume $p(y) = \nu e^{-\nu y}$, where $\nu > 0$. Also assume that the integral $\int_0^\infty \frac{F(y,C^*(y))}{\rho(y)+C^*(y)} e^{\nu y - \int_0^y \frac{F(w,C^*(w))}{\rho(w)+C^*(w)} dw} dy$ exists and is finite. Then,

$$\min_{C \in \mathcal{C}} \mathbb{P}\left(\tau^{C} < \infty | X_{0}^{C} = x\right) = \frac{\int_{x}^{\infty} \frac{F(y, C^{*}(y))}{\rho(y) + C^{*}(y)} e^{\nu y - \int_{0}^{y} \frac{F(w, C^{*}(w))}{\rho(w) + C^{*}(w)} dw} dy}{\int_{0}^{\infty} \frac{F(y, C^{*}(y))}{\rho(y) + C^{*}(y)} e^{\nu y - \int_{0}^{y} \frac{F(w, C^{*}(w))}{\rho(w) + C^{*}(w)} dw} dy}.$$
(3.10)

Proof of Proposition 3. The proposition follows immediately from Theorem 1 and Theorem 2. \Box

3.1 A State-Dependent Example

In this section, we study a state-dependent example in details. We assume that

$$F(x,c) = \lambda(x) + \delta(x)c^{\gamma}, \qquad (3.11)$$

where $\delta(\cdot) : \mathbb{R}_+ \to \mathbb{R}_+$ is increasing, and $\gamma > 0$. We recall that $\lambda(\cdot)$ is increasing and thus $\lambda(\cdot) \ge \lambda(0) > 0$. Let us also assume that $\rho(\cdot) \le \rho(\infty) < \infty$. Under our assumptions, F(x,c) is increasing in both x and c, and $F(x,0) = \lambda(x)$.

Notice when $\gamma > 1$, for any constant strategy $C_t \equiv C$, where C > 0 is sufficiently large, the ruin probability is bounded above by the ruin probability of the following process:

$$dX_t = -(\rho(\infty) + C)dt + dJ_t, \qquad (3.12)$$

where $J_t = \sum_{i=1}^{N_t} Y_i$ is compound Poisson with N_t being the Poisson process with intensity $\lambda(0) + \delta(0)C^{\gamma}$.

By the ruin probability for state-independent dual risk model (see e.g. Afonso [1]), the ruin probability of the X_t process defined in (3.12) is given by $e^{-\alpha_C x}$, where α_C is the unique positive solution to the equation:

$$(\rho(\infty) + C)\alpha_C + (\lambda(0) + \delta(0)C^{\gamma}) \int_0^\infty [e^{-\alpha_C y} - 1]p(y)dy = 0.$$
(3.13)

We can rewrite this equation as:

$$\frac{\rho(\infty) + C}{\lambda(0) + \delta(0)C^{\gamma}} \alpha_C = \int_0^\infty [1 - e^{-\alpha_C y}] p(y) dy.$$
(3.14)

The right hand side of the above equation is bounded between 0 and 1. In the left hand side of the above equation, $\lim_{C\to\infty} \frac{\rho(\infty)+C}{\delta(0)C^{\gamma}} = 0$, which implies that $\alpha_C \to \infty$ as $C \to \infty$. Hence, $V(x) \leq \inf_{C>0} e^{-\alpha_C x} = 0$ and the minimized ruin probability is trivially zero.

Therefore, in the rest of this section, we only consider two cases: (i) $0 < \gamma < 1$; (ii) $\gamma = 1$.

3.1.1The $0 < \gamma < 1$ Case

Under the assumption that $0 < \gamma < 1$, it is easy to see from Theorem 1 that the optimal strategy $C_{T(t)}$ is the strategy that minimizes the drift:

$$\frac{\rho(X_{T(t)}) + C_{T(t)}}{\lambda(X_{T(t)}) + \delta(X_{T(t)})C_{T(t)}^{\gamma}}.$$
(3.15)

It is easy to compute from (3.15) that the optimal strategy satisfies

$$\lambda(X_{T(t)}) + \delta(X_{T(t)})(1-\gamma)C_{T(t)}^{\gamma} = \rho(X_{T(t)})\delta(X_{T(t)})\gamma C_{T(t)}^{\gamma-1}.$$
(3.16)

Therefore, for any t > 0, the optimal strategy C_t satisfies

$$\lambda(X_t) + \delta(X_t)(1-\gamma)C_t^{\gamma} = \rho(X_t)\delta(X_t)\gamma C_t^{\gamma-1}.$$
(3.17)

It is clear that the optimal strategy C_t is a function of X_t and we denote it as $C^*(X_t)$. Then under the optimal strategy,

$$dX_t = -(\rho(X_t) + C^*(X_t))dt + dJ_t, \qquad (3.18)$$

where $J_t = \sum_{i=1}^{N_t} Y_i$, where N_t has intensity $\lambda(X_{t-}) + \delta(X_{t-})C^*(X_{t-})^{\gamma}$ at time t. When the probability density function $p(y) = \nu e^{-\nu y}$ of jump sizes Y_i is exponential, it

follows from Proposition 3 that we have the following result:

Proposition 4. Assume $p(y) = \nu e^{-\nu y}$, where $\nu > 0$. Also assume that the integral $\int_0^\infty \frac{\lambda(y) + \delta(y)C^*(y)^{\gamma}}{\rho(y) + C^*(y)} e^{\nu y - \int_0^y \frac{\lambda(w) + \delta(w)C^*(w)^{\gamma}}{\rho(w) + C^*(w)} dw} dy$ exists and is finite. Then,

$$V(x) = \frac{\int_{x}^{\infty} \frac{\lambda(y) + \delta(y)C^{*}(y)^{\gamma}}{\rho(y) + C^{*}(y)} e^{\nu y - \int_{0}^{y} \frac{\lambda(w) + \delta(w)C^{*}(w)^{\gamma}}{\rho(w) + C^{*}(w)} dw} dy}{\int_{0}^{\infty} \frac{\lambda(y) + \delta(y)C^{*}(y)^{\gamma}}{\rho(y) + C^{*}(y)} e^{\nu y - \int_{0}^{y} \frac{\lambda(w) + \delta(w)C^{*}(w)^{\gamma}}{\rho(w) + C^{*}(w)} dw} dy}.$$
(3.19)

Proof of Proposition 4. The proposition follows immediately from Proposition 3.

Next, in the following example, we show that with particular model specifications, the optimal C^* and the minimized run probability V(x) in (3.19) admit a simpler closed-form formulas.

Example 5. Let $\rho(x) = \rho_0$, $\lambda(x) = \lambda_0(c_1x + c_2)$, and $\delta(x) = \delta_0(c_1x + c_2)$, where $\rho_0, \lambda_0, \delta_0, c_1, c_2$ are positive constants. Then, the optimal investment rate $C^*(x)$ is a constant $C^*(x) \equiv C_0$, where C_0 is the unique positive solution to the equation:

$$\lambda_0 + \delta_0 (1 - \gamma) C_0^{\gamma} = \rho_0 \delta_0 \gamma C_0^{\gamma - 1}.$$
 (3.20)

Hence, the minimized ruin probability in (3.19) can be computed as:

$$V(x) = \frac{\int_{x}^{\infty} \frac{\lambda_{0} + \delta_{0} C_{0}^{\gamma}}{\rho_{0} + C_{0}} (c_{1}y + c_{2}) e^{\nu y - \int_{0}^{y} \frac{\lambda_{0} + \delta_{0} C_{0}^{\gamma}}{\rho_{0} + C_{0}} (c_{1}w + c_{2}) dw} dy}{\int_{0}^{\infty} \frac{\lambda_{0} + \delta_{0} C_{0}^{\gamma}}{\rho_{0} + C_{0}} (c_{1}y + c_{2}) e^{\nu y - \int_{0}^{y} \frac{\lambda_{0} + \delta_{0} (c_{0}^{\gamma})}{\rho_{0} + C_{0}} (c_{1}w + c_{2}) dw} dy}$$

$$= \frac{\int_{x}^{\infty} (c_{1}y + c_{2}) e^{\left(\nu - \frac{\lambda_{0} + \delta_{0} C_{0}^{\gamma}}{\rho_{0} + C_{0}} c_{2}\right) y - \frac{\lambda_{0} + \delta_{0} C_{0}^{\gamma}}{\rho_{0} + C_{0}} \frac{c_{1}}{2} y^{2}}{dy}}{\int_{0}^{\infty} (c_{1}y + c_{2}) e^{\left(\nu - \frac{\lambda_{0} + \delta_{0} C_{0}^{\gamma}}{\rho_{0} + C_{0}} c_{2}\right) y - \frac{\lambda_{0} + \delta_{0} C_{0}^{\gamma}}{\rho_{0} + C_{0}} \frac{c_{1}}{2} y^{2}}{dy}}$$

$$= \frac{\frac{1}{4d^{3/2}} e^{-dy^{2}} \left[\sqrt{\pi} e^{\frac{c^{2}}{4d} + dy^{2}} (ac + 2bd) erf(\frac{2dy - c}{2\sqrt{d}}) - 2a\sqrt{d}e^{cy}\right] \Big|_{y=0}^{\infty}}{\frac{1}{4d^{3/2}} e^{-dy^{2}} \left[\sqrt{\pi} e^{\frac{c^{2}}{4d} + dy^{2}} (ac + 2bd) erf(\frac{2dy - c}{2\sqrt{d}}) - 2a\sqrt{d}e^{cy}\right] \Big|_{y=0}^{\infty}}$$

$$= \frac{2a\sqrt{d}e^{cx - dx^{2}} + \sqrt{\pi}e^{\frac{c^{2}}{4d}} (ac + 2bd) erf(\frac{2dx - c}{2\sqrt{d}})}{2a\sqrt{d} + \sqrt{\pi}e^{\frac{c^{2}}{4d}} (ac + 2bd) erf(\frac{2dx - c}{2\sqrt{d}})},$$

where $erf(x) := \frac{2}{\sqrt{2\pi}} \int_0^x e^{-t^2} dt$ is the error function and erfc(x) := 1 - erf(x) is the complementary error function and $a := c_1$, $b := c_2$, and

$$c := \nu - \frac{\lambda_0 + \delta_0 C_0^{\gamma}}{\rho_0 + C_0} c_2, \qquad d := \frac{\lambda_0 + \delta_0 C_0^{\gamma}}{\rho_0 + C_0} \frac{c_1}{2}.$$
(3.22)

3.1.2 The $\gamma = 1$ Case

When $\gamma = 1$, it follows from Theorem 1 that the optimal $C^*(x)$ satisfies $C^*(x) = 0$ in the region where $\delta(x) \leq \frac{\lambda(x)}{\rho(x)}$ and the "optimal" $C^*(x) = \infty$ in the region where $\delta(x) > \frac{\lambda(x)}{\rho(x)}$.

Remark 6. If we impose a research and development budget constraint by $M \in (0, \infty)$, the maximum capacity. Then, the admissible set of controls is given by $C_M := \{C \in C : \sup_{t \ge 0} C_t \le M\}$. Then the above analysis implies that $C^*(x) = 0$ in the region $\delta(x) \le \frac{\lambda(x)}{\rho(x)}$ and $C^*(x) = M$ in the region $\delta(x) > \frac{\lambda(x)}{\rho(x)}$.

Next, in the following example, we show that with particular model specifications, the optimal C^* the minimized run probability V(x) admit simpler closed-form formulas.

Example 7. Let $\rho(x) = \rho_0(c_1x + c_2)$, $\lambda(x) = \left(\nu + \frac{\lambda_0}{1+x}\right)\rho(x)$, and $\delta(x) = \delta_0$, where $\rho_0, c_1, c_2, \lambda_0, \delta_0$ are positive constants. We further assume that $\nu < \delta_0 < \nu + \lambda_0$. Then, the optimal C^* is given by:

$$C^*(x) = \begin{cases} 0 & \text{if } x \le \frac{\lambda_0 - \delta_0 + \nu}{\delta_0 - \nu}, \\ +\infty & \text{if } x > \frac{\lambda_0 - \delta_0 + \nu}{\delta_0 - \nu}. \end{cases}$$
(3.23)

Let us define:

$$x^* := \frac{\lambda_0 - \delta_0 + \nu}{\delta_0 - \nu}.\tag{3.24}$$

Then, we can compute that for any $y \leq x^*$,

$$\int_{0}^{y} \frac{\lambda(w) + \delta(w)C^{*}(w)}{\rho(w) + C^{*}(w)} dw = \int_{0}^{y} \left(\nu + \frac{\lambda_{0}}{1+w}\right) dw = \nu y + \lambda_{0} \log(1+y), \quad (3.25)$$

and for any $y > x^*$,

$$\int_0^y \frac{\lambda(w) + \delta(w)C^*(w)}{\rho(w) + C^*(w)} dw = \nu x^* + \lambda_0 \log(1 + x^*) + \delta_0(y - x^*).$$
(3.26)

Therefore, for $x > x^*$, we have

$$\int_{x}^{\infty} \frac{\lambda(y) + \delta(y)C^{*}(y)}{\rho(y) + C^{*}(y)} e^{\nu y - \int_{0}^{y} \frac{\lambda(w) + \delta(w)C^{*}(w)}{\rho(w) + C^{*}(w)} dw} dy$$

$$= \int_{x}^{\infty} \delta_{0} e^{\nu y - \nu x^{*} - \lambda_{0} \log(1 + x^{*}) - \delta_{0}(y - x^{*})} dy = \frac{e^{-\nu x^{*} + \delta_{0}x^{*}}}{(1 + x^{*})^{\lambda_{0}}} \frac{\delta_{0}}{\delta_{0} - \nu} e^{-(\delta_{0} - \nu)x},$$
(3.27)

and for $x \leq x^*$, we have

$$\int_{x}^{\infty} \frac{\lambda(y) + \delta(y)C^{*}(y)}{\rho(y) + C^{*}(y)} e^{\nu y - \int_{0}^{y} \frac{\lambda(w) + \delta(w)C^{*}(w)}{\rho(w) + C^{*}(w)} dw} dy$$

$$= \int_{x}^{x^{*}} \left(\nu + \frac{\lambda_{0}}{1+y}\right) e^{\nu y - \nu y - \lambda_{0} \log(1+y)} dy + \frac{1}{(1+x^{*})^{\lambda_{0}}} \frac{\delta_{0}}{\delta_{0} - \nu}$$

$$= \frac{\nu}{1-\lambda_{0}} \left[(1+x^{*})^{-\lambda_{0}+1} - (1+x)^{-\lambda_{0}+1} \right] + (1+x)^{-\lambda_{0}} - (1+x^{*})^{-\lambda_{0}} + \frac{1}{(1+x^{*})^{\lambda_{0}}} \frac{\delta_{0}}{\delta_{0} - \nu}.$$
(3.28)

Hence, we conclude that for $x > x^*$, we have

$$V(x) = \frac{\frac{e^{-\nu x^* + \delta_0 x^*}}{(1+x^*)^{\lambda_0}} \frac{\delta_0}{\delta_0 - \nu} e^{-(\delta_0 - \nu)x}}{\frac{\nu}{1-\lambda_0} \left[(1+x^*)^{-\lambda_0 + 1} - 1 \right] + 1 - (1+x^*)^{-\lambda_0} + \frac{1}{(1+x^*)^{\lambda_0}} \frac{\delta_0}{\delta_0 - \nu}},$$
(3.29)

and for $x \leq x^*$, we have

$$V(x) = \frac{\frac{\nu}{1-\lambda_0} \left[(1+x^*)^{-\lambda_0+1} - (1+x)^{-\lambda_0+1} \right] + (1+x)^{-\lambda_0} - (1+x^*)^{-\lambda_0} + \frac{1}{(1+x^*)^{\lambda_0}} \frac{\delta_0}{\delta_0 - \nu}}{\frac{\nu}{1-\lambda_0} \left[(1+x^*)^{-\lambda_0+1} - 1 \right] + 1 - (1+x^*)^{-\lambda_0} + \frac{1}{(1+x^*)^{\lambda_0}} \frac{\delta_0}{\delta_0 - \nu}}{(3.30)}$$

3.2 The State-Independent Case

In this section, we consider the state-independent case, that is,

$$\rho(\cdot) \equiv \rho, \qquad \lambda(\cdot) \equiv \lambda,$$
(3.31)

and

$$F(\cdot, c) \equiv F(c), \tag{3.32}$$

where $\rho, \lambda > 0$ and $F : \mathbb{R}_+ \to \mathbb{R}_+$ is increasing. Under the assumptions (3.31), (3.32), we have the following result which is a corollary of Theorem 1 and the ruin probability for the state-independent dual risk model (equation (2.2)).

Theorem 8. The optimal strategy C^* is constant, given by

$$C^* = \underset{C \ge 0}{\arg\min} \frac{\rho + C}{F(C)},$$
(3.33)

provided that the minimum exists and the minimized run probability is $V(x) = e^{-\beta x}$, where

$$(\rho + C^*)\beta + F(C^*)\int_0^\infty [e^{-\beta y} - 1]p(y)dy = 0.$$
(3.34)

Proof of Theorem 8. Under the assumptions (3.31), (3.32), it follows from Theorem 1 that the optimal strategy C^* is constant, which is given by $C^* = \arg \min_{C \ge 0} \frac{\rho + C}{F(C)}$. With the optimal C^* , we have

$$dX_t = -(\rho + C^*)dt + dJ_t, (3.35)$$

where $J_t = \sum_{i=1}^{N_t} Y_i$ is compound Poisson, where N_t is Poisson with intensity $F(C^*)$.

By the formula for the ruin probability for the state-independent dual risk model, see e.g. equation (2.2), we have $V(x) = e^{-\beta x}$, where β satisfies the equation (3.34). This completes the proof.

3.3 A State-Independent Example

In this section, we consider a state-independent example, that is,

$$\rho(\cdot) \equiv \rho, \qquad \lambda(\cdot) \equiv \lambda,$$
(3.36)

and

$$F(x,c) = \lambda + \delta c^{\gamma}, \qquad \delta, \gamma > 0. \tag{3.37}$$

In this special case, by Theorem 8, the optimal strategy C^* is constant and given by

$$C^* = \underset{C \ge 0}{\operatorname{arg\,min}} \frac{\rho + C}{\lambda + \delta C^{\gamma}}.$$
(3.38)

By following the discussions in the more general state-dependent case in Section 3.1, the case $\gamma \ge 1$ is trivial and in the rest we only consider the cases $0 < \gamma < 1$ and $\gamma = 1$.

3.3.1 The $0 < \gamma < 1$ Case

We first consider the case that $0 < \gamma < 1$. In this case, the intensity $F(X_t, C_t) = \lambda + \delta C_t^{\gamma}$ is a concave and increasing function of C_t . What it says is that the initial investment of research and development can boost the prospect of future profits, but the margin decreases as the increase of the investment.

When it is allowed to invest in research and development, we will see later, that the condition

$$\left(\rho - \lambda \mathbb{E}[Y_1]\right) - \left(\delta\gamma\right)^{\frac{1}{1-\gamma}} \left(\frac{1}{\gamma} - 1\right) \left(\mathbb{E}[Y_1]\right)^{\frac{1}{1-\gamma}} < 0 \tag{3.39}$$

is sufficient to guarantee that V(x) < 1. Note that this is weaker than the usual condition $\rho - \lambda \mathbb{E}[Y_1] < 0$ for the dual risk model. We have the following result.

Proposition 9. Under the assumption (3.39),

$$V(x) = \min_{C \in \mathcal{C}} \mathbb{P}\left(\tau^C < \infty | X_0^C = x\right) = e^{-\beta x},\tag{3.40}$$

where β is the unique positive value that satisfies the equation:

$$\beta \left[\rho + \left(\frac{1}{\delta\gamma}\right)^{\frac{1}{\gamma-1}} \left(\frac{\beta}{1-\int_0^\infty e^{-\beta y} p(y) dy}\right)^{\frac{1}{\gamma-1}} \right]$$

$$- \left[\lambda + \delta \left(\frac{1}{\delta\gamma}\right)^{\frac{\gamma}{\gamma-1}} \left(\frac{\beta}{1-\int_0^\infty e^{-\beta y} p(y) dy}\right)^{\frac{\gamma}{\gamma-1}} \right] \left(1-\int_0^\infty e^{-\beta y} p(y) dy\right) = 0,$$
(3.41)

and the optimal strategy is given by

$$C^* = \left(\frac{1}{\delta\gamma}\right)^{\frac{1}{\gamma-1}} \left(\frac{\beta}{1-\int_0^\infty e^{-\beta y} p(y) dy}\right)^{\frac{1}{\gamma-1}},\tag{3.42}$$

which also satisfies the equation:

$$\lambda + (1 - \gamma)\delta(C^*)^{\gamma} = \rho\delta\gamma(C^*)^{\gamma - 1}.$$
(3.43)

Proof of Proposition 9. It follows from Theorem 8 that the optimal strategy is given by

$$C^* = \left(\frac{1}{\delta\gamma}\right)^{\frac{1}{\gamma-1}} \left(\frac{\beta}{1-\int_0^\infty e^{-\beta y} p(y) dy}\right)^{\frac{1}{\gamma-1}},\tag{3.44}$$

and the minimized run probability V(x) satisfies the equation (3.41).

To show that (3.41) has a unique positive solution, it is equivalent to show that $F(\beta) = 0$ has a unique positive solution where

$$F(\beta) := \beta \left[\rho - (\delta\gamma)^{\frac{1}{1-\gamma}} \left(\frac{1}{\gamma} - 1 \right) \left[g(\beta) \right]^{\frac{1}{1-\gamma}} - \lambda g(\beta) \right], \qquad (3.45)$$

and

$$g(\beta) := \frac{1 - \int_0^\infty e^{-\beta y} p(y) dy}{\beta}.$$
(3.46)

It is easy to compute that for $\beta > 0$,

$$g'(\beta) = \frac{1}{\beta^2} \int_0^\infty \left[\beta y e^{-\beta y} - 1 + e^{-\beta y} \right] p(y) dy.$$
(3.47)

Let $h(x) := xe^{-x} - 1 + e^{-x}$, $x \ge 0$. Then h(0) = 0 and $h(x) \to -1$ as $x \to \infty$. Moreover, $h'(x) = -xe^{-x} < 0$ for x > 0. Thus $h(x) \le 0$ for any $x \ge 0$ and therefore, $g'(\beta) \le 0$ for any $\beta > 0$ and $g(\beta)$ is a decreasing function of β .

Note that $F(\beta) = 0$ for $\beta > 0$ if and only if $G(\beta) = 0$ for $\beta > 0$, where

$$G(\beta) := \rho - (\delta\gamma)^{\frac{1}{1-\gamma}} \left(\frac{1}{\gamma} - 1\right) [g(\beta)]^{\frac{1}{1-\gamma}} - \lambda g(\beta).$$
(3.48)

Note that by L'Hôpital's rule, $\lim_{\beta\to 0^+} g(\beta) = \mathbb{E}[Y_1]$. Therefore,

$$\lim_{\beta \to 0^+} G(\beta) = (\rho - \lambda \mathbb{E}[Y_1]) - (\delta \gamma)^{\frac{1}{1-\gamma}} \left(\frac{1}{\gamma} - 1\right) (\mathbb{E}[Y_1])^{\frac{1}{1-\gamma}} < 0.$$
(3.49)

On the other hand, $g(\beta) \to 0$ as $\beta \to \infty$; therefore $G(\beta) \to \rho > 0$ as $\beta \to \infty$. Since $g(\beta)$ is a decreasing function in β and $0 < \gamma < 1$, it follows that $G(\beta)$ is increasing in β . Hence, we conclude that $G(\beta) = 0$ has a unique positive solution. This completes the proof. \Box

In the following example, we show that when Y_i are exponentially distributed, we are able to compute out β and C^* in simple closed-forms.

Example 10. When $p(y) = \nu e^{-\nu y}$, $\nu > 0$, β satisfies

$$\beta \left[\rho + \left(\frac{1}{\delta\gamma}\right)^{\frac{1}{\gamma-1}} (\beta + \nu)^{\frac{1}{\gamma-1}} \right] = \left[\lambda + \delta \left(\frac{1}{\delta\gamma}\right)^{\frac{\gamma}{\gamma-1}} (\beta + \nu)^{\frac{\gamma}{\gamma-1}} \right] \frac{\beta}{\beta + \nu}, \tag{3.50}$$

which implies that

$$\rho(\beta + \nu) = \lambda + \left(\frac{1}{\gamma} - 1\right) \left(\frac{1}{\delta\gamma}\right)^{\frac{1}{\gamma-1}} (\beta + \nu)^{\frac{\gamma}{\gamma-1}}.$$
(3.51)

In particular, when $\gamma = \frac{1}{2}$, we get $\rho(\beta + \nu)^2 = \lambda(\beta + \nu) + \frac{\delta^2}{4}$, which implies $\beta = \frac{\lambda + \sqrt{\lambda^2 + \rho\delta^2}}{2\rho} - \nu$, and thus the optimal C^* is given by

$$C^* = \frac{\delta^2 \rho^2}{(\lambda + \sqrt{\lambda^2 + \rho \delta^2})^2}.$$
(3.52)

Remark 11. We have already showed in Proposition 9 that $V(x) = e^{-\beta x}$, where β is the unique positive solution to the equation (3.41) and that it is equivalent

$$\rho - (\delta\gamma)^{\frac{1}{1-\gamma}} \left(\frac{1}{\gamma} - 1\right) [g(\beta)]^{\frac{1}{1-\gamma}} - \lambda g(\beta) = 0, \qquad (3.53)$$

where $g(\beta)$ is defined in (3.46). Now, let us discuss how the value β (and hence the value function $V(x) = e^{-\beta x}$) and the optimal investment rate C^* depend on the parameters ρ , λ and δ . By (3.53), we have the following observations:

(i) As ρ increases, $g(\beta)$ increases. Since $g(\beta)$ is decreasing in β , we conclude that β decreases as ρ increases. Intuitively it says that as the fixed running cost for research and investment increases, the ruin probability increases. Asymptotically, as $\rho \to 0$, $g(\beta) \to 0$. When $g(\beta) \to 0$, since $0 < \gamma < 1$, we must have $[g(\beta)]^{\frac{1}{1-\gamma}} \ll g(\beta)$. Therefore, by (3.53), as $\rho \to 0$, we have $g(\beta) \sim \frac{\rho}{\lambda}$. From the definition of $g(\beta)$, we have $g(\beta) \sim \frac{1}{\beta}$ as $\beta \to \infty$. Hence, we conclude that $\beta \sim \frac{\lambda}{\rho}$, as $\rho \to 0$. Therefore, the optimal C* satisfies

$$C^* \sim (\delta\gamma)^{\frac{1}{1-\gamma}} \left(\frac{\rho}{\lambda}\right)^{\frac{1}{1-\gamma}}, \quad as \ \rho \to 0.$$
 (3.54)

(ii) As δ increases, $g(\beta)$ decreases. Since $g(\beta)$ is decreasing in β , we conclude that β increases as δ increases. Intuitively, it says that if the prospect of future profits given the investment in research and development increases, then the ruin probability decreases. Asymptotically, as $\delta \to \infty$, we have $g(\beta) \to 0$, and thus $(\delta\gamma)^{\frac{1}{1-\gamma}} \left(\frac{1}{\gamma}-1\right) [g(\beta)]^{\frac{1}{1-\gamma}} \to \rho$, which implies that as $\delta \to \infty$, we have $g(\beta) \sim \frac{\rho^{1-\gamma}}{\gamma\delta} \left(\frac{1}{\gamma}-1\right)^{\gamma-1}$. Since $g(\beta) \sim \frac{1}{\beta}$ as $\beta \to \infty$, we conclude that $\beta \sim \frac{\gamma\delta}{\rho^{1-\gamma}} \left(\frac{1}{\gamma}-1\right)^{1-\gamma}$, as $\delta \to \infty$. Moreover, the optimal C* satisfies:

$$C^* \to \frac{\rho}{\frac{1}{\gamma} - 1}, \qquad as \ \delta \to \infty.$$
 (3.55)

Now, if $\delta \to 0$, then $g(\beta) \to \frac{\rho}{\lambda}$. Therefore, as $\delta \to 0$, $\beta \to \alpha$, where we recall that α is the unique positive value so that $1 - \int_0^\infty e^{-\alpha y} p(y) dy = \alpha \frac{\rho}{\lambda}$, which is the same as defined in (2.2). Moreover, the optimal C^* satisfies

$$C^* \sim (\delta\gamma)^{\frac{1}{1-\gamma}} \left(\frac{\rho}{\lambda}\right)^{\frac{1}{1-\gamma}}, \quad as \ \delta \to 0.$$
 (3.56)

Intuitively, it says that as $\delta \to 0$, there is no value investing in research and development.

(iii) Similarly, as λ increases, β increases, and the ruin probability decreases. As $\lambda \to \infty$, we have $g(\beta) \to 0$. Thus, $\lambda g(\beta) \to \rho$, and $g(\beta) \sim \frac{\rho}{\lambda}$. Since $g(\beta) \sim \frac{1}{\beta}$ as $\beta \to \infty$, we conclude that $\beta \sim \frac{\lambda}{\rho}$, as $\lambda \to \infty$. Moreover, the optimal C^* satisfies:

$$C^* \sim (\delta\gamma)^{\frac{1}{1-\gamma}} \left(\frac{\rho}{\lambda}\right)^{\frac{1}{1-\gamma}}, \qquad as \ \lambda \to \infty.$$
 (3.57)

(iv) Assume that the parameters are chosen so that

$$(\rho - \lambda \mathbb{E}[Y_1]) - (\delta \gamma)^{\frac{1}{1-\gamma}} \left(\frac{1}{\gamma} - 1\right) (\mathbb{E}[Y_1])^{\frac{1}{1-\gamma}} \to 0.$$
(3.58)

Then, it follows that $g(\beta) \to \mathbb{E}[Y_1]$ and $\beta \to 0$. More precisely, as $\beta \to 0$, $g(\beta) \sim \mathbb{E}[Y_1] - \frac{\beta}{2}\mathbb{E}[Y_1^2]$ if $\mathbb{E}[Y_1^2] < \infty$, and (3.53) becomes

$$\rho - (\delta\gamma)^{\frac{1}{1-\gamma}} \left(\frac{1}{\gamma} - 1\right) \left(\mathbb{E}[Y_1] - \frac{\beta}{2}\mathbb{E}\left[Y_1^2\right]\right)^{\frac{1}{1-\gamma}} - \lambda \left(\mathbb{E}[Y_1] - \frac{\beta}{2}\mathbb{E}\left[Y_1^2\right]\right) = O(\beta^2), \quad (3.59)$$

as $\beta \to 0$. Then, it follows that

$$\rho - (\delta\gamma)^{\frac{1}{1-\gamma}} \left(\frac{1}{\gamma} - 1\right) \left(\mathbb{E}[Y_1]^{\frac{1}{1-\gamma}} - \frac{1}{2(1-\gamma)} (\mathbb{E}[Y_1])^{\frac{\gamma}{1-\gamma}} \mathbb{E}\left[Y_1^2\right] \beta\right)$$

$$-\lambda \left(\mathbb{E}[Y_1] - \frac{\beta}{2} \mathbb{E}\left[Y_1^2\right]\right) = O(\beta^2),$$
(3.60)

as $\beta \to 0$. Hence, we conclude that

$$\beta \sim \frac{-(\rho - \lambda \mathbb{E}[Y_1]) + (\delta \gamma)^{\frac{1}{1-\gamma}} \left(\frac{1}{\gamma} - 1\right) (\mathbb{E}[Y_1])^{\frac{1}{1-\gamma}}}{(\delta \gamma)^{\frac{1}{1-\gamma}} \frac{1}{2\gamma} (\mathbb{E}[Y_1])^{\frac{\gamma}{1-\gamma}} \mathbb{E}[Y_1^2] + \frac{\lambda}{2} \mathbb{E}[Y_1^2]}.$$
(3.61)

Moreover, the optimal C^* satisfies:

$$C^* \sim (\delta \gamma)^{\frac{1}{1-\gamma}} (\mathbb{E}[Y_1])^{\frac{1}{1-\gamma}}.$$
 (3.62)

Remark 12. The value function $V(x) = e^{-\beta x}$ and the optimal investment rate C^* also depend on the parameter γ . We will study $\gamma = 1$ case in details later. For the moment, let us try to understand the asymptotic behavior of the value function and the optimal investment rate as $\gamma \to 1^-$. We will also obtain the asymptotics as $\gamma \to 0^+$. Let us recall that the optimal C^* satisfies the equation:

$$\lambda + (1 - \gamma)\delta(C^*)^{\gamma} = \rho\delta\gamma(C^*)^{\gamma-1}.$$
(3.63)

Thus, we have $(1-\gamma)\delta(C^*)^{\gamma} \leq \rho\delta\gamma(C^*)^{\gamma-1}$ which implies that $C^* \leq \frac{\rho\gamma}{1-\gamma}$. Thus, $C^* \to 0$ as $\gamma \to 0$. Note that $\lim_{\gamma \to 0^+} \gamma^{\gamma} = 1$. Therefore, we can check that

$$C^* \sim \frac{\rho \delta}{\lambda + \delta} \gamma, \qquad as \ \gamma \to 0^+.$$
 (3.64)

Now, let us consider the $\gamma \to 1^-$ limit. Let us rewrite that equation (3.63) as

$$\frac{\lambda}{(1-\gamma)^{1-\gamma}} + \delta D^{\gamma} = \frac{\rho \delta \gamma}{D^{1-\gamma}},\tag{3.65}$$

where $D = (1 - \gamma)C^*$. Let us first consider the case $\rho\delta > \lambda$. Notice first that $\lim_{\gamma \to 1^-} (1 - \gamma)^{1-\gamma} = 1$. First, D cannot go to 0 as $\gamma \to 1^-$, because otherwise the left hand side of (3.65) goes to λ and as D goes to 0, D < 1 and $D^{1-\gamma} \leq 1$, so the right hand side of (3.65) is greater than $\rho\delta\gamma$. Then, in the limit as $\gamma \to 1^-$, we get $\lambda \geq \rho\delta$, which is a contradiction. Second, D cannot go to ∞ as $\gamma \to 1^-$. To see this, notice that as $D \to \infty$, the left hand side of (3.65) goes to ∞ and in the right hand side of (3.65), for large D, D > 1 and $D^{1-\gamma} \geq 1$ and hence the right hand side is less than $\rho\delta$, which is a contradiction.

Therefore, if $\rho\delta > \lambda$, D converges to a positive constant, which from (3.65) we can see that the limit is $\frac{\rho\delta-\lambda}{\delta}$, and we have

$$C^* \sim \frac{\rho \delta - \lambda}{\delta} \frac{1}{1 - \gamma}, \qquad as \ \gamma \to 1^-.$$
 (3.66)

If $\rho\delta < \lambda$, then the optimal $C^* \to 0$ as $\gamma \to 1^-$. To see this, notice that if $\limsup_{\gamma \to 1^-} C^* \in (0,\infty)$, then in (3.63), we have $\limsup_{\gamma \to 1^-} \rho\delta\gamma(C^*)^{\gamma-1} = \rho\delta$ and $\limsup_{\gamma \to 1^-} [\lambda + (1-\gamma)\delta(C^*)^{\gamma}] = \lambda$, which is a contradiction since $\rho\delta < \lambda$. If $\limsup_{\gamma \to 1^-} C^* = \infty$, then for $C^* > 1$, we have from (3.63) that $\lambda < \lambda + (1-\gamma)\delta(C^*)^{\gamma} = \rho\delta\gamma(C^*)^{\gamma-1} < \rho\delta$, which is again a contraction. Hence, we must have $C^* \to 0$.

Since $C^* \to 0$, $(1 - \gamma)\delta(C^*)^{\gamma} \ll \rho \delta \gamma(C^*)^{\gamma-1}$, and thus

$$C^* \sim \left(\frac{\lambda}{\rho\delta\gamma}\right)^{\frac{1}{\gamma-1}} \sim \frac{1}{e} \left(\frac{\rho\delta}{\lambda}\right)^{\frac{1}{1-\gamma}}, \quad as \ \gamma \to 1^-.$$
 (3.67)

If $\rho \delta = \lambda$, the optimal C^* satisfies the equation:

$$\lambda = \frac{(1-\gamma)\delta(C^*)^{\gamma}}{\gamma(C^*)^{\gamma-1} - 1}.$$
(3.68)

Assume that $C^* > 0$ is fixed, then by L'Hôpital's rule,

$$\lim_{\gamma \to 1^{-}} \frac{(1-\gamma)\delta(C^*)^{\gamma}}{\gamma(C^*)^{\gamma-1} - 1} = \lim_{\gamma \to 1^{-}} \frac{-\delta(C^*)^{\gamma} + (1-\gamma)\delta(C^*)^{\gamma}\log C^*}{(C^*)^{\gamma-1} + \gamma(C^*)^{\gamma-1}\log C^*} = \frac{-\delta C^*}{1 + \log C^*}.$$
 (3.69)

Therefore as $\gamma \to 1^-$, C^* converges to the unique positive solution to the equation: $\delta x + \lambda(1 + \log x) = 0$.

3.3.2 The $\gamma = 1$ Case

When $\gamma = 1$, it follows from Theorem 8 that the optimal strategy C^* is constant and it is given by

$$C^* = \underset{C \ge 0}{\operatorname{arg\,min}} \frac{\rho + C}{\lambda + \delta C}.$$
(3.70)

When $\frac{\rho}{\lambda} < \frac{1}{\delta}$, then $\inf_{C \ge 0} \frac{\rho + C}{\lambda + \delta C} = \frac{\rho}{\lambda}$ and the optimal strategy is $C_t \equiv 0$. In this case, the value function $V(x) = e^{-\beta x}$, where

$$\rho\beta + \lambda \int_0^\infty [e^{-\beta y} - 1]p(y)dy = 0.$$
 (3.71)

When $\frac{\rho}{\lambda} > \frac{1}{\delta}$, then $\inf_{C \ge 0} \frac{\rho + C}{\lambda + \delta C} = \frac{1}{\delta}$. And for any $C \in \mathcal{C}$ and $\overline{C} := ||C||_{\infty}$, the strategy \overline{C} is more optimal than C. The "optimal strategy" is $C_t \equiv \infty$. Let us also assume that $\delta \mathbb{E}[Y_1] > 1$. In this case, the value function $V(x) = e^{-\beta x}$, where

$$\beta + \delta \int_0^\infty [e^{-\beta y} - 1] p(y) dy = 0.$$
(3.72)

When $\frac{\rho}{\lambda} = \frac{1}{\delta}$, in terms of ruin probability, it does not make a difference whether the company decides to invest in research and development or not.

Remark 13. When $\frac{\rho}{\lambda} \geq \frac{1}{\delta}$, $V(x) = e^{-\beta x}$, where β satisfies (3.72) that is independent of ρ and λ . Asymptotically, when $\frac{\rho}{\lambda} \to 0$, it is easy to see that $\beta \sim \frac{\lambda}{\rho}$.

Example 14. In the special case that $p(y) = \nu e^{-\nu y}$, when $\frac{\rho}{\lambda} < \frac{1}{\delta}$, then the optimal $C \equiv 0$ and $V(x) = e^{-(\frac{\lambda}{\rho} - \nu)x}$, and when $\frac{\rho}{\lambda} > \frac{1}{\delta}$ and $\frac{\delta}{\nu} > 1$, then the optimal $C \equiv \infty$ and $V(x) = e^{-(\delta - \nu)x}$.

4 Investing in a Market Index

We have already studied the optimal investment in research and development for a venture capital or high tech company in the dual risk model in Section 3, and now, let us also add the possibility of the alternative investment in a risky asset in the market, which is a capital market index modeled by a geometric Brownian motion.

For simplicity, we restrict our discussions to the state-independent case as in Section 3.3:

$$\rho(\cdot) \equiv \rho, \qquad \lambda(\cdot) \equiv \lambda,$$
(4.1)

where $\rho, \lambda > 0$ and

$$F(x,c) = \lambda + \delta c^{\gamma}, \qquad \delta, \gamma > 0. \tag{4.2}$$

Let us assume that the market index S_t follows a geometric Brownian motion:

$$dS_t = \mu S_t dt + \sigma S_t dW_t, \tag{4.3}$$

where $\mu, \sigma > 0$ and W_t is a standard Brownian motion.

Assume that at time t, the company can invest θ_t shares of the market index S_t and C_t in research and development. Thus, the wealth process of the company satisfies the dynamics:

$$dX_t = -(\rho + C_t)dt + dJ_t^C + \theta_t dS_t, \qquad X_0 = x > 0$$
(4.4)

The invested amount in the market index is $A_t = \theta_t S_t$ at time t.

We are interested to find optimal investment strategies to minimize the probability of ruin:

$$V(x) := \inf_{C \in \mathcal{C}, A \in \mathcal{A}} \mathbb{P}(\tau < \infty | X_0 = x),$$
(4.5)

where C is the same as defined before and A is the admissible strategies for investment in the market index, defined as:

$$\mathcal{A} := \left\{ A : [0, \infty) \times \Omega \to \mathbb{R} : A \text{ is progressively measurable}$$
(4.6)
and for any $t > 0, \mathbb{E} \left[\int_0^t A_s^2 ds \right] < \infty. \right\}.$

For any given $C \in \mathcal{C}$ and $A \in \mathcal{A}$, we write $X^{C,A} = X$ to emphasize the dependence on C and A.

With additional investment in a market index, the random time change argument in the analysis in Section 3 no longer applies. Instead, we rely on the stochastic optimal control theory (see e.g. Fleming–Soner [17]), which suggests that the Hamilton-Jacobi-Bellman equation for V(x) is given by

$$\inf_{C \ge 0, A \in \mathbb{R}} \left\{ -(\rho + C)V'(x) + (\lambda + \delta C^{\gamma}) \int_0^\infty [V(x+y) - V(x)]p(y)dy + A\mu V'(x) + \frac{1}{2}A^2\sigma^2 V''(x) \right\} = 0,$$
(4.7)

with boundary condition V(0) = 1.

Similar as in Section 3, the case $\gamma \ge 1$ leads to triviality and for the rest, we consider two cases: $0 < \gamma < 1$ and $\gamma = 1$.

4.1 The $0 < \gamma < 1$ Case

In this section, we consider the $0<\gamma<1$ case. We start with the following technical lemma.

Lemma 15. $V(x) = e^{-\beta x}$ is a solution to the Hamilton-Jacobi-Bellman equation (4.7), where $\beta > 0$ is the unique solution to the equation:

$$\beta \left[\rho + \left(\frac{1}{\delta\gamma}\right)^{\frac{1}{\gamma-1}} \left(\frac{\beta}{1-\int_0^\infty e^{-\beta y} p(y) dy}\right)^{\frac{1}{\gamma-1}} \right]$$

$$- \left[\lambda + \delta \left(\frac{1}{\delta\gamma}\right)^{\frac{\gamma}{\gamma-1}} \left(\frac{\beta}{1-\int_0^\infty e^{-\beta y} p(y) dy}\right)^{\frac{\gamma}{\gamma-1}} \right] \left(1-\int_0^\infty e^{-\beta y} p(y) dy\right) - \frac{1}{2} \frac{\mu^2}{\sigma^2} = 0.$$
(4.8)

Given $V(x) = e^{-\beta x}$ and let

$$(C^*, A^*) \in \operatorname{argmin} \left\{ -(\rho + C)V'(x) + (\lambda + \delta C^{\gamma}) \int_0^\infty [V(x+y) - V(x)]p(y)dy + A\mu V'(x) + \frac{1}{2}A^2\sigma^2 V''(x) \right\}.$$
(4.9)

Then, we have

$$C^* = \left(\frac{1}{\delta\gamma}\right)^{\frac{1}{\gamma-1}} \left(\frac{\beta}{1-\int_0^\infty e^{-\beta y} p(y) dy}\right)^{\frac{1}{\gamma-1}}, \qquad A^* = \frac{\mu}{\sigma^2\beta}.$$
(4.10)

Proof of Lemma 15. Assume that V'(x) < 0 and V''(x) > 0, then, the optimal C and A are given respectively by

$$C = \left(\frac{1}{\delta\gamma}\right)^{\frac{1}{\gamma-1}} \left(\frac{V'(x)}{\int_0^\infty [V(x+y) - V(x)]p(y)dy}\right)^{\frac{1}{\gamma-1}}, \qquad A = -\frac{\mu V'(x)}{\sigma^2 V''(x)}, \tag{4.11}$$

and the Hamilton-Jacobi-Bellman equation becomes

$$-\left[\rho + \left(\frac{1}{\delta\gamma}\right)^{\frac{1}{\gamma-1}} \left(\frac{V'(x)}{\int_{0}^{\infty} [V(x+y) - V(x)]p(y)dy}\right)^{\frac{1}{\gamma-1}}\right] V'(x)$$

$$+ \left[\lambda + \delta\left(\frac{1}{\delta\gamma}\right)^{\frac{\gamma}{\gamma-1}} \left(\frac{V'(x)}{\int_{0}^{\infty} [V(x+y) - V(x)]p(y)dy}\right)^{\frac{\gamma}{\gamma-1}}\right]$$

$$\cdot \int_{0}^{\infty} [V(x+y) - V(x)]p(y)dy - \frac{1}{2}\frac{\mu^{2}}{\sigma^{2}}\frac{(V'(x))^{2}}{V''(x)} = 0.$$
(4.12)

We can see that $V(x) = e^{-\beta x}$, where $\beta > 0$ is the unique solution to the equation:

$$\beta \left[\rho + \left(\frac{1}{\delta\gamma}\right)^{\frac{1}{\gamma-1}} \left(\frac{\beta}{1-\int_0^\infty e^{-\beta y} p(y) dy}\right)^{\frac{1}{\gamma-1}} \right]$$

$$- \left[\lambda + \delta \left(\frac{1}{\delta\gamma}\right)^{\frac{\gamma}{\gamma-1}} \left(\frac{\beta}{1-\int_0^\infty e^{-\beta y} p(y) dy}\right)^{\frac{\gamma}{\gamma-1}} \right] \left(1-\int_0^\infty e^{-\beta y} p(y) dy\right) - \frac{1}{2} \frac{\mu^2}{\sigma^2} = 0.$$
(4.13)

Recall the definition $g(\beta) = \frac{1}{\beta} \left[1 - \int_0^\infty e^{-\beta y} p(y) dy \right]$ and we want to show that the equation

$$H(\beta) := \rho - (\delta\gamma)^{\frac{1}{1-\gamma}} \left(\frac{1}{\gamma-1}\right) [g(\beta)]^{\frac{1}{1-\gamma}} - \lambda g(\beta) - \frac{1}{2} \frac{\mu^2}{\sigma^2} \frac{1}{\beta} = 0$$
(4.14)

has a unique positive solution. It is easy to see that $\lim_{\beta\to 0^+} g(\beta) = \mathbb{E}[Y_1]$ and $\lim_{\beta\to\infty} g(\beta) = 0$. Thus, $H(\beta) \sim -\frac{1}{2} \frac{\mu^2}{\sigma^2 \beta} < 0$ as $\beta \to 0^+$ and $H(\beta) \to \rho$ as $\beta \to \infty$. We have already proved that $g(\beta)$ is decreasing in β . Moreover, $\frac{1}{\beta}$ is also decreasing in β . Therefore $H(\beta)$ is increasing in β and hence there exists a unique positive value β so that $H(\beta) = 0$.

Finally, we can compute that the optimal C^* and A^* are given by (4.10). This completes the proof.

4.1.1 A Verification Theorem

Let us recall from (4.7) that the Hamilton-Jacobi-Bellman equation is given by

$$0 = \inf_{C>0,A\in\mathbb{R}} \left\{ -(\rho+C)V'(x) + (\lambda+\delta C^{\gamma}) \int_0^\infty [V(x+y) - V(x)]p(y)dy + A\mu V'(x) + \frac{1}{2}A^2\sigma^2 V''(x) \right\},$$
(4.15)

with boundary condition V(0) = 1.

Theorem 16 (Vertification). If $w \in C_b^2$ is a solution of (4.15) with w(0) = 1, such that for any $C \in \mathcal{C}$ and $A \in \mathcal{A}$

$$\lim_{K \to \infty} w(K) = 0, \tag{4.16}$$

then, $w \leq V$. In addition, if

$$C^*(x) := \left(\frac{1}{\delta\gamma}\right)^{\frac{1}{\gamma-1}} \left(\frac{w'(x)}{\int_0^\infty [w(x+y) - w(x)]p(y)dy}\right)^{\frac{1}{\gamma-1}} \text{ and } A^*(x) = -\frac{\mu w'(x)}{\sigma^2 w''(x)},$$

are such that

$$dX_t^* = -(\rho + C^*(X_t^*))dt + dJ_t^{C^*(X_{t-}^*)} + A^*(X_t^*)dS_t$$

has a solution and $C^*_{\cdot} := C^*(X^*_{\cdot}) \in \mathcal{C}$ and $A^*_{\cdot} := A^*(X^*_{\cdot}) \in \mathcal{A}$, then w = V.

Proof of Theorem 16. We follow the supermartingale argument presented in [41, Theorem 1.1]. Since w is bounded and continuously differentiable with bounded derivative, by Itô lemma for jump processes we have

for any $C \in \mathcal{C}$ and $A \in \mathcal{A}$. Therefore, $w(X_t^{C,A})$ is a submartingale. Let τ_K be the first time that the $X_t^{C,A}$ process hits K > 0. Since w is uniformly bounded, by optional stopping theorem,

$$w(x) \leq \mathbb{E}\left[w\left(X_{\tau_K \wedge \tau}^{C,A}\right)\right] = \mathbb{E}\left[w\left(X_{\tau_K}^{C,A}\right) \mathbf{1}_{\{\tau_K < \tau\}} + \mathbf{1}_{\{\tau_K \ge \tau\}}\right] = w(K)\mathbb{P}(\tau_K < \tau) + \mathbb{P}(\tau < \tau_K).$$

It follows from (4.16) and monotone convergence theorem that the right hand side above converges to $\mathbb{P}(\tau < \infty)$ as $K \to \infty$ and thus

$$w(x) \le \mathbb{P}(\tau < \infty).$$

By taking infimum over $C \in \mathcal{C}$ and $A \in \mathcal{A}$, we obtain $w \leq V$. All the above inequalities change to equality for $C_t = C^*(X_{t-}^*)$ and $A_t = A^*(X_{t-}^*)$. This completes the proof. \Box

Corollary 17. $w(x) = e^{-\beta x}$ with β defined in (4.8) satisfies (4.16) and thus w = V.

Proof of Corollary 17. We already showed, in Lemma 15, that w is a classical solution of the boundary value problem (4.15). Moreover, since C^* and A^* defined by (4.9) are admissible controls (constants). By Theorem 16 and because (4.16) trivially holds, we have $V(x) = w(x) = e^{-\beta x}$. The proof is complete.

Next, we provide some asymptotic analysis.

Remark 18. As in Remark 11, let us discuss the dependence of C^* , β and hence $V(x) = e^{-\beta x}$ on the parameters ρ , λ and δ . Since the results are similar to Remark 11, we omit the details and only summarize the results here. Note that β satisfies

$$\rho - (\delta\gamma)^{\frac{1}{1-\gamma}} \left(\frac{1}{\gamma} - 1\right) [g(\beta)]^{\frac{1}{1-\gamma}} - \lambda g(\beta) - \frac{1}{2} \frac{\mu^2}{\sigma^2} \frac{1}{\beta} = 0, \qquad (4.18)$$

where $g(\beta)$ is defined in (3.46).

(i) As $\rho \to 0^+$, we have $\beta \sim \frac{\lambda + \frac{1}{2}\frac{\mu^2}{\sigma^2}}{\rho}$, and $C^* \sim (\delta\gamma)^{\frac{1}{1-\gamma}} \left(\frac{\rho}{\lambda + \frac{1}{2}\frac{\mu^2}{\sigma^2}}\right)^{\frac{1}{1-\gamma}}$. (ii) As $\delta \to \infty$, we have $\beta \sim \frac{\gamma}{\rho^{1-\gamma}} \left(\frac{1}{\gamma} - 1\right)^{1-\gamma} \delta$, and $C^* \to \frac{\rho}{\frac{1}{\gamma} - 1}$. As $\delta \to 0$, we have

 $\beta \rightarrow \alpha$, where α is the unique positive value so that

$$\rho \alpha + \lambda \int_0^\infty [e^{-\alpha y} - 1] p(y) dy - \frac{1}{2} \frac{\mu^2}{\sigma^2} = 0.$$
(4.19)

Moreover, as $\delta \to 0$, we have $C^* \sim (\delta\gamma)^{\frac{1}{1-\gamma}} \left(\frac{1}{\lambda} \left(\rho - \frac{1}{2\alpha} \frac{\mu^2}{\sigma^2}\right)\right)^{\frac{1}{1-\gamma}}$. (iii) As $\lambda \to \infty$, we have $\beta \sim \frac{\lambda}{\rho}$, and $C^* \sim (\delta\gamma)^{\frac{1}{1-\gamma}} \left(\frac{\rho}{\lambda}\right)^{\frac{1}{1-\gamma}}$.

Remark 19. Here, we investigate the asymptotic behavior of the value function and the optimal investment rate as $\gamma \to 1^-$ and $\gamma \to 0^+$. Note that the optimal C^* and β satisfy:

$$\rho - \left(\frac{1}{\gamma} - 1\right)C^* - \frac{\lambda}{\delta\gamma}(C^*)^{1-\gamma} - \frac{1}{2}\frac{\mu^2}{\sigma^2}\frac{1}{\beta} = 0,$$
(4.20)

and

$$C^* = \left(\frac{1}{\delta\gamma}\right)^{\frac{1}{\gamma-1}} \left(\frac{\beta}{1-\int_0^\infty e^{-\beta y} p(y) dy}\right)^{\frac{1}{\gamma-1}}.$$
(4.21)

(i) As $\gamma \to 0^+$, $C^* \sim \eta \gamma$ for some $\eta > 0$ and $\beta \to \iota$ for some $\iota > 0$. It is easy to check that $\eta, \iota > 0$ satisfy: $\eta = \frac{1 - \int_0^\infty e^{-\iota y} p(y) dy}{\iota}$ and $\rho - \eta - \frac{\lambda}{\delta} \eta - \frac{1}{2} \frac{\mu^2}{\sigma^2} \frac{1}{\iota} = 0$. Thus

$$\rho - \left(1 + \frac{\lambda}{\delta}\right) \frac{1 - \int_0^\infty e^{-\iota y} p(y) dy}{\iota} - \frac{1}{2} \frac{\mu^2}{\sigma^2} \frac{1}{\iota} = 0.$$

$$(4.22)$$

(ii) Next, let us consider $\gamma \to 1^-$.

If $\delta \mathbb{E}[Y_1] > 1$, then there exists a unique value $\iota > 0$ such that $\delta = \frac{\iota}{1 - \int_0^\infty e^{-\iota y} p(y) dy}$. Assume further that $\rho - \frac{\lambda}{\delta} - \frac{1}{2} \frac{\mu^2}{\sigma^2 \iota} > 0$. Then, we have $C^* \sim \frac{\eta}{1 - \gamma}$ and $\beta \to \iota$ as $\gamma \to 1^-$, where $\eta = \rho - \frac{\lambda}{\delta} - \frac{1}{2} \frac{\mu^2}{\sigma^2 \iota}$.

If $\rho - \frac{\lambda}{\delta} - \frac{1}{2} \frac{\mu^2}{\sigma^2 \iota} < 0$, the optimal $C^* \to 0$ as $\gamma \to 1^-$ and $C^* \sim \left(\frac{\delta\gamma}{\lambda} \left(\rho - \frac{1}{2} \frac{\mu^2}{\sigma^2 \iota}\right)\right)^{\frac{1}{1-\gamma}}$ and $\beta \to \iota$ as $\gamma \to 1^-$. We can check that η, ι satisfy the equations: $\eta = \frac{\lambda}{\delta\left(\rho - \frac{1}{2} \frac{\mu^2}{\sigma^2 \iota}\right)}$ and

$$\frac{\iota}{\delta} = 1 - \int_0^\infty e^{-\iota y} p(y) dy. \text{ As } \gamma \to 1^-, \text{ we have } C^* \sim \frac{1}{e} \left(\frac{\delta}{\lambda} \left(\rho - \frac{1}{2} \frac{\mu^2}{\sigma^2 \iota} \right) \right)^{\frac{1}{1-\sigma^2}}$$

If $\rho - \frac{\lambda}{\delta} - \frac{1}{2} \frac{\mu^2}{\sigma^2 \iota} = 0$, then, as $\gamma \to 1^-$, we have that C^* converges to the unique positive solution to the equation: $\delta x + \lambda(1 + \log x) = 0$.

4.2 The $\gamma = 1$ Case

Consider the case where $\gamma = 1$, i.e. for x > 0. Then we have a singular control problem on $C \in \mathcal{C}$ (see e.g. Fleming–Soner [17]) and the value function V(x) satisfies the Hamilton-Jacobi-Bellman equation:

$$0 = \min\left\{-\rho V'(x) + \lambda \int_0^\infty [V(x+y) - V(x)]p(y)dy + \inf_{A \in \mathbb{R}} \left\{A\mu V'(x) + \frac{1}{2}A^2\sigma^2 V''(x)\right\}, \\ \delta \int_0^\infty [V(x+y) - V(x)]p(y)dy - V'(x)\right\},$$
(4.23)

with boundary condition V(0) = 1. Optimizing over A, it reduces to the following equation:

$$0 = \min\left\{-\rho V'(x) + \lambda \int_0^\infty [V(x+y) - V(x)]p(y)dy - \frac{\mu^2 (V')^2}{2\sigma^2 V''}, \\ \delta \int_0^\infty [V(x+y) - V(x)]p(y)dy - V'(x)\right\},$$
(4.24)

with boundary condition V(0) = 1.

For $w \in C_b^2$, we define

$$\mathcal{P} := \left\{ x \in \mathbb{R}_+ : \delta \int_0^\infty [w(x+y) - w(x)] p(y) dy - w'(x) > 0 \right\}.$$

According to Fleming–Soner [17, Chapter 8], w is a classical solution of (4.24) if (i) On \mathcal{P} , w satisfies

$$0 = -\rho w'(x) + \lambda \int_0^\infty [w(x+y) - w(x)]p(y)dy - \frac{\mu^2 (w')^2}{2\sigma^2 w''}.$$

(ii) On \mathbb{R}_+ , w satisfies

$$0 \le -\rho w'(x) + \lambda \int_0^\infty [w(x+y) - w(x)] p(y) dy - \frac{\mu^2 (w')^2}{2\sigma^2 w''},$$

$$0 \le \delta \int_0^\infty [w(x+y) - w(x)] p(y) dy - w'(x).$$
(4.25)

(iii) w(0) = 1.

Lemma 20. $w(x) = e^{-(\beta_1 \vee \beta_2)x}$ is a classical solution of (4.24) where β_1 is the unique positive solutions of $F(\beta) = 0$ and β_2 is the unique positive solution of $G(\beta) = 0$ if it exists or zero otherwise. Here F and G are given by

$$F(\beta) := \rho\beta + \lambda \int_0^\infty [e^{-\beta y} - 1]p(y)dy - \frac{1}{2}\frac{\mu^2}{\sigma^2},$$
$$G(\beta) := \beta + \delta \int_0^\infty [e^{-\beta y} - 1]p(y)dy.$$

Proof of Lemma 20. If $G'(0) = 1 - \delta \mathbb{E}[Y_1] \ge 0$, then $\beta_2 = 0$ and $G(\beta_1) > 0$. This implies that $\mathcal{P} = \mathbb{R}_+$. By straightforward calculations,

$$-\rho w'(x) + \lambda \int_0^\infty [w(x+y) - w(x)] p(y) dy - \frac{\mu^2 (w')^2}{2\sigma^2 w''} = wF(\beta_1) = 0,$$

$$\delta \int_0^\infty [w(x+y) - w(x)] p(y) dy - w'(x) = wG(\beta_1) > 0.$$

If $G'(0) = 1 - \delta \mathbb{E}[Y_1] < 0$ and $\beta_1 > \beta_2$, then $G(\beta_1) > 0$ and we have $\mathcal{P} = \mathbb{R}_+$. Similar to the previous paragraph we obtain that w is a classical solution. If $G'(0) = 1 - \delta \mathbb{E}[Y_1] < 0$ and $\beta_1 \leq \beta_2$, then $F(\beta_2) \geq 0$ and we have $\mathcal{P} = \emptyset$. Thus,

$$-\rho w'(x) + \lambda \int_0^\infty [w(x+y) - w(x)] p(y) dy - \frac{\mu^2 (w')^2}{2\sigma^2 w''} = wF(\beta_2) \ge 0,$$

$$\delta \int_0^\infty [w(x+y) - w(x)] p(y) dy - w'(x) = wG(\beta_2) = 0.$$

The proof is complete.

4.2.1 A Verification Theorem

Theorem 21 (Verification). Let $w \in C_b^2$ be a decreasing classical solution of problem (4.24) such that condition (4.16) holds. Then, $w(x) \leq V(x)$, where V(x) is the value function of the ruin probability minimization problem with investment. In addition, if $\mathcal{P} = \mathbb{R}_+$, then w(x) = V(x).

Proof of Theorem 21. Let $A = \{A_s\}_{s\geq 0}$ be an admissible strategy and $C := \{C_t\}_{t\geq 0}$ be a non-decreasing singular function, i.e. $C_t := \int_0^t dc_s$ where c_s is a non-negative measure. Then,

$$X_t^{C,A} = x - \rho t - C_t + J_t^C + \int_0^t A_s dS_s \,,$$

where $J_t^C = \sum_{i=1}^{N_t^C} Y_i$ where N_t^C is a simple point process with compensator $\lambda t + \delta C_t$. Then, by Itô's formula for C_b^2 functions, we have

$$\mathbb{E}\left[w\left(X_{t}^{C,A}\right)\left|\mathcal{F}_{s}\right] = w\left(X_{s}^{C,A}\right) + \mathbb{E}\left[\int_{s}^{t}\left(-\rho w' + \lambda \int_{0}^{\infty}[w(x+y) - w(x)]p(y)dy\right) + A_{u}\mu w' + \frac{1}{2}A_{u}^{2}\sigma^{2}w''\right)\left(X_{u}^{C,A}\right)du + \int_{s}^{t}\left(-w' + \delta \int_{0}^{\infty}[w(x+y) - w(x)]p(y)dy\right)\left(X_{u}^{C,A}\right)dC_{u}^{0} + \sum_{s \leq u \leq t}\left(w(X_{u}^{C,A} - \Delta C_{u}) - w\left(X_{u}^{C,A}\right)\right)\right].$$

Here $C_u = C_u^0 + \Delta C_u$ where C_u^0 is the continuous part of C and ΔC_u is the pure jump part of C_u . Notice that by the definition of classical solution, (4.25) holds and therefore, the first two terms inside the expectation above are non-negative. In addition since w is non-increasing, we have $w(X_u^{C,A} - \Delta C_u) - w(X_u^{C,A}) \ge 0$. Thus, $\mathbb{E}[w(X_t^{C,A})|\mathcal{F}_s] \ge w(X_s^{C,A})$ and $w(X_t^{C,A})$ is a submartingale. Similar to the arguments in the proof of Theorem 16, (4.16) implies that $w(x) \le \mathbb{P}(\tau < \infty)$. By taking the infimum over (C, A), we obtain $w \le V$.

Now assume that $\mathcal{P} = \mathbb{R}_+$ and set $C \equiv 0$. It follows from the definition of A^* and Itô's formula that

$$\mathbb{E}\left[w\left(X_{t\wedge\tau}^{*}\right)\right] = w(x) + \mathbb{E}\left[\int_{0}^{t\wedge\tau} \left(-\rho w' + \lambda \int_{0}^{\infty} [w(x+y) - w(x)]p(y)dy + A^{*}\mu w' + \frac{1}{2}(A^{*})^{2}\sigma^{2}w''\right)(X_{s}^{*})ds\right] = w(x),$$

In the above, X^* satisfies $X_t^* = x - \rho t + J_t^{\lambda} + \int_0^t A^*(X_s^*) dW_s$. If we let $t \to \infty$, we obtain $w(x) = \mathbb{P}(\tau^* < \infty) \ge V(x)$ where τ^* is the run time for process X^* . The proof is complete

Corollary 22. The classical solution $w(x) = e^{-(\beta_1 \vee \beta_2)x}$ of boundary value problem (4.15) satisfies the assumption of the verification and thus w = V.

Proof of Corollary 22. First, the condition (4.16) trivially holds. Therefore, if $\beta_1 > \beta_2$, then $\mathcal{P} = \mathbb{R}_+$ and w = V is followed by Theorem 21. It remains to show the result for the case that when $\beta_1 \leq \beta_2$, i.e. $\mathcal{P} = \emptyset$. For c > 0 let $w_c(x) = \mathbb{P}(\tau_c < \infty)$ with $X_t = x - (\rho + c)t + J_t^c + \int_0^t A^* dW_s$ with $A^* = \frac{\mu}{\sigma^2 \beta_2}$. Then, immediately we obtain $w_c \geq V$. We want to show that $w_c(x) \to w(x) = e^{-\beta_2 x}$ as $c \to \infty$. Notice that w_c satisfies the equation

$$0 = -(\rho + c)w'_c(x) + (\lambda + \delta c) \int_0^\infty [w_c(x+y) - w_c(x)]p(y)dy - \frac{\mu^2 (w'_c)^2}{2\sigma^2 w''_c},$$

with the boundary condition $w_c(0) = 1$. The unique bounded solution of the above equation is given by $w_c(x) = e^{-\beta(c)x}$ where $\beta(c)$ satisfies

$$-(\rho+c)\beta(c) + (\lambda+\delta c)\int_0^\infty [e^{-\beta(c)y} - 1]p(y)dy - \frac{\mu^2}{2\sigma^2} = 0.$$
 (4.26)

Notice that for any c > 0, $\beta(c)$ is uniquely determined and is continuous on c. In addition, straightforward calculations shows that $\beta(c)$ is increasing, i.e.

$$\beta'(c) = \frac{1}{c} \frac{\rho + \lambda \int_0^\infty [1 - e^{-\beta(c)y}] p(y) dy + \frac{\mu^2}{2\sigma^2}}{\rho + c + (\lambda + \delta c) \int_0^\infty e^{-\beta(c)y} y p(y) dy} > 0.$$

Thus, $\bar{\beta} := \lim_{c \to \infty} \beta(c)$ exists and $\bar{\beta} > 0$ and after dividing (4.26) by c and taking limit when $c \to \infty$, we obtain

$$G(\bar{\beta}) = -\bar{\beta} + \lambda \int_0^\infty \left[e^{-\bar{\beta}y} - 1 \right] p(y) dy = 0.$$

Since G has a unique positive solution, we must have $\bar{\beta} = \beta_2$ and therefore, we obtain $V(x) \leq \lim_{c \to \infty} w_c(x) = e^{-\beta_2 x}$. This completes the proof.

5 Numerical Studies

In this section, we carry out numerical studies to illustrate and understand better how the minimized ruin probability and the optimal investment rate depend on the parameters in the dual risk model.

5.1 State-Independent Ruin Probability with Optimal Investment

In this section, we assume that the dual risk model is state-independent, and in particular, we assume that $\rho(\cdot) \equiv \rho$, $\lambda(\cdot) \equiv \lambda$, and $F(\cdot, c) \equiv \lambda + \delta c^{\gamma}$. We also assume that Y_i are i.i.d. exponentially distributed so that $p(y) = \nu e^{-\nu y}$ for some $\nu > 0$. We also assume that $\lambda \mathbb{E}[Y_1] = \frac{\lambda}{\nu} > \rho$ so that the ruin probability is less than 1 without any investment in research and development. Indeed, the ruin probability is given by $e^{-\alpha x}$, where, according to (2.2), α satisfies the equation:

$$\rho\alpha + \lambda \int_0^\infty [e^{-\alpha y} - 1]\nu e^{-\nu y} dy = \rho\alpha - \lambda \frac{\alpha}{\nu + \alpha} = 0,$$
(5.1)

which implies that $\alpha = \frac{\lambda}{\rho} - \nu$.

In Figure 1, we compare the ruin probability without any investment, the minimized ruin probability with investment in research and development, and the minimized ruin probability when investment in both research and development and a market index are allowed. For simplicity, we assume that $\gamma = \frac{1}{2}$ so that as in Example 10, the minimized ruin probability is $V(x) = e^{-\beta x}$, where $\beta = \frac{\lambda + \sqrt{\lambda^2 + \rho \delta^2}}{2\rho} - \nu$, and by investing in research and development, it reduces the ruin probability. Now, if additional investment in a risky asset, e.g. a market index is allowed, then the ruin probability can be further reduced and the minimized ruin probability becomes $V(x) = e^{-\beta x}$, where by letting $p(y) = \nu e^{-\nu y}$ and $\gamma = \frac{1}{2}$ in (4.8), we deduce that $\beta > 0$ is the unique solution to the equation:

$$\beta \rho - \frac{\beta \delta^2}{4} \frac{1}{(\nu + \beta)^2} - \frac{\lambda \beta}{\nu + \beta} - \frac{1}{2} \frac{\mu^2}{\sigma^2} = 0.$$
 (5.2)

In Figure 2, we investigate the dependence of the optimal C^* on the parameters γ and δ given $\rho = 2$, $\nu = 2$, and $\lambda = 0.1$. Let us recall that when investment in research and development is allowed, the optimal investment rate C^* is the unique positive solution to the following equation:

$$\lambda + (1 - \gamma)\delta(C^*)^{\gamma} = \rho\delta\gamma(C^*)^{\gamma-1}.$$
(5.3)

When additional investment in a market index is allowed, the optimal investment rate C^* for the investment in research and development remains the same. Notice that from (5.3), the optimal C^* is independent of the distribution of Y_i . And therefore the definition of C^* is independent of the condition (3.39) under which the minimized ruin probability is less than 1. Intuitively, that is because, C^* optimizes over the drift term by the random time change technique, but when the condition (3.39) is violated, even the optimal C^* still gives the ruin probability equal to 1. In Figure 2, we give the heat map plot of the optimal C^* as function of γ and δ . Note that for $p(y) = \nu e^{-\nu y}$ the condition (3.39) is equivalent to

$$\rho - \frac{\lambda}{\nu} - (\delta\gamma)^{\frac{1}{1-\gamma}} \left(\frac{1}{\gamma} - 1\right) \frac{1}{\nu^{\frac{1}{1-\gamma}}} < 0.$$
(5.4)

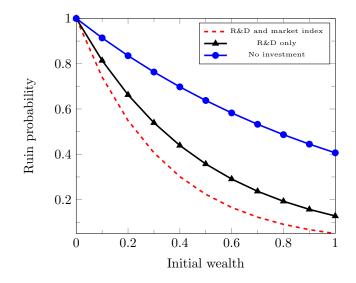


Figure 1: Illustration of the ruin probability without any investment (blue curve with circle markers), the minimized ruin probability with investment in research and development (black curve with triangle markers), and the minimized ruin probability when investment in both research and development and a market index are allowed (red dashed curve). The *x*-axis denotes the initial wealth of the underlying company and the *y*-axis denotes the (minimized) ruin probability. Here, we take $\gamma = \frac{1}{2}$, $\rho = 0.1$, $\nu = 0.1$, $\lambda = 0.1$, $\delta = 1$, $\mu = 0.1$ and $\sigma = 0.2$.

When this condition is violated, then it corresponds to the darker region in the bottom half of the plot in Figure 2. The boundary is achieved when the left hand side of (5.4) is zero. In this region, the ruin probability is always 1 regardless of the investment in research and development. When the condition (5.4) is satisfied, it corresponds to the upper half of the plot in Figure 2. In this region, it is easy to observe that as δ increases, C^* increases. For the plot in Figure 2, the optimal C^* is less sensitive to the change of the parameter γ .

In Figure 3, we investigate the dependence of the optimal C^* on the parameters ρ and λ given $\delta = 1$, $\nu = 0.1$ and $\gamma = \frac{1}{2}$. For $\gamma = \frac{1}{2}$, we showed in Example 10 that the optimal C^* is given by

$$C^* = \frac{\delta^2 \rho^2}{(\lambda + \sqrt{\lambda^2 + \rho \delta^2})^2}.$$
(5.5)

When $p(y) = \nu e^{-\nu y}$ and $\gamma = \frac{1}{2}$, the condition (3.39) reduces to $\rho - \frac{\lambda}{\nu} - \frac{\delta^2}{4\nu^2} < 0$. When this condition is violated, the ruin probability is always 1 regardless of the investment and it corresponds to the dark region in the right bottom corner of the plot in Figure 3. When this condition is satisfied, the heat map plot of the optimal C^* as a function of ρ and λ is

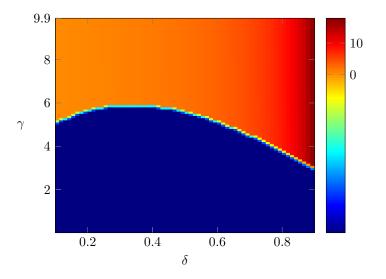


Figure 2: This shows C^* as a function of γ and δ . In the darker region in the bottom half of the plot, this is where ruin probability is always 1 regardless of the investment. In the upper half of the plot, the minimized ruin probability is less than 1 and it shows the heat map. Here, we take $\rho = 2$, $\nu = 2$, and $\lambda = 0.1$.

illustrated in Figure 3. We can see that as ρ increases, the optimal C^* increases, and as λ increases, the optimal C^* decreases.

5.2 State-Dependent Ruin Probability with Optimal Investment

In this section, we assume that the dual risk model is state-dependent, and in particular, we assume that $F(x,c) = \lambda(x) + \delta(x)c^{\gamma}$. We also assume that Y_i are i.i.d. exponentially distributed so that $p(y) = \nu e^{-\nu y}$ for some $\nu > 0$.

First, let us consider a special example in the case of $0 < \gamma < 1$. Let us consider the model in Example 5. For simplicity, let us assume that $\gamma = \frac{1}{2}$. Recall that in Example 5, $\rho(x) = \rho_0$, $\lambda(x) = \lambda_0(c_1x + c_2)$, and $\delta(x) = \delta_0(c_1x + c_2)$. The optimal investment rate $C^*(x) \equiv C_0$ is a constant and is given by:

$$C_0 = \frac{\delta_0^2 \rho_0^2}{(\lambda_0 + \sqrt{\lambda_0^2 + \rho_0 \delta_0^2})^2}.$$
(5.6)

The minimized ruin probability is given by

$$\frac{2a\sqrt{d}e^{cx-dx^2} + \sqrt{\pi}e^{\frac{c^2}{4d}}(ac+2bd)\operatorname{erfc}(\frac{2dx-c}{2\sqrt{d}})}{2a\sqrt{d} + \sqrt{\pi}e^{\frac{c^2}{4d}}(ac+2bd)\operatorname{erfc}(\frac{-c}{2\sqrt{d}})},$$
(5.7)

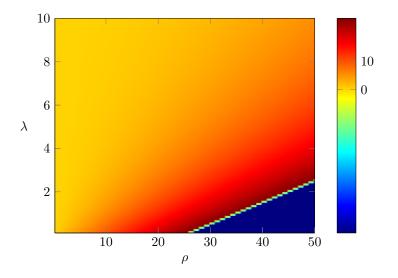


Figure 3: This shows C^* as a function of ρ and λ . In the darker region in the right bottom corner of the plot, this is where ruin probability is always 1 regardless of the investment. In the rest of the plot, the minimized ruin probability is less than 1. Here, we take $\nu = 0.1$, $\gamma = 0.5$ and $\delta = 1$.

where x is the initial wealth, $a := c_1$, $b := c_2$, $c := \nu - \frac{\lambda_0 + \delta_0 C_0^{1/2}}{\rho_0 + C_0} c_2$, and $d := \frac{\lambda_0 + \delta_0 C_0^{1/2}}{\rho_0 + C_0} \frac{c_1}{2}$. By setting $C_0 = 0$ in (5.7), we get the ruin probability without any investment in research and development.

In Figure 4, the blue curve with circle markers stands for the ruin probability without investment and the red dashed curve stands for the minimized ruin probability with investment. These two curves differ from exponential decays, which is due to the flexibility of the state-dependent model. As observed in [50], for state-dependent dual risk model, the ruin probability can have subexponential, exponential and superexpondent decays in terms of the initial wealth. Also for the state-dependent dual risk model, the ruin probability may not be convex in the initial wealth (as we can see from the blue curve with circle markers in Figure 4).

Next, let us consider an example for $\gamma = 1$ for the state-dependent dual risk model. Let us recall that in Example 7, $\rho(x) = \rho_0(c_1x + c_2)$, $\lambda(x) = \left(\nu + \frac{\lambda_0}{1+x}\right)\rho(x)$, and $\delta(x) = \delta_0$, and under the assumption that $\nu < \delta_0 < \nu + \lambda_0$, the optimal C^* is given by $C^* = 0$ if $x \le x^*$ and $C^* = \infty$ if $x > x^*$, where $x^* := \frac{\lambda_0 - \delta_0 + \nu}{\delta_0 - \nu}$. From Example 7, with optimal investment, the minimized ruin probability is given by V(x) in (3.29) if $x > x^*$ and the minimized ruin probability is given by V(x) in (3.30) if $x \le x^*$, where x is the initial wealth. Without any investment, as in Theorem 2, under the assumption that $\lambda_0 > 1$, we can compute that the

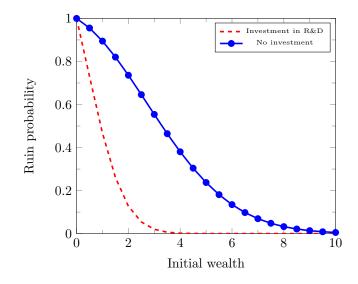


Figure 4: Illustration of the ruin probability without any investment (blue curve with circle markers), the minimized ruin probability with investment in research and development (red dashed curve). The x-axis denotes the initial wealth of the underlying company and the y-axis denotes the (minimized) ruin probability. Here, we take $\gamma = 0.5$, $\rho_0 = 1$, $\nu = 0.1$, $\lambda_0 = 0.1$, $\delta = 1$, $c_1 = 1$, and $c_2 = 1$.

ruin probability is given by

$$V(x) = \frac{\int_x^\infty \left(\nu + \frac{\lambda_0}{1+y}\right) \frac{1}{(1+y)^{\lambda_0}} dy}{\int_0^\infty \left(\nu + \frac{\lambda_0}{1+y}\right) \frac{1}{(1+y)^{\lambda_0}} dy} = \frac{\nu(1+x)^{-\lambda_0+1} + (\lambda_0 - 1)(1+x)^{-\lambda_0}}{\lambda_0 + \nu - 1},$$
(5.8)

which is strictly between 0 and 1. In Figure 5, we plot the curve of the ruin probability as a function of the initial wealth without investment (blue curve with circle markers) and the minimized ruin probability as a function of the initial wealth with the optimal investment in research and development (red dashed curve) as in the example of the statedependent dual risk model we described above. In Figure 5, the critical threshold for for the optimal investment strategy is $x^* = 3$ in the plot. When the wealth process is below this threshold x^* , the optimal strategy for investment in R&D is not to invest, and when the wealth process is above this threshold x^* , the optimal strategy for investment in R&D is to invest as aggressively as possible. When $x < x^*$, from (3.30), we can see that V(x)decays polynomially in x, and when $x > x^*$, from (3.29), we can see that V(x) decays exponentially in x.

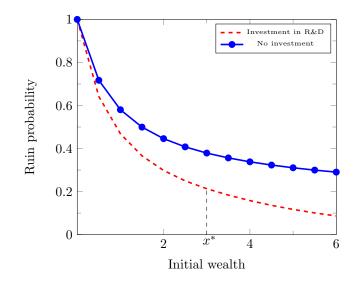


Figure 5: Illustration of the ruin probability without any investment (blue curve with circle markers), the minimized ruin probability with investment in research and development (red dashed curve). The x-axis denotes the initial wealth of the underlying company and the y-axis denotes the (minimized) ruin probability. x^* on the x-axis is the critical threshold above which the optimal strategy is to invest as much as possible in R&D, and below which the optimal strategy is not to invest at all in R&D. Here, we take $\rho_0 = 1$ (irrelevant), $\nu = 0.1$, $\lambda_0 = 1.2$, $\delta_0 = 0.4$, and $c_1 = c_2 = 1$ (irrelevant) and $\gamma = 1$.

Acknowledgements

Arash Fahim gratefully acknowledges support from the National Science Foundation via the award NSF-DMS-1447067. Lingjiong Zhu is grateful to the support from the National Science Foundation via the awards NSF-DMS-1613164, NSF-DMS-2053454, NSF-DMS-2208303.

References

- [1] Lourdes B. Afonso, Rui M. R. Cardoso, and Alfredo D. Egídio dos Reis. Dividend problems in the dual risk model. Insurance Math. Econom., 53(3):906–918, 2013.
- [2] Benjamin Avanzi, Eric C. K. Cheung, Bernard Wong, and Jae-Kyung Woo. On a periodic dividend barrier strategy in the dual model with continuous monitoring of solvency. Insurance Math. Econom., 52(1):98–113, 2013.

- [3] Benjamin Avanzi, Hans U. Gerber, and Elias S. W. Shiu. Optimal dividends in the dual model. Insurance Math. Econom., 41(1):111–123, 2007.
- [4] Benjamin Avanzi, Hayden Lau, and Bernard Wong. Optimal periodic dividend strategies for spectrally positive Lévy risk processes with fixed transaction costs. <u>Insurance</u>: Mathematics and Economics, 93:315–332, 2020.
- [5] Pablo Azcue and Nora Muler. Optimal investment strategy to minimize the ruin probability of an insurance company under borrowing constraints. <u>Insurance Math.</u> Econom., 44(1):26–34, 2009.
- [6] Erhan Bayraktar and Masahiko Egami. Optimizing venture capital investments in a jump diffusion model. Math. Methods Oper. Res., 67(1):21–42, 2008.
- [7] Erhan Bayraktar and Virginia R. Young. Minimizing the probability of lifetime ruin under borrowing constraints. Insurance Math. Econom., 41(1):196–221, 2007.
- [8] Pierre Brémaud and Laurent Massoulié. Stability of nonlinear Hawkes processes. <u>Ann.</u> Probab., 24(3):1563–1588, 1996.
- [9] Sid Browne. Optimal investment policies for a firm with a random risk process: exponential utility and minimizing the probability of ruin. <u>Math. Oper. Res.</u>, 20(4):937–958, 1995.
- [10] Peter Carr, Xing Jin, and Dilip B. Madan. Optimal investment in derivative securities. Finance and Stochastics, 5:33–59, 2001.
- Casey The [11] Michael Robert Hackett. 10biggest R&D and spenders worldwide. Retrieved from Fortune. Link: http://fortune. com/2014/11/17/top-10-research-development, 2014.
- [12] Eric C. K. Cheung. A unifying approach to the analysis of business with random gains. Scand. Actuar. J., (3):153–182, 2012.
- [13] Eric C. K. Cheung and Steve Drekic. Dividend moments in the dual risk model: exact and approximate approaches. Astin Bull., 38(2):399–422, 2008.
- [14] M. H. A. Davis. Portfolio selection with transaction costs. <u>Mathematics of Operations</u> Research, 15(4):676–713, 1990.
- [15] Arash Fahim and Lingjiong Zhu. Asymptotic analysis for optimal dividends in a dual risk model. Stoch. Models, 38(4):605–637, 2022.
- [16] W. H. Fleming and S. J. Sheu. Risk-sensitive control and an optimal investment model. Mathematical Finance, 10(2):197–213, 2000.

- [17] Wendell H. Fleming and H. Mete Soner. <u>Controlled Markov processes and viscosity</u> <u>solutions</u>, volume 25 of <u>Applications of Mathematics (New York</u>). Springer-Verlag, New York, 1993.
- [18] Wendell H. Fleming and Thalia Zariphopoulou. An optimal investment/consumption model with borrowing. Mathematics of Operations Research, 16(4):671–891, 1991.
- [19] J. Gaier and P. Grandits. Ruin probabilities and investment under interest force in the presence of regularly varying tails. Scand. Actuar. J., (4):256–278, 2004.
- [20] J. Gaier, P. Grandits, and W. Schachermayer. Asymptotic ruin probabilities and optimal investment. Ann. Appl. Probab., 13(3):1054–1076, 2003.
- [21] Johanna Gaier and Peter Grandits. Ruin probabilities in the presence of regularly varying tails and optimal investment. Insurance Math. Econom., 30(2):211–217, 2002.
- [22] Fuqing Gao and Lingjiong Zhu. Precise deviations for Hawkes processes. <u>Bernoulli</u>, 27(1):221–248, 2021.
- [23] Xuefeng Gao and Lingjiong Zhu. Large deviations and applications for Markovian Hawkes processes with a large initial intensity. Bernoulli, 24(4A):2875–2905, 2018.
- [24] Xuefeng Gao and Lingjiong Zhu. Limit theorems for Markovian Hawkes processes with a large initial intensity. Stochastic Process. Appl., 128(11):3807–3839, 2018.
- [25] Sanford J. Grossman and Zhongquan Zhou. Optimal investment strategies for controlling drawdowns. Mathematical Finance, 3(3):241–276, 1993.
- [26] Alan G. Hawkes. Spectra of some self-exciting and mutually exciting point processes. Biometrika, 58:83–90, 1971.
- [27] Christian Hipp and Michael Plum. Optimal investment for insurers. Insurance Math. Econom., 27(2):215–228, 2000.
- [28] Christian Hipp and Hanspeter Schmidli. Asymptotics of ruin probabilities for controlled risk processes in the small claims case. Scand. Actuar. J., (5):321–335, 2004.
- [29] Chi Sang Liu and Hailiang Yang. Optimal investment for an insurer to minimize its probability of ruin. N. Am. Actuar. J., 8(2):11–31, 2004.
- [30] Shanshan Liu, Zhaoyang Liu, and Guoxin Liu. Optimal dividend strategy for the dual model with surplus-dependent expense. <u>Communications in Statistics-Theory</u> and Methods, 52(3):543–566, 2023.
- [31] Anne Marie Knott. The trillion-dollar R&D fix. <u>Harvard Business Review</u>, page 76, 2012.

- [32] R. C. Merton. Lifetime portfolio selection under uncertainty: The continuous-time case. Review of Economics and Statistics, 51(3):247–257, 1969.
- [33] R. C. Merton. Optimal consumption and portfolio rules in a continuous-time model. Journal of Economic Theory, 3(4):373–413, 1971.
- [34] P. A. Meyer. Démonstration simplifiée d'un théorème de Knight. In <u>Séminaire de</u> Probabilités, V (Univ. Strasbourg, année universitaire 1969–1970), Lecture Notes in Math., Vol. 191, pages 191–195. Springer, Berlin, 1971.
- [35] A. J. Morton and S. R. Pliska. Optimal portfolio management with fixed transaction costs. Mathematical Finance, 5(4):337–356, 1990.
- [36] Andrew C. Y. Ng. On a dual model with a dividend threshold. <u>Insurance Math.</u> Econom., 44(2):315–324, 2009.
- [37] Andrew C. Y. Ng. On the upcrossing and downcrossing probabilities of a dual risk model with phase-type gains. Astin Bull., 40(1):281–306, 2010.
- [38] Jostein Paulsen. Ruin models with investment income. <u>Probab. Surv.</u>, 5:416–434, 2008.
- [39] S. David Promislow and Virginia R. Young. Minimizing the probability of ruin when claims follow Brownian motion with drift. N. Am. Actuar. J., 9(3):109–128, 2005.
- [40] Eugenio V. Rodríguez-Martínez, Rui M. R. Cardoso, and Alfredo D. Egídio dos Reis. Some advances on the Erlang(n) dual risk model. Astin Bull., 45(1):127–150, 2015.
- [41] L. C. G. Rogers. <u>Optimal investment</u>. SpringerBriefs in Quantitative Finance. Springer, Heidelberg, 2013.
- [42] Hanspeter Schmidli. On minimizing the ruin probability by investment and reinsurance. Ann. Appl. Probab., 12(3):890–907, 2002.
- [43] Hanspeter Schmidli. On optimal investment and subexponential claims. <u>Insurance</u> Math. Econom., 36(1):25–35, 2005.
- [44] S. E. Shreve and H. M. Soner. Optimal investment and consumption with transaction costs. Annals of Applied Probability, 4(3):609–692, 1994.
- [45] Zengwu Wang, Jianming Xia, and Lihong Zhang. Optimal investment for an insurer: the martingale approach. Insurance Math. Econom., 40(2):322–334, 2007.
- [46] Chen Yang and Kristina P. Sendova. The ruin time under the Sparre-Andersen dual model. Insurance Math. Econom., 54:28–40, 2014.

- [47] Chen Yang, Kristina P. Sendova, and Zhong Li. Parisian ruin with a threshold dividend strategy under the dual Lévy risk model. <u>Insurance: Mathematics and Economics</u>, 90:135–150, 2020.
- [48] Hailiang Yang and Lihong Zhang. Optimal investment for insurer with jump-diffusion risk process. Insurance Math. Econom., 37(3):615–634, 2005.
- [49] Lingjiong Zhu. Large deviations for Markovian nonlinear Hawkes processes. <u>Ann.</u> Appl. Probab., 25(2):548–581, 2015.
- [50] Lingjiong Zhu. A state-dependent dual risk model. <u>arXiv preprint arXiv:1510.03920</u>, 2015.
- [51] Lingjiong Zhu. A delayed dual risk model. Stoch. Models, 33(1):149–170, 2017.