Comments on "MSE minus CAPE is the True Conserved Variable for an Adiabatically Lifted Parcel".

by Pascal Marquet.

CNRM/GMAP-GAME, Météo-France / CNRS UMR3589. Toulouse. France.

E-mail: pascal.marquet@meteo.fr

Submitted to the Journal of Atmospheric Science (30 September 2015, revised 4 December 2015).

1 Introduction

In a recent paper, Romps (2015, hereafter R15) argues that the quantity "MSE – CAPE" must be used as a true conserved variable for an adiabatically lifted parcel, where MSE is the moist-air static energy and "CAPE" is expected to be the so-called convective available energy.

It is shown in this comment that the quantity denoted by CAPE in R15 is the opposite of the convective available energy. It is explained that the vertical adiabatic ascent considered in R15 is not realistic, since it generates condensed water of the order of 10 to 20 g kg⁻¹ at height above 6 km. Moreover, the thermodynamic equations are written in R15 by making several assumptions, not all of which are explicitly mentioned.

This comment aims to clarify the hypotheses made in R15. It will show that these assumptions call into question the validity of the moist-air internal energy, enthalpy and entropy functions in R15. It also demonstrates that it is possible to obtain more precise and general formulations for moist-air energy, enthalpy and entropy functions, in particular by using the third law of thermodynamics. The large differences between the thermodynamics formulas derived in R15 and those depending on the third law are illustrated by studying a realistic pseudo-adiabatic vertical profile.

The same notations as in R15 will be used as far as possible in this comment.

2 The convective available energy

The convective available potential energy CAPE (z) is defined in R15 by the vertical integral of the parcel's buoyancy b=g $(\rho_e/\rho-1)$ between the height z to some fixed reference height $z_{\rm top}$. This integral decreases with height if $b\approx g (T-T_e)/T_e$ is positive, leading to a wrong definition of the CAPE.

The CAPE must be computed by integrating the parcel's buoyancy from the height of the level of free convection (LFC, at the surface in R15) to the height of neutral buoyancy (LBN, at the top of the vertical profile in R15). The CAPE for a parcel ascending from the LFC is thus defined at a certain height $z > z_{\rm LFC}$ by

CAPE $(z) = \int_{z_{LEC}}^{z} b(z') dz',$ (1)

leading to $\partial CAPE/\partial z = b(z)$. This definition increases with height if b is positive.

The definition (1) is retained in Eq. (10) in Riehl and Malkus (1958), where it is explained that $\int b \, dz$ "measures the vertical kinetic energy acquirable during ascent from parcel method calculations" and where it is shown that $\text{MSE} + \int b \, dz$ is a constant for adiabatic motions.

The quantity conserved in both Eq. (10) in Riehl and Malkus (1958) and Eqs. (3) and (7) in R15 is thus the sum "MSE(z)+CAPE(z)". As a consequence, the title of R15 should begin with "MSE plus CAPE is the True Conserved Variable...", with the CAPE defined by (1) which increases with height.

3 The Bernoulli equation - Nonhydrostatic effects

There is a close link between the kinetic energy of the vertical wind KE = $w^2(z)/2$ and the CAPE defined by (1). This link is explicitly described in Eq. (8) in Madden and Robitaille (1970), where it is explained that KE $\approx w_0^2/2 + \text{CAPE}(z)$. This corresponds to the Bernoulli vision considered in Eq. (5) in Riehl and Malkus (1957), Eq. (7) in Madden and Robitaille (1970) and Eq. (7) and after Eq. (12) in Betts (1974).

The Bernoulli equation states that the conserved quantity is of the form $h+g\,z+w^2/2$, with MSE and the CAPE replaced by $h+g\,z$ and $w^2/2$, respectively. It might thus be possible to use a Bernoulli function to

derive an alternative vision of the approach described in R15. However, it is explained (end of section 2 in R15) that CAPE may not be converted into KE, but, instead, dissipated into environmental turbulence and wave energy. For these reasons, MSE+KE would not be conserved in adiabatic motions.

It is assumed in several places in R15 that $p = p_e$, on the one hand, and that there may be significant pressure perturbation $p' = p - p_e$ and non-hydrostatic effects, in the other hand. These assumptions seem inconsistent and it is difficult to appreciate the impact of this contradiction on the results derived in R15, including the conservation of "MSE + CAPE" or the non-conversion of CAPE into KE.

4 The moist-air internal energy and enthalpy

The first law of thermodynamics is written in Eq. (1) of R15 in terms of a quantity denoted by E_i in this comment, leading to

$$E_i = c_{vm} (T - T_{\text{trip}}) + q_v E_{0v} - q_s E_{0s}, \qquad (2)$$

where $c_{vm} = q_a c_{va} + q_v c_{vv} + q_l c_{vl} + q_s c_{vs}$ is the heat capacity at constant volume for moist air and T_{trip} the triple-point temperature.

It is suggested in R15 that E_i given by (2) is the general moist-air "specific internal energy", with no mention made to the hypotheses required to established (2). It is shown in this section that it is only valid for adiabatic motions of a closed parcel of moist air.

It is also assumed in R15 that "the constant E_{0v} is the difference in specific internal energy between water vapor and liquid at the triple-point temperature" and that " E_{0s} is the difference in specific internal energy between water liquid and solid at the triple-point temperature." This means that $E_{0v} = e_{iv0} - e_{il0}$ and $E_{0s} = e_{il0} - e_{is0}$, where e_{iv0} , e_{il0} , e_{il0} and e_{is0} are the specific reference internal energies at $T = T_{\text{trip}}$. It is shown in this section that the true moist-air specific internal energy e_{i} is not equal to E_{i} given by (2).

Following the method described in Marquet (2015, hereafter M15) and Marquet and Geleyn (2015, hereafter MG15) the moist-air internal energy is defined by

$$e_i = q_a e_{ia} + q_v e_{iv} + q_l e_{il} + q_s e_{is}$$
. (3)

Internal energies of dry air and water species can be computed by assuming that all heat capacities at constant volume are constant in the atmospheric range of temperature, leading to

$$e_{ia} = c_{va} (T - T_{\text{trip}}) + e_{ia0},$$
 (4)

$$e_{iv} = c_{vv} \left(T - T_{\text{trip}} \right) + e_{iv0} , \qquad (5)$$

$$e_{il} = c_{vl} (T - T_{\text{trip}}) + e_{il0},$$
 (6)

$$e_{is} = c_{vs} \left(T - T_{\text{trip}} \right) + e_{is0} . \tag{7}$$

The reference values of internal energies e_{ia0} to e_{is0} are computed at the triple-point temperature, as in R15. If (4)-(7) are inserted into (3) and $q_a = 1 - q_t$ is taken into account, where $q_t = q_v + q_l + q_s$ is the total water content, the moist-air specific internal energy can be written as

$$e_i = c_{vm} (T - T_{\text{trip}}) + q_v (e_{iv0} - e_{il0}) - q_s (e_{il0} - e_{is0}) + q_t (e_{il0} - e_{ia0}) + e_{ia0}.$$
(8)

Comparisons of (8) with (2) show that $E_i = e_i$ is valid if $E_{0v} = e_{iv0} - e_{il0}$ and $E_{0s} = e_{il0} - e_{is0}$, which are indeed the definitions retained in R15. However, the second line of (8) must also be neglected. This is true for e_{ia0} , which acts as global constant offset for all species. Differently, $q_t(e_{il0}-e_{ia0})$ can only be neglected for adiabatic (closed) parcels of moist air, namely if $q_a = 1 - q_t$ and q_t are constant with height, or for the assumption $e_{il0} = e_{ia0}$, which is not recalled before Eq. (1) in R15 and which is not valid.

Therefore, E_i cannot represent the true moist-air internal energy to be used in the general Eq. (1) of R15, which is called the "governing equation for internal energy (i.e. the first law of thermodynamics)" and where the total water content q_t and the diabatic source term Q are a priori different from zero.

The "equation for enthalpy" is then defined by Eq. (2) of R15 in terms of a moist-air specific quantity denoted by H in this comment, leading to

$$H = c_{pm}(T - T_{\text{trip}}) + q_v(E_{0v} + R_v T_{\text{trip}}) - q_s E_{0s}.$$
 (9)

This quantity is added to g z to form the moist-static energy MSE given by Eqs. (5)-(6) in R15.

The term $E_{0v} + R_v T_{\text{trip}} = e_{iv0} + R_v T_{\text{trip}} - e_{il0}$ is equal to $H_{v0} - H_{l0} = L_{\text{vap}}(T_{\text{trip}})$ in (9) because $e_{iv0} + R_v T_{\text{trip}} = H_{v0}$ and $e_{il0} = H_{l0}$, where the latent heat of vaporization and fusion are $L_{\text{vap}}(T_{\text{trip}}) = H_{v0} - H_{l0}$ and $L_{\text{fus}}(T_{\text{trip}}) = H_{l0} - H_{s0}$, respectively. Similarly, $E_{0s} = L_{\text{fus}}$ because $e_{il0} = H_{l0}$ and $e_{is0} = H_{s0}$.

Let us derive the true moist-air specific enthalpy h, to be compared with H. Following the method described in M15 and MG15, the moist-air enthalpy is defined by

$$h = q_a h_a + q_v h_v + q_l h_l + q_s h_s, \qquad (10)$$

where the partial enthalpies h_a to h_s can be computed as in (4)-(7) with heat capacities at constant volume replaced by those at constant pressure. The main difference with R15 is that reference partial enthalpies h_{a0} to h_{s0} are computed at $T_{\rm trip}$ without further assumptions, leading to

$$h = c_{pm} (T - T_{\text{trip}}) + q_v L_{\text{vap}}(T_{\text{trip}}) - q_s L_{\text{fus}}(T_{\text{trip}}) + q_t (h_{l0} - h_{a0}) + h_{a0}.$$
(11)

Comparison of (11) with (9) shows that h = H only if the second line in (11) is a constant and could be discarded. Since reference values of thermal enthalpies of dry air h_{a0} and liquid water h_{l0} derived in M15 and MG15 are different from each other, the second line of (9) can only be discarded for a closed parcel (namely if the specific total-water content q_t is constant with height).

However, the moist-air specific thermal enthalpy h is different from H for an open parcel of fluid, namely for varying values of q_t . In consequence, the quantity H which corresponds to the MSE cannot represent the moist-air specific enthalpy in R15 for all atmospheric conditions and Eq. (2) in R15 is only valid for a closed parcel of moist air: it does not represent the general governing equation for enthalpy, namely $dh/dt = (\ldots)$.

5 The equation for enthalpy

It is important to separate the equation for T from the equation for h, or the possibility to compute T from the difficulties to compute h itself.

It is recalled in section 2.1 of MG15 that the global offset values h_{a0} in (11) must not acquire a physical meaning and that the term $q_t (h_{l0} - h_{a0})$ does not need to be computed in the equation for temperature. However, for open systems and according to de Groot and Mazur (1984), it is needed to start with the relevant definition (11) for h in order to derive relevant versions of the so-called equations $c_p dT/dt = (...)$ or $d(c_p T)/dt = (...)$

Indeed, the equation for T can be derived from the one for enthalpy via the cancellation of several terms depending on external changes of dry-air and water contents, and with the appearance of extra terms in the rhs of the equation for T. Therefore, if the term depending on q_t in the second line of (11) is missing, it is no longer possible to get the relevant equation for T for open systems.

This issue was already discussed in Richardson

(1922, p.158-160) who imagined some process of adding water-substance reversibly to a given mass of moist-air. He asked the question: what energy (and entropy) are to be ascribed to unit mass of the incoming substance? Accordingly, the precise computation of h may be useful in order to answer the question: are the enthalpies of two given parcels of moist air different or equal to each other? As expected, the global offset h_{a0} in (11) cancels out and has no physical meaning (just like the arbitrary origin for geopotential). Differently, the term $q_t (h_{l0} - h_{a0})$ gives non-zero impacts if q_t is not the same for the two parcels.

A way to answer to the question asked by Richardson is illustrated in Fig 1. It is shown that the evaporation of a given mass of water Δm_v (the incoming substance) inside a given mass $m=m_a+m_v$ of moist air can be interpreted as a replacement of a specific content of dry air dq_a by an opposite specific content of water vapor $dq_v = dq_t = -dq_a$. The impact on the specific enthalpy is thus equal to $dh = dq_t (h_v - h_a)$, which corresponds to the first term in the second line of (11) since $(h_v - h_a) = (h_l - h_a) + L_{\text{vap}}$.

The evaporation process refers to open-system thermodynamics and there is no attempt to imagine some "nuclear alchemy" between dry air and water vapor. The impact $dh = dq_t (h_v - h_a)$ simply corresponds to the opposite (external) changes in specific contents for the two species, changes which may occur at the boundary of the parcel.

The derivation of the moist-air enthalpy given by (11) is more direct and avoids the method mentioned in R15, where the Lagrangian derivative of the term $R_m T_{\text{trip}} - q_v R_v T_{\text{trip}}$ (indeed equal to zero for adiabatic motions) is added arbitrarily to Eq. (2) without clear justification: why is this term selected, and not, for example, its double?

Any departure from the adiabatic hypotheses would correspond to varying values of q_t and imply that the second line of (8) and (11) must be taken into account. This occurs for any realistic core ascents in clouds where some part of the condensed water can be added/withdrawn from the parcel by precipitation. It is also the observed for the diluted parcels like those studied in Romps and Kuang (2010), where the entrainment (or detrainment) processes between the parcel and the environment must lead to varying q_t . However, the second line of (8) is not considered in E^{tot} in the Appendix of Romps and Kuang (2010).

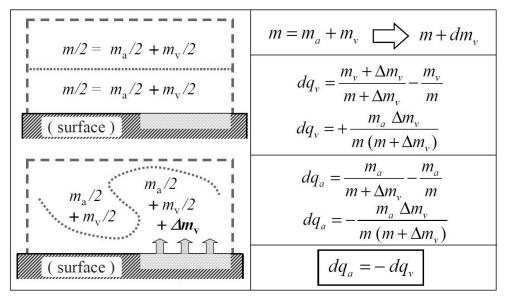


Figure 1: An explanation for the apparent "exchange" of dry air by water vapor during evaporation processes occurring at the boundaries of an open parcel of moist air.

The adiabatic parcel that ascends with the multikilometer vertical extent depicted in Fig.2 of R15 must condensate liquid or ice contents of about 20 g kg⁻¹ at high levels. Such large values cannot be reached in realistic clouds, so the test described in R15 must be considered as a pure academic validation of conservative properties.

Since "open-parcel" diabatic conditions are always observed in both the atmosphere and the numerical models, it is important for operational purposes to deal with the impact of precipitation or entrainment/detrainment processes, which cannot be taken into account starting from Eqs.(3), (5) or (6) of R15.

The advantage of keeping all terms in (11) and replacing MSE by h+gz is that this allows the change in moist-air enthalpy (and then in h+gz) to be evaluated in all conditions, including those where q_t is varying and where motions are not adiabatic. In the following section, it is demonstrated that the same method of searching for a general expression for the moist air entropy leads to results which are different from those published in R15, with expected large impact when more realistic pseudo-adiabatic profiles are considered.

6 The moist-air entropy

It is explained in section 3 and the appendix of R15 that " θ_e is simply the exponential of the (moist-air) entropy," although " θ_e has been written in many different ways with varying degrees of completeness and

accuracy." It is shown in this section that the moist-air entropy cannot be written in many different ways and that θ_e defined in R15 does not represent the general moist-air entropy, due to several arbitrary approximations.

The moist-air entropy corresponding to θ_e in R15 has previously been computed in Romps (2008) and Romps and Kuang (2010) starting from Dalton's law

$$s = q_a \, s_a + q_v \, s_v + q_l \, s_l + q_s \, s_s \tag{12}$$

and with partial entropies defined by

$$s_a = c_{pa} \log(T/T_{\text{trip}}) - R_a \log(p_a/p_{\text{trip}}) + s_{0a},$$
(13)

$$s_v = c_{pv} \log(T/T_{\text{trip}}) - R_a \log(p_v/p_{\text{trip}}) + s_{0v},$$
(14)

$$s_l = c_{pl} \log(T/T_{\text{trip}}) + s_{0l},$$
 (15)

$$s_s = c_{ps} \log(T/T_{\text{trip}}) - s_{0s},$$
 (16)

where the triple-point conditions are $T_{\text{trip}} = 273.16 \text{ K}$ and $p_{\text{trip}} = 6.12 \text{ hPa}$. It is arbitrarily assumed in Romps (2008) that $s_{0a} = 0$, $s_{0l} = 0$, $s_{0v} = R_v + E_{0v}/T_{\text{trip}} = L_{\text{vap}}(T_{\text{trip}})/T_{\text{trip}}$ and $s_{0s} = E_{0s}/T_{\text{trip}} = L_{\text{fus}}(T_{\text{trip}})/T_{\text{trip}}$.

These assumptions are similar to those made in Emanuel (1994) and Pauluis et al. (2010), but they all contradict the third law of thermodynamics, which states that the entropy of any substance is equal to a universal constant (set to zero) for the most stable crystalline form of the substance and at absolute zero

temperature (namely for T=0 K different from $T_{\rm trip}$ and independently for all substances). More on this important issue will be discussed in the conclusion.

By making these arbitrary choices, the potential temperature θ_e is then derived in Romps and Kuang (2010) from (12)-(16) by writing

$$(s)_{R15} = s_{ref} + q_a c_{pa} \ln(\theta_e),$$
 (17)

where the reference value is arbitrarily set to

$$s_{ref} = q_a c_{pa} \ln \left[T_{\text{trip}} \left(p_0 / p_{\text{trip}} \right)^{R_a / c_{pa}} \right]$$
 (18)

and with $p_0 = 1000$ hPa. This choice for s_{ref} is not justified in R15, and appears to be motivated by the desire to arrive at a certain result in Eq. (A1), which can be rewritten as

$$\theta_{e} = \theta \exp\left(\frac{r_{v} L_{\text{vap}}(T_{\text{trip}}) - r_{s} L_{\text{fus}}(T_{\text{trip}})}{c_{pa} T_{\text{trip}}}\right)$$

$$\times \left(\frac{p}{p_{a}}\right)^{R_{a}/c_{pa}} \left(\frac{p_{\text{trip}}}{p_{v}}\right)^{r_{v} R_{v}/c_{pa}}$$

$$\times \left(\frac{T}{T_{\text{trip}}}\right)^{(r_{v} c_{pv} + r_{l} c_{pl} + r_{s} c_{ps})/c_{pa}}.$$
(19)

The dry-air potential temperature $\theta = T (p_0/p)^{R_a/C_{pa}}$ is not explicitly included in Eq. (A1) of R15, which is however equivalent to (19) due to the extra term $(p/p_a)^{R_a/c_{pa}}$. Moreover, the terms s_{0v} and s_{0s} in R15 are replaced in (19) by the latent heat of vaporization and fusion computed at T_{trip} and divided by T_{trip} . The alternative formulation

$$\theta_{e} = \theta \exp\left(-\frac{r_{l} L_{\text{vap}}(T_{r}) + r_{s} L_{\text{sub}}(T_{r})}{c_{pa} T_{r}}\right)$$

$$\times \exp\left(\frac{L_{\text{vap}}(T_{r})}{c_{pa} T_{r}} r_{t}\right)$$

$$\times \left(\frac{T}{T_{r}}\right)^{(r_{v} c_{pv} + r_{l} c_{pl} + r_{s} c_{ps})/c_{pa}} \left(\frac{p_{r}}{p}\right)^{\gamma r_{v}}$$

$$\times \frac{(1 + \eta r_{v})^{\kappa + \gamma r_{v}}}{(\eta r_{v})^{\gamma r_{v}}} \frac{(\eta r_{r})^{\gamma r_{v}}}{(1 + \eta r_{r})^{\gamma r_{v}}}$$
(20)

is written in such a way as to be more easily compared with other published formulations. It is obtained by using $T_r = T_{\rm trip}$, $e_r = p_{\rm trip}$, $p_r = p_0$, $p/p_a = 1 + \eta r_v$. Moreover $p_{\rm trip}/p_v = (e_r/p_r) (p_r/p) (p/p_v)$ is computed from $e_r/p_r = (\eta r_r)/(1 + \eta r_r)$, $r_r = \varepsilon e_r/(p_r - e_r)$ and $p/p_v = (1 + \eta r_v)/(\eta r_v)$, with $\gamma = R_v/c_{pa} \approx 0.46$, $\eta = R_v/R_a \approx 1.608$, and $\varepsilon = R_a/R_v \approx 0.622$. The term $r_t L_{\rm vap}(T_r)$ is added to form the second exponential term and subtracted from the first exponential term, with the corresponding change of $r_v L_{\rm vap}(T_r) - r_s L_{\rm fus}(T_r)$ into $-r_l L_{\rm vap}(T_r) - r_s L_{\rm sub}(T_r)$.

It is explained in Marquet (2011, hereafter M11) that it is possible to compute the moist-air entropy without making the assumptions needed to arrive at (19)-(20). The method is to start with the same Dalton's law as (12), but with the partial entropies written

$$s_a = c_{pa} \log(T/T_r) - R_a \log(p_a/p_{ar}) + s_{ar}, \quad (21)$$

$$s_v = c_{pv} \log(T/T_r) - R_a \log(p_v/p_{vr}) + s_{vr},$$
 (22)

$$s_l = c_{pl} \log(T/T_r) + s_{lr}, \qquad (23)$$

$$s_s = c_{ps} \log(T/T_r) + s_{sr}. (24)$$

The reference entropies $s_{ar}(T_r, p_{ar})$, $s_{vr}(T_r, p_{vr})$, $s_{lr}(T_r)$ and $s_{sr}(T_r)$ are not set to prescribed values and are thus different from those in (13)-(16).

The moist-air entropy can then be expressed in terms of a general potential temperature θ_s , leading

$$(s)_{\text{M11}} = s_{ref} + c_{pa} \ln(\theta_s), \qquad (25)$$

$$\theta_s = \theta \exp\left(-\frac{q_l L_{\text{vap}}(T) + q_s L_{\text{sub}}(T)}{c_{pa} T}\right)$$

$$\times \exp(\Lambda_r q_t) \left(\frac{T}{T_r}\right)^{\lambda q_t} \left(\frac{p_r}{p}\right)^{(\gamma - \kappa) q_t}$$

$$\times \frac{(1 + \eta r_v)^{\kappa + (\gamma - \kappa) q_t}}{(\eta r_v)^{\gamma q_t}} \frac{(\eta r_r)^{\gamma q_t}}{(1 + \eta r_r)^{(\gamma - \kappa) q_t}}. \qquad (26)$$

In contrast with (17) in R15, it is shown in M11 that the terms $s_{ref} = 1139 \text{ J K}^{-1} \text{ kg}^{-1}$ and $c_{pa} \approx 1005 \text{ J K}^{-1} \text{ kg}^{-1}$ appearing in (25) are two constants. This justifies the use of θ_s , given by (26), as a true equivalent of the moist-air entropy regardless of the atmospheric conditions, in particular with or without the adiabatic assumption and including the case of varying values of $q_t = 1 - q_a$.

This is a clear advantage with respect to the formulation published in Hauf and Höller (1987), Marquet (1993), Emanuel (1994) or R15, where a portion of moisture variables q_t are located outside the logarithm, thus preventing the previous moist-air potential temperature from being truly equivalent to the moist-air entropy, including θ_e given by (19)-(20).

The moist-air entropy potential temperature θ_s depends on the absolute temperature T, the total pressure p, the total-water specific content $q_t = q_v + q_l + q_s$ and the water vapor mixing ratio r_v . The thermodynamic constants are the same as in (20), plus $\kappa = R_a/c_{pa} \approx 0.286$ and $\lambda = c_{pv}/c_{pa} - 1 \approx 0.838$.

The reference temperature and total pressure are set to $T_r = 273.15$ K and $p_r = 1000$ hPa in M11.

The reference partial pressure $e_r = 6.11$ hPa is the saturating pressure at T_r and p_r . It is shown in M11 that s_{ref} is indeed a constant and θ_s is independent of the choice of the reference values T_r and p_r if the reference mixing ratio is logically defined by $r_r(T_r, p_r) = \varepsilon e_r(T_r) / [p_r - e_r(T_r)] \approx 3.82 \text{ g kg}^{-1}$.

The new term $\Lambda_r = (s_{vr} - s_{ar})/c_{pa}$ depends on the reference entropies of dry air and water vapor $s_{vr}(T_r, e_r) \approx 12673 \text{ J K}^{-1}$ and $s_{ar}(T_r, p_r - e_r) \approx 6777 \text{ J K}^{-1}$, which correspond to values published in Hauf and Höller (1987) and M11 and determined from usual thermodynamic tables, leading to the value $\Lambda_r \approx 5.87$. The same reference values for entropies are explicitly computed in M15 from the third law of thermodynamics and by using accurate cryogenic datasets for N₂, O₂ and H₂O.

It is now possible to compare θ_e given by (20) and θ_s given by (26). The differences are:

- mixing ratios in the exponential terms in (20) are replaced by specific contents in (26)
- latent heat is computed at T_r in (20) and at T in (26);
- the factor $L_{\text{vap}}(T_r)/(c_{pa} T_r) \approx 9$ in the second exponential in (20) is replaced by $\Lambda_r \approx 6$ in (26);
- exponents in other terms depend on the mixing ratios (r_v, r_l, r_s) in (20), whereas they all depend on q_t in (26), with different thermodynamic constants. This means that the terms depending on (T/T_r) , (p_r/p) , $(1+\eta r_v)$ and (ηr_v) , and in particular those depending on p(z) and $r_v(z)$, vary according to height differently in (20) and in (26).

It is posible to compare the entropies $(s)_{M11}$ and $(s)_{R15}$ themselves, since they can be expressed by the exact and simple relation

$$(s)_{M11} = (s)_{R15} + s_1 + s_2,$$
 (27)

$$s_1 = -q_t (s_{dr} - s_{lr}),$$
 (28)

$$s_2 = (1 - q_t) \ln(p_{ar}/p_{vr}),$$
 (29)

where the constant reference values are $T_r = 273.16$ K, $p_r = 1000$ hPa, $p_{vr} = p_{\rm trip} \approx 6.11$ hPa, $p_{ar} = p_r - p_{\rm trip} \approx 994$ hPa, $s_{dr} = 6777$ J K⁻¹ kg⁻¹ and $s_{lr} = 3518$ J K⁻¹ kg⁻¹,

Since $(s_{dr} - s_{lr})$ and $\ln(p_{ar}/p_{vr})$ are constant, $(s)_{\rm M11}$ and $(s)_{\rm R15}$ are equivalent up to the constant sum $s_1 + s_2$ only if $q_t = 1 - q_a$ is constant with height, namely for closed parcels of moist-air. However, if $q_t = 1 - q_a$ varies with time and/or with space, the difference $(s)_{\rm M11} - (s)_{\rm R15}$ is equal to the sum $s_1 + s_2$ which

varies with time and/or with space. This means that $(s)_{R15}$ is not a measure of the entropy for open parcels of moist-air.

7 The moist-air adiabatic profile

The impact of approximations made in R15 can be studied by building the same saturated moist-air adiabatic vertical profile described in R15 starting at z=0 m and p=1000 hPa with an initial temperature of 300.5 K.

Since the aim of this section is to compare θ_s and θ_e for a parcel undergoing isentropic transformations, it is important to use a definition of the moist-air entropy which is independent of the choices of θ_s and θ_e .

The choice retained in R15 for defining the moist-air entropy is not explicitly described. It is likely based on the formulas (17) and (18) where $q_a = 1 - q_t$ and s_{ref} are constant with height, leading to a moist-air entropy defined by $q_a c_{pd} \ln(\theta_e)$ up to a constant term and where θ_e is given by (19).

Differently, the saturated adiabatic lapse rate retained in this section is defined by the exact differential Eqs. (3) and (4) given in Saunders (1957). It can be shown that these equations corresponds to Eq. (4) in Geleyn and Marquet (2012), which corresponds exactly to Eq. (16) in Marquet and Geleyn (2013) and to

$$\Gamma_{\text{adiab}} = -\left. \frac{\partial T}{\partial z} \right|_{(s, q_t)} = \frac{g}{c_p} \left(\frac{1 + \frac{L_x r_x}{R_a T}}{1 + \frac{R L_x^2 r_x}{R_a c_p R_v T^2}} \right).$$
(30)

 L_x and r_x are notations for the latent heat L_{vap} and the saturating mixing ratio (over liquid water) r_{vl} for $T \geq T_{\text{trip}}$, or for L_{sub} and r_{vs} (over ice) for $T < T_{\text{trip}}$. In contrast, the lapse rates computed in Durran and Klemp (1982) and Emanuel (1994) are not computed with the relevant moist-air entropy and they disagree with Eqs. (3) and (4) in Saunders (1957).

The moist-adiabatic (isentropic) vertical ascent is computed by integrating (30) with an interval of 0.05 hPa between 1000 and 100 hPa (use of an accurate leap-frog scheme with an Asselin's filter). Results are shown in Table 1 and Fig 2. Here, in contrast to R15, but in agreement with Fig 8 in Romps and Kuang (2010), at the triple-point temperature the liquid water is suddenly frozen.

Table 1: Thermodynamic conditions of the saturated adiabatic updraft starting at z=0 m and p=1000 hPa with a temperature of 300.5 K: height z in m, pressure p in hPa, temperature T in K, specific contents q_v , q_l and q_s in $g kg^{-1}$, potential temperatures θ_s , θ_e and MSE/ R_d in K.

z	0	6593.8	6594.6	16980
p	1000	456.95	456.90	100
T	300.5	273.162	273.158	196.9
q_v	22.902	8.240	8.238	0.006
q_l	0	14.663	0	0
q_s	0	0	14.665	22.896
$(\theta_s)_{M11}$	341.482	341.482	335.446	335.446
$(\theta_s)_{M11}$			(341.482)	(341.481)
$(\theta_e)_{R15}$	370.376	370.376	363.678	363.678
$(\theta_e)_{R15}$			(370.376)	(370.375)
$(MSE/R_d)_{R15}$	297.046	297.048	279.999	280.019
$(MSE/R_d)_{R15}$			(297.048)	(297.066)

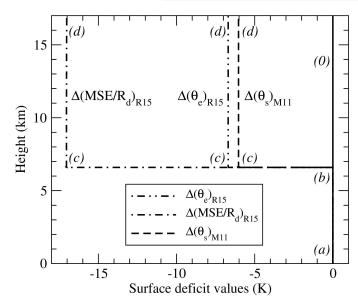


Figure 2: The surface deficit values in $(\theta_e)_{R15}$ (double-dotted dashed), $(MSE/R_d)_{R15}$ (dotted-dashed) and $(\theta_s)_{M11}$ (dashed) plotted in terms of the height (in km) above the surface level and for the adiabatic vertical profile. Units of all surface deficit values are in K. The vertical lines are discontinuous at the triple-point temperature level at 6596 m.

The main result is the expected adiabatic conservative feature observed in Fig 2 for MSE or $h+\phi$ (dotted-dashed line), θ_s (dashed line) and θ_e (double-dotted dashed line) for each domain $T < T_{\rm trip}$ and $T > T_{\rm trip}$. This can be explained by the adiabatic relationship recalled in Ambaum (2010) and M15: $0 = \partial s/\partial z = (c_{pd}/\theta_s) \ \partial \theta_s/\partial z \approx (1/T) \ \partial/\partial z(h+\phi)$, where " $h+\phi$ " is the generalized enthalpy and where the specific enthalpy h is given by (11).

Since θ_s , θ_e and $q_a = 1 - q_t$ are constant with height

above and below the freezing level, the two entropies $(s)_{R15}(\theta_e)$ and $(s)_{M11}(\theta_s)$ given by (17) and (25) and linked by (27)-(29) are also constant with height above and below the freezing level for the adiabatic profile in Fig 2.

However, the values below the freezing level are not continuous with those above this level, where liquid water is suddenly frozen. Similar discontinuous features are shown in Fig. 8 in Romps and Kuang (2010) at about 4 km for the parcel buoyancy b(z) and in Fig. 2 (right) in R15 at about 6 km for $\Delta(T_v)$. These jumps in b(z) and $\Delta(T_v)$ are relevant. They corresponds to the impact of the solidification of existing cloud liquid water at these levels.

These discontinuities are smoothed in Fig. 2 (right) R15 and in Figs. 11 of Romps and Kuang (2010) by imposing a linear transition between liquid water and ice, in order to mimic observations of supercooled water and of a mixed-phase in deep convective cloud. However, the smoothing is not complete in R15, since a hook is still observed in Fig. 2 (right) within the isothermal layer close to the freezing level at about 6.6 km. Another hook is observed at about 12.5 km, at the top of the mixed-phase at the temperature of 240 K.

In order to better understand the physical meaning of these discontinuities of hooks (namely the jumps in both enthalpy and entropy), it is useful to plot in Fig 3 the enthalpy-entropy chart for water (Mollier, 1927; Bejan, 1988). The curve for ice (Ih) between 0 K and the triple point temperature is plotted with values of s(T) and h(T) computed in Marquet (2011,

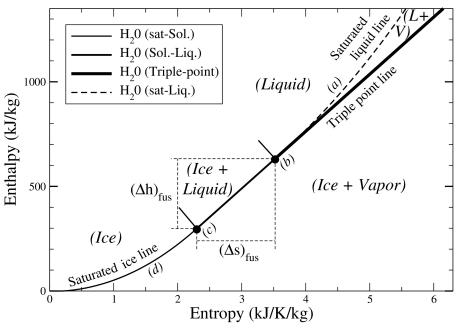


Figure 3: The Mollier (or specific "enthalpy-entropy") diagram (or chart) for the three water species: ice (Ih), liquid and vapor. The specific entropy and enthalpy are plotted from 0 K to 450 K. The liquid and vapor (L+V) domain is located in between the "saturated liquid" and "Triple point" lines (upper right corner).

2015).

The saturated adiabatic vertical profile considered in Fig. 2 corresponds to the continuous path: (a) \rightarrow (b) \rightarrow (c) \rightarrow (d). The discontinuous and negative jumps in MSE, θ_e or θ_s observed at the triple point temperature in Fig. 2 correspond to the continuous and negative changes in entropy $(\Delta s)_{\rm sol} = -(\Delta s)_{\rm fus}$ and enthalpy $(\Delta h)_{\rm sol} = -(\Delta h)_{\rm fus}$ in the Mollier chart. These changes are both associated with the continuous step (b) \rightarrow (c) in Fig. 3, which represents the impact of the solidification of liquid water into ice at the constant triple point temperature. It is a straight line with a constant slope of $T_{\rm trip}$ because $(\Delta h)_{\rm fus} = T_{\rm trip} (\Delta s)_{\rm fus}$.

During the two steps (a) \rightarrow (b) and (c) \rightarrow (d) liquid water and ice are in equilibrium with the saturation vapor. During these steps, since the temperature T varies continuously with height, the enthalpy h(z) and entropy s(z) are continuous functions of z. Differently, the apparent discontinuous jumps in MSE (z), $\theta_e(z)$ and $\theta_s(z)$ are explained by the temperature T_{trip} which remains constant during the solidification step (b) \rightarrow (c), which occurs at the freezing level close to 6.6 km.

It is however possible, if needed, to add correction terms to remove these discontinuities. The impact of the irreversible freezing of the content $q_{l0} = 14.664 \text{ g kg}^{-1}$ of liquid water at $T_{\text{trip}} = 273.16 \text{ K}$ corresponds to an increase in enthalpy of $\Delta H = L_{\text{fus}} \times q_{l0} = 1000 \text{ m}$

 $4893.377 \text{ J kg}^{-1}$, to be added to MSE above the freezing level.

This increase in enthalpy corresponds to changes in potential temperatures and, according to (25) and (17), θ_s and θ_e must be multiplied above the freezing level by the factors $F_s = \exp[\Delta H/(c_{pd} T_{\rm trip})] = 1.0179899$ and $F_e = \exp[\Delta H/(q_a c_{pd} T_{\rm trip})] = 1.0184154$, respectively.

If these correction terms are taken into account (see values in parentheses in Table 1), the results $\Delta(\text{MSE}/R_d) \approx 0$, $\Delta(\theta_e) \approx 0$ and $\Delta(\theta_s) \approx 0$ are valid, with good accuracy (better than 0.001 K for the potential temperatures) from the surface up to 17 km. The numerical round-off error is higher for MSE, due to the accumulated errors in $\phi = g z$ at high levels.

This proves that any of MSE, θ_e or θ_s can be used to built accurate moist-air adiabatic profiles, including the impact of freezing of liquid water species if needed, if the latent heat release can be taken into account at each level where solidification occur, via correction terms like ΔH , F_e and F_s .

However, the difference between F_e and F_s depends on $q_a = 1 - q_t$, and thus on the local thermodynamics conditions. Therefore, the way the potential temperatures are defined (the choice of either θ_e or θ_s , for instance) may modify the physical meaning of adiabatic vertical profiles. This cannot be true, and it is clearly shown in next section that only θ_s is a true measure of the moist-air entropy.

8 The moist-air pseudo-adiabatic profile

A saturated adiabatic ascent up to 17 km generates unrealistic (too large) liquid water or ice content in clouds. Real atmospheric profiles are much closer to pseudo-adiabatic conditions, where the precipitations are completely withdrawn from the updraft. Accordingly, behavior halfway between adiabatic and pseudo adiabatic conditions with entrainment rates are studied in Romps and Kuang (2010).

Moreover, it is suggested in the conclusion of R15 that the same result (namely the conservation of "MSE + CAPE") must hold for entraining parcels or parcels that lose condensates by fallout. This means that the pair-wise comparisons made in R15 between vertical profiles of θ_e , MSE or "MSE + CAPE" might be redone for pseudo-adiabatic conditions. It is thus important to plot and compare previous values of (MSE)_{R15}, (MSE)_{M15}, $(\theta_e)_{R15}$ and $(\theta_s)_{M11}$ for a moistair pseudo-adiabatic vertical profile, together with the moist-air entropies $(s)_{R15}$, s_1 , s_2 and $(s)_{M11}$.

The pseudo-adiabatic vertical profile starts at z=0 m and p=1000 hPa with the same initial temperature of 300.5 K as for the adiabatic profile and with RH = 1. The pseudo-adiabatic lapse rate defined by Eqs. (1) and (2) in Saunders (1957) corresponds to

$$\Gamma_{\text{pseudo}} = \frac{g}{c_p} \left(\frac{1 + \frac{L_x \, r_x}{R_a \, T}}{1 - \frac{r_x \, c_x}{c_p} + \frac{R \, L_x^2 \, r_x}{R_a \, c_p \, R_v \, T^2}} \right), \quad (31)$$

where c_x and r_x are notations for c_{pl} and r_{vl} above the triple point, or for c_{ps} if r_{vs} below the triple point. The negative extra term in the denominator of (31) explains that $\Gamma_{\rm pseudo} > \Gamma_{\rm adiab}$, leading to colder temperatures in pseudo-adiabatic ascent than for pure adiabatic vertical gradients.

The surface deficit values of MSEs and potential temperatures are plotted in Fig 4. Logically, none of these quantities are conserved for the pseudo-adiabatic processes. Differences are clearly observed between $\Delta(\text{MSE})_{\text{R15}}$ and $\Delta(\text{MSE})_{\text{M15}}$, due to the impact of the second line in (11) and since the saturation water vapor content $q_v = q_t$ decreases with height for pseudo-diabatic processes. This means that the way

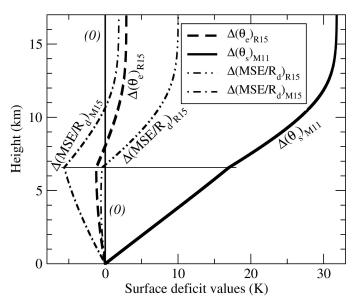


Figure 4: Same as in Fig. 2 but for the pseudo-adiabatic vertical profile and for the surface deficit values in $(\theta_e)_{R15}$ (double-dotted dashed), $(MSE/R_d)_{R15}$ (dotted-dashed), $(\theta_s)_{M11}$ (dashed) and $(MSE/R_d)_{M15}$ (solid). The horizontal line denotes the triple-point temperature level at 6571 m.

MSE is defined may impact the conserved quantity "MSE + CAPE" considered in R15 for open-system processes (namely for entraining parcels or parcels that lose condensates by fallout).

Larger differences are observed between the values of $\Delta(\theta_s)_{\rm M11}$ which increases with height up to 17 km and those of $\Delta(\theta_e)_{\rm R15}$ which are first decreasing with height below the freezing level at 6.6 km, and then slightly increases above this level. This means that at least one of the potential temperatures θ_e or θ_s is not valid for describing pseudo-adiabatic processes.

In order to determine which entropy is correct, the surface deficit in $(s)_{R15}(\theta_e)$ and $(s)_{M11}(\theta_s)$ given by (17) and (25) are plotted in Fig 5, together with the surface deficit of the correction terms s_1 and s_2 given by (28)-(29).

Since the saturation value q_v decreases with height for pseudo-diabatic processes, $\Delta(s_1)$ and $\Delta(s_2)$ logically increase with height because $(s_{dr} - s_{lr}) > 0$ and $\ln(p_{ar}/p_{vr}) > 0$ are multiplied by the factors " $-q_v$ " and " $(1-q_v)$ ", respectively, which both increases with height.

Moreover, the increase in $\Delta(s)_{M11}(\theta_s)$ with z in Fig 5 can be explained by using the pseudo-adiabatic change

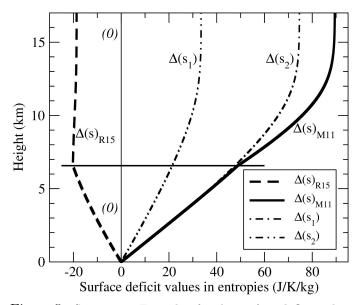


Figure 5: Same as in Fig. 4 but for the surface deficit values in $(s)_{R15}$ (dashed), s_1 (double-dotted dashed), s_2 (dotted-dashed) and $(s)_{M11} = (s)_{R15} + s_1 + s_2$ (solid). Units are in $J K^{-1} kg^{-1}$.

in s given by Eq.(7.2) in MG15, yielding

$$\frac{\partial s}{\partial z} = \frac{c_{pd}}{\theta_s} \frac{\partial \theta_s}{\partial r_v} = \left(\frac{s - s_x}{1 + r_x}\right) \left(\frac{-\partial r_x}{\partial z}\right), \qquad (32)$$

$$\frac{\partial s}{\partial z} \approx \left(s_{dr} - s_{xr}\right) \left(\frac{R_d L_x}{R_v^2 T^2}\right) \left[\Gamma_{\text{pseudo}} \left(\frac{e_x}{p}\right)\right] > 0.$$

The pseudo-adiabatic lapse rate Γ_{pseudo} is given by (31). The terms s_x and and e_x are notations for the specific entropy and the saturating pressure of water with respect to liquid water for $T \geq T_{\text{trip}}$ or ice for $T < T_{\text{trip}}$.

The physical meaning of (32) is given by the impact of r_x which decreases with p(z) and T(z), this creating liquid or ice precipitations, which are then withdrawn from the system. This removal of the condensed water corresponds to the terms $(s-s_x)$, namely to a replacement of the specific quantity s_x by $s \approx s_a$ in order to keep a unit mass of moist air. The term $(s-s_x)$ can be approximated in (33) by the constant value $(s_{dr}-s_{xr})$, with good accuracy for all atmospheric values of temperature and partial pressures.

It can be checked that the approximate pseudo-adiabatic gradient (33) is roughly proportional to the bracketed term, which is almost constant with height up to 10 km and then rapidly decreases above this level. This explains and validates the two similar curves $\Delta\theta_s(z)$ in Fig 4 and $\Delta(s)_{\rm M11}(z)$ in Fig 5.

Differently, the shapes of the curves $\Delta \theta_e(z)$ and $\Delta(s)_{R15}(z)$ are not relevant below the freezing level, since they are both decreasing with height. Moreover, $\Delta(s)_{R15}(z)$ is almost constant with z above the freezing level, whereas $\Delta \theta_e(z)$ is more clearly increasing with height. These differences can be explained by the varying factor $q_a = 1 - q_t$ appearing both in (17) and (18), which prevents θ_e to be a true equivalent to $(s)_{R15}$ for non-adiabatic processes.

The results described in this section clearly show that θ_e computed in R15 is not relevant for describing realistic profiles of moist air where q_t is not a constant with height, and in particular for describing pseudo-adiabatic conditions or entrainment processes. Clearly, the correction term $\Delta(s_1)$, which depends on $(s_{dr} - s_{lr}) = L_{\text{vap}}(T_{\text{trip}})/T_{\text{trip}} - c_{pd} \Lambda_r$, is not a small term in Fig 5. It must be taken into account in order to compute the true surface deficit in moist-air entropy $\Delta(s)_{\text{M11}}$, which depends on θ_s and on $\Lambda_r = (s_{vr} - s_{dr})/c_{pd}$. This means that it is needed to apply the third law of thermodynamics to know the reference partial entropies for ice (Ih) and for the solid dry-air compounds at 0 K, and then to compute the reference entropies at T_{trip} .

9 Conclusion

It is shown in this comment that the quantity conserved in R15 is "MSE+CAPE". The sign of the CAPE in R15 and in the title of the paper should thus be changed.

It is shown that the moist-air entropy potential temperature $\theta_s = \exp[(s - s_{ref})/c_{pd}]$ defined in M11 is an accurate alternative adiabatically conserved variable.

This comment further demonstrates that $\Delta(\text{MSE})_{\text{R15}}$, the potential temperature θ_e and the associated moist-air entropy $(s)_{\text{R15}}$ are not accurate enough for describing the realistic pseudo-adiabatic conditions or entrainment processes mentioned in the conclusion of R15. In particular, a term depending on an arbitrary choice of reference entropy is missing.

It is demonstrated that θ_s is the only measurement of the moist-air entropy valid in all circumstances, namely for either under-saturated or saturated conditions (over liquid water or ice) and for either adiabatic or pseudo-adiabatic profiles. It may thus be important to explain in more detail here why we must all apply the third law of thermodynamics in atmospheric science.

In fact, the main problem associated with computations of moist-air entropy has already been analyzed in Richardson (1922, p.158-160). Richardson stated that the most natural way of reckoning the entropy of the water substance would be to take it as zero at the absolute zero of temperature.

However, Richardson recalled that it was formerly supposed that the presence of T in the denominator of the integral which gives the entropy $ds = c_p(T) dT/T$ would make the integral have an infinity where T = 0. The advice of Richardson was to take into account the measurements of Nernst and others who showed that $c_p(T)$ of a solid tends to zero at T = 0 in such a way that the entropy remains finite there.

This corresponds to the so-called Debye's law, which says that $c_p(T) \approx aT^3$ is proportional to T^3 at law temperature and for all solids. Accordingly, the equation for entropy can be written as $ds \approx aT^2 dT$, which integrates into $s(T) \approx aT^3/3 + s_0$, where s_0 is a constant of integration. The entropy of a solid at T = 0 K is thus equal to $s(0) = s_0$ and s(T) is well-definite if s_0 can be determined.

Richardson added that, as there is an arbitrary constant of integration in the entropy, we must ask what would be the effect of an increase in this constant, and approximations are not here permissible, for the constant might be made indefinitely large. This problem can be solved by using the third law of thermodynamics, which states that the entropy is zero for the most stable crystalline form of the substance at absolute zero temperature. This means that $s_0 = 0$ and thus $s(T) \approx a T^3/3$ for all solids, with "a" a constant depending on the solid to be considered.

It is worth highlighting the advice of Richardson: the third law must not be applied to liquids or gases, only to the more stable solid state at 0 K. This explains why the criticisms about the third law published in Appendix A of Pauluis et al. (2010) are not valid, since they wrongly argued that the term $\ln(T)$ would be infinite at 0 K for a perfect gas. In fact, Debye's law is well defined and can indeed be considered for all solids, leading to finite values of entropy for all atmospheric species (N₂, O₂, H₂O, Ar, CO₂, ...).

Richardson was not able to continue accurate computations of moist-air entropy in 1922, simply because values of $c_p(T)$ were not available at that time for all substances and for an absolute temperature varying from zero to 350 K. These measurements were made

later, during the 1930's, for all atmospheric species and by using the magnetic refrigeration method to attain extremely low temperatures, far below 1 K (Giauque, 1949), thus resolving the Debye's domain close to 0 K.

Nowadays, the third law of thermodynamics (Planck, 1917; Abriata and Laughlin, 2004; Klimenko, 2012) is considered to have been fully proved as a result of Giauque's work (see the Nobel award ceremony presentation speech by Tiselius, 1949), since Giauque's measurements lead to accurate calculations of chemical affinities and to relevant predictions of the result of all chemical reactions from thermodynamic determinations of absolute entropies.

Indeed, Tiselius clearly explains that the existence or nonexistence of chemical reactions depends on the difference in free enthalpy (or Gibbs' function), with differences in entropy to be computed with values obtained from the third law, and without any other arbitrary choices such as those chosen in Romps (2008) and retained in R15 or those previously chosen in Emanuel (1994) or Pauluis et al. (2010).

References

Abriata, J. P., and D. E. Laughlin, 2004: The third law of thermodynamics and low temperature phase stability. *Progress in Materials Science*, **49** (3-4), 367–387, doi:10.1016/S0079-6425(03) 00030-6, URL http://oldneon.materials.cmu.edu/laughlin/pdf/334.pdf.

Ambaum, M. H. P., 2010: Thermal physics of the atmosphere, 1–256. Wiley-Blackwell. John Willey and sons.

Bejan, A., 1988: Advanced engineering thermodynamics. A Wiley-Interscience publication. John Wiley and Sons, New-York.

Betts, A. K., 1974: Further comments on "a comparison of the equivalent potential temperature and the static energy". *J. Atmos. Sci.*, **31 (6)**, 1713–1715, doi:10.1175/1520-0469(1974) 031(1713:FCOCOT)2.0.CO;2.

de Groot, S., and P. Mazur, 1984: *Non-equilibrium Thermodynamics*. Dover Publications, Incorporated, 1-528 pp.

Durran, D. R., and J. B. Klemp, 1982: On the effects of moisture on the Brunt-Väisälä frequency.

- J. Atmos. Sci., **39** (**10**), 2152–2158, doi:10.1175/1520-0469(1982)039 \langle 2152:OTEOMO \rangle 2.0.CO;2.
- Emanuel, K., 1994: Atmospheric convection, 1–580. Oxford University Press, Incorporated.
- Geleyn, J.-F., and P. Marquet, 2012: Moist-entropic vertical adiabatic lapse rates: the standard cases and some lead towards inhomogeneous conditions. Research Activities in Atmospheric and Oceanic Modelling. WRCP-WGNE Blue-Book, section 4, 3–4, URL http://arxiv.org/abs/1401.2383, http://www.wcrp-climate.org/WGNE/BlueBook/2012/chapters/BB_12_S4.pdf.
- Giauque, W. F., 1949: Some consequences of low temperature research in chemical thermodynamics. Nobel lectures, chemistry 1942-1962, Elsevier Publishing Company, Amsterdam, 1964, 227-250, URL http://www.nobelprize.org/nobel_prizes/chemistry/laureates/1949/giauque-lecture.pdf, http://www.nobelprize.org/nobel_prizes/chemistry/laureates/1949/press.html.
- Hauf, T., and H. Höller, 1987: Entropy and potential temperature. *J. Atmos. Sci.*, **44 (20)**, 2887–2901, doi:10.1175/1520-0469(1987)044 \langle 2887:EAPT \rangle 2.0.CO;2.
- Klimenko, A. Y., 2012: Teaching the third law of thermodynamics. *The Open Thermodynamics Journal*, **6**, 1–14, doi:10.2174/1874396X01206010001, URL http://arxiv.org/abs/1208.4189.
- Madden, R. A., and F. E. Robitaille, 1970: A comparison of the equivalent potential temperature and the static energy. *J. Atmos. Sci.*, **27** (2), 327–329, doi:10.1175/1520-0469(1970) 027(0327:ACOTEP)2.0.CO;2.
- Marquet, P., 1993: Exergy in meteorology: definition and properties of moist available enthalpy. *Quart. J. Roy. Meteorol. Soc.*, **119** (**511**), 567–590, doi: 10.1002/qj.49711951112.
- Marquet, P., 2011: (M11) Definition of a moist entropy potential temperature: application to FIRE-I data flights. *Quart. J. Roy. Meteorol. Soc.*, **137** (9), 768–791, doi:10.1002/qj.787, URL http://arxiv.org/abs/1401.1097.
- Marquet, P., 2015: (M15) On the computation of moist-air specific thermal enthalpy. Quart. J. Roy.

- Meteorol. Soc., **141** (686), 67–84, doi:10.1002/qj. 2335, URL http://arxiv.org/abs/1401.3125.
- Marquet, P., and J.-F. Geleyn, 2013: On a general definition of the squared Brunt-Väisälä frequency associated with the specific moist entropy potential temperature. *Quart. J. Roy. Meteorol. Soc.*, **139 (670)**, 85–100, doi:10.1002/qj.1957, URL http://arxiv.org/abs/1401.2379.
- Marquet, P., and J.-F. Geleyn, 2015: (MG15) Formulations of moist thermodynamics for atmospheric modelling. Parameterization of Atmospheric Convection. Vol II: Current Issues and New Theories, R. S. Plant, and J.-I. Yano, Eds., World Scientific, Imperial College Press, 221–274, doi:10.1142/9781783266913_0026, URL http://arxiv.org/abs/1510.03239, http://www.worldscientific.com/doi/abs/10.1142/9781783266913_0026.
- Mollier, R., 1927: The Mollier steam tables and diagrams (Extended to the critical pressure). Translated by Herbert Moss. Sir Isaac Pitman & sons, ltd., 1-53 pp.
- Pauluis, O., A. Czaja, and R. Korty, 2010: The global atmospheric circulation in moist isentropic coordinates. *J. Climate*, **23** (11), 3077–3093, doi: 10.1175/2009JCLI2789.1.
- Planck, M., 1917: Treatise on thermodynamics (Third edition). Translated by Alexander Ogg. Dover Publications, Inc., 1-297 pp., URL https://www3.nd.edu/~powers/ame.20231/planckdover.pdf.
- Richardson, L. F., 1922: Weather prediction by numerical process, 1–229. Cambridge University Press.
- Riehl, H., and J. S. Malkus, 1957: On the heat balance and maintenance of circulation in the trades. *Q.J.R. Meteorol. Soc.*, **83** (355), 21–29, doi:10.1002/qj. 49708335503.
- Riehl, H., and J. S. Malkus, 1958: On the heat balance in the equatorial trough zone. *Geophysica*, **6** (3-4), 503–538.
- Romps, D. M., 2008: The dry-entropy budget of a moist atmosphere. *J. Atmos. Sci.*, **65** (12), 3779–3799, doi:10.1175/2008JAS2679.1.
- Romps, D. M., 2015: (R15) MSE minus CAPE is the true conserved variable for an adiabatically lifted parcel. *J. Atmos. Sci.*, **72** (9), 3639–3646, doi: 10.1175/JAS-D-15-0054.1.

- Romps, D. M., and Z. Kuang, 2010: Do undiluted convective plumes exist in the upper tropical troposphere? *J. Atmos. Sci.*, **67 (2)**, 468–484, doi: 10.1175/2009JAS3184.1.
- Saunders, P. M., 1957: The thermodynamics of saturated air: A contribution to the classical theory. *Quart. J. Roy. Meteorol. Soc.*, **83** (357), 342–350, doi:10.1002/qj.49708335707.
- Tiselius, A., 1949: The Nobel prize in chemistry 1949. award ceremony speech. *Nobel Lectures, Chemistry 1942-1962*, Elsevier Publishing Company, Amsterdam, 1964, http://www.nobelprize.org/nobelprizes/chemistry/laureates/1949/press.html.