# Cosmological Hints of Modified Gravity?

Eleonora Di Valentino, <sup>1</sup> Alessandro Melchiorri, <sup>2</sup> and Joseph Silk<sup>1,3,4,5</sup>

<sup>1</sup>Institut d'Astrophysique de Paris (UMR7095: CNRS & UPMC- Sorbonne Universities), F-75014, Paris, France <sup>2</sup>Physics Department and INFN, Università di Roma "La Sapienza", Ple Aldo Moro 2, 00185, Rome, Italy <sup>3</sup>AIM-Paris-Saclay, CEA/DSM/IRFU, CNRS, Univ. Paris VII, F-91191 Gif-sur-Yvette, France <sup>4</sup>Department of Physics and Astronomy, The Johns Hopkins University Homewood Campus, Baltimore, MD 21218, USA <sup>5</sup>BIPAC, Department of Physics, University of Oxford, Keble Road, Oxford OX1 3RH, UK

The recent measurements of Cosmic Microwave Background temperature and polarization anisotropies made by the Planck satellite have provided impressive confirmation of the  $\Lambda$ CDM cosmological model. However interesting hints of slight deviations from  $\Lambda$ CDM have been found, including a 95% c.l. preference for a "modified gravity" structure formation scenario. In this paper we confirm the preference for a modified gravity scenario from Planck 2015 data, find that modified gravity solves the so-called  $A_{lens}$  anomaly in the CMB angular spectrum, and constrains the amplitude of matter density fluctuations to  $\sigma_8 = 0.815^{+0.032}_{-0.048}$ , in better agreement with weak lensing constraints. Moreover, we find a lower value for the reionization optical depth of  $\tau = 0.059 \pm 0.020$  (to be compared with the value of  $\tau = 0.079 \pm 0.017$  obtained in the standard scenario), more consistent with recent optical and UV data. We check the stability of this result by considering possible degeneracies with other parameters, including the neutrino effective number, the running of the spectral index and the amount of primordial helium. The indication for modified gravity is still present at about 95% c.l., and could become more significant if lower values of  $\tau$  were to be further confirmed by future cosmological and astrophysical data.

## PACS numbers: 98.80.-k 95.85.Sz, 98.70.Vc, 98.80.Cq

#### I. INTRODUCTION

The recent measurements of Cosmic Microwave Background (CMB) anisotropies by the Planck satellite experiment [1, 2] have fully confirmed, once again, the expectations of the standard cosmological model based on cold dark matter, inflation and a cosmological constant.

While the agreement is certainly impressive, some hints for deviations from the standard scenario have emerged that certainly deserve further investigation. In particular, an interesting hint for "modified gravity" (MG hereafter), i.e. a deviation of the growth of density perturbations from that expected under General Relativity (GR hereafter), has been reported in [3] using a phenomenological parametrization to characterize non-standard metric perturbations.

In past years, several authors (see e.g. [3–17]) have constrained possible deviations of the evolution of perturbations with respect to the  $\Lambda \mathrm{CDM}$  model, by parametrizing the gravitational potentials  $\Phi$  and  $\Psi$  and their linear combinations. Considering the parameter  $\Sigma$ , that modifies the lensing/Weil potential given by the sum of the Newtonian and curvature potentials  $\Psi + \Phi$ , the analysis of [3] reported the current value of  $\Sigma_0 - 1 = 0.28 \pm 0.15$  at 68% from Planck CMB temperature data, i.e. a deviation from the expected GR null value at about two standard deviations. The discrepancy with GR increases when weak lensing data is included, bringing the constrained value to  $\Sigma_0 - 1 = 0.34^{+0.17}_{-0.14}$  (again, see [3]).

This result is clearly interesting and should be further investigated. Small systematics may still certainly be present in the data and a further analysis, expected by 2016, from the Planck collaboration could solve the issue.

In the meantime, it is certainly timely to independently reproduce the result presented in [3] and to investigate its robustness, especially in view of other anomalies and tensions currently present in cosmological data.

Indeed, another anomaly seems to be suggested by the Planck data, i.e. the amplitude of gravitational lensing in the angular spectra. This quantity, parametrized by the lensing amplitude  $A_{\rm lens}$  as firstly introduced in [18], is also larger than expected at the level of two standard deviations. The Planck+LowP analysis of [2] reports the value of  $A_{\rm lens} = 1.22 \pm 0.10$  at 68% c.l.. This anomaly persists even when considering a significantly extended parameter space as shown in [19]. It is therefore mandatory to check if this deviation is in some way connected with the " $\Sigma_0$ " anomaly performing an analysis by varying both parameters at the same time. This has been suggested but not actually done in [3].

Moreover, some mild tension seems also to be present between the large angular scale Planck LFI polarization data (that, alone, provides a constraint on the optical depth  $\tau=0.067\pm0.023$  [2]) and the Planck HFI small-scale temperature and polarization data that, when combined with large-scale LFI polarization, shifts the constraint to  $\tau=0.079\pm0.017$  [2]. Since the Planck constraints on  $\tau$  are model-dependent, is meaningful to check if the assumption of MG could, at least partially, resolve the " $\tau$ " tension.

Another tension concerns the amplitude of the r.m.s. density fluctuations on scales of 8 Mpc  $h^{-1}$ , the so-called  $\sigma_8$  parameter. The constraints on  $\sigma_8$  derived by the Planck data under the assumption of GR and  $\Lambda$ -CDM are in tension with the same quantity observed by low redshift surveys based on clusters counts, lensing and

redshift-space distortions (see e.g. [20] and [2]). This tension appears most dramatic when considering the weak lensing measurements provided by the CFHTLenS survey (see discussion in [3]), which prefer lower values of  $\sigma_8$  with respect to those obtained by Planck. Several solutions to this mild tension have been proposed, including dynamical dark energy [21], decaying dark matter [22], ultralight axions [23], and voids [24]. It is therefore timely to further check if the " $\sigma_8$  tension" could be reconciled by assuming MG. This approach has already been suggested, for example, by [17].

Finally, there are also extra parameters such as the running of the spectral index  $dn_S/dlnk$ , the neutrino effective number  $N_{eff}$  (see e.g. [25]), and the helium abundance  $Y_p$  (see e.g. [26]) that could be varied and that could in principle be correlated with MG. Since the values of these parameters derived under  $\Lambda$ -CDM (see [2]) are consistent with standard expectations, it is crucial to investigate whether the inclusion of MG could change these conclusions.

This paper is organized as follows: in the next section we describe the MG parametrization that we consider, while in Section III we describe the data analysis method adopted. In Section IV, we present our results and in Section V we derive our conclusions.

#### II. PERTURBATION EQUATIONS

Let us briefly explain here how MG is implemented in our analysis, discussing the relevant equations. Assuming a flat universe, we can write the line element of the Friedmann-Lemaitre-Robertson-Walker (FLRW) metric in the conformal Newtonian gauge as:

$$ds^{2} = a(\tau)^{2} [-(1+2\Psi)d\tau^{2} + (1-2\Phi)dx^{i}dx_{i}], \qquad (1)$$

where a is the scale factor,  $\tau$  is the conformal time,  $\Psi$  is the Newton's gravitational potential, and  $\Phi$  the space curvature <sup>1</sup>.

Given the line element of the Eq. 1, we can use a phenomenological parametrization of the gravitational potentials  $\Psi$  and  $\Phi$  and their combinations. We consider the parametrization used in the publicly available code MGCAMB [29, 30], introducing the scale-dependent function  $\mu(k,a)$ , that modifies the Poisson equation for  $\Psi$ :

$$k^2\Psi = -4\pi G a^2 \mu(k, a) \rho \Delta \,, \tag{3}$$

where  $\rho$  is the dark matter energy density,  $\Delta$  is the comoving density perturbation. Furthermore one can consider the function  $\eta(k, a)$ , that takes into account the

$$ds^{2} = a(\tau)^{2} \left[ -d\tau^{2} + (\delta_{ij} + h_{ij}) dx^{i} dx^{j} \right], \qquad (2)$$

where  $h_{ij}$  are defined as in [28].

presence of a non-zero anisotropic stress:

$$\eta(k,a) = \frac{\Phi}{\Psi} \,. \tag{4}$$

We can then easily introduce the function  $\Sigma(k, a)$ , which modifies the lensing/Weyl potential  $\Phi+\Psi$  in the following way:

$$-k^{2}(\Phi + \Psi) \equiv 8\pi G a^{2} \Sigma(k, a) \rho \Delta, \qquad (5)$$

and that can be obtained directly from  $\mu(k,a)$  and  $\eta(k,a)$  as

$$\Sigma = \frac{\mu}{2}(1+\eta). \tag{6}$$

Of course, if we have GR then  $\mu = \eta = \Sigma = 1$ .

It is now useful to give an expression for  $\mu$  and  $\eta$ . Following Ref.[3], we parametrize  $\mu$  and  $\eta$  as:

$$\mu(k,a) = 1 + f_1(a) \frac{1 + c_1(\lambda H/k)^2}{1 + (\lambda H/k)^2}; \tag{7}$$

$$\eta(k,a) = 1 + f_2(a) \frac{1 + c_2(\lambda H/k)^2}{1 + (\lambda H/k)^2},$$
(8)

where  $H = \dot{a}/a$  is the Hubble parameter,  $c_1$  and  $c_2$  are constants and  $f_i(a)$  is given by:

$$f_{\rm i}(a) = E_{\rm ii}\Omega_{\rm DE}(a),$$
 (9)

where  $E_{ii}$  are, again, constants and  $\Omega_{\rm DE}(a)$  is the dark energy density parameter. Following to the Ref. [3], we consider the scale independent parametrization, in which  $c_1 = c_2 = 1$ . In other words, we modify the publicly available code MGCAMB [29, 30], by substituting to the original  $\mu$  and  $\eta$ , the following parametrizations:

$$\mu(k,a) = 1 + E_{11}\Omega_{\rm DE}(a);$$
 (10)

$$\eta(k,a) = 1 + E_{22}\Omega_{\rm DE}(a).$$
(11)

A detection of  $E_{ii} \neq 0$  would therefore be an hint for a departure of the evolution of density perturbations from GR.

# III. METHOD

We consider flat priors listed in Table I on all the parameters that we are constraining. They are: the six parameters of the  $\Lambda$ CDM model, i.e. the Hubble constant  $H_0$ , the baryon  $\Omega_b h^2$  and cold dark matter  $\Omega_c h^2$  energy densities, the primordial amplitude and spectral index of scalar perturbations,  $A_s$  and  $n_s$  respectively, (at pivot scale  $k_0 = 0.05hMpc^{-1}$ ), and the reionization optical depth  $\tau$ ; the constant parameters of MG,  $E_{11}$  and  $E_{22}$ ; the several extensions to  $\Lambda$ CDM model. In particular we vary the neutrino effective number  $N_{\rm eff}$  (see e.g. [25]), the running of the scalar spectral index  $dn_s/dlnk$ ,

<sup>&</sup>lt;sup>1</sup> In the synchronous gauge, that is the one adopted in boltzmann codes as CAMB [27], we have:

Parameter	Prior
$\Omega_{ m b} h^2$	[0.005, 0.1]
$\Omega_{ m c} h^2$	[0.001, 0.99]
$\Theta_{\mathrm{s}}$	[0.5, 10]
au	[0.01, 0.8]
$n_s$	[0.8, 1.2]
$\log[10^{10}A_s]$	[2, 4]
$E_{11}$	[-1, 3]
$E_{22}$	[-1.4, 5]
$\frac{dn_s}{dlnk}$	[-1,1]
$N_{ m eff}$	[0.05, 10]
$A_{ m lens}$	[0,10]
$Y_P$	[0.1, 0.5]

TABLE I: External flat priors on the cosmological parameters assumed in this paper.

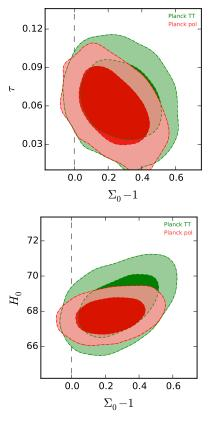


FIG. 1: Constraints at 68% and 95% confidence levels on the  $\Sigma_0-1$  vs  $\tau$  plane (top panel) and on the  $\Sigma_0-1$  vs  $H_0$  plane (bottom panel) from the Planck TT and Planck pol datasets. The 6 parameters of the  $\Lambda$ CDM model are varied. Notice that  $\Sigma_0$  is different from one (dashed vertical line) at about 95% confidence level. A small degeneracy is present between  $\Sigma_0$  and  $\tau$ : smaller optical depths are more compatible with the data if  $\Sigma_0$  is larger than one (see top panel). Another degeneracy is present with the Hubble constant: larger values of the Hubble constant are more compatible with the considered data in case of  $\Sigma_0$  different from one (bottom panel).

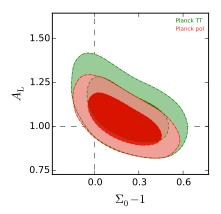


FIG. 2: Constraints at 68% and 95% confidence levels on the  $\Sigma_0-1$  vs  $A_{\rm lens}$  plane from the Planck TT and Planck pol datasets. A strong degeneracy is present between  $\Sigma_0$  and  $A_{\rm lens}$ : larger values of  $A_{\rm lens}$  are more compatible with the data if  $\Sigma_0$  is smaller than one.

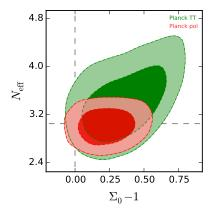


FIG. 3: Constraints at 68% and 95% confidence levels on the  $\Sigma_0-1$  vs  $N_{\rm eff}$  plane from the Planck TT and Planck polarization datasets. Notice that  $\Sigma_0$  is different from unity (dashed vertical line) at about the 95 % confidence level. A small direction of degeneracy is present between  $\Sigma_0$  and  $N_{\rm eff}$ : larger  $N_{\rm eff}$  are more compatible with the data if  $\Sigma_0$  is larger than one in case of the Planck TT dataset.

the primordial Helium abundance  $Y_P$  and the lensing amplitude in the angular power spectra  $A_{\rm lens}$ . We also vary foreground parameters following the same method of [31] and [2].

We constrain these cosmological parameters by using recent cosmological datasets. First of all, we consider the full Planck 2015 release on temperature and polarization CMB angular power spectra, including the large angular scale temperature and polarization measurement by the Planck LFI experiment and the small-scale temperature and polarization spectra by Planck HFI. We refer to the Planck HFI small angular scale temperature data plus large angular scale Planck LFI temperature and polarization data as  $Planck\ TT$ , while when we include small angular scale polarization from Planck HFI as  $Planck\ pol$ 

	Planck TT	$Planck\ TT\ +\ WL$	Planck TT + lensing	Planck pol	Planck pol $+$ WL	Planck pol + lensing
$E_{11}$	$0.08^{+0.33}_{-0.72}$	$-0.18^{+0.19}_{-0.49}$	$0.08^{+0.34}_{-0.59}$	$0.06^{+0.33}_{-0.66}$	$-0.21^{+0.19}_{-0.45}$	$0.08^{+0.35}_{-0.54}$
$E_{22}$	$1.0^{+1.3}_{-1.6}$	$1.9_{-1.0}^{+1.4}$	$0.4^{+0.9}_{-1.4}$	$0.9^{+1.2}_{-1.5}$	$1.7^{+1.3}_{-1.0}$	$0.4^{+0.8}_{-1.3}$
$\mu_0 - 1$	$0.05^{+0.23}_{-0.50}$	$-0.13^{+0.13}_{-0.35}$	$0.05^{+0.24}_{-0.41}$	$0.04^{+0.23}_{-0.45}$	$-0.15_{-0.32}^{+0.13}$	$0.05^{+0.24}_{-0.38}$
$\eta_0 - 1$	$0.7^{+0.9}_{-1.2}$	$1.3^{+1.0}_{-0.7}$	$0.31^{+0.61}_{-0.94}$	$0.6^{+0.8}_{-1.0}$	$1.20^{+0.91}_{-0.68}$	$0.26^{+0.56}_{-0.86}$
$\Sigma_0 - 1$	$0.28 \pm 0.15$	$0.34^{+0.16}_{-0.15}$	$0.11^{+0.09}_{-0.12}$	$0.23 \pm 0.13$	$0.27 \pm 0.13$	$0.10^{+0.09}_{-0.11}$
$\Omega_{ m b} h^2$	$0.02251 \pm 0.00027$	$0.02263 \pm 0.00026$	$0.02238 \pm 0.00024$	$0.02237 \pm 0.00017$	$0.02243 \pm 0.00017$	$0.02233 \pm 0.00016$
$\Omega_{\rm c} h^2$	$0.1175 \pm 0.0024$	$0.1159 \pm 0.0022$	$0.1171 \pm 0.0021$	$0.1188 \pm 0.0016$	$0.1180 \pm 0.0015$	$0.1185 \pm 0.0014$
$H_0$	$68.5 \pm 1.1$	$69.2 \pm 1.1$	$68.47 \pm 0.99$	$67.78 \pm 0.71$	$68.15 \pm 0.69$	$67.83 \pm 0.66$
au	$0.065 \pm 0.021$	$0.061^{+0.020}_{-0.023}$	$0.050\pm0.019$	$0.059 \pm 0.020$	$0.054 \pm 0.019$	$0.045\pm0.017$
$n_s$	$0.9712 \pm 0.0071$	$0.9754 \pm 0.0067$	$0.9706 \pm 0.0062$	$0.9668 \pm 0.0051$	$0.9689 \pm 0.0050$	$0.9668 \pm 0.0047$
$\sigma_8$	$0.816^{+0.034}_{-0.052}$	$0.787^{+0.022}_{-0.039}$	$0.802^{+0.033}_{-0.039}$	$0.815^{+0.032}_{-0.048}$	$0.788^{+0.021}_{-0.035}$	$0.803 \pm 0.031$

TABLE II: Constraints at 68% c.l. on the cosmological parameters assuming modified gravity (parametrized by  $E_{11}$  and  $E_{22}$ ) and varying the 6 parameters of the standard  $\Lambda$ CDM model.

(see [31]). We also use information on CMB lensing from Planck trispectrum data (see [32]) and we refer to this dataset as *lensing*. Finally, we consider the weak lensing galaxy data from the CFHTlens [33] survey with the priors and conservative cuts to the data as described in [2] and we refer to this dataset as WL.

To perform the analysis, we use our modified version, according to the Eqs. 10, of the publicly available code MGCAMB [29, 30] that modifies the original publicly code CAMB [27] implementing the pair of functions  $\mu(a,k)$  and  $\eta(a,k)$ , as defined in [30]. This code has been developed and tested in a completely independent way to the one used in [3].

We integrate MGCAMB in the latest July 2015 version of the publicly available Monte Carlo Markov Chain package cosmomc [34] with a convergence diagnostic based on the Gelman and Rubin statistic. This version includes the support for the Planck data release 2015 Likelihood Code [31] (see http://cosmologist.info/cosmomc/) and implements an efficient sampling using the fast/slow parameter decorrelations [35].

## IV. RESULTS

We first report the results assuming a modified gravity scenario parametrized by  $\eta$  and  $\mu$  and varying only the 6 parameters of the standard  $\Lambda$ CDM model. The

constraints on the several parameters are reported in Table II. When comparing the first and second column of our table, we see a complete agreement with the results presented in the first and third column of Table 6 of [3]. Namely we find evidence at  $\sim 95\%$  c.l. for  $\Sigma_0-1$  different from zero for the Planck TT dataset, and this indication is further confirmed when the WL dataset is included.

As fully discussed in [31], the Planck polarization HFI data at small angular scales fails to satisfy some of the internal checks in the data analysis pipeline. The results obtained by the inclusion of this dataset should therefore be considered as preliminary. We report the constraints from the Planck pol dataset in columns 4-6 in Table II. As we can see, the small angular scale HFI polarization data improves the constraints on  $\Sigma_0$ , also slightly shifting its value towards a better compatibility with standard  $\Lambda$ CDM. We can see however that the inclusion of small angular scale polarization does not alter substantially the conclusions obtained when using just the Planck TT dataset.

Considering just the Planck TT dataset, it is interesting to note that in this modified gravity scenario, the Hubble constant is constrained to be  $H_0 = 68.5 \pm 1.1$  at 68% c.l., i.e. a value significantly larger than the  $H_0 = 67.3 \pm 0.96$  at 68% c.l. reported by the Planck collaboration assuming  $\Lambda$ CDM. Combining the Planck TT dataset with the HST prior of  $H_0 = 73.8 \pm 2.4$  from [40] we found indeed an increased evidence for MG, with

	Planck TT	Planck TT + WL	Planck TT + lensing	Planck pol	Planck pol + WL	Planck pol + lensing
$E_{11}$	$0.06^{+0.33}_{-0.65}$	$-0.15^{+0.22}_{-0.51}$	$0.08^{+0.33}_{-0.63}$	$0.07^{+0.33}_{-0.62}$	$-0.18^{+0.21}_{-0.47}$	$0.06^{+0.33}_{-0.63}$
$E_{22}$	$0.8^{+1.1}_{-1.7}$	$1.4^{+1.4}_{-1.3}$	$0.8^{+1.0}_{-1.5}$	$0.7^{+1.0}_{-1.6}$	$1.4\pm1.2$	$0.8^{+1.1}_{-1.6}$
$\mu_0 - 1$	$0.04^{+0.23}_{-0.46}$	$-0.10^{+0.15}_{-0.36}$	$0.06^{+0.23}_{-0.44}$	$0.05^{+0.23}_{-0.43}$	$-0.12^{+0.15}_{-0.33}$	$0.04^{+0.22}_{-0.44}$
$\eta_0 - 1$	$0.6^{+0.7}_{-1.2}$	$1.0_{-0.9}^{+1.0}$	$0.5^{+0.7}_{-1.1}$	$0.5^{+0.7}_{-1.1}$	$0.95 \pm 0.81$	$0.6^{+0.7}_{-1.1}$
$\Sigma_0 - 1$	$0.21^{+0.16}_{-0.21}$	$0.22^{+0.17}_{-0.22}$	$0.21^{+0.15}_{-0.17}$	$0.19^{+0.14}_{-0.18}$	$0.20^{+0.14}_{-0.18}$	$0.22^{+0.14}_{-0.16}$
$\Omega_{ m b} h^2$	$0.02259 \pm 0.00029$	$0.02273 \pm 0.00028$	$0.02231 \pm 0.00026$	$0.02239 \pm 0.00017$	$0.02246 \pm 0.00017$	$0.02229 \pm 0.00016$
$\Omega_{\rm c} h^2$	$0.1169 \pm 0.0025$	$0.1152 \pm 0.0023$	$0.1180 \pm 0.0025$	$0.1187 \pm 0.0016$	$0.1177 \pm 0.0015$	$0.1191 \pm 0.0015$
$H_0$	$68.8 \pm 1.2$	$69.6 \pm 1.1$	$68.1 \pm 1.2$	$67.82 \pm 0.73$	$68.26 \pm 0.69$	$67.59 \pm 0.70$
au	$0.059^{+0.021}_{-0.023}$	$0.054 \pm 0.021$	$0.059\pm0.021$	$0.056 \pm 0.020$	$0.049^{+0.019}_{-0.022}$	$0.057\pm0.021$
$n_s$	$0.9730 \pm 0.0073$	$0.9772 \pm 0.0068$	$0.9687 \pm 0.0070$	$0.9671 \pm 0.0050$	$0.9694 \pm 0.0049$	$0.9656 \pm 0.0049$
$\sigma_8$	$0.807^{+0.033}_{-0.049}$	$0.782^{+0.025}_{-0.038}$	$0.813^{+0.033}_{-0.046}$	$0.813^{+0.032}_{-0.044}$	$0.786^{+0.023}_{-0.035}$	$0.814^{+0.031}_{-0.046}$
$A_{\rm lens}$	$1.09^{+0.10}_{-0.13}$	$1.13^{+0.10}_{-0.14}$	$0.924^{+0.065}_{-0.089}$	$1.04_{-0.10}^{+0.08}$	$1.07^{+0.09}_{-0.11}$	$0.914^{+0.062}_{-0.078}$

TABLE III: Constraints at 68% c.l. on the cosmological parameters assuming modified gravity (parametrized by  $E_{11}$  and  $E_{22}$ ) and varying the 6 parameters of the standard  $\Lambda$ CDM model plus  $A_{lens}$ .

$$\Sigma_0 - 1 = 0.33^{+0.18}_{-0.15}$$
 at 68% c.l..

Moreover, the amplitude of the r.m.s. mass density fluctuations  $\sigma_8$  in our modified gravity scenario is constrained to be  $\sigma_8 = 0.816^{+0.034}_{-0.052}$  at 68% c.l., i.e. a value significantly weaker (and shifted towards smaller values) than the value of  $\sigma_8 = 0.829 \pm 0.014$  at 68% c.l. reported by the Planck collaboration again under  $\Lambda \text{CDM}$  assumption.

Considering the Planck pol dataset, the value of the optical depth is also significantly smaller in the MG scenario  $(\tau = 0.059 \pm 0.020 \text{ at } 68\% \text{ c.l.})$  respect to the value obtained under standard  $\Lambda$ CDM model of  $\tau = 0.078 \pm 0.019$ at 68% c.l., i.e. reducing the tension with the Planck LFI large angular scale polarization constraint. Interestingly, a smaller value for the optical depth of  $\tau \sim 0.05$  is in better agreement with recent optical and UV astrophysical data (see e.g. [41–43]) and the reionization scenarios presented in [45]. A value of  $\tau > 0.07$  could imply unexpected properties for high-redshift galaxies. Assuming an external gaussian prior of  $\tau = 0.05 \pm 0.01$  (at 68 % c.l..) as in [45] that would consider in a conservative way reionization scenarios where the star formation rate density rapidly declines after redshift  $z \sim 8$  as suggested by [44], we find that the Planck TT dataset provides the constraint  $\Sigma_0 - 1 = 0.30 \pm 0.14$  at 68% c.l., i.e. further improving current hints of MG. In this respect, future,

improved, constraints on the value of  $\tau$  from large-scale polarization measurements as expected from the Planck HFI experiment will obviously provide valuable information

The degeneracies between  $\Sigma_0$ ,  $H_0$  and  $\tau$  can be clearly seen in Figure 1 where we show the constraints at 68% and 95% confidence levels on the  $\Sigma_0 - 1$  vs  $\tau$  plane (top panel) and on the  $\Sigma_0 - 1$  vs  $H_0$  plane (bottom panel) from the Planck TT and Planck pol datasets. As we can see, a degeneracy is present between  $\Sigma_0 - 1$  and  $\tau$ : smaller optical depths are more compatible with the data if  $\Sigma_0$  is larger than one (see top panel). As discussed, a second degeneracy is present with the Hubble constant: larger values of the Hubble constant are more compatible with the considered data in case of  $\Sigma_0$  different from one (Bottom Panel).

As already noticed in [3] and as we will discuss in the next paragraph, the indication for MG from the Planck data is strictly connected with the  $A_{\rm lens}$  anomaly, i.e. with the fact that Planck angular spectra show "more lensing" than expected in the standard scenario. It is therefore not a surprise that when the Planck lensing data (obtained from a trispectrum analysis) that is on the contrary fully compatible with the standard expectations is included in the analysis the indication for modified gravity is significantly reduced to less than one standard

	Planck TT	Planck TT + WL	Planck TT + lensing	Planck pol	Planck pol + WL	Planck pol + lensing
$E_{11}$	$0.07^{+0.31}_{-0.73}$	$-0.13^{+0.20}_{-0.58}$	$0.09^{+0.35}_{-0.64}$	$0.07^{+0.34}_{-0.66}$	$-0.21^{+0.19}_{-0.48}$	$0.08^{+0.34}_{-0.53}$
$E_{22}$	$1.3\pm1.4$	$2.1_{-1.0}^{+1.8}$	$0.5^{+0.9}_{-1.5}$	$0.9^{+1.2}_{-1.5}$	$1.75^{+1.4}_{-1.0}$	$0.4_{-1.2}^{+0.8}$
$\mu_0 - 1$	$0.05^{+0.22}_{-0.53}$	$-0.09^{+0.15}_{-0.43}$	$0.06^{+0.25}_{-0.45}$	$0.05^{+0.23}_{-0.45}$	$-0.15^{+0.13}_{-0.33}$	$0.06^{+0.24}_{-0.37}$
$\eta_0 - 1$	$0.96 \pm 1.1$	$1.5^{+1.3}_{-0.8}$	$0.3_{-1.1}^{+0.6}$	$0.59^{+0.8}_{-1.0}$	$1.22^{+0.96}_{-0.69}$	$0.24^{+0.56}_{-0.83}$
$\Sigma_0 - 1$	$0.36 \pm 0.18$	$0.45^{+0.21}_{-0.17}$	$0.12^{+0.09}_{-0.14}$	$0.23^{+0.13}_{-0.15}$	$0.28^{+0.13}_{-0.15}$	$0.10^{+0.09}_{-0.10}$
$\Omega_{ m b} h^2$	$0.02294^{+0.00049}_{-0.00063}$	$0.02328^{+0.00048}_{-0.00063}$	$0.02252^{+0.00036}_{-0.00043}$	$0.02234 \pm 0.00025$	$0.02244 \pm 0.00026$	$0.02224 \pm 0.00024$
$\Omega_{\rm c} h^2$	$0.1202 \pm 0.0041$	$0.1210^{+0.0041}_{-0.0046}$	$0.1185 \pm 0.0039$	$0.1184 \pm 0.0030$	$0.1181 \pm 0.0030$	$0.1173 \pm 0.0030$
$H_0$	$72.0_{-4.8}^{+3.5}$	$74.7^{+3.5}_{-4.9}$	$69.7^{+2.6}_{-3.2}$	$67.6 \pm 1.6$	$68.2^{+1.6}_{-1.8}$	$67.1 \pm 1.5$
au	$0.072^{+0.023}_{-0.026}$	$0.073 \pm 0.024$	$0.052^{+0.020}_{-0.025}$	$0.059^{+0.018}_{-0.021}$	$0.053^{+0.019}_{-0.021}$	$0.044^{+0.016}_{-0.019}$
$n_s$	$0.990^{+0.020}_{-0.025}$	$1.004^{+0.019}_{-0.025}$	$0.977^{+0.015}_{-0.017}$	$0.9655 \pm 0.0097$	$0.969 \pm 0.010$	$0.9625 \pm 0.0092$
$\sigma_8$	$0.827^{+0.033}_{-0.062}$	$0.812^{+0.028}_{-0.054}$	$0.808^{+0.035}_{-0.048}$	$0.814^{+0.032}_{-0.049}$	$0.788^{+0.022}_{-0.038}$	$0.799^{+0.031}_{-0.037}$
$N_{ m eff}$	$3.41^{+0.36}_{-0.46}$	$3.63^{+0.35}_{-0.48}$	$3.19^{+0.30}_{-0.34}$	$3.02 \pm 0.20$	$3.06 \pm 0.21$	$2.95 \pm 0.19$

TABLE IV: Constraints at 68% c.l. on the cosmological parameters assuming modified gravity (parametrized by  $E_{11}$  and  $E_{22}$ ) and varying the 6 parameters of the standard  $\Lambda$ CDM model plus  $N_{\rm eff}$ .

deviation, as we can see from the third column of Table II. On the other hand, when weak lensing data from the WL dataset is included, the indication for MG increases, with  $\Sigma_0 - 1$  larger than zero at more than 95% c.l..

In Tables III, IV, V, VI we report constraints assuming one single parameter extension to  $\Lambda$ CDM. In particular, we report constraints when adding as an extra parameter the lensing amplitude  $A_{\rm lens}$  (Table III), the neutrino effective number  $N_{\rm eff}$  (Table IV), the running of the scalar spectral index  $dn_S/dlnk$  (Table V) and, finally, the Helium abundance  $Y_P$  (Table VI).

As expected, there is a main degeneracy between the  $A_{\rm lens}$  parameter and  $\Sigma_0$ , as we can clearly see in Figure 2 where we report the 2D posteriors at 68% and 95% c.l. in the  $\Sigma_0-1$  vs  $A_{\rm lens}$  plane from the Planck TT and Planck pol datasets. In practice, the main effect of a modified gravity model is to enhance the lensing signal in the angular power spectrum. The same effect can be obtained by increasing  $A_{\rm lens}$  and some form of degeneracy is clearly expected between the two parameters. As we see from the results in Table III, the value of the  $A_{\rm lens}$  parameter, when MG is considered, is  $A_{\rm lens}=1.09^{+0.10}_{-0.13}$ , fully consistent with 1, while for the standard  $\Lambda$ CDM the constraint is  $A_{\rm lens}=1.224^{+0.11}_{-0.096}$  at 68% c.l.. When also varying  $A_{\rm lens}$  we found that the Planck pol datasets constraint the optical depth to  $\tau=0.056\pm0.020$  at 68%

c.l.

On the other hand, by looking at the results in Tables IV, V, VI we do not see a significant degeneracy between the MG parameters and the new extra parameters. A small degeneracy is however present between  $\Sigma_0$  and the effective neutrino number  $N_{\rm eff}$ . We see from Table IV that Planck TT data provides the constraint  $N_{\rm eff}=3.41^{+0.36}_{-0.46}$  at 68% c.l. that should be compared with  $N_{\rm eff} = 3.13^{+0.30}_{-0.34}$  at 68% c.l. from the same dataset but assuming the standard  $\Lambda$ CDM model. While the possibility of an unknown "dark radiation" component (i.e.  $N_{\rm eff} > 3.046$ , see e.g. [36–38]) is therefore more viable in a MG scenario, it is however important to note that when adding polarization data the constraint on the neutrino number is perfectly compatible with the expectations of the standard three neutrino framework. The constraints at 68% and 95% c.l. in the  $\Sigma_0 - 1$  vs  $N_{\rm eff}$  planes are reported in Figure 3.

We also consider the possibility of a running of the scalar spectral index  $dn_S/dlnk$ . Results are reported in Table V and we find no degeneracy with MG parameters. The Planck TT constraint of  $dn_S/dlnk = -0.0073^{+0.0097}_{-0.0086}$  at 68% c.l. is almost identical to the value  $dn_S/dlnk = -0.0084 \pm 0.0082$  at 68% c.l. obtained using the same dataset but assuming standard  $\Lambda$ CDM.

We also considered variations in the primordial he-

	Planck TT	Planck TT + WL	Planck TT + lensing	Planck pol	Planck pol + WL	Planck pol + lensing
$E_{11}$	$0.08^{+0.36}_{-0.79}$	$-0.21^{+0.20}_{-0.52}$	$0.05^{+0.34}_{-0.57}$	$0.06^{+0.34}_{-0.67}$	$-0.25^{+0.20}_{-0.43}$	$0.06^{+0.35}_{-0.53}$
$E_{22}$	$1.2^{+1.4}_{-1.9}$	$2.2^{+1.7}_{-1.1}$	$0.5^{+0.9}_{-1.3}$	$0.9^{+1.2}_{-1.6}$	$1.8^{+1.3}_{-1.0}$	$0.4^{+0.8}_{-1.2}$
$\mu_0 - 1$	$0.06^{+0.25}_{-0.55}$	$-0.15^{+0.14}_{-0.37}$	$0.03^{+0.24}_{-0.40}$	$0.04^{+0.24}_{-0.46}$	$-0.17^{+0.14}_{-0.30}$	$0.04^{+0.24}_{-0.36}$
$\eta_0 - 1$	$0.9^{+1.0}_{-1.3}$	$1.6^{+1.2}_{-0.8}$	$0.35^{+0.62}_{-0.94}$	$0.6^{+0.8}_{-1.1}$	$1.28^{+0.90}_{-0.69}$	$0.28^{+0.58}_{-0.85}$
$\Sigma_0 - 1$	$0.31 \pm 0.18$	$0.38^{+0.20}_{-0.18}$	$0.11^{+0.10}_{-0.13}$	$0.22^{+0.13}_{-0.15}$	$0.27 \pm 0.13$	$0.10^{+0.09}_{-0.11}$
$\Omega_{ m b} h^2$	$0.02267^{+0.00032}_{-0.00038}$	$0.02281^{+0.00033}_{-0.00039}$	$0.02238 \pm 0.00026$	$0.02238 \pm 0.00018$	$0.02243 \pm 0.00017$	$0.02232 \pm 0.00017$
$\Omega_{\rm c} h^2$	$0.1170 \pm 0.0027$	$0.1154 \pm 0.0024$	$0.1171 \pm 0.0021$	$0.1188 \pm 0.0016$	$0.1180 \pm 0.0015$	$0.1186 \pm 0.0015$
$H_0$	$68.8^{+1.3}_{-1.4}$	$69.6^{+1.2}_{-1.3}$	$68.5 \pm 1.0$	$67.76 \pm 0.72$	$68.12 \pm 0.70$	$67.80 \pm 0.66$
au	$0.068^{+0.022}_{-0.025}$	$0.064^{+0.021}_{-0.025}$	$0.051^{+0.019}_{-0.022}$	$0.060^{+0.019}_{-0.022}$	$0.054^{+0.020}_{-0.043}$	$0.045 \pm 0.017$
$n_s$	$0.9721 \pm 0.0076$	$0.9765 \pm 0.0073$	$0.9708 \pm 0.0064$	$0.9665 \pm 0.0051$	$0.9686 \pm 0.0051$	$0.9669 \pm 0.0050$
$\sigma_8$	$0.816^{+0.036}_{-0.059}$	$0.784^{+0.022}_{-0.042}$	$0.800^{+0.033}_{-0.038}$	$0.815^{+0.033}_{-0.048}$	$0.785^{+0.021}_{-0.034}$	$0.803^{+0.030}_{-0.036}$
$rac{dn_s}{dlnk}$	$-0.0073^{+0.0097}_{-0.0086}$	$-0.008^{+0.011}_{-0.009}$	$0.0002 \pm 0.0079$	$-0.0014 \pm 0.0072$	$-0.0005 \pm 0.0070$	$0.0016 \pm 0.0070$

TABLE V: Constraints at 68% c.l. on the cosmological parameters assuming modified gravity (parametrized by  $E_{11}$  and  $E_{22}$ ) and varying the 6 parameters of the standard  $\Lambda$ CDM model plus  $dn_S/dlnk$ .

lium abundance  $Y_P$  since it affects small angular scale anisotropies. Our results are in Table VI. The Planck TT constraint is found to be  $Y_P=0.258\pm0.023$  at 68% c.l., slightly larger than the standard  $\Lambda \mathrm{CDM}$  value of  $Y_p=0.252\pm0.021$  at 68% c.l. obtained using the same dataset. While a larger helium abundance is in better agreement with recent primordial helium measurements of [39], it is important to stress that the inclusion of polarization yields a constraint that is almost identical to the one obtained under  $\Lambda \mathrm{CDM}$ . The constraints at 68% and 95% c.l. in the  $\Sigma_0-1$  vs  $dn_S/dlnk$  and  $\Sigma_0-1$  vs  $Y_P$  planes are reported in Figure 4.

# V. CONCLUSIONS

In this paper, we have further investigated the current hints for a "modified gravity" scenario from the recent Planck 2015 data release. We have confirmed that the statistical evidence for these hints, assuming the conservative dataset of Planck TT, is, at most, at  $\sim 95\%$  c.l., i.e. not extremely significant. The statistical significance increases when combining the Planck datasets with the WL cosmic shear dataset. Indeed, the Planck dataset seems to provide lower values for the  $\sigma_8$  parameter with respect to those derived under the assumption of GR and

#### $\Lambda$ -CDM.

If future astrophysical or cosmological measurements will point towards a lower value of the optical depth of  $\tau \sim 0.05$  or of the r.m.s. amplitude of mass fluctuations of  $\sigma_8 \sim 0.78$  then the current hints for modified gravity could be further strenghtened.

However it also important to stress that when the CMB lensing likelihood is included in the analysis the statistical significance for MG simply vanishes.

We also investigated possible degeneracies with extra, non-standard parameters as the neutrino effective number, the running of the scalar spectral index and the primordial helium abundance showing that the results on these parameters assuming  $\Lambda {\rm CDM}$  are slightly changed when considering the Planck TT dataset. Namely, under modified gravity we have larger values for the neutrino effective number,  $N_{eff}=3.41^{+0.36}_{-0.46}$  at 68% c.l., and for the helium abundance,  $Y_p=0.258\pm0.023$ . at 68% c.l.. However, the constraints on these parameters are practically identical those obtained under GR when including the Planck HFI polarization data.

We have clearly shown that the slight Planck hints of MG are strongly degenerate with the anomalous lensing amplitude in the Planck CMB angular spectra parametrized by the  $A_{\rm lens}$  parameter. Indeed, the  $A_{\rm lens}$  anomaly disappears when MG is considered. Clearly, un-

	Planck TT	Planck $TT + WL$	Planck TT + lensing	Planck pol	Planck pol + WL	Planck pol + lensing
$E_{11}$	$0.05^{+0.33}_{-0.71}$	$-0.18^{+0.20}_{-0.52}$	$0.05^{+0.35}_{-0.58}$	$0.08^{+0.34}_{-0.68}$	$-0.24^{+0.20}_{-0.44}$	$0.05^{+0.34}_{-0.52}$
$E_{22}$	$1.2\pm1.4$	$2.1_{-1.0}^{+1.6}$	$0.5^{+0.9}_{-1.4}$	$0.6^{+0.8}_{-1.1}$	$1.9^{+1.3}_{-1.0}$	$0.4^{+0.8}_{-1.2}$
$\mu_0 - 1$	$0.04^{+0.24}_{-0.51}$	$-0.13^{+0.14}_{-0.37}$	$0.04^{+0.25}_{-0.41}$	$0.06^{+0.24}_{-0.47}$	$-0.17^{+0.14}_{-0.31}$	$0.04^{+0.23}_{-0.36}$
$\eta_0 - 1$	$0.9^{+1.0}_{-1.2}$	$1.5^{+1.2}_{-0.8}$	$0.36^{+0.62}_{-0.99}$	$0.6^{+0.8}_{-1.1}$	$1.30^{+0.91}_{-0.72}$	$0.29^{+0.57}_{-0.83}$
$\Sigma_0 - 1$	$0.31 \pm 0.16$	$0.39^{+0.19}_{-0.15}$	$0.11^{+0.09}_{-0.12}$	$0.23^{+0.13}_{-0.16}$	$0.29 \pm 0.13$	$0.10^{+0.09}_{-0.11}$
$\Omega_{ m b} h^2$	$0.02269^{+0.00041}_{-0.00046}$	$0.02293 \pm 0.00042$	$0.02248 \pm 0.00034$	$0.02245^{+0.00024}_{-0.00026}$	$0.02254 \pm 0.00023$	$0.02236 \pm 0.00023$
$\Omega_{\rm c} h^2$	$0.1167 \pm 0.0028$	$0.1147 \pm 0.0026$	$0.1169 \pm 0.0023$	$0.1187 \pm 0.0016$	$0.1178 \pm 0.0015$	$0.1185 \pm 0.0015$
$H_0$	$69.1_{-1.7}^{+1.5}$	$70.2^{+1.5}_{-1.7}$	$68.8^{+1.2}_{-1.4}$	$67.98^{+0.84}_{-0.94}$	$68.43 \pm 0.81$	$67.92 \pm 0.77$
au	$0.068^{+0.022}_{-0.024}$	$0.066^{+0.021}_{-0.025}$	$0.052^{+0.020}_{-0.023}$	$0.061^{+0.020}_{-0.022}$	$0.055^{+0.018}_{-0.022}$	$0.046\pm0.018$
$n_s$	$0.979^{+0.014}_{-0.016}$	$0.988 \pm 0.015$	$0.975\pm0.012$	$0.9700 \pm 0.0086$	$0.9732 \pm 0.0082$	$0.9681 \pm 0.0080$
$\sigma_8$	$0.816^{+0.033}_{-0.055}$	$0.791^{+0.022}_{-0.043}$	$0.803^{+0.035}_{-0.040}$	$0.819^{+0.032}_{-0.050}$	$0.788^{+0.021}_{-0.035}$	$0.803\pm0.031$
$Y_P$	$0.258 \pm 0.023$	$0.268 \pm 0.023$	$0.253 \pm 0.021$	$0.252 \pm 0.014$	$0.254 \pm 0.013$	$0.248 \pm 0.013$

TABLE VI: Constraints at 68% c.l. on the cosmological parameters assuming modified gravity (parametrized by  $E_{11}$  and  $E_{22}$ ) and varying the 6 parameters of the standard  $\Lambda$ CDM model plus  $Y_P$ .

detected small experimental systematics could be the origin of this anomaly. However our conclusions are that modified gravity could provide a physical explanation, albeit exotic, for this anomaly that has been pointed out already in pre-Planck CMB datasets [46], was present in the Planck 2013 data release [47] and seems still to be alive in the recent Planck 2015 release [2].

# VI. ACKNOWLEDGMENTS

It is a pleasure to thank Noemi Frusciante, Matteo Martinelli and Marco Raveri for useful discussions. JS

and EdV acknowledge support by ERC project 267117 (DARK) hosted by UPMC, and JS for support at JHU by National Science Foundation grant OIA-1124403 and by the Templeton Foundation. EdV has been supported in part by the Institute Lagrange de Paris. AM acknowledge support by the research grant Theoretical Astroparticle Physics number 2012CPPYP7 under the program PRIN 2012 funded by MIUR and by TASP, iniziativa specifica INFN.

<sup>[1]</sup> R. Adam *et al.* [Planck Collaboration], arXiv:1502.01582 [astro-ph.CO].

<sup>[2]</sup> P. A. R. Ade *et al.* [Planck Collaboration], arXiv:1502.01589 [astro-ph.CO].

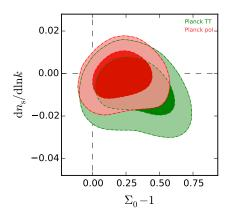
<sup>[3]</sup> P. A. R. Ade *et al.* [Planck Collaboration], arXiv:1502.01590 [astro-ph.CO].

<sup>[4]</sup> G. B. Zhao, T. Giannantonio, L. Pogosian, A. Silvestri, D. J. Bacon, K. Koyama, R. C. Nichol and Y. S. Song, Phys. Rev. D 81, 103510 (2010) [arXiv:1003.0001 [astro-ph.CO]].

<sup>[5]</sup> T. Giannantonio, M. Martinelli, A. Silvestri and A. Melchiorri, JCAP 1004 (2010) 030 [arXiv:0909.2045 [astro-ph.CO]].

<sup>[6]</sup> S. F. Daniel, R. R. Caldwell, A. Cooray, P. Serra, A. Melchiorri, A. Cooray, P. Serra and A. Melchiorri, Phys. Rev. D 80 (2009) 023532 [arXiv:0901.0919 [astro-ph.CO]];
S. F. Daniel, E. V. Linder, T. L. Smith, R. R. Caldwell, A. Cooray, A. Leauthaud and L. Lombriser, Phys. Rev. D 81, 123508 (2010) [arXiv:1002.1962 [astro-ph.CO]].

<sup>[7]</sup> F. Simpson et al., Mon. Not. Roy. Astron. Soc. 429, 2249



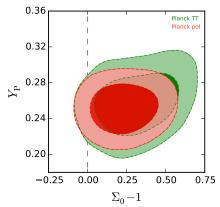


FIG. 4: Constraints at 68% and 95% confidence levels on the  $\Sigma_0-1$  vs  $dn_s/dlnk$  plane (top panel) and on the  $\Sigma_0-1$  vs  $Y_p$  plane (bottom panel) from the Planck TT and Planck pol datasets. Notice that  $\Sigma_0$  is different from unity (dashed vertical line) at about 95% confidence level. There is virtually no degeneracy between  $\Sigma_0$ , the running of the scalar spectral index  $dn_s/dlnk$  and the primordial helium abundance.

(2013) [arXiv:1212.3339 [astro-ph.CO]].

- [8] E. Di Valentino, A. Melchiorri, V. Salvatelli and A. Silvestri, Phys. Rev. D 86 (2012) 063517 [arXiv:1204.5352 [astro-ph.CO]].
- [9] E. Macaulay, I. K. Wehus and H. K. Eriksen, Phys. Rev. Lett. 111, no. 16, 161301 (2013) [arXiv:1303.6583 [astro-ph.CO]].
- [10] A. Hojjati, L. Pogosian, A. Silvestri and G. B. Zhao, Phys. Rev. D 89 (2014) 8, 083505 [arXiv:1312.5309 [astro-ph.CO]].
- [11] A. Marchini and V. Salvatelli, Phys. Rev. D 88 (2013) 2, 027502 [arXiv:1307.2002 [astro-ph.CO]].
- [12] B. Hu, M. Liguori, N. Bartolo and S. Matarrese, Phys. Rev. D 88 (2013) 12, 123514 [arXiv:1307.5276 [astro-ph.CO]].
- [13] D. Munshi, B. Hu, A. Renzi, A. Heavens and P. Coles, Mon. Not. Roy. Astron. Soc. 442 (2014) 1, 821 [arXiv:1403.0852 [astro-ph.CO]].
- [14] L. Boubekeur, E. Giusarma, O. Mena and H. Ramrez, Phys. Rev. D 90 (2014) 10, 103512 [arXiv:1407.6837 [astro-ph.CO]].
- [15] B. Hu, M. Raveri, A. Silvestri and N. Frusciante, Phys. Rev. D 91 (2015) 6, 063524 [arXiv:1410.5807 [astro-

ph.CO]].

- [16] M. Cataneo et al., Phys. Rev. D 92 (2015) 4, 044009 [arXiv:1412.0133 [astro-ph.CO]].
- [17] J. N. Dossett, M. Ishak, D. Parkinson and T. Davis, Phys. Rev. D 92 (2015) 2, 023003 [arXiv:1501.03119 [astro-ph.CO]].
- [18] E. Calabrese, A. Slosar, A. Melchiorri, G. F. Smoot and O. Zahn, Phys. Rev. D 77, 123531 (2008) [arXiv:0803.2309 [astro-ph]].
- [19] E. Di Valentino, A. Melchiorri and J. Silk, arXiv:1507.06646 [astro-ph.CO].
- [20] R. A. Battye, T. Charnock and A. Moss, Phys. Rev. D 91 (2015) 10, 103508 [arXiv:1409.2769 [astro-ph.CO]].
- [21] M. Kunz, S. Nesseris and I. Sawicki, Phys. Rev. D 92 (2015) 6, 063006 [arXiv:1507.01486 [astro-ph.CO]].
- [22] K. Enqvist, S. Nadathur, T. Sekiguchi and T. Takahashi, arXiv:1505.05511 [astro-ph.CO].
- [23] R. Hlozek, D. Grin, D. J. E. Marsh and P. G. Ferreira, Phys. Rev. D 91 (2015) 10, 103512 [arXiv:1410.2896 [astro-ph.CO]].
- [24] K. Ichiki, C. M. Yoo and M. Oguri, arXiv:1509.04342 [astro-ph.CO].
- [25] Z. Hou, R. Keisler, L. Knox, M. Millea and C. Reichardt, Phys. Rev. D 87 (2013) 083008 [arXiv:1104.2333 [astroph.CO]].
- [26] R. Trotta and S. H. Hansen, Phys. Rev. D 69 (2004) 023509 [astro-ph/0306588].
- [27] A. Lewis, A. Challinor and A. Lasenby, Astrophys. J. 538, 473 (2000) [astro-ph/9911177].
- [28] C. P. Ma and E. Bertschinger, Astrophys. J. 455, 7 (1995) [astro-ph/9506072].
- [29] G. B. Zhao, L. Pogosian, A. Silvestri and J. Zylberberg, Phys. Rev. D 79, 083513 (2009) [arXiv:0809.3791 [astro-ph]].
- [30] A. Hojjati, L. Pogosian and G. B. Zhao, JCAP 1108, 005 (2011) [arXiv:1106.4543 [astro-ph.CO]].
- [31] N. Aghanim *et al.* [Planck Collaboration], [arXiv:1507.02704 [astro-ph.CO]].
- [32] P. A. R. Ade et al. [Planck Collaboration], arXiv:1502.01591 [astro-ph.CO].
- [33] C. Heymans et al., Mon. Not. Roy. Astron. Soc. 427 (2012) 146 [arXiv:1210.0032 [astro-ph.CO]].
- [34] A. Lewis and S. Bridle, Phys. Rev. D 66, 103511 (2002) [astro-ph/0205436].
- [35] A. Lewis, arXiv:1304.4473 [astro-ph.CO].
- [36] E. Di Valentino, A. Melchiorri and O. Mena, JCAP 1311, 018 (2013) [arXiv:1304.5981 [astro-ph.CO]].
- [37] E. Giusarma, E. Di Valentino, M. Lattanzi, A. Melchiorri and O. Mena, Phys. Rev. D 90 (2014) 4, 043507 [arXiv:1403.4852 [astro-ph.CO]];
- [38] E. Di Valentino, E. Giusarma, M. Lattanzi, O. Mena, A. Melchiorri and J. Silk, arXiv:1507.08665 [astro-ph.CO].
- [39] Y. I. Izotov, T. X. Thuan and N. G. Guseva, Mon. Not. Roy. Astron. Soc. 445, no. 1, 778 (2014) [arXiv:1408.6953 [astro-ph.CO]].
- [40] A. Riess, et al., ApJ, 730, 119, 2011.
- [41] A. Konno *et al.*, Astrophys. J. **797** (2014) 1, 16 [arXiv:1404.6066 [astro-ph.CO]].
- [42] M. Ishigaki, R. Kawamata, M. Ouchi, M. Oguri, K. Shi-masaku and Y. Ono, Astrophys. J. 799 (2015) 1, 12 [arXiv:1408.6903 [astro-ph.GA]].
- [43] A. Grazian, et al, arXiv:1509.01101, 2015.
- [44] P. A. Oesch, et al, arXiv:1409.1228, 2015.

- [45] B. E. Robertson, R. S. Ellis, S. R. Furlanetto and J. S. Dunlop, Astrophys. J. 802 (2015) 2, L19 [arXiv:1502.02024 [astro-ph.CO]].
- [46] E. Di Valentino, S. Galli, M. Lattanzi, A. Melchiorri, P. Natoli, L. Pagano and N. Said, Phys. Rev. D 88 (2013)
- $2,\,023501~[arXiv:1301.7343~[astro-ph.CO]].$
- [47] P. A. R. Ade *et al.* [Planck Collaboration], Astron. Astrophys. **571** (2014) A16 [arXiv:1303.5076 [astro-ph.CO]].