# The role of binaries in the enrichment of the early Galactic halo.

## I. r-process-enhanced metal-poor stars

T. T. Hansen<sup>1</sup>, J. Andersen<sup>2, 3</sup>, B. Nordström<sup>2, 3</sup>, T. C. Beers<sup>4</sup>, J. Yoon<sup>4</sup>, and L. A. Buchhave<sup>5, 6</sup>

 Landessternwarte, ZAH, Heidelberg University, Königstuhl 12, Heidelberg, D-69117, e-mail: thansen@lsw.uni-heidelberg.de
 Dark Cosmology Control. The Niels Bohr Institute. Concenhegen University.

- <sup>2</sup> Dark Cosmology Centre, The Niels Bohr Institute, Copenhagen University, Juliane Maries Vej 30, DK-2100 Copenhagen, Denmark e-mail: ja@nbi.ku.dk, birgitta@nbi.ku.dk
- <sup>3</sup> Stellar Astrophysics Centre, Department of Physics and Astronomy,
- Aarhus University, Ny Munkegade 120, DK-8000 Aarhus C, Denmark <sup>4</sup> Department of Physics and JINA Center for the Evolution of the Elements,
- University of Notre Dame, Notre Dame, IN, 46556, USA
- e-mail: tbeers@nd.edu, jyoon4@nd.edu
- <sup>5</sup> Harvard-Smithsonian Center for Astrophysics, Cambridge, MA 02138, USA
- <sup>6</sup> Centre for Star and Planet Formation, Natural History Museum of Denmark, University of Copenhagen, DK-1350 Copenhagen, Denmark

e-mail: buchhave@astro.ku.dk

#### ABSTRACT

*Context.* The detailed chemical composition of most metal-poor halo stars has been found to be highly uniform, but a minority of stars exhibit dramatic enhancements in their abundances of heavy neutron-capture elements and/or of carbon. The key question for Galactic chemical evolution models is whether these peculiarities reflect the composition of the natal clouds, or if they are due to later (post-birth) mass transfer of chemically processed material from a binary companion. If the former case applies, the observed excess of certain elements was implanted within selected clouds in the early ISM from a production site at interstellar distances.

Aims. Our aim is to determine the frequency and orbital properties of binaries among these chemically peculiar stars. This information provides the basis for deciding whether local mass transfer from a binary companion is necessary and sufficient to explain their unusual compositions. This paper discusses our study of a sample of 17 moderately (*r*-I) and highly (*r*-II) *r*-process-element enhanced VMP and EMP stars.

*Methods.* High-resolution, low signal-to-noise spectra of the stars were obtained at roughly monthly intervals over eight years with the FIES spectrograph at the Nordic Optical Telescope. From these spectra, radial velocities with an accuracy of  $\sim 100 \text{ m s}^{-1}$  were determined by cross-correlation against an optimized template.

*Results.* Fourteen of the programme stars exhibit no significant radial-velocity variation over this temporal window, while three are binaries with orbits of typical eccentricity for their periods, resulting in a normal binary frequency of  $\sim 18\pm6\%$  for the sample.

*Conclusions.* Our results confirm our preliminary conclusion from 2011, based on partial data, that the chemical peculiarity of the *r*-I and *r*-II stars is not caused by any putative binary companions. Instead, it was imprinted on the natal molecular clouds of these stars by an external, distant source. Models of the ISM in early galaxies should account for such mechanisms.

Key words. Stars: abundances – Stars: chemically peculiar – binaries: spectroscopic – Galaxy: halo – ISM: structure

## 1. Introduction

The pioneering HK survey of Beers, Preston, & Shectman (Beers et al. 1985, 1992) demonstrated the existence of substantial numbers of stars with metallicities well below those of globular clusters, and opened a new observational window on the epoch of early star formation in the Galactic halo. Modern surveys of metal-poor stars has greatly expanded the numbers of such stars known at present (see Ivezic et al. 2012, for a recent review), and spectroscopy with 8-metre class telescopes have demonstrated a surprisingly uniform abundance pattern in the majority of them (Cayrel et al. 2004; Bonifacio et al. 2009; Aoki et al. 2013; Yong et al. 2013; Roederer et al. 2014a).

Since very metal-poor (VMP; [Fe/H] < -2.0) and extremely metal-poor (EMP; [Fe/H] < -3.0) halo stars probe the earliest epochs of chemical evolution in the Galaxy, their elemental-

abundance patterns reflect the products of the primary heavyelement synthesis and enrichment processes in the early Galaxy. However, significant samples of chemically peculiar stars have been identified, in particular among the VMP and EMP stars. Because anomalies affecting a single element or group of elements must be produced by a small number of nucleosynthesis events (including possible single events), the chemically peculiar stars provide the opportunity to characterize the progenitors and enrichment processes that produced the abundance patterns in the long-lived metal-poor stars seen today.

However, in the relatively more metal-rich Population I and II stars, some chemical anomalies are known to be due to evolution in a close binary system (e.g. Ba and CH stars), in which a higher-mass binary companion has evolved to the asymptotic giant-branch (AGB) stage. Through processes involving Rochelobe overflow and/or wind accretion, the higher-mass star is ex-

Table 1. r-I and r-II stars monitored for radial-velocity variation

Stellar ID	RA (J2000)	Dec (J2000)	V	B-V	[Fe/H]	[Eu/Fe]	Class
HD 20	00:05:15	-27:16:18	9.24	0.54	-1.58	+0.80	r-I
CS 29497-004	00:28:07	-26:03:03	14.03	0.70	-2.81	+1.62	r-II
CS 31082-001	01:29:31	-16:00:48	11.67	0.77	-2.78	+1.66	r-II
HE 0432-0923	04:34:26	-09:16:50	15.17	0.73	-3.19	+1.25	r-II
HE 0442-1234	04:44:52	-12:28:46	12.91	1.08	-2.41	+0.52	r-I
HE 0524-2055	05:27:04	-20:52:42	14.01	0.88	-2.58	+0.49	r-I
HE 1044-2509	10:47:16	-25:25:17	14.35	0.67	-2.89	+0.94	r-I
HE 1105+0027	11:07:49	+00:11:38	15.65	0.39	-2.42	+1.81	r-II
HE 1127-1143	11:29:51	-12:00:13	15.89	0.68	-2.73	+1.08	r-II
HE 1219-0312	12:21:34	-03:28:40	15.94	0.64	-2.81	+1.41	r-II
HE 1430+0053	14:33:17	+00:40:49	13.69	0.59	-3.03	+0.72	r-I
HE 1523-0901	15:26:01	-09:11:38	11.13	1.06	-2.95	+1.82	r-II
CS 22892-052	22:17:01	-16:39:26	13.21	0.80	-2.95	+1.54	r-II
HE 2224+0143	22:27:23	+01:58:33	13.68	0.71	-2.58	+1.05	r-II
HE 2244-1503	22:47:26	-14:47:30	15.35	0.66	-2.88	+0.95	r-I
HD 221170	23:29:29	+30:25:57	7.71	1.02	-2.14	+0.85	r-I
CS 30315-029	23:34:27	-26:42:19	13.66	0.92	-3.33	+0.72	r-I

**References.** *V* and B - V are from Beers et al. (2007), except for HD 221170, which is taken from Christlieb et al. (2004), and HE 1127–1143, which is from Henden et al. (2015). [Fe/H] and [Eu/Fe] are from Barklem et al. (2005), except for HE 1523–0901, where values from Frebel et al. (2007) are listed.

pected to have contaminated the envelope of its surviving companion with any elements that formed during its final evolutionary stages. This mechanism could explain the presence of elements produced in the early Universe by stars more massive than  ${\sim}0.7~M_{\odot}$  (i.e. with main-sequence lifetimes less than the Hubble time), but does of course require the presence of a binary companion, which by now is presumably a white dwarf or neutron star.

Hence, for the chemically peculiar VMP and EMP stars, a crucial first step is to establish whether any such putative binary companions actually exist, and to determine their main orbital parameters (i.e. period, semi-major axis, and eccentricity). This requires radial-velocity monitoring of adequate precision and duration for a sufficiently large sample of stars. High spectroscopic resolution ( $R \ge 30,000$ ) allows one to determine radial velocities efficiently by cross-correlating even a relatively low signal-to-noise ratio (S/N) spectrum with an appropriate template, while long-term thermal and mechanical stability of the spectrograph employed is needed in order to detect variations with amplitudes below 1 km s<sup>-1</sup>. As we demonstrate below, the FIES spectrograph at the 2.56-m Nordic Optical Telescope (NOT), which we have used to carry out our programme, meets these requirements.

This paper is the first in a series that explores the nature of three broad classes of chemically peculiar metal-poor halo stars. Here we consider the nature of VMP and EMP stars that exhibit moderate-to-large enhancements of elements associated with the rapid neutron-capture process, the so-called *r*-I and *r*-II stars, respectively. Other papers in this series consider samples of carbon-enhanced metal-poor (CEMP) stars (see Beers & Christlieb 2005): the CEMP-no stars (which exhibit no over-abundances of neutron-capture process elements; Paper II), and the CEMP-*s* stars (which exhibit over-abundances of elements originating in the slow neutron-capture process; Paper III).

This paper is structured as follows: Section 2 describes the sample of *r*-process-enhanced stars explored in our programme. Sections 3 and 4 describe in detail the observations, and the reduction and analysis procedures employed in the papers of this

series. Section 5 summarizes our results, while Section 6 discusses these results and their implications for the progenitors of the r-I and r-II stars and the associated enrichment processes. Section 7 presents our final conclusions.

## 2. Sample stars

All but two of our sample stars were selected from the HK survey of Beers and colleagues (Beers et al. 1985, 1992) and the Hamburg/ESO survey of Christlieb and collaborators (Christlieb et al. 2008). The sample includes a number of the canonical examples of the r-process-element enhancement phenomenon; CS 22892-052, the first EMP star with detected Th (McWilliam et al. 1995; Sneden et al. 2000), CS 31082–001, the first EMP star with detected U (Hill et al. 2002; Cayrel et al. 2004), and HE 1523-0901, the most extremely r-process enhanced giant known (Frebel et al. 2007). All except HE 1523-0901 were analysed in the Hamburg/ESO Rprocess Enhanced Star (HERES) survey (Christlieb et al. 2004; Barklem et al. 2005). Accordingly, most of our programme stars are in the Southern Hemisphere (but north of declination  $\delta$  ~  $-25^{\circ}$ ) and have  $V \leq 16$ , which is the practical limit for 1-hour integrations with the NOT.

The sample stars are listed in Table 1, including their *V* magnitudes and B - V colours, and reported [Fe/H] and [Eu/Fe] abundances. The last column of this table indicates whether a given star is considered to be a member of the moderately *r*-process-enhanced class (*r*-I; +0.3 ≤ [r/Fe] ≤ +1.0) or the highly *r*-process-enhanced class (*r*-II; [r/Fe] > +1.0), according to the definitions of Beers & Christlieb (2005).

#### 3. Observations

Spectra for our radial-velocity monitoring programme were obtained with the NOT, in service mode, using the FIES spectrograph<sup>1</sup>, which has been used successfully for exo-planet research (Buchhave et al. 2012). The spectra cover the wavelength

<sup>&</sup>lt;sup>1</sup> http://www.not.iac.es/instruments/fies/

range 3640 Å - 7360 Å in 78 orders, at a resolving power of  $R \sim 46,000$ . The S/N of the spectra is  $\sim 10$  on average, but ranges from  $\sim 2$  to  $\sim 20$ . A S/N of  $\sim 10$  is obtained in  $\sim 20$  min for a star of V = 14.5, so a typical clear night yielded  $\sim 10-15$  spectra of the stars in Table 1. Integrations of 900 s or longer were split into three exposures, in order to enable effective cosmic ray rejection.

The observing strategy was based on the assumed analogy with the Ba II and CH binaries found by McClure (1984) and McClure et al. (1980) to have periods of the order of ~ 300-3000 days and amplitudes of ~  $3-10 \text{ km s}^{-1}$ . Accordingly, spectra have been obtained at roughly monthly intervals since June 2007, and reduced immediately, so that follow-up of any variable objects could be planned efficiently. As we demonstrate, this strategy has worked well.

#### 4. Reduction and analysis

The observations were reduced with pipeline software originally developed by Lars Buchhave to deliver high-precision radial velocities of exo-planet host stars from echelle spectrographs, in particular the FIES instrument (Buchhave 2010).

This reduction procedure includes all the normal steps, such as bias subtraction, division by a flat-field exposure, cosmic ray removal, and 2-D order extraction. Sky background is only significant for the faintest stars if observed close to the full Moon, which was avoided in the nightly planning. Moreover, even substantial amounts of scattered moonlight are harmless if the two cross-correlation peaks are well separated, which is virtually always the case for our high-velocity programme stars.

For the wavelength calibration, a separate wavelength solution is created for each target spectrum, using Th-Ar calibration spectra taken just before each science frame. This procedure has been found to yield adequate velocity stability, as we demonstrate below.

#### 4.1. Multi-order cross-correlation

With the reduced spectra in hand, multi-order cross-correlation against an optimized template spectrum is then performed, using software also developed by L. Buchhave (Buchhave 2010). The radial velocity from each individual order is determined by a Gaussian fit to the peak of the cross-correlation function (CCF); their mean value, weighted by the total photon count in each order, is taken as the final radial velocity from the observation.

Performing the cross-correlation order-by-order enables us to hand-pick the spectral regions to be used in the correlation, including regions with strong absorption lines and excluding regions with only a few and/or weak lines, which is a significant advantage when dealing with spectra of stars of such peculiar chemical compositions. Filtering is also applied to the spectrum before the cross-correlation to remove unwanted frequencies. The filters are carefully optimized for each star to remove noise while retaining even the narrowest stellar absorption lines.

#### 4.2. Optimization of the template spectra

The choice of the template spectrum for the cross-correlation is crucial for the accuracy of the resulting radial velocities, especially in these spectra where the usual iron-peak elements only show weak lines, but strong lines exist from the normally rare neutron-capture elements.

Four different recipes have been used to construct the template spectra, depending on the quality of the target spectra: "Strongest", "Co-add", CS 31082-001, and "Delta". The Strongest template is the spectrum of a given star with the maximum signal level for that star. The advantage of using a spectrum of the same star as a template is the perfect match to the observed spectrum; the disadvantage is that a template with relatively low S/N will introduce noise into the correlation. The Co-add template is constructed by shifting a selection of the best spectra of the star to a common radial velocity and co-adding them. This results in a template with high S/N (which is also a perfect match for the target spectra), and will generally allow more orders to be included in the correlation, compared to a correlation with the strongest single spectrum as template. However, when creating the Co-add template, an initial correlation with the strongest spectrum as template is used to determine the shift of the other spectra. Any small residual shift will then broaden the spectral lines in the Co-add template spectrum and yield less precise results in the final correlation.

For the fainter stars, the Strongest template may introduce too much noise into the correlation, and a good Co-add template cannot then be constructed. Instead, a Co-add template from a bright star with a very similar spectrum may then be used as template; for these stars we have used CS 31082–001 in this manner. The final template option, used here for the faintest stars, is the Delta template, a synthetic spectrum consisting of  $\delta$  functions at the (solar) wavelengths of selected lines. Sample spectra of the faint stars have been inspected for strong lines to be included in the Delta template spectrum. Correlation with this template yields velocities on an absolute scale, and has thus also been used to determine the absolute velocity of the other templates and to convert all velocities to an absolute scale.

#### 4.3. Standard stars

A few well-established radial-velocity standard stars from Table 2 of Udry et al. (1999) were observed on every usable observing night in order to monitor any zero-point variations in the velocities. These are listed in Table 2, along with our mean (heliocentric) velocities and dispersions for these stars. The mean difference of our velocities from the standard values is 73 m s<sup>-1</sup>, with a standard deviation of 69 m s<sup>-1</sup>. This demonstrates that our results for the target stars are on a system consistent with that of Udry et al. (1999), and that the accuracy of our results is not limited by the stability of the spectrograph.

#### 4.4. Error estimates

The internal error on the mean velocity from each spectrum is calculated as the standard deviation of the velocities from the individual orders used in the correlation. It is listed along with each observed velocity in Appendix A, and is used to plot the error bars of the data in the orbital plots shown in Fig. 2. For each star, the average internal error on the velocities is computed as the mean of these internal standard deviations, and is used to assess the quality of the correlation and the order selection.

The *external* standard deviation,  $\sigma$ , of the radial-velocity observations for each star, given in Table 2 for the radial-velocity standards and in Table 3 for the programme stars, is computed as

$$\tau = \sqrt{\frac{1}{N-1} \sum_{j=0}^{N-1} (v_j - \bar{v})^2}.$$
(1)

Article number, page 3 of 14

Table 2. Results for the observed radial-velocity standard stars

Stellar ID	RA (J2000)	Dec (J2000)	В	V	RV mean	σ	Nobs	$\Delta T$
					$({\rm km}~{\rm s}^{-1})$	$({\rm km}~{\rm s}^{-1})$		(days)
HD 3765	00:40:49	+40:11:14	8.30	7.36	-63.35	0.033	60	2672
HD 38230	05:46:02	+37:17:05	8.19	7.36	-29.14	0.035	46	2771
HD 79210	09:14:23	+52:41:12	9.07	7.63	+10.45	0.048	29	2746
HD 115404	13:16:51	+17:01:02	7.46	6.52	+7.67	0.036	34	2891
HD 151541	16:42:39	+68:11:18	8.32	7.56	+9.44	0.028	30	2857
HD 182488	19:23:34	+33:13:19	7.15	6.36	-21.65	0.035	61	2072
HD 197076	20:40:45	+19:56:08	7.06	6.44	-35.37	0.052	26	2857

Table 3. Mean heliocentric radial velocities, standard deviations, and time-span covered for the programme stars

Stellar ID	Nobs	Template	RV mean	$\sigma$	$\Delta T$	Binary
			$({\rm km}~{\rm s}^{-1})$	$({\rm km}~{\rm s}^{-1})$	(days)	
HD 20	14	Strongest	-57.914	0.041	2603	No
CS 29497-004	12	Co-add	+105.008	0.366	2583	No
CS 31082-001	24	Co-add	+139.068	0.105	2642	No
HE 0432-0923	18	Delta	-64.800	0.988	2737	No
HE 0442-1234	28	Co-add	+237.805	8.294	2618	Yes
HE 0524-2055	13	CS 31082-001	+255.425	0.195	2338	No
HE 1044-2509	14	Delta	+365.789	17.110	1887	Yes
HE 1105+0027	9	Delta	+76.197	0.496	1573	No
HE 1127-1143	7	Delta	+229.157	0.454	1998	No
HE 1219-0312	5	Delta	+162.416	1.094	2171	No
HE 1430+0053	20	Co-add	-107.749	0.426	2493	No
HE 1523-0901	34	Co-add	-163.271	0.284	2594	Yes
CS 22892-052	19	Co-add	+13.549	0.164	2174	No
HE 2224+0143	24	Co-add	-113.085	0.190	2420	No
HE 2244-1503	14	Delta	+147.928	0.246	2207	No
HD 221170	30	Strongest	-121.201	0.105	2174	No
CS 30315-029	14	Co-add	-169.346	0.352	2672	No

Imperfect guiding and centring of the star on the fibre end along with imperfect cancellation of changes in ambient temperature and atmospheric pressure, etc., contributes to small variations in the derived radial velocities, which are reflected in the standard deviations of the constant programme and radial-velocity standard stars.

For the three detected binaries in our sample, the above value for  $\sigma$  is inflated due to the orbital motion, and the relevant uncertainty estimate is the  $\sigma$  from the orbital solutions given in Table 4.

#### 5. Results

The results of our radial-velocity monitoring of the sample stars are summarized in Table 3, which lists the star name, the number of observations (Nobs), the template used for each star, the mean (heliocentric) radial velocity and standard deviation over the observed time span ( $\Delta$ T), and the binary status for each star. The individual observed heliocentric radial velocities are listed in Appendix A, together with the Julian dates of the observations and their internal errors.

As can be seen from a glance at Table 3, fourteen of our stars exhibit no variation in their radial velocities at the level of a few hundred metres per second over the eight years of monitoring. For the brighter targets, the standard deviations of the observed velocities are ~100 m s<sup>-1</sup> (dominated by centring and guiding errors), rising to ~ 1 km s<sup>-1</sup> for the fainter targets, due to the lower S/N of their spectra. Moreover, least-squares fits of the velocities vs. time reveal no net trends over the observing period.

#### 5.1. Comparison with literature data

Table B.1 in appendix B lists mean radial velocities (based on high-resolution spectroscopy) from the literature for the single stars in our sample, along with the complete time span covered by the combined data (including our own measurements). Most of the stars have only been observed once earlier by Barklem et al. (2005), for which they estimate an error of a few km s<sup>-1</sup>, and we find excellent agreement between their results and ours. For HD 20 and HD 221170, radial velocities were also reported by Carney et al. (2003), who list 13 observations for HD 20 and 18 for HD 221170, spanning 4641 and 5145 days, with (external) standard deviations of 0.41 and 0.61 km s<sup>-1</sup>, respectively. Their mean radial velocities of -57.18 km s<sup>-1</sup> and -121.77 km s<sup>-1</sup> are consistent with our results, given the slight offset of the CfA velocities from the system of Udry et al. (1999).

For the faint star HE 1219–0312, our five measurements with the 2.5-m NOT span 2171 days from 2007, while the five epochs of the earlier Hayek et al. (2009) VLT/UVES observations span  $\sim 400$  days. The standard deviations ( $\sim 1$  km s<sup>-1</sup>) and their mean radial velocity (163.1 km s<sup>-1</sup>) are similar to ours, and consistent with our own conclusion that this star is single.

From inspection of Table B.1 it is clear that, while the coverage of the listed spans for most of the single stars is rather sparse, the spans themselves are from two to five times longer than those obtained during the course of our own radial-velocity monitoring programme. The lack of observed variations beyond what can be accounted for by the expected errors across multiple

Table 4. Orbital parameters of the binary systems in the sample

Parameter	HE 0442-1234	HE 1044-2509	HE 1523-0901
Period (days)	2515.2±5.5	36.561±0.009	303.05±0.25
$T_0$ (BJD)	2457918.3±1.0	2455737.1±0.1	$2455068.0 \pm 4.1$
$K ({\rm km}{\rm s}^{-1})$	12.541±0.016	27.024±0.96	$0.350 \pm 0.003$
$\gamma (\mathrm{km}\mathrm{s}^{-1})$	$236.35 \pm 0.01$	360.22±0.57	$-163.23 \pm 0.003$
e	$0.767 \pm 0.001$	$0.000^{a}$	$0.163 \pm 0.010$
$\omega$ °	316.6±0.1	90.00	81.7±4.7
$a\sin i (R_{\odot})$	400.2±1.2	19.6±0.7	$2.07 \pm 0.02$
$f(m) (M_{\odot})$	$0.136 \pm 0.001$	$0.075 \pm 0.009$	$1.3E-5\pm 4E-8$
$\sigma (\mathrm{km}\mathrm{s}^{-1})$	0.28	1.88	0.11
$R_{Roche} \ (R_{\odot}, M_1 = 0.8 \ M_{\odot}, M_2 = 0.6 \ M_{\odot})$	59	13	53
$R_{Roche} (R_{\odot}, M_1 = 0.8 \ M_{\odot}, M_2 = 1.4 \ M_{\odot})$	770	46	220

Notes. <sup>(a)</sup> Eccentricity for HE1044-2509 fixed to zero.

spectrograph/telescope combinations strengthens our claim that the stars we classify as single are indeed so.

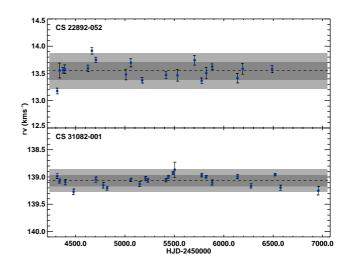
#### 5.2. Binary orbits

Three of our stars are spectroscopic binaries, as first reported by Hansen et al. (2011). HE 0442–1234 was found already by P. Bonifacio et al. (private comm.) to be a long-period binary, while HE 1044–2509 and HE 1523–0901 are new discoveries from our programme. All three orbits have now been fully completed, with particular attention being paid to assessing the reality of the very low-amplitude velocity variations of HE 1523–0901. After rejecting early observations made under poor conditions (strong moonlight, poor seeing), and with now almost nine orbital revolutions completed, we have satisfied ourselves that this nearly face-on orbit is real and the orbital parameters are reliable (see below).

In contrast to this result, our own (far more accurate) velocity data clearly disprove the putative orbit suggested by Preston & Sneden (2001) for CS 22892-052, with  $P \sim 128$ days and  $K \sim 1.0$  km s<sup>-1</sup>. Both this star and CS 31082-001 are clearly single stars, as can be seen from Table 3 and Figure 1, where the derived radial velocities for the two stars are plotted as a function of time. Our results for stars observed with similar time spans and accuracies in parallel parts of our overall programme show that binaries with orbital periods of 20-30 years are detected with certainty even after the first couple of years with ~monthly observations.

The observed  $K \sim 350 \text{ m s}^{-1}$  of HE 1523–0901 is the smallest measured with certainty in our programme, highlighting the null result for the other, single stars. The corresponding tiny mass function implies either a companion of mass in the brown-dwarf range (for  $i \sim 90^{\circ}$ ), or a very low orbital inclination, or a combination of both. Assuming  $i \leq 2.5^{\circ}$  leads to a secondary mass in the late M-dwarf range,  $0.25 M_{\odot}$  – still plausible within the statistics for a single case in a sample of several tens of potential (southern) *r*-I and *r*-II targets.

Long-period envelope pulsations are a potential alternative origin of radial-velocity variations for this and other cool giant stars, and we have also found some strongly carbon-enhanced VMP and EMP stars showing similar low-level radial-velocity fluctuations. The frequency of real spectroscopic binaries with very low inclinations is far too low to ascribe all such lowamplitude velocity variations to binary orbital motion, and most marginal variations are, in the end, found not to be strictly periodic. Thus, it may be that low-level pulsations, rather than veloc-

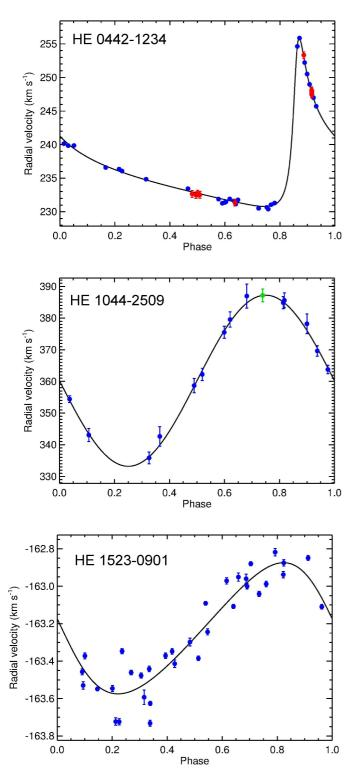


**Fig. 1.** Heliocentric radial velocities derived for CS 22892–052 (top) and CS 31082–001 (bottom), as a function of time.Dashed lines: Mean radial velocity; grey shaded areas:  $1\sigma$  and  $2\sigma$  regions around the mean.

ity accuracy, may set the ultimate limit to the length of the binary periods that can be reliably detected by the radial-velocity technique, as is the case for exo-planet orbits.

Our current knowledge of the pulsational characteristics of late-type evolved stars is derived from the systematic microlensing surveys of MACHOs towards the Magellanic Clouds (Wood 2000; Riebel et al. 2010). The late-type pulsators with periods of 200-1000 days are typically C-type AGB stars or Mira variables, but stars below the tip of the red-giant branch have shorter periods, and the cause of their light variation is not known. Precise light and colour curves for field VMP/EMP stars with equally well-determined distances, or at least log q, periods or pseudoperiods of the order of a year, and phasing consistent with pulsations would be needed to settle the issue definitively. However, obtaining them with sufficient accuracy is not an easy task, and none has been reported for HE 1523–0901.

The final orbital elements for the three binary systems among our programme stars are listed in Table 4, and velocity curves with all available observations are shown in Figure 2.



**Fig. 2.** Orbital solutions for the three binary systems found in our programme. Top: HE 0442–1234 (blue this work, red P. Bonifacio private comm.), middle: HE 1044–2509 (blue this work, green Barklem et al. (2005)) and bottom: HE 1523–0901.

#### 6. Discussion

#### 6.1. Binary frequency of r-I and r-II stars

The salient result of our study is that only 3 of our 17 programme stars are binaries, while 14 are confirmed to be single stars, a binary frequency of  $\sim 18\pm6\%$ .

Our sample is relatively small, since HERES stars south of the NOT limit could not be observed by us, but only two other r-process-enhanced stars, the r-II star HE 2327-5642 and the r-I star CS 22183-031, have been reported in the literature to show variable radial velocities. HE 2327-5642 was discovered by Mashonkina et al. (2010); their data cover a range of  $\sim 4.3$ years, during which the radial velocity of the star varied by  $\sim 20$ km s<sup>-1</sup>. The other star, CS 22183–031, is included in the sample of Roederer et al. (2014b), who reported on the identification of nine new r-process-enhanced stars. The radial-velocity data for neither of these stars is sufficient to derive an orbital solution for the systems. The bright *r*-I star HD 115444 (Westin et al. 2000) was not observed in our programme, but literature data confirm (with variations of no more than 1 km s<sup>-1</sup> over a sparselysampled range of 24 years; see Table B.2) that it too is vey likely a single star, as is its r-process-poor counterpart HD 122563 (with variations of no more than 1.5 km s<sup>-1</sup> over a sparselysampled range of 59 years; see Table B.2).

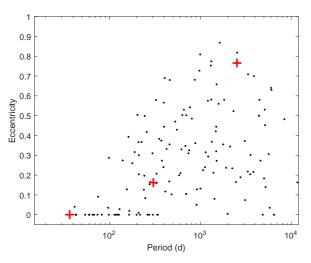
In summary, the binary frequency of  $18\pm6\%$  found here for the *r*-I and *r*-II stars is completely consistent with the  $16\pm4\%$  of binaries with periods up to 6,000 days found by Carney et al. (2003) in their survey of 91 metal-poor field giants, and the ~22% binaries with periods up to ~15,000 days found by Mermilliod et al. (2008) in their sample of ~1,300 Population I giants in Galactic open clusters. A binary frequency of 100% for this class of VMP and EMP stars is clearly ruled out, a conclusion that would only be reinforced if HE 1523–0901 were eventually proved to be a single pulsating star rather than a binary with a nearly face-on orbit.

Overall, we can thus conclude that the observed dramatic excess of *r*-process elements in our sample of stars is not just a surface effect produced locally by a binary companion, but rather was produced by a remote source and imprinted on the parent clouds across interstellar distances. It also seems hard to imagine how the local binary scenario could produce stars like HD 122653, with a *deficit* of *r*-process elements relative to the standard abundance pattern.

#### 6.2. Frequency and properties of r-I and r-II binaries

The distribution of periods and eccentricities of our three binaries is also fully as expected for binary systems with normal giant primary stars. This is illustrated most simply in Figure 3, which shows a period – eccentricity diagram constructed from the orbital data for 141 giant binary members of (Population I) Galactic open clusters by Mermilliod et al. (2007) and Mathieu et al. (1990), plotted as dots, while our three binaries are shown as red plus symbols. As seen, their orbital eccentricities are completely normal for giant binaries, which are typically tidally circularized for periods up to ~ 150 days, depending on age and stellar mass, and show no sign of tidal or other processes that could be connected to their outstanding chemical peculiarity. In contrast, the transition between circular and eccentric orbits seems to occur at periods of ~ 4 – 800 days for binaries with former AGB companions.

Further information on the presently unseen companions can be derived by considering the volume available to them during



**Fig. 3.** Period – eccentricity diagram for giant binaries. Dots: 141 members of Galactic open clusters (Mermilliod et al. 2007; Mathieu et al. 1990); red plus signs: The three *r*-I and *r*-II binaries discussed in this paper.

their evolution; i.e. their Roche-lobe radii, which can be computed from the observed orbital separation (assuming no exchange or loss of mass and angular momentum) and a range of assumed stellar masses. We first adopt a common mass of  $0.8 M_{\odot}$ for the observed EMP giants and assume that the companion is a (sub)dwarf (i.e. unevolved) star of mass  $0.6 M_{\odot}$ , at least three magnitudes fainter than the star we do see. The present radius of the latter can be estimated from the adopted mass and a typical log  $g \sim 1.5$  dex, i.e.  $R \sim 30 R_{\odot}$ .

With the observed orbital elements, notably  $a_1 \sin i$  and the mass function, we then adjust *i* until the computed  $M_2$  reaches 0.6  $M_{\odot}$ , and calculate the corresponding Roche-lobe radii, which are given in Table 4. For HE 0442–1234, the minimum secondary mass is 0.67  $M_{\odot}$  already for  $i = 90^{\circ}$ ; for HE 1044–2509 and HE 1523–0901, we find  $i = 62^{\circ}$  and 1.3°, respectively, for a secondary mass of 0.6  $M_{\odot}$ .

However, we might alternatively assume that the companions were initially *more* massive than 0.8  $M_{\odot}$ , i.e. in the range of 1-8  $M_{\odot}$ , where they would have gone through the AGB phase and likely have evolved into now-invisible white dwarfs (WDs) with typical masses of 0.6  $M_{\odot}$ , and thus identical  $R_{Roche}$  to the ones found above. It is possible that the WD might also have the maximum WD mass of 1.4  $M_{\odot}$ , in which case the entire system would be much larger and the Roche-lobe radius of the companion a larger share of that again. Nominal Roche-lobe radii for this case are also given in Table 4, and illustrate the dramatic change in the space available to the star during its evolution, depending on its assumed mass.

For HE 1044–2509, even this  $R_{Roche}$  is still too small to accommodate a typical AGB star of ~200  $R_{\odot}$ . In any case, the observed absence of any *s*-process signatures indicates that mass transfer from a putative AGB companion did not happen in any of these systems, while a supernova explosion of a putative, even more massive companion would likely have disrupted the binary system (Tauris & Takens 1998).

In summary, binary systems seem to occur as a normal part of the formation of *r*-process-enhanced metal-poor stars, and are unrelated to the process by which they acquired their outstanding chemical anomalies.

## 6.3. Origin of r-I and r-II stars

The separation of *r*-process-enhanced stars into the *r*-I and *r*-II classes was originally a matter of convenience, since the heavyelement abundance patterns of the most enhanced stars could be more easily observed due to their relatively stronger lines at low metallicity. As the sample of such stars has grown, it has become clear that these classes also exhibit rather different behaviour with metallicity; the *r*-II stars are found in a relatively narrow range of metallicity near [Fe/H]  $\sim -3.0$ , while the *r*-I stars cover a larger range of metallicity, -3.5 < [Fe/H] < -1.5 (Beers 2013). It remains unclear whether this constraint implies that different classes of astrophysical progenitors might be responsible for the *r*-I stars, or whether the initial *r*-process content in the natal clouds of the *r*-I stars has simply been diluted by the elemental mix of standard chemical evolution.

All of our programme stars are giants. However, it is important to note that Aoki et al. (2010) have shown that the star SDSS J2357-0052 is a cool (T<sub>eff</sub> ~5000 K) main-sequence dwarf with [Fe/H] = -3.4, and [Eu/Fe] = +2.0, making it simultaneously the lowest metallicity and most Eu-enriched r-II star yet found. This star is of particular interest, as all previous r-process-enhanced stars identified to date have been in more evolved stages of evolution. Since dwarfs with the temperature of SDSS J2357-0052 do not have convective atmospheres, it can be reasonably concluded that the r-process-enhancement phenomenon is not due to some chemical peculiarity arising from the presence of a convective envelope in such stars. Unfortunately, although this star is sufficiently bright (V ~15.6) for the programme described above, it was discovered too late to be included in our target list, but the results of radial-velocity monitoring over about a year by Aoki et al. did not reveal any evidence of significant variation.

The nine newly recognized *r*-process-enhanced stars (based on high-resolution spectroscopic follow-up of HK survey stars) by Roederer et al. (2014b) include subgiants and the field equivalents of red horizontal-branch stars, reaffirming that rprocess enhancement is not an evolutionary effect in the stars. Roederer et al. (2014b) also compare the abundance pattern of the light elements in their r-process-enhanced stars with that of non- r-process-enhanced stars with similar stellar parameters. No evidence was found to indicate that the *r*-process-enhanced stars have different abundance patterns for the light elements than for the comparison sample, leading the authors to conclude that the event(s) producing the high levels of r-process material seen in these stars do not produce a distinct light-element abundance pattern. Neither does the large r-process enhancement seem to be coupled to the carbon and nitrogen abundances in the stars, although a few of the *r*-II stars are found to also be enhanced in carbon, the most well-known example being CS 22892-052 (Sneden et al. 2000).

Mashonkina et al. (2010) explored the Sr, Ba and Eu abundances for a number of *r*-I and *r*-II stars. They found very similar [Ba/Eu] abundance ratios for the two groups ([Ba/Eu] ~ +0.60), but the mean [Sr/Eu] ratio differed by 0.36 dex between the two groups, with the *r*-II stars having the lowest ratio, [Sr/Eu] = -0.93. The authors argued that elements from the first and second *r*-process peak are of common origin in the *r*-II stars, whereas for the *r*-I stars the picture is less clear.

Competing scenarios for the origin of the r-I and r-II stars invoke non-spherical, jet-producing supernova explosions or neutrino winds from merging neutron star binaries. Detailed observations of the abundance patterns predicted from the two competing scenarios may be the best guide to identifying the produc-

tion site(s), but the frequency of these stars ( $\sim 3\%$  among VMP and EMP stars; Roederer et al. 2014b) provides another clue; any jets in such scenarios must be highly collimated in order to selectively enrich only a small fraction of molecular clouds in the early ISM.

One circumstance is worthy of note, although its interpretation is currently unclear: Of the two *r*-II stars with secure detections of uranium, CS 31082–001 exhibits the so-called "actinide boost" (Hill et al. 2002), and has now been shown to be a single star, while the detailed *r*-process abundance pattern of the newly identified binary HE 1523–0901 does not. While this may just be a result of small-number statistics on these very rare objects, it should be kept in mind as the sample grows; the details of their chemical-abundance patterns would appear to offer our most reliable clue to the origin of this difference.

## 7. Conclusions

In order to detect a possible link between the nature of the binary population among stars that exhibit moderate to strong enhancements in their *r*-process-element abundances and the origin of their peculiar abundance patterns, we have monitored the radial velocities of 17 such stars with high precision ( $\sim 100 \text{ m s}^{-1}$ ) over a period of eight years.

Of the 17 programme stars, 14 exhibit no radial-velocity variations during this period, and are thus presumably single, while three are binaries with normal orbital periods and eccentricities, yielding a normal binary frequency of ~18% among these stars. Hence, there is no evidence that the *r*-process enhancement seen in the *r*-I and *r*-II stars is causally linked to the binary nature of the stars. Furthermore, the detection of *r*-process-element rich stars in dwarf, subgiant, giant, and horizontal-branch evolutionary phases shows that the enhancement phenomenon is also not linked to the evolution of the stars.

We conclude that the moderate-to-high *r*-process-element abundances derived for these stars must be an imprint of the clouds from which the stars were formed. Detailed abundance analysis of larger samples of *r*-I and *r*-II stars is required to better constrain the nature of the objects and the chain of events that polluted the natal clouds of these stars. Moreover, the mechanism(s) for such sporadic, inhomogeneous enrichment of the ISM in early galaxies, and their implication for understanding the observed chemical composition of high-redshift DLA systems, should be considered in the next generation of models for the formation and early chemical evolution of galaxies.

Acknowledgements. This paper is based on observations made with the Nordic Optical Telescope, operated by the Nordic Optical Telescope Scientific Association at the Observatorio del Roque de los Muchachos, La Palma, Spain, of the Instituto de Astrofisica de Canarias. We thank several NOT staff members and students for obtaining most of the observations for us in service mode. The work of T.H. was supported by Sonderforschungsbereich SFB 881 "The Milky Way System" (subproject A4) of the German Research Foundation (DFG). T.C.B. and J.Y. acknowledge partial support for this work from grants PHY 08-22648; Physics Frontier Center/Joint Institute or Nuclear Astrophysics (JINA), and PHY 14-30152; Physics Frontier Center/JINA Center for the Evolution of the Elements (JINA-CEE), awarded by the US National Science Foundation. J.A. and B.N. gratefully acknowledge financial support from the Danish Natural Science Research Council and the Carlsberg Foundation. B.N. gratefully acknowledges partial support from the National Science Foundation NSF PHY11-25915. Furthermore, we thank the referee for helpful comments.

#### References

Aoki, W., Honda, S., Beers, T. C., & Sneden, C., 2003, ApJ, 586, 506 Aoki, W., Beers, T.C., Honda, S., & Carollo, D., 2010, ApJ, 723, L201

Article number, page 8 of 14

- Aoki, W., Beers, T.C., Lee, Y.S., et al. 2013, AJ, 145, 13
- Barklem, P.S., Christlieb, N., Beers, T.C., et al. 2005, A&A, 439, 129
- Bartkevicius, A., Sperauskas, J., Rastorguev, A. S., & Tokovinin, A. A., 1992,
- Baltic Astronomy, 1, 47 Beers, T.C., 2013, Nuclei in the Cosmos XII, Proceedings of Science, PoS (NIC-XII), 56
- Beers, T.C., & Christlieb N., 2005, ARA&A, 43, 531
- Beers, T.C., Flynn, C., Rossi, S., et al., 2007, ApJS, 168, 128
- Beers, T.C., Preston, G.W., & Shectman, S.A., 1985, AJ, 90, 2089
- Beers, T.C., Preston, G.W., & Shectman, S.A., 1992, AJ, 103, 1987
- Bond, H. E., 1980, ApJS, 44, 517
- Bonifacio, P., Spite, M., Cayrel, R., et al., 2009, A&A, 501, 519
- Buchhave, L.A., 2010, PhD thesis, Univ. of Copenhagen
- Buchhave, L., Latham, D.W., Johansen, A., et al., 2012, Nature, 486, 375
- Carney, B. W., & Latham, D. W., 1986, AJ, 92, 60
- Carney, B.W., Latham, D.W., Stefanik, R.P., et al., 2003, AJ, 125, 293
- Carney, B. W., Gray, D. F., Yong, D., et al., 2008, AJ, 135, 892
- Carrera, R., Pancino, E., Gallart, C., & del Pino, A., 2013, 434, 1681
- Cayrel, R., Depagne, E., Spite, M., et al., 2004, A&A, 416, 1117
- Christlieb, N., Beers, T.C., Barklem, P.S., et al., 2004, A&A, 428, 1027
- Christlieb, N., Schörck, T., Frebel, A., et al., 2008, A&A, 484, 721
- Famaey, B., Jorissen, A., Luri, X., et al., 2005, A&A, 430, 165
- Frebel, A., Christlieb, N., Norris, J.E., et al., 2007, ApJ, 660, L117
- Griffin, R., Gustafsson, B., Vieira, T., & Griffin, R., 1982, MNRAS, 198, 637
- Hayek, W., Wiesendahl, U., Christlieb, N., et al., 2009, A&A, 504, 511
- Hansen, T., Andersen, J., Nordström, B., Buchhave, L., & Beers, T.C., 2011, ApJ, 743, L1
- Henden, A.A., Levine, S., Terrell, D., & Welch, D.L., 2015, American Astronomical Society Meeting Abstracts, 225, 336.16
- Hill, V., Plez, B., Cayrel, R., et al., 2002, A&A, 387, 560
- Hollek, J. K., Frebel, A., Roederer, I. U., et al., 2011, ApJ, 742, 54
- Honda, S., Aoki, W., Ando, H., et al., 2004, ApJS, 152, 113
- Ivezic, Z., Beers, T.C., & Juric, M. 2012, ARA&A, 50, 251
- Kordopatis, G., Gilmore, G., Steinmetz, M., et al., 2013, AJ, 146, 134
- Mashonkina, L., Christlieb, N., Barklem, P.S., et al., 2010, A&A, 516, A46
- Mathieu, R.D., Latham, D.W., & Griffin, R.F., 1990, AJ, 100, 1899
- McClure, R.D., 1984, ApJ, 280, L31
- McClure, R.D., Fletcher, J.M., & Nemec, J.M., 1980, ApJ, 238, L35
- McWilliam, A., Preston, G.W., Sneden, C., & Searle, L., 1995, AJ, 109, 2757
- Mermilliod, J.-C., Andersen, J., Latham, D.W., & Mayor, M., 2007, A&A, 473, 829
- Mermilliod, J.-C., Mayor, M., & Udry, S., 2008, A&A, 473, 829
- Norris, J. E., Ryan, S. G., & Beers, T. C., 1996, ApJS, 107, 391
- Preston, G.W., & Sneden, C., 2001, AJ, 122, 1545
- Riebel, D., Meixner, M., Fraser, O., et al., 2010, ApJ, 723, 1195
- Roederer, I., Cowan, J.J, Preston, G.W., et al., 2014b, MNRAS, 445, 2970
- Roederer, I. U., Preston, G. W., Thompson, I. B., et al., 2014a, AJ, 147, 136
- Roederer, I., Lawler, J. E., Sneden, C., Cowan, J. J., Sobeck, J. S., & Pilachowski, C. A., 2008, ApJ, 675, 723
- Sneden, C., Cowan, J.J., Ivans, I.I., et al., 2000, ApJ, 533, L139
- Soubiran, C., Bienaymé, O, Mishenina, T. V., & Kovtyukh, V. V., 2008, A&A, 480, 91
- Tauris, T. M., & Takens, R. J., 1998, A&A, 330, 1047
- Tsangarides, S. A., Ryan, S. G., & Beers, T. C., 2003, Astronomical Society of the Pasific Conference Seried, CNO in the Universe, ed: Charbonnel, C., Schaerer, D., & Meynet, G., 304, 133
- Udry, S., Mayor, M., & Queloz, D., 1999, PASPC, 185, 367
- Wallerstein, G., Greenstein, J. L., Parker, R., Helfer, H. L., & Aller, L. H., 1963, ApJ, 137, 280
- Westin, J., Sneden, C., Gustafsson, B., & Cowan, J.J., 2000, ApJ, 530, 783
- Wilson, R. E., 1953, Carnegie Institute of Washington D.C. Publication 601
- Wilson, R. E., & Joy, A. 1950, ApJ, 111, 221
- Wood, P.R., 2000, PASA, 17, 18
- Woolley, R., & Harding, G.A., 1965, Royal Observatory Bulletin, 93, 363
- Yong, D., Norris, J.E., Bessell, M.S., et al., 2013, ApJ, 762, 26

## Appendix A: Individual heliocentric radial velocities Table A.3. CS 31082–001 measured for the programme stars

Table	A.1.	HD	20
-------	------	----	----

HJD	RV	RV <sub>err</sub>
	$({\rm km}~{\rm s}^{-1})$	$({\rm km}~{\rm s}^{-1})$
2454314.661653	-57.892	0.033
2454338.615723	-57.891	0.022
2454373.612652	-57.900	0.024
2454819.293270	-57.983	0.030
2455126.580295	-57.946	0.041
2455175.394755	-57.978	0.023
2455503.480513	-57.855	0.070
2455776.652777	-57.940	0.022
2455796.657395	-57.927	0.025
2455859.514789	-57.862	0.034
2456139.703103	-57.863	0.027
2456241.446457	-57.899	0.064
2456529.679820	-57.934	0.023
2456917.579578	-57.924	0.027

## Table A.2. CS 29497–004

HID	RV	RV <sub>err</sub>
IIJD		
	$({\rm km}~{\rm s}^{-1})$	$({\rm km}~{\rm s}^{-1})$
2454373.642892	104.329	0.116
2454705.631179	104.873	0.065
2454780.500993	105.409	0.292
2454819.320354	105.561	0.084
2455175.419215	105.010	0.063
2455415.686599	104.941	0.061
2455439.606743	105.124	0.060
2455796.671082	105.434	0.077
2455858.545060	105.060	0.060
2456191.589163	105.050	0.045
2456530.687786	104.829	0.054
2456956.535485	104.471	0.094

HJD	RV	RV <sub>err</sub>
	$({\rm km}~{\rm s}^{-1})$	$({\rm km}~{\rm s}^{-1})$
2454314.681742	138.985	0.044
2454338.656269	139.075	0.036
2454396.548819	139.095	0.050
2454480.372487	139.271	0.050
2454705.645953	139.049	0.048
2454780.529216	139.152	0.052
2454819.336946	139.207	0.036
2455059.684154	139.053	0.031
2455149.486943	139.131	0.047
2455207.337039	139.026	0.034
2455232.321077	139.059	0.036
2455415.734837	139.058	0.032
2455439.622078	138.995	0.027
2455485.577689	138.927	0.032
2455503.470979	138.867	0.139
2455776.741087	138.965	0.034
2455821.588602	138.997	0.025
2455882.542281	139.101	0.047
2456139.725335	138.991	0.040
2456276.485443	139.163	0.039
2456519.736731	138.956	0.024
2456574.672228	139.197	0.047
2456956.570319	139.252	0.078

## Table A.4. HE 0432–0923

HJD	RV	RV <sub>err</sub>
	$({\rm km}~{\rm s}^{-1})$	$({\rm km}~{\rm s}^{-1})$
2454338.702068	-64.948	0.983
2454373.722874	-64.876	1.097
2454396.715153	-66.294	1.602
2454406.637662	-64.942	1.710
2454459.590478	-62.264	2.232
2454480.431485	-65.026	1.202
2454516.372208	-64.832	0.592
2454780.591463	-64.462	1.896
2454819.450079	-64.460	1.351
2455075.713863	-65.352	1.544
2455176.552628	-64.543	0.684
2455232.419859	-65.290	1.106
2455531.609740	-64.654	1.303
2455620.393797	-63.236	2.281
2455944.449119	-66.678	2.308
2456191.699846	-64.856	1.104
2456545.689792	-64.892	1.340

## **Table A.5.** HE 0442–1234

HJD	RV	RV <sub>err</sub>
	$({\rm km}~{\rm s}^{-1})$	$({\rm km}~{\rm s}^{-1})$
2454338.746568	231.895	0.043
2454373.755033	231.272	0.022
2454396.675349	231.387	0.045
2454406.673221	231.488	0.047
2454480.469787	231.625	0.037
2454496.400729	231.149	0.135
2454516.413321	231.777	0.020
2454705.704003	230.516	0.030
2454780.549248	230.670	0.046
2454793.526401	230.398	0.173
2454819.485376	231.059	0.041
2454852.550506	231.299	0.045
2455059.709842	254.627	0.039
2455079.721105	255.868	0.030
2455126.674591	252.221	0.032
2455149.614597	250.514	0.037
2455171.540400	248.975	0.021
2455207.416924	246.988	0.029
2455232.382885	245.710	0.030
2455439.745696	240.146	0.032
2455478.744628	239.853	0.067
2455531.646433	239.862	0.033
2455821.705466	236.600	0.024
2455944.486938	236.352	0.046
2455971.360048	236.071	0.040
2456191.737737	234.847	0.023
2456574.706961	233.444	0.020
2456956.723997	231.920	0.055

**Table A.6.** HE 0524–2055

HJD	RV	RV <sub>err</sub>
	$({\rm km}~{\rm s}^{-1})$	$({\rm km}~{\rm s}^{-1})$
2454396.640800	255.070	0.185
2454406.717056	255.306	0.110
2454480.496860	255.712	0.098
2454820.481773	255.614	0.142
2455149.688274	255.624	0.084
2455207.491478	255.546	0.104
2455503.608363	255.614	0.551
2455531.544536	255.478	0.171
2455882.598085	255.358	0.108
2456005.376504	255.236	0.360
2456207.754219	255.340	0.082
2456603.661353	255.443	0.088
2456956.750015	255.185	0.196

Table A.7. HE 1044-2509

HJD	RV	RV <sub>err</sub>
	$({\rm km}~{\rm s}^{-1})$	$({\rm km}~{\rm s}^{-1})$
2454909.489857	342.628	3.089
2454930.426948	369.639	1.671
2455174.767340	379.567	2.399
2455207.625989	362.229	1.939
2455620.563564	384.868	1.939
2455704.385256	343.075	2.077
2455712.405032	335.836	1.872
2455718.397062	358.699	2.243
2455722.397011	375.517	1.896
2455725.396840	386.965	3.807
2455730.395197	385.629	2.338
2455733.391004	378.210	3.132
2455738.401973	354.412	1.072
2456796.438819	363.768	1.346

## Table A.8. HE 1105+0027

HJD	RV	RV <sub>err</sub>
	$({\rm km}~{\rm s}^{-1})$	$({\rm km}~{\rm s}^{-1})$
2454459.682587	76.353	1.799
2454464.668667	76.746	1.762
2454516.585694	75.947	1.514
2454909.650314	75.405	0.794
2455232.610390	76.608	0.991
2455344.429621	76.620	1.860
2455531.735132	76.372	1.831
2455662.477811	76.280	1.239
2456033.449115	75.442	1.403

**Table A.9.** HE 1127–1143

HJD	RV	RV <sub>err</sub>
	$({\rm km}~{\rm s}^{-1})$	$({\rm km}~{\rm s}^{-1})$
2454459.748479	229.676	2.402
2454481.662602	229.183	1.172
2454964.473253	228.850	1.277
2455232.656932	228.583	1.005
2455620.602643	229.334	1.314
2455662.541359	228.736	1.308
2456458.454152	229.734	0.725

Table A.10. HE 1219-0319

HJD	RV	RV <sub>err</sub>
	$({\rm km}~{\rm s}^{-1})$	$({\rm km}~{\rm s}^{-1})$
2454481.728699	163.210	3.750
2454625.460187	162.919	1.680
2455620.657226	163.474	2.343
2456090.413526	161.166	2.464
2456652.702430	161.310	2.342

## Table A.11. HE 1430+0053

HJD	RV	RV <sub>err</sub>
	$({\rm km}~{\rm s}^{-1})$	$({\rm km}~{\rm s}^{-1})$
2454219.667720	-107.225	0.276
2454314.443374	-108.199	0.203
2454459.780220	-107.456	0.161
2454464.791534	-107.738	0.217
2454480.776288	-107.848	0.177
2454625.420967	-107.371	0.217
2454930.698058	-107.699	0.173
2454951.700884	-107.748	0.256
2454987.473997	-107.662	0.181
2455232.782505	-107.709	0.145
2455344.579755	-107.138	0.179
2455620.687317	-107.719	0.243
2455662.702207	-107.560	0.173
2455704.614991	-107.359	0.157
2455738.545590	-108.383	0.218
2455776.455326	-108.773	0.204
2456005.755704	-108.120	0.622
2456033.623529	-108.201	0.206
2456078.504562	-107.171	0.187
2456712.726996	-107.900	0.651

## Table A.12. HE 1523-0901

HJD	RV	RV <sub>err</sub>
	$({\rm km}~{\rm s}^{-1})$	$({\rm km}~{\rm s}^{-1})$
2454219.705449	-163.546	0.016
2454254.642226	-163.593	0.039
2454285.507316	-163.348	0.015
2454314.462351	-163.385	0.012
2454625.508366	-163.091	0.010
2454930.677427	-163.244	0.016
2454951.718880	-162.971	0.017
2454964.675531	-162.951	0.022
2454987.509060	-163.041	0.014
2455344.542474	-162.849	0.013
2455415.386096	-163.549	0.010
2455439.363821	-163.724	0.016
2455620.738975	-162.875	0.017
2455662.681656	-163.110	0.012
2455704.633870	-163.372	0.016
2455738.564258	-163.723	0.020
2455776.438140	-163.732	0.016
2456005.728789	-163.530	0.020
2456078.539561	-163.442	0.015
2456307.786409	-163.457	0.016
2456351.717323	-163.347	0.014
2456372.687769	-163.477	0.014
2456399.619896	-163.371	0.015
2456426.543882	-163.298	0.021
2456474.451216	-163.108	0.011
2456488.426825	-162.960	0.024
2456489.500440	-163.000	0.015
2456520.424407	-162.818	0.020
2456529.377789	-162.938	0.017
2456664.770980	-163.461	0.012
2456685.790500	-163.626	0.011
2456712.759468	-163.414	0.020
2456796.646910	-162.880	0.011
2456813.610868	-162.988	0.015

Table A.13.	CS 22892-05	52
-------------	-------------	----

HJD	RV	RV <sub>err</sub>
	$({\rm km}~{\rm s}^{-1})$	$({\rm km}~{\rm s}^{-1})$
2454314.576915	13.178	0.053
2454338.541838	13.553	0.136
2454373.414188	13.559	0.053
2454390.364640	13.579	0.079
2454625.684458	13.594	0.058
2454665.611641	13.917	0.063
2454705.568239	13.747	0.051
2455009.693164	13.480	0.098
2455059.511399	13.695	0.076
2455174.314885	13.374	0.050
2455415.522393	13.471	0.061
2455531.326532	13.467	0.108
2455704.706380	13.742	0.090
2455776.612557	13.367	0.049
2455822.600538	13.505	0.103
2455882.349889	13.624	0.051
2456139.644767	13.413	0.087
2456191.399426	13.585	0.099
2456488.673600	13.584	0.066

## **Table A.14.** HE 2224+0143

HJD	RV	RV <sub>err</sub>
	$({\rm km}~{\rm s}^{-1})$	$({\rm km}~{\rm s}^{-1})$
2454314.626987	-113.002	0.070
2454338.455766	-113.041	0.061
2454373.470335	-113.043	0.113
2454625.646394	-112.867	0.147
2454665.630399	-112.981	0.118
2454705.522460	-113.104	0.115
2455009.711530	-113.138	0.099
2455059.529868	-113.020	0.056
2455070.548978	-112.989	0.159
2455175.444551	-113.221	0.079
2455344.685686	-112.945	0.119
2455415.497735	-112.930	0.102
2455439.426753	-112.968	0.103
2455503.356818	-113.402	0.352
2455531.410900	-113.220	0.136
2455704.677515	-113.216	0.095
2455776.507942	-112.924	0.093
2455796.580352	-112.817	0.094
2455882.328613	-113.245	0.106
2456078.720195	-113.064	0.081
2456140.610920	-113.674	0.186
2456191.379978	-113.152	0.059
2456488.693610	-113.205	0.084
2456956.553882	-112.876	0.303

## Table A.15. HE 2244-1503

HJD	RV	RV <sub>err</sub>
	$({\rm km}~{\rm s}^{-1})$	$({\rm km}~{\rm s}^{-1})$
2454338.580931	147.980	1.346
2454373.501898	148.051	1.007
2454390.393739	148.275	1.573
2454665.675576	147.791	1.192
2455059.563356	147.724	1.446
2455149.413670	148.224	1.470
2455415.573319	148.194	1.123
2455439.540189	147.532	1.306
2455478.531528	147.567	0.899
2455738.686456	147.855	0.872
2455776.556273	147.947	1.562
2455822.637317	148.094	1.569
2456191.476165	148.111	0.922
2456545.578750	147.649	1.362

HJD RV

Table A.17. CS 30315-029

HJD	RV	RV <sub>err</sub>
	$({\rm km}~{\rm s}^{-1})$	$({\rm km}~{\rm s}^{-1})$
2454314.742671	-168.937	0.074
2454373.581743	-169.408	0.066
2454705.601838	-169.668	0.074
2455059.649134	-169.963	0.071
2455175.377253	-168.867	0.130
2455415.665073	-169.830	0.078
2455776.636347	-169.582	0.071
2455796.640879	-169.184	0.055
2455821.555408	-169.165	0.065
2455859.497621	-169.214	0.092
2455882.472080	-169.087	0.100
2456139.682491	-169.008	0.242
2456530.669987	-169.196	0.120
2456987.357305	-169.738	0.077

Table A.16. HD 221170

HJD	RV	RV <sub>err</sub>
	$({\rm km}~{\rm s}^{-1})$	$({\rm km}~{\rm s}^{-1})$
2454314.636048	-121.161	0.010
2454338.524441	-121.179	0.009
2454373.528280	-121.107	0.009
2454390.345759	-121.253	0.010
2454406.586097	-121.114	0.011
2454480.397616	-121.164	0.013
2454625.656022	-121.267	0.012
2454705.500584	-121.138	0.017
2454780.452621	-121.111	0.012
2454793.471559	-121.182	0.011
2454820.348668	-121.321	0.014
2455009.719853	-121.078	0.011
2455059.695625	-121.185	0.009
2455071.639351	-121.199	0.017
2455171.399245	-121.340	0.008
2455344.693948	-121.230	0.011
2455415.506520	-121.259	0.012
2455439.446714	-121.227	0.008
2455503.346059	-121.358	0.014
2455531.470241	-121.412	0.011
2455704.717098	-121.256	0.009
2455738.710786	-121.253	0.018
2455776.728437	-121.333	0.012
2455796.566301	-121.342	0.011
2455859.532089	-121.249	0.009
2455892.424873	-121.011	0.029
2455915.320942	-121.166	0.077
2456140.740348	-121.075	0.010
2456241.340390	-121.056	0.013
2456488.721460	-121.000	0.010

# Appendix B: Literature data for the programme stars

**Table B.1.** Mean heliocentric radial velocities from the literature and total time-span covered for the single stars

Star ID	$\Delta T$ Total	RV (this work)	RV (lit)	Ν	Ref
	(days)	$({\rm km}~{\rm s}^{-1})$	$({\rm km}~{\rm s}^{-1})$		
HD 20	10011	-57.914	-57.4	3	Carney & Latham (1986)
			-57.2	13	Carney et al. (2003)
			-57.5	1	Barklem et al. (2005)
CS 29497–004	4742	+105.008	+105.1	1	Barklem et al. (2005)
CS 31082-001	5193	+139.068	+139.1	8	Hill et al. (2002)
			+138.9	2	Aoki et al. (2003)
			+138.2	1	Tsangarides et al. (2003)
			+138.9	1	Honda et al. (2004)
			+139.4	1	Barklem et al. (2005)
			+139.0	1	Carrera et al. (2013)
			+138.4	1	Kordopatis et a. (2013)
			+138.9	1	Roederer et al. (2014a)
HE 0432-0923	3582	-64.800	-66.6	1	Barklem et al. (2005)
HE 0524-2055	4032	+255.425	+255.3	1	Barklem et al. (2005)
HE 1105+0027	3267	+76.197	+77.0	1	Barklem et al. (2005)
HE 1127–1143	3785	+229.157	+228.5	1	Barklem et al. (2005)
HE 1219–0312	3885	+162.416	+163.6	1	Barklem et al. (2005)
			+163.1	5	Hayek et al. (2009)
HE 1430+0053	3942	-107.749	-107.4	1	Barklem et al. (2005)
CS 22892–052	8788	+13.549	+13.1	10	McWilliam et al. (1995)
			+13.6	1	Norris et al. (1996)
			+12.5	15	Preston & Sneden (2001)
			+13.2	1	Aoki et al. (2003)
			+12.7	1	Honda et al. (2004)
			+14.5	1	Barklem et al. (2005)
			+13.3	1	Bonifacio et al. (2009)
			+13.0	2	Roederer et al. (2014a)
HE 2224+0143	3968	-113.085	-112.3	1	Barklem et al. (2005)
HE 2244-1503	3960	+147.928	+148.1	1	Barklem et al. (2005)
HD 221170	10921	-121.201	-119.0	4	Wilson (1953)
			-123.7	3	Wallerstein et al. (1963)
			-121.8	18	Carney et al. (2003)
			-120.7	1	Barklem et al. (2005)
			-121.7	1	Carney et al. (2008)
			-121.8	1	Soubiran et al. (2008)
CS 30315-029	4741	-169.346	-169.2	1	Barklem et al. (2005)

 Table B.2. Mean heliocentric radial velocities for single stars not included in the programme

Star ID	$\Delta T$ Total	RV	Ν	Ref
	(days)	$({\rm km}~{\rm s}^{-1})$		
HD 115444	8812	-27.6	3	Griffin et al. (1982)
		-26.2	2	Bartkevicius et al. (1992)
		-27.1	2	Aoki et al. (2003)
		-27.2	1	Famaey et al. (2005)
HD 122563	21575	-26.1	3	Wilson (1950)
		-26.5	6	Wallerstein et al. (1963)
		-24.9	6	Woolley (1965)
		-26.0	1	Bond (1980)
		-26.0	1	Roederer et al. (2008)
		-26.4	1	Bonifacio et al. (2009)
		-25.6	2	Hollek et al. (2011)
		-26.1	3	Roederer et al. (2014a)