Measurements of charm rare decays at LHCb

CLAUDIA VACCA¹

Department of Physics Universitá degli Studi di Cagliari, Cagliari, ITA, INFN Sezione di Cagliari, CERN

Following the intriguing hints of deviations from the Standard Model in rare B meson decays, searches for rare and forbidden decays of charm hadrons become a hot topic again. We present recent results on Flavour Changing Neutral Current $D^0 \to \mu^+\mu^-$, $D^0 \to \mu^+\mu^-\pi^+\pi^-$, $D^{\pm}_{(s)} \to \pi^{\pm}\mu^+\mu^-$ and LFV $D^{\pm}_{(s)} \to \pi^{\mp}\mu^{\pm}\mu^{\pm}$ obtained at LHCb. Some future prospects on the field of charm rare decays are also ex-

Some future prospects on the field of charm rare decays are also explained as well as some predictions on what is expected after LHC Run II and LHCb Upgrade.

PRESENTED AT

The 7th International Workshop on Charm Physics (CHARM 2015)
Detroit, MI, 18-22 May, 2015

¹on behalf of LHCb collaboration.

1 Introduction

Charm rare decays represent a unique chance to investigate Flavour Changing Neutral Currents (FCNC) processes mediated by up-type quarks. These studies, which are complementary to those on B and K sectors, together with those on Lepton Number Violating (LNV) processes, could allow to test Standard Model predictions and have a privileged point of view on confirming or rejecting New Physics (NP) theories. In fact, FCNC processes are highly suppressed on Standard Model and only allowed at loop level and the Glashow-Iliopoulos-Maiani (GIM) suppression affects D decays, involving $c \to u\mu^+\mu^-$ processes, more than B ones, due to the absence of a high-mass down-type quark.

The extremely low branching fraction predicted by the SM make the $D \to h(h)\mu\mu$ decays be perfect candidates to investigate NP models predicting enhancements up to several orders of magnitude.

Furthermore, multibody semileptonic decays allow angular studies such as searches for Forward-backward asymmetries, which could also be enhanced by some NP effects to $\mathcal{O}(1\%)$ [1] [2].

2 The LHCb detector

The Large Hadron Collider-beauty (LHCb) detector is a single-arm forward spectrometer, aimed to study b- and c-hadrons rare decays, CP violation, test the quark model and investigate the physics beyond the Standard Model (matter-antimatter asymmetry). For this aim, it works under low luminosity conditions, with few p-p interactions per bunch crossing to ensure a better reconstructibility of events. These properties, together with an excellent muon identification, a high momentum resolution (0.4% $< \delta p/p < 0.6\%$), very good performance in reconstruction of vertices and a high performance trigger, flexible and configurable make LHCb be a very suitable detector for studying charm rare decays. Moreover, $b\bar{b}/c\bar{c}$ pairs are predominately produced at high $|\eta|$ and $5(2)\cdot10^{12}~D^0(D^+)$ have been produced in LHCb acceptance (1.9 $< \eta < 4.9$) in $3fb^{-1}$ of integrated luminosity at $\sqrt{s} = 7$ -8 TeV.

3 Search for the rare decay $D^0 \to \mu^+ \mu^-$

The measurement on $D^0 \to \mu^+\mu^-$ branching fraction [3] has been performed by analysing a data sample corresponding to an integrated luminosity of 0.9 fb^{-1} of pp collisions collected at a centre-of-mass energy of 7 TeV by the LHCb experiment.

This FCNC process is expected to be extremely rare in SM, due to an additional helicity suppression. The short distance contributions $(\mathcal{O}(10^{-18}))$ [4] are negligible with respect to long distance ones which are dominated by a two-photons intermediate

state. The current upper limit on $\mathcal{B}(D^0 \to \gamma \gamma)$ is $2.6 \cdot 10^{-6}$ [5] and translates into an upper bound for SM predictions of $\mathcal{O}(10^{-11})$.

The previous limit on this branching fraction was set by the Belle Collaboration to $1.4 \cdot 10^{-7}$ [6].

The search for the decay is performed using $D^{*+} \to D^0(\mu^+\mu)\pi^+$ decays, with the D^{*+} produced directly at a p-p collision primary vertex.

The $D^{*+} \to D^0(\pi^+\pi^-)\pi^+$ has been selected as a normalisation mode and the branching fraction has been obtained from:

$$\mathcal{B}(D^0 \to \mu^+ \mu^-) = \frac{N_{\mu^+ \mu^-}}{N_{\pi^+ \pi^-}} \cdot \frac{\epsilon_{\pi\pi}}{\epsilon_{\mu\mu}} \cdot \mathcal{B}(D^0 \to \pi^+ \pi^-).$$

Some control channels $(D^{*+} \to D^0(K^-\pi^+)\pi^+, D^0 \to K^-\pi^+$ without the D^*+ assumption, $J/\Psi \to \mu^+\mu^-$) have been used to determine muon identification and trigger efficiencies and in particular the $D^0 \to K^-\pi^+$ sample has been used to control the misidentification rate of the pion as muon, which was one of the major aspects of the analysis.

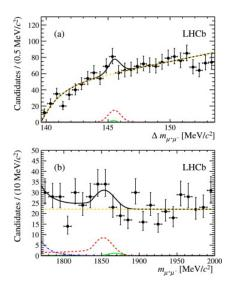


Figure 1: (a) Invariant mass difference with $m_{\mu^+\mu}$ in the range 1820-1885 MeV/ c^2 and (b) invariant mass $m_{\mu^+\mu^-}$, with $\Delta m_{\mu^+\mu^-} = m_{\pi^+\mu^+\mu^-}$ in the range 144-147 MeV/ c^2 for $D^{*+} \to D^0(\mu^+\mu^-)\pi^+$ candidates. The projections of the two-dimensional unbinned extended maximum likelihood fit are overlaid. The curves represent the total distribution (solid black), the $D^{*+} \to D^0(\pi^+\pi^-)\pi^+$ (dashed red), the combinatorial background (dashed yellow), the $D^{*+} \to D^0(K^-\pi^+)\pi^+$ (dash-dotted blue), the $D^{*+} \to D^0(\pi^-\mu^+\nu_\mu)\pi^+$ (dash-dotted purple) and the signal $D^{*+} \to D^0(\mu^+\mu^-)\pi^+$ (solid green) contribution.

The backgroud originates from two sources:

• peaking background (2- or 3-body D^0 decays in which hadrons are misidentified as muons), reduced by applying tight particle identification criteria;

• combinatorial background, due to semileptonic decays of beauty and charm hadrons, suppressed by a multivariate selection based on a boosted decision tree whose input variables are: the D^0 pointing angle θ_D , χ^2_{IP} of D^0 vertex and the two muons, minimum p_T of the two muons, χ^2_{KF} (Kalman filter) of the constrained fit, positively-charged muon angle in the D^0 rest frame with respect to the D^0 flight direction and D^0 angle in the D^{*+} rest frame with respect to the D^{*+} flight direction.

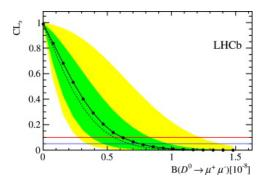


Figure 2: Confidence levels (CLs) (solid line) as a function of the assumed $D^0 \to \mu^+ \mu$ branching fraction and median (dashed line), 1σ and 2σ bands of the expected CLs, in the background-only hypothesis, obtained with the asymptotic CLs method. The horizontal line corresponding to CLs=0.05 is also drawn.

The result obtained for the upper limit on this branching fraction is:

$$\mathcal{B}(D^0 \to \mu^+ \mu^-) < 6.2 (7.6) \cdot 10^{-9}$$
 at 90% (95%) CL

and represents an improvement by a factor 20 with respect to the previous limit, but still lets 2 orders of magnitude to be investigated before reaching the value predicted in the SM.

4 Search for $D^0 \to \pi^+\pi^-\mu^+\mu^-$ decay

The $D^0 \to \pi^+\pi^-\mu^+\mu^-$ decay branching fraction is dominated by long distance contributions such as $D^0 \to V(\mu^+\mu^-)\pi^+\pi^-$ ($O(10^{-6})$), in which muons come from a resonance (ρ, ϕ, η) . The measurement performed at LHCb [9] aims at constraining the short distance contribution to this decay. This is an FCNC process whose branching fraction is expected to be lower than 10^{-9} in the SM and for this reason it can be used to probe NP.

The best limit before this result was $3.0 \cdot 10^{-5}$ at 90% CL (confidence level) and was performed by E791 Collaboration [7].

The data sample used corresponds to an integrated luminosity of 1.0 fb^{-1} at \sqrt{s} = 7 TeV collected by the LHCb detector.

The sample of D^0 s is originated from the decay $D^{*+} \to D^0 \pi^+$. The analysis is performed in di-muon mass regions, to minimize the leakage coming from resonances. The so-called signal regions are defined as $250 < m_{\mu\mu} < 525 MeV/c^2$ and $m_{\mu\mu} > 1100 MeV/c^2$.

The selection has been performed by combining a multivariate analysis based on BDT(input variables: θ_D , χ^2 of D^0 decay vertex and flight distance, χ^2_{IP} , p and p_T of all final state tracks, χ^2 of the vertex and p_T of the D^{*+} candidate, maximum distance of closest approach between all pairs of tracks forming the D^0 and D^{*+} candidates) and some requirements on muon particle identification. A peaking background is originated from the misidentification of pions in the decay $D^0 \to \pi^+\pi^-\pi^+\pi^-$, while a secondary source is combinatorial one.

The measurement has been normalised to a reference sample of $D^0 \to \pi^+\pi^-\phi(\mu^+\mu^-)$ decays. Unfortunately, the branching fraction of this decay has not been measured directly. Its value has been derived from the fit fractions of the various $\phi(K^+K^-)\pi^+\pi^-$ contributions found by the amplitudes analysis for the $D^0 \to K^+K^-\pi^+\pi^-$ decay reported in [8], and from the $\frac{\mathcal{B}(\phi \to \mu^+\mu^-)}{\mathcal{B}(\phi \to K^+K^-)}$ ratio. This procedure results in a systematic uncertainty of 17% on the branching fraction of the normalisation mode, which dominated the total uncertainty: $(B)(D^0 \to \pi^+\pi^-\phi(\mu^+\mu^-)) = (5.2 \pm 1.1) \cdot 10^{-7}$.

The $D^0 \to \pi^+\pi^-\mu^+\mu^-$ yields have also been fitted in the regions where the ϕ and ρ resonances peak. In order to evaluate the size of the leakage from resonances into the signal regions, the fraction of such decays lying in these regions was estimated assuming Breit-Wigner lineshapes. No interference between amplitutes has been considered, since the corresponding effects are negligible at the level of precision reachable.

The signal and background yields have been measured using an unbinned maximum likelihood fit of two-dimensional $[m_{\pi\pi\mu\mu}, \Delta {\rm m}]$ distributions in ranges 1810-1920 MeV/ c^2 and 140-151.4 MeV/ c^2 respectively, with $\Delta {\rm m} = m_{\pi\pi\mu\mu\pi} - m_{\pi\pi\mu\mu}$ (Fig.3).

The result obtained for the branching fraction in the signal regions has been extrapolated to the whole dimuon mass window by assuming a phase space model.

The upper limit for the branching fraction is set to:

$$\mathcal{B}(D^0\to\pi^+\pi^-\mu^+\mu^-)<5.5(6.7)\cdot 10^{-7}$$
 at 90% (95%) CL

This limit improves the previous one by a factor almost 70, but still lays 2 orders of magnitude above SM predictions.

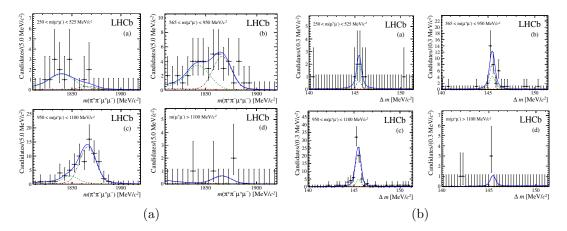


Figure 3: [1] Distribution of $m(\pi^+\pi^-\mu^+\mu^-)$ for $D^0 \to \pi^+\pi^-\mu^+\mu^-$ candidates in the a) low $m(\mu^+\mu^-)$, $b)\rho/\omega$, (c) ϕ , and (d) high- $m(\mu^+\mu^-)$ regions, with Δm in the range 144.4-146.6 MeV/ c^2 . [2] Distribution of Δm for $D^0 \to \pi^+\pi^-\mu^+\mu^-$ candidates in the a) low $m(\mu^+\mu^-)$, $b)\rho/\omega$, (c) ϕ , and (d) high- $m(\mu^+\mu^-)$ regions, with D^0 invariant mass in the range 1840-1888 MeV/ c^2 . The data are shown as points (black) and the t result (dark blue line) is overlaid. The components of the t are also shown: the signal (lled area), the $D^0 \to \pi^+\pi^-\pi^+\pi^-$ background (green dashed line) and the non-peaking background (red dashed-dotted line).

5 Search for
$$D_{(s)}^+ \to \pi^+ \mu^+ \mu^- / D_{(s)}^+ \to \pi^- \mu^+ \mu^+$$
 decays

The measurement of the $D^+_{(s)} \to \pi^+ \mu^+ \mu^-$ and $D^+_{(s)} \to \pi^- \mu^+ \mu^+$ [10] branching fractions has been performed at LHCb using proton-proton collision data, corresponding to an integrated luminosity of 1.0 fb^{-1} at \sqrt{s} =7 TeV recorded in 2011.

While the $D^+ \to \pi^+ \mu^+ \mu^-$ decay is dominated by $D^+ \to \pi^+ V(\mu^+ \mu^-)$ long distance contributions and also receives contribution from the FCNC process, we aimed at probing that the $D_s^+ \to \pi^+ \mu^+ \mu^-$ proceeds via a weak annihilation CKM suppressed. The latter can also be used to normalise a potential weak annihilation contribute in the $D^+ \to \pi^+ \mu^+ \mu^-$. The limits set for these processes before LHCb measurement were

$$\mathcal{B}(D^+ \to \pi^+ \mu^+ \mu^-) < 3.9 \cdot 10^{-6} \, [12] \\ \mathcal{B}(D_s^+ \to \pi^+ \mu^+ \mu^-) < 2.6 \cdot 10^{-5} \, [13]$$

The $D_{(s)}^+ \to \pi^- \mu^+ \mu^+$ decay is a LNV (Lepton Number Violation) process, and thus prohibited in the SM, since it could only happen via lepton mixing mediated by non -SM particle as a Majorana neutrino. The previous limits established for these decays were $\mathcal{O}(10^{-6})$ for the $D^+ \to \pi^- \mu^+ \mu^+$ [11] and one order of magnitude above for the $D_s^+ \to \pi^- \mu^+ \mu^+$ [11].

The measurement has been performed using the $D_{(s)}^+ \to \pi^+ \phi(\mu^+ \mu^-)$ as a control channel. The only peaking background contributing is that originated from $D_{(s)}^+ \to$

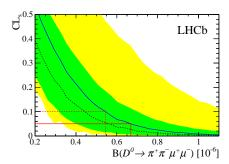


Figure 4: Observed (solid curve) and expected (dashed curve) CLs values as a function of $\mathcal{B}(D^0 \to \pi^+\pi^-\mu^+\mu^-)$. The green (yellow) shaded area contains 68.3% and 95.5% of the results of the analysis on experiments simulated with no signal. The upper limits at the 90(95)% CL are indicated by the dashed (solid) line.

 $\pi^+\pi^+\pi^-$). Candidates have been selected via a multivariate analysis based on BDT (the input variables used are θ_D, χ^2 of $D_{(s)}^+$ decay vertex and fligh distance,p and p_T of all tracks, IP χ^2 of all tracks, maximum distance of closest approach between all pairs of tracks in the candidate $D_{(s)}^+$ decay) and some requirements on particle identification variables.

The yields have been obtained with a binned maximum likelihood fit. Details are shown in Fig.5 in $m(\mu^+\mu^-)$ bins.

The results extrapolated to the full dimuon mass spectrum are:

$$\begin{array}{l} \mathcal{B}(D^+\to\pi^+\mu^+\mu^-) < 7.3(8.3) \cdot 10^{-8} \text{ at } 90\% (95\%) \text{ CL} \\ \mathcal{B}(D_s^+\to\pi^+\mu^+\mu^-) < 4.1(4.8) \cdot 10^{-7} \text{ at } 90\% (95\%) \text{ CL} \\ \mathcal{B}(D^+\to\pi^-\mu^+\mu^+) < 2.2(2.5) \cdot 10^{-8} \text{ at } 90\% (95\%) \text{ CL} \\ \mathcal{B}(D_s^+\to\pi^-\mu^+\mu^+) < 1.2(1.4) \cdot 10^{-7} \text{ at } 90\% (95\%) \text{ CL} \end{array}$$

and represent an improvement by a factor 50 with respect to previous limits, but are still one order of magnitude above several NP predictions on $D_{(s)}^+ \to \pi^+ \mu^+ \mu^-$ [14].

6 Future prospects

The strictest limit on the results currently obtained on charm rare decays field is certainly the statistic available.

As it is well known, LHC is imminently starting with Run II data taking, which in the specific case of LHCb will enhance the energy in the centre of mass from 8 to 13 TeV. At the end of Run II, LHCb will have collected data corresponding to an integrated luminosity of 8 fb^{-1} . Assuming that efficiencies and signal-to-background ratio will stay unvaried, it is possible to predict an improvement on current limits by simply scaling them according to the increased statistics. The improvements due to the data collected during Run II should be limited (Tab.1).

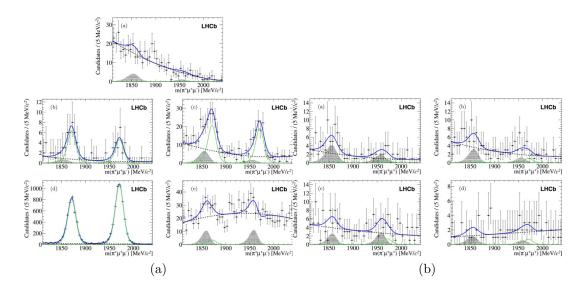


Figure 5: Invariant mass distributions for: $[1]D_{(s)}^+ \to \pi^+\mu^+\mu^-$ candidates in the ve m $(\mu^+\mu^-)$ bins: a) low-m $(\mu^+\mu^-)$ [250-525] MeV/c^2 , b) η [525-565] MeV/c^2 , c) ρ/ω [565-850] MeV/c^2 , d) ϕ [850-1250] MeV/c^2 , e) high-m $(\mu^+\mu^-)$ [1250-2000] MeV/c^2 ; [2] $D_{(s)}^+ \to \pi^-\mu^+\mu^+$ candidates in the ve m $(\mu^+\pi^-)$ bins: a) 250-1140 MeV/c^2 , b) 1140-1340 MeV/c^2 , c) 1340-1550 MeV/c^2 , d) 1540-2000 MeV/c^2 .

The data are shown as points (black) and the total PDF (dark blue line) is overlaid. The components of the t are also shown: the signal (light green line), the peaking background (solid area) and the non-peaking background (dashed line).

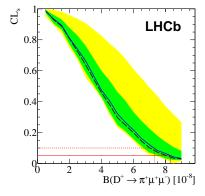


Figure 6: Observed (solid curve) and expected (dashed curve) CLs values as a function of $(B)(D^+ \to \pi^+ \mu^+ \mu^-)$. The green (yellow) shaded area contains the $\pm 1\sigma$ ($\pm 2\sigma$) interval of possible results compatible with the expected value if only background is observed. The upper limits at the 90% (95%) CL are indicated by the dashed (solid) line.

Mode	Run I	Run II	Upgrade
$D^0 \to hh'\mu^+\mu^-$	few 10^{-7}	fewer 10^{-7}	10^{-8}
$D^0 \to \mu^+ \mu^-$	few 10^{-9}	fewer 10^{-9}	10^{-10}
$D^+ \to \pi^+ \mu^+ \mu^-$	10^{-8}	fewer 10^{-8}	10^{-9}
$D_s^+ \to K^+ \mu^+ \mu^-$	few 10^{-7}	fewer 10^{-7}	10^{-8}
$\Lambda \to p\mu\mu$	10^{-7}	fewer 10^{-7}	10^{-8}
$D^0 \to e\mu$	few 10^{-8}	fewer 10^{-8}	10^{-9}
$\sigma_{A_{CP}}(D^0 \to \phi \gamma)$	$\sim 10\%$	$\sim 5\%$	

Table 1: Prediction on upper limits on branching fractios, based on Run I results (second column).

Mode	Run II	Upgrade
$D^+ \to \pi^+ \mu^+ \mu^-$	0.6%(30000 ev.)	0.2%(300000 events)
$D^0 \to \pi^+ \pi^- \mu^+ \mu^-$	3%(1500 ev.)	1%(15000 events)
$D^0 \to K^- \pi^+ \mu^+ \mu^-$	1%(10000 ev.)	0.3%(100000 events)
$D^0 \to K^+ \pi^- \mu^+ \mu^-$	40%(30 ev.)	12%(300 events)
$D^0 \to K^+ K^- \mu^+ \mu^-$	11%(150 events)	4%(1500 events)

Table 2: Prediction on sensitivities to asymmetries in multi-body rare decays.

After the Upgrade phase, with $\sqrt{s} = 14$ TeV, with a total amount of 50 fb^{-1} , one more order of magnitude could be reachable (Tab.1), allowing to confirm or discredit some NP models predictions which still lay between current limits and the SM theory.

As written in the introduction, there is a stimulating field which is still to be investigated, and represents a great chance to test NP theories and SM too. Indeed, the multibody charm decays allow to explore CP [15], forward-backward [16]-[17] and also T-odd asymmetries [18] fields. Enhancements of $\mathcal{O}(1\%)$ asymmetries could be measurable in $D^+ \to \pi^+ \mu \mu$, while $\mathcal{O}(5\%)$ may be detectable with $D^0 \to \pi^+ \pi \mu \mu$ (Tab.2).

However, these expectations could improve significantly under the upgrade conditions due to the contribution of improvements in the analyses, combination of modes, which might matter more than individual sensitivities, and an offline reconstrucion quality available in a fully software trigger, with an improvement of efficiencies that could reach a factor 3.

7 Conclusion

The results presented are all best world limits.

An update of $D^0 \to \mu^+\mu^-$ is currently in progress and the results obtained in the search for the Lepton Flavour Violating $D^0 \to e^{\pm}\mu^{\mp}$ will become public soon. Another measurement, the $D^0 \to K^{\mp}\pi^{\pm}\mu^{+}\mu^{-}$ branching fraction should very soon be public. It will serve as a normalisation mode in the future analyses ssearchinf for NP in $D^0 \to hh'\mu^{+}\mu^{-}$ decays, that are presently on going.

In the next decade, the available datasets will be multiplied by two orders of magnitude. It will make more sophisticated measurements, like CP or angular asymmetries, possible.

References

- [1] S. Fajfer and N. Kosnik, Resonance catalyzed CP asymmetries in $D \to P l^+ l^-$, PRD 87 (2013) 054026.
- [2] S. Fajfer, N. Kosnik, and S. Prelovsek, Updated constraints on new physics in rare charm decays, Phys. Rev. D76 (2007) 074010.
- [3] The LHCb Collaboration, Phys.Lett.B, Vol.725, 2013, 1524.
- [4] G. Burdman, E. Golowich, J. L. Hewett, S. Pakvasa, PRD 66 (2002) 014009.
- [5] The BaBar Collaboration, PRD 85 (2012) 091107.
- [6] The Belle Collaboration, PRD 81 (2010) 091102R.
- [7] The E791 Collaboration, PRL 86(2001)3969.
- [8] The CLEO collaboration, M. Artuso et al., Amplitude analysis of $D^0 \to K^+K^-\pi^+\pi^-$, PRD 85 (2012) 12200.
- [9] The LHCb Collaboration, Phys.Lett.B, Vol.728, 2014, 234-243.
- [10] The LHCb Collaboration, Phys.Lett.B, Vol.724, 2013, 203-212.
- [11] The Babar Collaboration, PRD 84(2011)072006.
- [12] The D0 Collaboration, PRL 100(2008)101801.
- [13] The FOCUS Collaboration, PRB 572 (2003)21.
- [14] S. Fajfer, N. Kosnik, and S. Prelovsek, Updated constraints on new physics in rare charm decays, PRD 76 (2007) 074010
- [15] S. Fajfer et al, Phys. Rev. D87 (2013) 054026.

- [16] A. Paul et al, arXiv:1212.4849.
- [17] S. Fajfer et al, PRD 73 (2006) 054026.
- $[18]\,$ L. Cappiello et al, JHEP 1304 (2013) 135.