# Thesis

IMF Lending and Economic Growth: An Empirical Analysis of Ukraine

Submitted by Roman Kononenko

In partial fulfillment of the requirements
For the Degree of Master of Public Administration
With concentration in Economics and Financial Policy
Cornell University
Ithaca, NY

Advisor: Nancy Chau



Spring 2015

## Contents

1	Abstract	2
II	Introduction	2
III	Literature Review	4
IV	Model Specification and Analysis of Results	6
	IV.1 Model	6
	IV.2 Data	7
	IV.3 Time Series Properties of the Variables (Stationarity)	7
	IV.4 Granger Causality Test	12
	IV.5 Cointegration	13
	IV.6 Vector Error Correcting Model	13
	IV.7 Impulse Responses	15
$\mathbf{V}$	Conclusion and Policy Implications	16
VI	[ Appendix	23

#### I Abstract

This study uses Vector Autoregression (VAR) Methodology as well as Vector Error Correction (VEC) Methodology to examine the existence and direction of causality between economic growth and IMF lending for Ukraine. The paper examines the IMF lending data for the period of 1991-2010. Robust empirical analysis indicates that IMF lending has a negative effect of on Ukraine's economic growth in the short term. Policy implications of this finding are that, despite short-run decline in economic growth, IMF lending can result in a long-run sustainable growth for Ukraine. For this, policymakers need to ensure that fund's money are used not only to cover budget's deficit, but also to finance institutional reforms.

Keywords: Economic Growth in Ukraine, IMF Lending, Institutional Reforms

### II Introduction

After colonial rule of the Russian Empire/Soviet Empire ended and Ukraine regained its independence in 1991, Ukraine needed to rapidly transform its soviet-style plan economy into a market one. This required substantial monetary inflows, since Ukraine itself did not possess all the necessary financial capital. Consequently, starting from 1991 Ukraine has been receiving financial assistance from a number of International Financing Organizations (IFO). As summarized by Ozarina and Alekejeva (2008), the three major IFO borrowers of Ukraine are International Monetary Fund (IMF), International Bank for Restructuring and Development (IBRD) and European Bank for Restructuring and Development (EBRD). By 2006 IMF emerged as the largest lender out of the three IFOs, accounting for 53% of all

funds received<sup>1</sup> by Ukraine from all IFOs. World Bank was second largest lender to Ukraine, and through its subsidiary IBRD, accounted for 38% of all lending. European Bank for Restructuring and Development had the smallest share of all the IFOs and accounted for only 9% of all lending. In terms of distribution of IFO funds, the government sector holds the first place as a primary recipient, followed by energy and infrastructure sectors.

By the year 2011, cooperation between Ukraine and the IMF has resulted in Ukraine receiving a total of 12.259 billion SPD (approximately 18.28 billion USD) by 2011 (Kurdydyk, 2012). In recent years, Ukraine's government continued its close cooperation with the IMF and since the 2008 financial crisis has been the recipient of a number of substantial loan packages from the IMF. In particular, a stand-by agreement signed between Ukraine and the IMF in November 2008 has resulted in the IMF approving a 16.5 billion USD loan to Ukraine. Furthermore, in March 2015 the IMF approved a new 17.5 billion USD loan, to be distributed over the course of the next four years, conditional on meeting certain reform criteria.

Current scholarship that studies the relationships between the IMF lending and a country's growth primarily uses a panel data on a large sample of developing countries. Consequently, most papers do not focus on individual states. This paper will be different from the existing papers that analyze effectiveness of IMF programs in that it focuses solely on one developing country, Ukraine. Since IMF has been cooperating with Ukraine starting from 1992, we currently possess nearly 20 years of statistical data that provides us with both a period of almost exclusive decline (1991-2003) and a period of relative<sup>2</sup> recovery (2003-2010) of Ukraine's economy.

This paper attempts to find out whether IMF had a statistically significant positive or negative effect on Ukraine's economic growth, without taking into account the degree of

<sup>&</sup>lt;sup>1</sup>These percentages were calculated by Ozarina and Alekejeva using the actual funds received by Ukraine, as opposed to the amount decided in the agreement.

<sup>&</sup>lt;sup>2</sup>Ukraine faced a sudden economic slowdown in 2008 as a result of global financial crisis. The reason Ukraine was so vulnerable to it was because its exports largely consisted of only raw materials, mainly metal and metal derivatives, whose prices fluctuated significantly as a result of the 2008 international financial crisis.

IMF conditions' implementation or the endogeneity of program participation. The Vector Autoregressive (VAR) as well as Vector Error Correction (VEC) Methodologies are used to analyze the data.

### III Literature Review

In the 1970s, International Monetary Fund (IMF) switched from lending its funds mainly to developed countries to helping the developing ones achieve macroeconomic stability through financing specific government reforms. In the years following, the fund has been often criticized as not helping the growth of borrowing countries and on the contrary resulting in the reduction of countries' GDP (e.g. Dreher 2005, Sorokina 2009). George Soros, the billionaire-founder of the Open Society Foundations, an organization that has been instrumental in helping achieve institutional transformation in many Central and Eastern European (CEE) developing countries, has harshly criticized the IMF even before the 2008 financial crisis. He notes that IMF's interventions have become part of a problem, instead of being part of the solution. As he states in 1999 interview with PBS: "The institutions, the IMF, is not adequate to meet these circumstances. It adapted itself and did reasonably well in one crisis after another. There was a big international crisis in the '80s ... mainly focused in

"The institutions, the IMF, is not adequate to meet these circumstances. It adapted itself and did reasonably well in one crisis after another. There was a big international crisis in the '80s ... mainly focused in America. Then you had the Mexican crisis in '94. Now, you have this latest crisis. Here, the IMF method proved to be inadequate. So their intervention became part of the problem, instead of being part of the solution."

Consequently, a question arises of whether IMF lending has a positive or negative impact on the borrowing countries. The relationship between economic growth and IMF

lending has been studied extensively for different countries and time periods. The most recent studies provide mixed answers to this question. A few of the recent papers found a negative relationship between the economic growth and IMF loans. They concluded that the fund's original aim of alleviating macroeconomic imbalances in troubled countries and providing long-term growth has failed and in fact resulted in the reduction of output growth. Examples of such papers are Barro and Lee (2005) who used political economy variables as tools to remedy endogeneity issues, and Vreeland (2003) who used counterfactual analysis, with both concluding that IMF loans have negative impact on economic growth. Dicks-Mireaux, Mecagni and Schadler (2000), on the contrary, who likewise used counterfactual analysis, found a positive linkage between IMF loans and output growth.

One of the most profound analysis of the effects of the IMF's lending on country's growth is a 2005 paper by Dreher. Dreher used panel data from 98 developing countries from 1970-2000 and analyzed how IMF involvement influenced economic growth in program countries. He found that IMF loans have a negative influence on the economy, but it is mitigated if you take government's compliance with IMF conditionality into account. His conclusion was that indeed, if one takes the degree of government's implementation of IMF's conditions into account, then there will be a positive relationship between IMF loans and economic growth. However, despite this, he finds that in the long run the effect is still negative.

Another example is a more recent research paper by Binder and Bluhm (2010), who based their research on panel data for 86 countries over the time period from 1975 to 2005. They used random and fixed effects models to capture country-specific effects. Also, they used a two-step maximum likelihood estimator to cope with sample selection issues. Lastly, to condition for government's degree of program implementation and its institutional features (health, education attained etc.) on economic growth, they used semi-parametric conditional pooling techniques. Their conclusion was that IMF loans' effectiveness depends on the level of country's degree of program implementation as well as index of institutional factors (i.e.

health, education attained etc.) and that this effect is positive only if the IMF program is implemented to a sufficient degree or if during the program's participation, a country also achieves improvement in institutional quality.

## IV Model Specification and Analysis of Results

#### IV.1 Model

There are different econometric models one can use to examine the relationship between IMF lending and economic growth of a particular country. Cointegration model is widely used, but such econometric models as Probit, Logit, Tobit, ARIMA, and Vector Autoregression (VAR) could also be used. This paper uses Vector Autoregression (VAR). The model specification that this paper uses are given below:

$$nGDP = \alpha_0 + \alpha_1 nGDP + \alpha_2 IMF + \epsilon$$
 
$$\Delta nGDP_{(t+1)} = \alpha_0 + \alpha_1 \Delta nGDP_{(t-1)} + \alpha_2 \Delta IMF_{(t-1)} + \epsilon_{(t-1)}$$

Where: nGDP = nominal GDP, in current USD for Ukraine in millions; IMF = the sum of stand-by IMF RCF, FCL loans in current USD in millions.

Analysis was made using regression techniques that rely on Vector Autoregressive (VAR) Methodology as well as Vector Error Correction (VEC) Methodology to examine the linkage between economic growth and IMF loans. VAR is a dynamic system that treats all variables as endogenous, as opposed to classic assumption that there are exogenous and endogenous variables. In VAR the level of each variable in the system depends on past changes in that variable and all other variables in the system. A mix of cointegration, error correction and impulse response techniques were used in the regression, whereas the stationarity requirement was checked using the Augmented Dickey-Fuller and Phillip-Perron unit root tests. To correct for non-stationarity, the required number of lags was chosen using Akaike Information Criteria (AIC), Final Prediction Error Criteria (FPEC), Hannan-Quinn

Information Criteria (HQIC), Schwarz Information Criteria (SIC), and the Likelihood ratio test.

#### IV.2 Data

The aim of the study is to cover the period since Ukraine regained its independence from the Soviet Union in 1991. However, there a few restrictions that prevent this paper from using the data from the most current year of 2015. Firstly, due to the lack of data for some variables for the most recent years (even though National Bank of Ukraine (NBU) has already provided GDP numbers for 2011-2014, the IMF lending data was not available for the most recent years), consequently the last year that the research analyzes is 2010. Secondly, even though Ukraine began cooperating with the IMF in 1992, it did not get any loans until 1994, and so the first year that this study includes is 1994. Consequently, the total period that this study covers is 17 years (1994-2010). Most of the macroeconomic variables were collected from the World Bank Database. Furthermore, information from the Ukrainian Statistical Bureau, National Bank of Ukraine (NBU), and Ukraine's Treasury was used as a source of data, as well as a way check the validity of nominal figures found in World Bank Database.

## IV.3 Time Series Properties of the Variables (Stationarity)

This part studies the stationarity/non-stationarity of the variables. Both Augmented Dickey Fuller (ADF) and Phillips -Perron (PP) tests were used in order to insure the result. The result of these tests are summarized in Table 1.

Our first step in determining stationarity is to plot our variables against time (Figure 1) and observe whether we can visually recognize which variable is non-stationary. It appears that GDP has an upward trend, which indicates that there is a large chance of having non-stationarity in this variable.

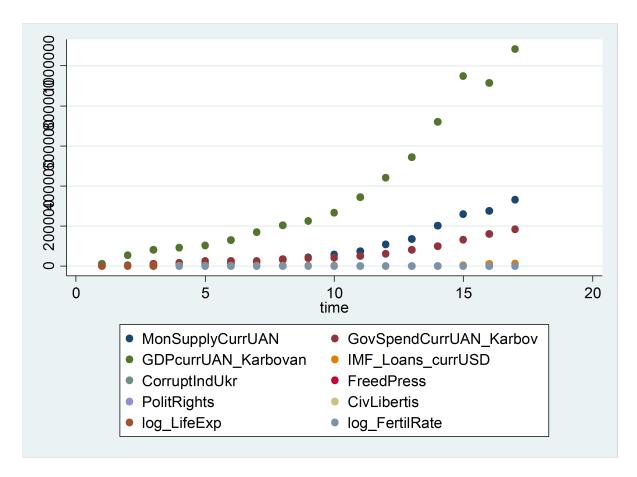


Figure 1

Next, after analyzing our variables visually, we want to find out whether there is cross-correlation between Nominal GDP and IMF Loans. In Figure 2, we see that instead of witnessing a relatively horizontal line, we are witnessing an upward rise and then a slow decrease.

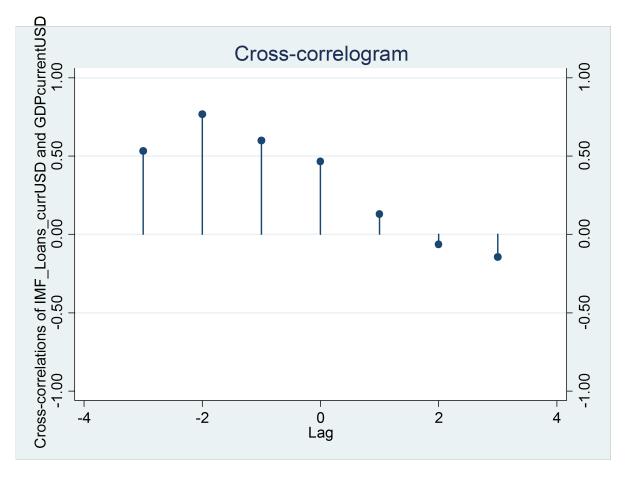


Figure 2

Now we check for auto-correlation for each separate variable. Here we present only the graph of nominal GDP (Figure 3) and Gross IMF Loans (Figure 4). As we can see from graph, the IMF loans are stationary, whereas GDP is not.

					-1 0	1	-1	0 1
LAG	AC	PAC	Q	Prob>Q	[Autocorrela	ation]	[Partial	Autocor]
1	0.7907	1.1720	12.623	0.0004				<u> </u>
2	0.6035	-0.0511	20.464	0.0000				
3	0.3853	1.2383	23.889	0.0000		_		
4	0.1980	0.8055	24.863	0.0001	$\vdash$			
5	0.0683	3.9878	24.989	0.0001				
6	-0.0482	-0.2534	25.057	0.0003				_
7	-0.1338	-	25.635	0.0006	$\dashv$			1
8	-0.2066	-	27.166	0.0007	$\dashv$			
9	-0.2647	-	29.995	0.0004	_			
10	-0.3080	-	34.373	0.0002	_			
11	-0.3329	-	40.339	0.0000				
12	-0.3357	-	47.619	0.0000				
					'			

Figure 3

					-1 0	1 -1	0	1
LAG	AC	PAC	Ω	Prob>Q	[Autocorrelati	ion] [Par	tial Autoc	or]
1	0.5486	1.3356	6.0759	0.0137				
2	0.0634	-1.7610	6.1624	0.0459				
3	-0.1493	0.1629	6.6763	0.0830	$\dashv$		<u> </u>	
4	-0.1267	-0.0851	7.0753	0.1320	$\dashv$			
5	-0.0964	-0.1558	7.3254	0.1975			$\dashv$	
6	-0.0675	-1.0177	7.4591	0.2805				
7	-0.0633	-	7.5887	0.3703			'	
8	-0.0681	-	7.7549	0.4578				
9	-0.0543	-	7.8739	0.5469				
10	-0.0166	-	7.8865	0.6399				
11	0.0167	-	7.9016	0.7221				
12	-0.0022	-	7.9019	0.7928				
					ı			

Figure 4

Next, before we proceed to the formal ADF and PP tests, we need to find the optimal lag length for our variables. For this, we use SIC, HQIC or AIC. HQIC suggests that the optimal lag for Nominal GDP in USD is 4 (in conducting ADF, a trend option is added due to the fact that from the plot of GDP on time we noticed an upward trend of GDP that needs to be accounted for). Similarly, using the information criteria, the optimal lag for IMF loan is 1. See Figures 5 and 6 respectively for IMF loans and GDP's optimal lag lengths.

#### . varsoc IMF\_Loans\_currUSD

Selection-order criteria

Sample: 5-17 Number of obs = 13

lag	IT	LR	df	P	FPE	AIC	HÕIG	SBIC
0	-126.299				1.9e+07	19.5844	19.5755	19.6279
1	-116.639	19.321	1	0.000	5.0e+06	18.2521	18.2342	18.339
2	-108.595	16.088*	1	0.000	1.7e+06*	17.1684*	17.1416*	17.2988*
3	-108.272	. 64477	1	0.422	1.9e+06	17.2727	17.2369	17.4465
4	-108.263	.01849	1	0.892	2.3e+06	17.4251	17.3804	17.6424

Endogenous: IMF\_Loans\_currUSD

Exogenous: \_cons

Figure 5

. varsoc GDPcurrentUSD

Selection-order criteria

Sample: 5 - 17 Number of obs = 13

lag	LL	LR	df	P	FPE	AIC	нотс	SBIC
0	-158.556				2.7e+09	24.547	24.5381	24.5905
1	-149.637	17.838	1	0.000	7.9e+08*	23.3288*	23.3109	23.4157*
2	-149.582	.10919	1	0.741	9.2e+08	23.4742	23.4474	23.6046
3	-149.171	.82242	1	0.364	1.0e+09	23.5648	23.5291	23.7386
4	-146.646	5.0505*	1	0.025	8.3e+08	23.3301	23.2855*	23.5474

Endogenous: GDPcurrentUSD

Exogenous: \_cons

Figure 6

Table 1: ADF unit root test

Variables		Augmented Dickey Fuller (ADF) with trend						
	Optimal	Level before differ-	Level after differ-	Initially Stationary	Stationary after 1st			
	Lags	encing	encing		difference			
GDP current USD	4	-1.08	-4.294	No	Yes			
$IMF\_Loans\_currUSD$	2	0.0533	n/a	Yes	n/a			
Critical values		at $10\% = -3.240$						

Table 2: PP unit root test

Variables		Phillips -Perron (PP) with trend						
	Optimal	Level before differ- Level after differ- In		Initially Stationary	Stationary after 1st			
	Lags	encing	encing		difference			
GDP current USD	4	0.6605	0.0054	Yes	I(1)			
IMF_Loans_currUSD	2		n/a		I(0)			
Critical values		at $10\% = -3.240$						

#### IV.4 Granger Causality Test

Now we turn to the Granger Causality test in order to find out whether GDP granger-causes IMF loans, or vice versa or they both interchangeably cause each other. A priori we expect that IMF loans will granger-cause GDP (more loans help stimulate the economy and thus increase GDP), whereas GDP should not granger-cause IMF loans. At first when we run granger causality test, we get counterintuitive result, namely that both GDP and IMF granger-cause each other (Null-hypothesis is that var1 does not granger-cause var2, and we reject it in both cases). See Figure 7

- . quietly var GDPcurrentUSD IMF\_Loans\_currUSD
- . vargranger

Granger causality Wald tests

Equation Excluded		chi2	df Prob > chi2		
GDPcurrentUSD	IMF_Loans_currUSD ALL	58.304	2	0.000	
GDPcurrentUSD		58.304	2	0.000	
IMF_Loans_currUSD IMF_Loans_currUSD	GDPcurrentUSD	15.693	2	0.000	
	ALL	15.693	2	0.000	

Figure 7

However, this does not take into account the fact that GDP is non-stationary and thus violates the assumption that variance is constant. Consequently, as soon as we fix non-stationarity by differencing GDP by 1, we get the result we expected theoretically, namely that IMF loans granger-cause GDP, whereas GDP does not granger-cause IMF loans. See Figure 8 for details.

- . quietly var D.GDPcurrentUSD IMF\_Loans\_currUSD
- . vargranger

Granger causality Wald tests

Equation	Excluded	chi2	df Prob > chi		
D_GDPcurrentUSD	IMF_Loans_currUSD ALL	47.336	2	0.000	
D_GDPcurrentUSD		47.336	2	0.000	
IMF_Loans_currUSD IMF_Loans_currUSD	D.GDPcurrentUSD	4.3582	2	0.113	
	ALL	4.3582	2	0.113	

Figure 8

### IV.5 Cointegration

Since we have already discovered both visually and through DAF and PP tests that only GDP is integrated of order one, but IMF-loans are stationary, we no longer need to check for cointegration, since both variables should be non-stationary of order 1.

### IV.6 Vector Error Correcting Model

The Vector Error Correcting Model is capable of taking care of any cointegration between our variables, but since we have already established that we do not have cointegration, the only thing that the VEC model will be taking care of is our variable GDP that is non-stationary. With the VEC, our equation is corrected from long run to short run per period.

. vec GDPcurrent	USD IMF	_Loans_cur	rUSD, trei	nd(constant)	sindica	tors	(time)	
Vector error-correction model								
Sample: 3 - 17				No. of	obs	=	15	
				AIC		=	38.3966	
Log likelihood =	-276.9745			HQIC		=	38.39106	
Det(Sigma_ml) =	3.75e+13			SBIC		=	38.91583	
Equation	Parms	RMSE	R-sq	chi2	P>chi2			
D_GDPcurrentUSD	5	8961.32	0.9051	95.35194	0.0000			
D_IMF_Loans_cu~D	5	1040.52	0.8454	54.67604	0.0000			

	Coef.	Std. Err.	z	P> z	[95% Conf.	Interval:
D_GDPcurrentUSD						
_ce1						
ы.	.5164617	.1159144	4.46	0.000	.2892736	.743649!
GDPcurrentUSD						
LD.	-2.075882	.3093299	-6.71	0.000	-2.682158	-1.46960
IMF_Loans_currUSD						
LD.	-12.17754	1.796139	-6.78	0.000	-15.6979	-8.657168
time	3327.391	695.4932	4.78	0.000	1964.249	4690.53
_cons	-7.629825	8068.44	-0.00	0.999	-15821.48	15806.22
D_IMF_Loans_currUSD						
_ce1						
L1.	.0148285	.0134591	1.10	0.271	0115508	.0412078
GDPcurrentUSD						
LD.	.0202183	.035917	0.56	0.573	0501777	.090614
IMF Loans currUSD						
	1.083756	.2085536	5.20	0.000	.6749981	1.49251
time	.6506984	80.75523	0.01	0.994	-157.6266	158.928
_cons	265.7393	936.8441	0.28	0.777	-1570.441	2101.9

#### Cointegrating equations

Equation	Parms	chi2	P>chi2
_ce1	1	7.204104	0.0073

Identification: beta is exactly identified

#### Johansen normalization restriction imposed

beta	Coef.	Std. Err.	z	P> z	[95% Conf.	. Interval]
_ce1 GDPcurrentUSD	,	_				
IMF_Loans_currUSD	-24.74654	9.219862	-2.68	0.007	- <b>42.8171</b> 3	-6.675939
_cons	-25875.92	-	-	-	-	-

Figure 9

There are a few results worth mentioning. Firstly, as we have noticed, there is a negative

coefficient in front of IMF loan, indicating that as IMF loans increase, GDP decreases. Our IMF loan variable is highly significant with a p-value of 0.007. Initially, we expected there to be a positive relationship between IMF-loans and Ukraine's economic growth, however, this result is not so surprising if we take into account the fact that we have found the negative effect of IMF lending on Ukraine's economy only in the short-run. In the long-run, the picture could be quite different, especially if Ukraine's government successfully completes IMF's conditions. The overall aim of those conditions is to bring institutional reforms, transparency, and good governance. This will be discussed in more details in the policy implementation section.

#### IV.7 Impulse Responses

For the Impulse response function we used up to 4 lags and Figure 10 is what we received.

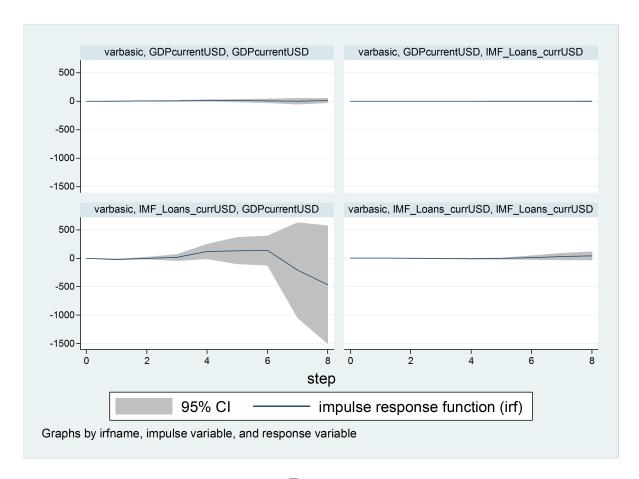


Figure 10

As can be seen from Figure 10, we can observe the largest response when IMF loans have a sudden change. This indicates that Ukraine's economy is still in a transitional phase and that even after more than 20 years of transitioning from the soviet planned economy into a fully-liberalized market economy, it still depends on the foreign borrowing to stabilize its macroeconomic situation.

## V Conclusion and Policy Implications

As this paper has discovered, in the short-run IMF lending has a negative effect on Ukraine's economic growth. This negative relationship conclusion suggests endogeneity concerns. A number of things could have caused endogeneity, such as omitted variable bias or autocorrelated errors in autoregression among others. A future revision of this paper should address this.

Furthermore, there are other possible reasons for the negative relationship conclusion, such as the need to introduce additional data. As suggested by a few recent papers, in particular Binder and Bluhm (2010), if one accounts for government's implementation of IMF conditions, then they will uncover a positive relationship between the IMF loans and economic growth at least in the long-run. Nevertheless, this paper did not include the level of fulfilling IMF's conditions into its regression model, due to a variety of reasons.

One of the primary reasons why the level of implementation of IMF's conditions was not included was the difficulties in obtaining relevant data. The official database published by IMF, namely Monitoring Fund Arrangements (MONA) does not provide a simple quantitative number that indicates country's level of IMF programs implementations. Instead, researchers proposed a few methods that speculate how best to transform MONA data into an IMF conditions' implementation variable. One of the methods proposed suggests calculating the percentage of funds actually drawn in a year, as opposed to the initially decided amount. The problem with this method is that theoretically if all of the IMF's conditions are not fulfilled by the government, then the country should not get the entire loan amount. As pointed out by Popovs'ka (2009), in practice, however, this has not been the case, and often "Ukraine would chronically not fulfill all of its promised obligations that were originally guaranteed by the heads of Cabinet of Ministers and National Bank of Ukraine, but in the majority of cases the loans were nonetheless given in full." Another method proposed uses the ratio of the number of conditions actually implemented to the overall number of conditions (and creating a dummy variable of this ratio like, for instance, 1 when the ratio is larger than 50% and 0 otherwise). There are two major problems with this approach. First, it does not at all compensate for the qualitative difference between the conditions. For instance, in the last couple of years, IMF demanded from Ukraine very serious structural changes to its economy, like, for instance, to increase the retirement age, a change that will affect many future generations much more than if Ukraine fulfilled a condition to have 3% budget deficit as opposed to 3.5%. Second, as Antczak, Markiewicz and Radziwill (2001) pointed out, "unfortunately, in countries of weak reform ownership policies were assumed (and reluctantly followed) just to please the IMF and receive disbursements, rather than to solve the problems of the country." Consequently, those conditions were mostly done to please the IMF and did not have any real long-term positive effect on the economy, as a result of government's disinterest in properly implementing them.

One of the reasons as to why the IMF is not more successful in bringing economic growth to Ukraine is because, as stated by Popovs'ka, the IMF provides many suggestions of which macroeconomic indexes need corrections in order to remedy the economy, but very few as to how exactly one is supposed to implement them. Also, as stated by Marynchenko (2010) another reason why IMF loans might not be as effective as they should be is that while in theory all branches of government are supposed to cooperate in order to achieve the highest possible implementation of the IMF's conditions, in practice they did not. What happened in the past is that executive branch of government, namely the National Bank of Ukraine and Cabinet of Ministers, vouched for IMF loans, whereas the legislative branch, namely Verhovna Rada, instead of backing up those promises with the necessary laws, was torn apart by various political powers that only brought discord in the relationship with the IMF. Furthermore, another clue as to why the IMF is not more successful in Ukraine, could be found in Podvigin (2010) and Antonenko (2009) works, who indicate that a significant portion of IMF loans has been historically used to repay previous debts and government deficit. Most economist would agree that large government loans are only justified if they are invested in projects that will have a long term positive effect on the whole economy. For example, investment into education, health, infrastructure projects (such as bridges, roads, or airports), or long-term energy diversification investments that would help Ukraine achieve better energy security. When loans are spent on repaying previous loans and covering the budget deficit, this becomes the problem for the future generations that will have to face the initial loan plus interest that might prove to be an impossible burden considering that their predecessors did not stimulate economy through significant projects that would help increase GDP growth.

Consequently, the main policy implication of this finding for Ukraine's government is that they should accept the fact that in the short-run IMF lending will have an almost uniformly negative impact on Ukraine's economic growth. However, those policymakers should also realize that the economic slowdown will be only short-term and if they manage to find political consensus and fully implement all the necessary structural reforms proposed by the IMF, Ukraine can achieve a long-term sustainable growth. The key driving force for this sustainable growth is full implementation of IMF's conditions, which will help achieve a fully-transformed and properly functioning institutions, transparency, and good governance.

#### References

- Radziwill A. Antczak R., Markiewicz M., IMF, Macroeconomic Stabilization and Currency Crises in selected CIS Countries, CASE Network Reports 0041, CASE-Center for Social and Economic Research (2001).
- [2] I. Antonenko, Spivrobitnyztvo Ukrajiny z Mizhnarodnymu Finansovo-Kredytnymu Orhanizazijamy Shl'ah do Stabil'nosti ta Rozvyrku v Period Kryzu. [Ukraine's Cooperation with International Financial-Credit Organizations -Ways to gain Growth and Stability during the Crises], Zbirnyk naykovyh praz' Ekonomichnoho visnyku DVNZ Pereyaslav-Hmel'nyz'kyi DPU imeni Hryhoriya Skovorody Vol. 13 (2009), pp. 151–157.
- [3] O. S. Badrak, Format mizhnarodnyj finansovyh vidnosyn ukrajiny v ymovah borhovoji kryzy [The Format Of International Financial Relationships Of Ukraine in Times of Debt Crysis], Unpublished manuscript, Economics, Interregional Academy of Personnel Management, Kyiv, Ukraine (2010).
- [4] R.J. Barro and J.W. Lee, *IMF Programs: Who is Chosen and What Are the Effects?*, Journal of Monetary Economics Vol. 52 (2005), pp. 1245–1269.
- [5] Bluhm M. Binder M., On the Conditional Effects of IMF Program Participation on Output Growth, CESifo Working Paper Series 3161, CESifo Group Munich (2010).
- [6] M. Mecagni Dicks-Mireaux, L. and S. Schadler, Evaluating the Effect of IMF Lending to Low-Income Countries", Journal of Development Economics Vol. 61 (2000), pp. 495– 526.
- [7] A. Dreher, IMF and Economic Growth: The Effects of Programs, Loans, and Compliance with Conditionality, Proceedings of the German Development Economics Conference, Kiel 2005 11, Verein fur Socialpolitik, Research Committee Development Economics (2005).

- [8] O. Havrylyshyn, *Ukraine's Economic Transformation in Western Academic Literature:*A Selective Review, Vol. 2 (2005), pp. 3-49, http://www.kneu.kiev.ua/journal/eng/article/2005\_1\_Havrylyshyn\_eng.pdf (Retreived: 2015-05-01).
- [9] Vreeland J., IMF Program Compliance: Aggregate Index Versus Policy Specific Research Strategies, The Review of International Organizations, Springer Vol. 1(4) (2006), pp. 359–378.
- [10] Y. V. Kurdydyk, Rol' Mizhnarodnogo Val'ytnogo Fondy u Rozvynku Ekonomiky Ukrajiny [Role Of International Monetary Fund In Development Of Ukrain'e Economy], Unpublished manuscript, Economics, Bukovynskyj Derzhavnyj Finansovo-economychyj Universytet, Chernivtzi, Ukraine (2012).
- [11] M. V. Marchenko, Perspektyvy Spivprazi Ukrajiny z MVF ta SB y 2010: Vyhody ta Vtraty Economichnyh Pozyzij [The Future of Ukraine's Cooperation with IMF and WB in 2010: Advantages and Losses of Economic Positions], Visnyk Kyivs'koho Instytytu Biznesy i Tehnolohiy, Kyiv: KIBiT Publishing Vol. 3(13) (2010), pp. 36–37.
- [12] Aleksejeva V. A. Ozarina, O. V., Vzajemodija Ukrajiny i Mizhnarodyh Organizazij z Pytan' Zalychennia Kredytnogo Kapitaly ta Tehnichnoji Dopomogy [Cooperation of Ukraine And International Organizations That Specialize In Providing Financial Loans And Technical Expertise], Unpublished manuscript, Economics, Donetz'k National University of Economics and Trade named after Mykhaylo Tugan-Baranovsky, Donetz'k, Ukraine. (2008).
- [13] Public Broadcasting Service (PBS), *The Crash* [Television broadcast], (1999), http://www.pbs.org/wgbh/pages/frontline/shows/crash/interviews/soros.html (Retreived: 2015-05-01).
- [14] S. O. Podvihin, Nebankivski Orhanizaziji ta jih Rol' v Sychasnij Kredytnij Systemi Kra-

- jiny [Non-banking Organizations and their Role in Modern Credit System of the State], Unpublished master's thesis, State Higher Educational Institution.
- [15] A. Y. Popovska, Osoblyvosti Spivrobitnyztva Ukrajiny z Mizhnarodnym Val'ytnym Fondom [Peculiarities in Ukraine's Cooperation with IMF], Kyl'tyra Narodov Prichornomorya Vol. 156 (2009), pp. 53–57, http://dspace.nbuv.gov.ua/handle/123456789/34983 (Retreived: 2015-05-01).
- [16] O. M. Sorokina, MVF: Shliahy Rozvytky ta Podolannia Problem [IMF: Methods of Development and Problem-solving], Unpublished manuscript, Economics, Donetz'k National University of Economics and Trade named after Mykhaylo Tugan-Baranovsky, Donetz, Ukraine. (2009).
- [17] J.R. Vreeland, *The IMF and Economic Development*, New York: Cambridge University Press, 2003.

## VI Appendix

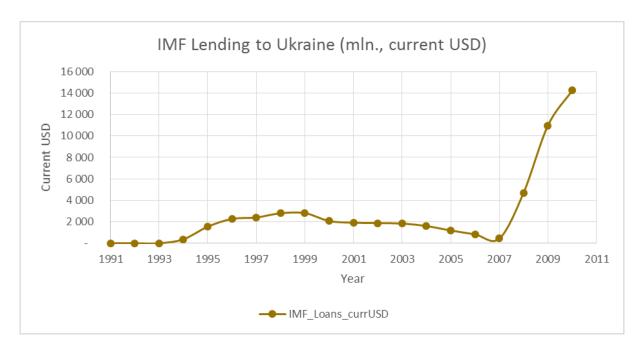


Figure 11: Exhibit 1. IMF Lending to Ukraine in millions USD



Figure 12: Exhibit 2. Ukraine's nominal GDP in millions USD