Optimal Taxation with Endogenous Default under Incomplete Markets

Demian Pouzo and Ignacio Presno *

May 10, 2016

Abstract

In a dynamic economy, we characterize the fiscal policy of the government when it levies distortionary taxes and issues defaultable bonds to finance its stochastic expenditure. Default may occur in equilibrium as it prevents the government from incurring in future tax distortions that would come along with the service of the debt. Households anticipate the possibility of default generating endogenous credit limits. These limits hinder the government's ability to smooth taxes using debt, implying more volatile and less serially correlated fiscal policies, higher borrowing costs and lower levels of indebtedness. In order to exit temporary financial autarky following a default event, the government has to repay a random fraction of the defaulted debt. We show that the optimal fiscal and renegotiation policies have implications aligned with the data.

JEL: H3, H21, H63, D52, C60.

Keywords: Optimal Taxation, Government Debt, Incomplete Markets, Default, Secondary Markets.

^{*}Pouzo: UC Berkeley, Dept. of Economics, 530-1 Evans # 3880, Berkeley CA 94720, Email: dpouzo@econ.berkeley.edu; Presno: Universidad de Montevideo, Dept. of Economics, 2544 Prudencio de Pena St., Montevideo, Uruguay 11600. Email: jipresno@um.edu.uy. We are deeply indebted to Xiaohong Chen, Ricardo Lagos and Tom Sargent for their thoughtful advice and insightful discussions. We are also grateful to Arpad Abraham, Mark Aguiar, David Ahn, Andy Atkeson, Marco Basetto, Hal Cole, Jonathan Halket, Greg Kaplan, Juanpa Nicolini, Anna Orlik, Nicola Pavoni, Andres Rodriguez-Clare, Ana Maria Santacreu, Ennio Stacchetti, and especially to Ignacio Esponda and Constantino Hevia. We thank for comments and suggestions to seminar participants at Berkeley, CEF 2013, Central Bank of Chile, CREI-UPF, Federal Reserve Board of Governors, FRB of Chicago, Cleveland, Philadelphia and NY, LACEA-LAMES 2014, LBS, NYU, North American Summer Meeting 2014, Rochester, SED 2013, U of Chicago, UC Davis, UCL, UG, UIUC and UPenn. We are grateful to Nan Lu and Sandra Spirovska for excellent research assistance. Usual disclaimer applies.

1 Introduction

As originally indicated by Barro [1979], tax smoothing motives play a fundamental role in the design of optimal fiscal policies. The possibility to smooth taxes, however, relies significantly on the market structure for government debt. Relative to the seminal results by Lucas and Stokey [1983] for complete markets economies, Aiyagari et al. [2002] shows that taxes typically display higher variability and lower serial correlation under incomplete markets with sufficiently stringent debt and asset limits. In this latter economy, the government is assumed to have access to one-period risk-free bonds. But how are optimal tax and debt policies affected if the government is given the option to default and restructure its debt, as we have observed several times throughout history? In this paper we answer this question. We show how the presence of default risk and the actual default contingency gives rise to endogenous credit limits that hinder the government's ability to smooth shocks using debt. As a result, taxes become even more volatile, and less serially correlated than in the benchmark incomplete market framework.

We analyze the dynamic taxation problem of a benevolent government with access to distortionary labor taxes and non-state-contingent debt in a closed economy. We assume, however, that the government cannot commit to pay back the debt. In case the government defaults, the economy enters temporary financial autarky wherein it faces exogenous random offers to repay a fraction of the defaulted debt that arrive at a given rate. The government has the option to accept the offer — and thereby exit financial autarky — or to stay in financial autarky awaiting new offers. During temporary financial autarky, the defaulted debt still has some value as a fraction of it will be eventually repaid in the future. Hence, households can trade the defaulted debt in a secondary market from which the government is excluded, giving rise to an equilibrium price of the debt during the period of default. Finally, in line with the aforementioned optimal taxation literature, we assume that the government commits itself to its optimal path of taxes as long as the economy is not in financial autarky.

The government has three policy instruments: (1) distortionary taxes, (2) government debt, and (3) default/repayment decisions that consist of: (a) whether to default on the outstanding debt and (b) whether to accept the offer to exit temporary financial autarky. In order to finance the stochastic process of expenditures, the government faces a trade-off between levying

¹While in our model we allow only for outright default on government bonds, governments in practice could liquidate the real value of the debt and repayments through inflation risk, which could be viewed as a form of partial default. In several economies, however, this second option may not available, either because the country has surrendered the control over its monetary policy (for example, as in the eurozone, Ecuador, and Panama), or a significant portion of the government debt is either foreign-currency denominated, or local-currency denominated but indexed to the CPI or a similar index. We see our environment particularly appropriate for this class of economies.

distortionary taxes and not defaulting, or issuing debt and thereby increasing the exposure to default risk. Defaulting introduces some degree of state contingency on the payoff of the debt since the financial instrument available to the government becomes an option, rather than a non-state-contingent bond. In equilibrium, the government may optimally decide not to honor its debt contracts—even though the bondholders are the households whose welfare it cares about—because default would prevent the government from incurring in the future tax distortions that would come along with the service of the debt. We believe this is a novel motive to default on government debt which, to our knowledge, had not been explored before in the literature.

The option to default, however, does not come free of charge: in equilibrium households anticipate the possibility of default, demanding a compensation for it embedded in the pricing of the bond; this originates a "Laffer curve" type of pattern for the bond proceedings, thereby implying endogenous credit limits. Two key implications follow: First, in this sense, our model generates "debt intolerance" endogenously, in contrast with Aiyagari et al. [2002] wherein credit limits are exogenous. Second, in our framework, these credit limits together with higher borrowing costs prevent the government from completely spreading the tax burden over time, as in the risk-free debt economy.

Our theoretical model is motivated by some observations of tax and debt dynamics along with episodes of domestic defaults and debt restructuring throughout the history for a number of economies. To name a few: (1) the government policies and fiscal accounts for France in the 100 years preceding the French Revolution of 1789, wherein France defaulted recurrently and no tax-smoothing features stand out from its debt and tax dynamics; see Sargent and Velde [1995].² (2) The debt restructuring plan proposed by Secretary of the Treasury Alexander Hamilton for the U.S. economy in 1790 and the policy debates around it.³ (3) Finally, several emerging economies, where default is a recurrent event, taxes are more volatile, borrowing costs are sizable, and indebtedness levels are significantly lower than for developed economies.⁴

²In contrast, time-series for Great Britain debt broadly resemble Barro's random walk behavior. Great Britain honored all its debt contracts through this period.

³As Hall and Sargent [2014] states, through renegotiating the U.S. debt with no discrimination scheme across creditors, Hamilton was hoping to improve the federal government access to credit markets, which in turn would eventually allow for lower borrowing costs to finance temporary increases in government spending and thereby smooth out taxes. Few years later, in 1807, in his report to Congress, Secretary of Treasury Albert Gallatin was advocating for a fiscal policy largely in accord with Barro's tax smoothing idea.

⁴Several domestic defaults for emerging economies were also external. In any case, empirical evidence seems to suggest that government default has a significant direct impact on domestic residents, either because a considerable portion of the foreign debt is in the hands of local investors, or because the government also defaults on domestic debt. For example, for Argentina's default in 2001, about 60 percent of the defaulted debt is estimated to have been in the hands of Argentinean residents; local pension funds alone held almost 20 percent of the total defaulted debt. For Russia's default in 1998 about 60 percent of the debt was held by residents. For Ukraine's default in

In a benchmark case, with quasi-linear utility and i.i.d. government expenditure, we characterize analytically the determinants of the optimal default decision and its effects on the optimal taxes, debt and allocations. In particular, we first show that default is more likely when the government expenditure or debt is higher, and that the government is more likely to accept any given offer to pay a fraction of the defaulted debt when the level of defaulted debt is lower; these theoretical results have implications for haircuts and duration of debt restructuring processes aligned with the data. Second, we find that prices — both outside and during financial autarky — are non-increasing on the level of debt, thus implying that spreads are non-decreasing and also implying the existence of endogenous borrowing limits. Third, we prove that the law of motion of the optimal government tax policy departs from the standard martingale-type behavior found in the standard incomplete market framework. Barro [1979] conjectured that optimal debt and taxes should exhibit a random walk behavior. This result was re-affirmed by Aiyagari et al. [2002] in a general equilibrium setup under some restrictions on asset limits. In our paper we show how this result is altered once default risk is incorporated. More specifically, the law of motion of the optimal government tax policy will be affected, on the one hand, by the benefit from having more state-contingency on the payoff of the bond, but, on the other hand, by the cost of having the option to default (manifested in higher borrowing costs).

Finally, we conduct a series of numerical exercises to assess the quantitative performance of our model along the aforementioned dimensions.

Related Literature. A growing literature has emerged from the seminal work of Barro [1979] highlighting the role of tax-smoothing motives in the design of optimal fiscal and debt policy. In a partial equilibrium deterministic framework, Barro [1979] assumes that the government needs to finance an exogenous sequence of public spending either by levying distortionary taxes or issuing non-state-contingent debt. Barro shows that the government wants to smooth tax distortions across periods by recurring to debt issuance to finance temporary increases in public spending. In a stochastic environment, the model predicts a random walk response of debt and taxes to public spending.

Lucas and Stokey [1983] shows that this result does not survive in an environment with complete markets. In particular, in a general equilibrium setup where a Ramsey planner disposes of distortionary labor taxes and a complete set of Arrow-Debreu securities, Lucas and Stokey [1983] proves that optimal taxes (and debt) do not follow a random walk process but roughly inherit the stochastic properties from the government spending dynamics.

By extending Lucas and Stokey [1983] framework to incomplete markets, Aiyagari et al. [2002] revitalizes Barro [1979] and show that the Ramsey plan prescribes a near-random walk

^{1997-98,} residents — Ukrainian banks and the National Bank of Ukraine (NBU) among others — held almost 50 percent of the outstanding stock of T-bills. See Sturzenegger and Zettelmeyer [2006].

component into debt and taxes under certain conditions for asset/debt limits. Our model builds on Aiyagari et al. [2002] by adding two key ingredients. First, we give the government the option to default on its debt, thus endogenizing the ad hoc government credit limits imposed in Aiyagari et al. [2002], as well as the return on government bonds. Second, in our model the government is confronted with an exogenous debt restructuring process following a default event.

Farhi [2010] extends the setting of Aiyagari et al. [2002] by introducing capital accumulation and letting the government to levy capital taxes in addition to labor ones. Shin [2006] studies the Ramsey fiscal policy in an environment akin to Aiyagari et al. [2002] but with heterogeneous households facing idiosyncratic labor risks.⁵ We see these papers as complementary to ours. A recent paper by Bhandari et al. [2016] builds on Aiyagari et al. [2002] by allowing the government to trade a single possibly risky asset. While in Bhandari et al. [2016] the asset payoff follows an ad hoc exogenous process, in our model it is driven by the government optimal default decisions.

Our work also contributes to the literature on quantitative default models. We model the strategic default decision of the government as in Arellano [2008] and Aguiar and Gopinath [2006], who first adapted the theoretical framework of Eaton and Gersovitz [1981] to study sovereign default risk and its interaction with the business cycles in emerging economies. From this strand of literature, our paper is closely related to Doda [2007] and Cuadra et al. [2010]. Both papers analyze the procyclicality of fiscal policy in developing countries by solving an optimal taxation problem of a government with distortionary labor taxes and incomplete financial markets. Their models, however, differ from ours along several important dimensions. First, they consider a small open economy with foreign lenders, while we assume a closed economy. In our economy, bondholders are the domestic households whose welfare our benevolent government wants to maximize, so tax-smoothing concerns are the dominant determinant in the decision to default or not. Second, we assume a debt restructuring process while in Doda [2007] and Cuadra et al. [2010] the government exits autarky exempt of any repayment of the defaulted debt. Third, these papers assume that the government cannot commit to fiscal policies, while we do, in line with Aiyagari et al. [2002]. Finally, we address a different class of question. Instead of

⁵Angeletos [2002] and Buera and Nicolini [2004] study the optimal maturity structure of government debt and show how non-contingent bonds of different maturities can be used to implement the allocations with state-contingent debt.

⁶Chatterjee and Eyingungor [2012] extends this setup by incorporating long-term debt.

⁷Aguiar et al. [2009] also allow for default in a small open economy with capital where households do not have access to neither financial markets nor capital and provide labor inelastically. The authors' main focus is on capital taxation and the debt "overhang" effect.

⁸From our viewpoint, little attention has been put on quantitative models with domestic default. A notable exception is D'Erasmo and Mendoza [2015], where, in an economy with wealth inequality across domestic agents, redistributional motives influence the incentives to default. Dovis et al. [2015] studies optimal policies for taxes, transfers, and both domestic and external debt in an open economy with competition between political parties.

exploring fiscal regularities in emerging economies, our work is rather centered on the normative analysis of optimal taxation in the context of government default and provides an analytical characterization of optimal fiscal and debt policies.

Benjamin and Wright [2009], Pitchford and Wright [2008], Yue [2010] and Bai and Zhang [2012] propose alternative ways of modeling the entire debt restructuring process. Although our mechanism to reach a debt settlement is not fully endogenous as theirs, it is sufficiently rich to replicate key features of debt renegotiation episodes in the data.

We assume that the government has the ability to commit to a tax policy at any time, except in the periods of debt renegotiation when it regains access to financial markets, in which case it can revise and reset its fiscal policy. This assumption is to some extent similar to Debortoli and Nunes [2010]. Debortoli and Nunes [2010] studies the dynamics of debt in a setting similar to Lucas and Stokey [1983] but with the peculiarity that at each time t, with some given probability, the government can lose its ability to commit to taxes and re-optimize; a feature labeled by the authors as "loose commitment." Thus, our model can be viewed as providing a mechanism that "rationalizes" this probability of "loosing commitment" by allowing for endogenous default, and resetting of fiscal policy when a debt settlement is reached.

Roadmap. The paper is organized as follows. Section 2 introduces the model. Section 3 presents the competitive equilibrium. Section 4 presents the government's problem. Section 5 derives analytical results. Section 6 contains some numerical exercises. Section 7 briefly concludes. All proofs are gathered in the appendices.

2 The Economy

In this section we describe the stochastic structure of the model, the timing and policies of the government and present the household's problem.

2.1 The Setting

Let time be indexed as t=0,1,... Let (g_t,δ_t) be the vector of government expenditure at time t and the fraction of the defaulted debt which is to be repaid when exiting autarky, respectively. If the economy is not in financial autarky, δ_t is either one or zero in order to model the option of the government to repay the totality of the debt or to default. These are the exogenous driving random variables of this economy. Let $\omega_t \equiv (g_t, \delta_t) \in \mathbb{G} \times \bar{\Delta}$, where $\mathbb{G} \subset \mathbb{R}$, $\bar{\Delta} \equiv \Delta \cup \{1\} \cup \{\bar{\delta}\}$ and $\Delta \subset [0,1)$, and in order to avoid technical difficulties, we assume cardinal of \mathbb{G} and Δ are finite. The set Δ models the offers — as fractions of outstanding debt — to repay the defaulted debt, and $\bar{\delta}$ is designed to capture situations where the government does not receive any offer to

repay. For any $t \in \{1,, \infty\}$, let $\Omega^t = (\mathbb{G} \times \bar{\Delta})^t$ be the space of histories of exogenous shocks up to time t; a typical element is $\omega^t = (\omega_0, \omega_1, ..., \omega_t)$.

2.2 The Government Policies and Timing

In this economy, the government finances exogenous government expenditures by levying labor distortionary taxes and trading one-period, discount bonds with households. The government, however, cannot commit to repay and may default on the bonds at any point in time.

Let $\mathbb{B} \subseteq \mathbb{R}$ be compact. Let $B_{t+1} \in \mathbb{B}$ be the quantity of bonds issued at time t to be paid at time t+1 so that $B_{t+1} > 0$ means that the government is borrowing at time t from households. Let τ_t be the linear labor tax. Also, let d_t be the default decision, which takes value 1 if the government decides to default and 0 otherwise. Finally, let a_t be the decision of accepting an offer to repay the defaulted debt. It takes value 1 if the offer is accepted and 0 otherwise.

For any t, let ϕ_t be the variable that takes value 0 if at time t the government cannot issue bonds during this period, and value 1 if it can. The implied law of motion for ϕ_t is $\phi_t \equiv \phi_{t-1}(1-d_t) + (1-\phi_{t-1})a_t$. That means that if at time t-1, the government could issue bonds, then $\phi_t = (1-d_t)$, but if it was in financial autarky, then $\phi_t = a_t$, reflecting the fact that the government regains access to financial markets only if the government decides to renegotiate the defaulted debt.

The timing for the government is as follows. Following a period with financial access, after observing the current government expenditure, the government has the option to default on the totality of the outstanding debt carried from last period, B_t .

As shown in figure 2.1, if the government exercises the option to default at time t, it cannot issue bonds in that period and runs a balanced budget, i.e., tax revenues equal government expenditure. At the beginning of next period, time t+1, with probability $1-\lambda$, the government remains in temporary financial autarky for that period (node B). With probability λ , the government receives a random offer to repay a fraction δ of the debt, and has the option to accept or reject it. If the government accepts the offer, it pays the restructured amount (the outstanding defaulted debt times the fraction δ), and can issue new bonds for the following period (node A). If the government rejects the offer, it stays in temporary autarky (node B).

Finally, if the government decides not to default, it levies distortionary labor taxes, and allocates discount bonds to the households to cover the expenses g_t and liabilities carried from last period. Next period, it has again the option to default for the new values of outstanding debt and government expenditure (node A).

As it will become clear later, default on bonds can be seen as a negative lump-sum transfer to households, but a costly one. Default will turn to be costly for two reasons. First, households anticipate the government default strategies and demand higher returns to buy the bond. Sec-

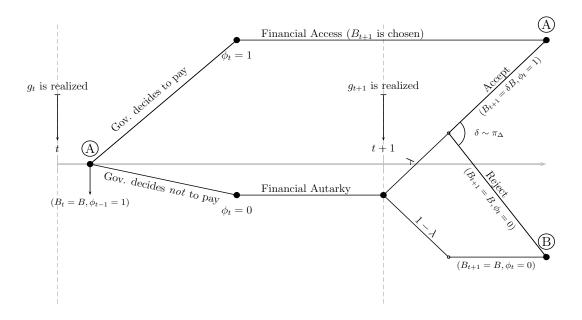


Figure 2.1: Timing of the Model

ond, default is followed by temporary financial autarky. During autarky, the government is not only unable to issue debt but also could be subject to an ad hoc output cost, as shown later.

We now formalize the probability model. Let $\pi_{\mathbb{G}}: \mathbb{G} \to \mathcal{P}(\mathbb{G})$ be the Markov transition probability function for the process of government expenditures and let $\pi_{\Delta} \in \mathcal{P}(\Delta)$ be the probability measure over the offer space Δ .

Assumption 2.1. For any (t, ω^t) , $\Pr(g_t = g | \omega^{t-1}) = \pi_{\mathbb{G}}(g | g_{t-1})$ for any $g \in \mathbb{G}$ and

$$\Pr(\delta_t = \delta | g_t, \omega^{t-1}) = \begin{cases} \mathbf{1}_{\{1\}}(\delta) & \text{if } \phi_{t-1} = 1\\ (1 - \lambda) \mathbf{1}_{\{\bar{\delta}\}}(\delta) + \lambda \pi_{\Delta}(\delta) & \text{if } \phi_{t-1} = 0 \end{cases}$$

for any $\delta \in \bar{\Delta}$.¹⁰

Essentially, this assumption imposes a Markov restriction on the probability distribution over government expenditures and also additional restrictions over the probability of offers. In particular, this assumption implies that in financial autarky with probability $1 - \lambda$, $\delta = \bar{\delta}$ (i.e., receiving no offer) and with probability λ , an offer from the offer space is drawn according to π_{Δ} . Also, if $\phi_{t-1} = 1$ (i.e., the government was not in financial autarky at period t-1), then

⁹For a finite set \mathbb{X} , $\mathcal{P}(\mathbb{X})$ is the space of all probability measures defined over \mathbb{X} . Also, for any $A \subseteq \mathbb{X}$, the function $\mathbf{1}_A(\cdot)$ takes value 1 over the set A and 0 otherwise.

 $^{^{10}}$ It is easy to generalize this to a more general formulation such as λ and π_{Δ} depending on g. For instance, we could allow for, say, $\pi_{\Delta}(\cdot|g_t, B_t, d_t, d_{t-1}, ..., d_{t-K})$ some K > 0, denoting that possible partial payments depend on the credit history and level of debt. See Reinhart et al. [2003], Reinhart and Rogoff [2008] and Yue [2010] for an intuition behind this structure.

 $\delta_t = 1$ with probability one, which implies that if the government decides not to default at time t, it will pay the totality of the outstanding debt.

Finally, we use Π to denote the probability distribution over Ω^{∞} generated by assumption 2.1, and $\Pi(\cdot|\omega^t)$ to denote the conditional probability over Ω , given ω^t .

The next definitions formalize the concepts of government policy, allocation, prices of bonds and the government budget constraint. In particular, it formally introduces the fact that taxes, default decisions and debt depend on histories of past realizations of shocks, and in particular that debt is non-state contingent (i.e., B_{t+1} only depends on the history up to time t, ω^t).

Definition 2.1. A government policy is a collection of stochastic processes $\boldsymbol{\sigma} = (B_{t+1}, \tau_t, d_t, a_t)_{t=0}^{\infty}$, such that for each t, $(B_{t+1}, \tau_t, d_t, a_t) \in \mathbb{B} \times [0, 1] \times \{0, 1\}^2$ are measurable with respect to ω^t and (B_0, ϕ_{-1}) .

Definition 2.2. An allocation is a collection of stochastic processes $(g_t, c_t, n_t)_{t=0}^{\infty}$ such that for each t, $(g_t, c_t, n_t) \in \mathbb{G} \times \mathbb{R}_+ \times [0, 1]$ are measurable with respect to ω^t and (B_0, ϕ_{-1}) .

Given a government policy, we say an allocation is feasible if for any (t, ω^t)

$$c_t(\omega^t) + g_t = \kappa_t(\omega^t) n_t(\omega^t), \tag{2.1}$$

where $\kappa_t : \Omega^t \to \mathbb{R}_+$ is such that $\kappa_t(\omega^t)$ is the productivity at period t, given history ω^t . For simplicity, we set $\kappa_t(\omega^t) = \phi_t(\omega^t) + \kappa(1 - \phi_t(\omega^t))$ with $\kappa \in (0, 1]$. The fraction $1 - \kappa$ represents direct output loss following a default event, associated for example with financial disruption in the banking sector, limited insurance against idiosyncratic risk, among others.

Definition 2.3. A price process is an stochastic process $(p_t)_{t=0}^{\infty}$ such that for each t, $p_t \in \mathbb{R}_+$ is measurable with respect to ω^t and (B_0, ϕ_{-1}) .

Note that p_t denotes the price of one unit of debt in any state of the world, both with access to financial markets and during autarky, where it represents the price of defaulted debt in secondary markets. Finally, we introduce the government budget constraint.

Definition 2.4. A government policy σ is attainable, if for all (t, ω^t) ,

$$g_t + \phi_t(\omega^t)\delta_t B_t(\omega^{t-1}) \le \kappa_t(\omega^t)\tau_t(\omega^t)n_t(\omega^t) + \phi_t(\omega^t)p_t(\omega^t)B_{t+1}(\omega^t), \tag{2.2}$$

and
$$d_t(\omega^t) = 1$$
 if $\phi_{t-1}(\omega^{t-1}) = 0$ and $a_t(\omega^t) = 0$ if $\phi_{t-1}(\omega^{t-1}) = 1$ or $\delta_t = \bar{\delta}$.

¹¹The inequality in equation 2.2 implies that the government can issue lump-sum transfers to the households. Lump-sum taxes are not permitted.

Observe that in equation 2.2, if the government is in financial autarky $(\phi_t(\omega^t) = 0)$, its budget constraint boils down to $g_t \leq \kappa_t(\omega^t)\tau_t(\omega^t)n_t(\omega^t)$. On the other hand, if the government has access to financial markets $(\phi_t(\omega^t) = 1)$, then it has liabilities to be repaid for $\delta_t B_t$ and can issue new debt.¹² The final restriction on $d_t(\omega^t)$ and $a_t(\omega^t)$ simply states that if last period the government was in financial autarky, then it trivially cannot choose to default at time t, and if $\delta_t = \bar{\delta}$ or if last period the government had access to financial markets $a_t(\omega^t)$ is set to 0.

A few final remarks about the "debt-restructuring process" are in order. This process intends to capture the fact that after defaults, economies see their access to credit severely hindered.¹³ The parameters (λ, π_{Δ}) capture the fact that debt restructuring is time-consuming but, generally, at the end a positive fraction of the defaulted debt is honored.

2.3 The Household's Problem

There is a continuum of identical households that are price takers and have time-separable preferences for consumption and labor processes. They also make savings decisions by trading government bonds. Formally, we define a household debt process as a stochastic process given by $(b_{t+1})_{t=0}^{\infty}$ where $b_{t+1}: \Omega^t \to [\underline{b}, \overline{b}]$ is the household's savings in government bonds at time t+1 for any history ω^t .¹⁴

For convenience, let q_t denote the price of defaulted debt at time t, i.e., $q_t = p_t$ if $\phi_t = 0$. Given a government policy σ , for each t, let $\varrho_t : \Omega^t \to \mathbb{R}$ be the payoff of a government bond at period t, i.e.

$$\varrho_t(\omega^t) = \phi_t(\omega^t)\delta_t + (1 - \phi_t(\omega^t))q_t(\omega^t). \tag{2.3}$$

From the households' point of view (which takes government actions as given) the debt is an asset with a state-dependent payoff. This dependence clearly illustrates that default decisions add certain degree of state contingency to the government debt. In particular, if $\phi_t(\omega^t) = 1$, then $\varrho_t(\omega^t) = \delta_t$ denoting the fact that the government pays a fraction δ_t . If the government defaults or rejects the repayment option, the household can sell each unit of government debt in the secondary market at a price $\varrho_t(\omega^t) = q_t(\omega^t)$.

¹² If the government had access to financial markets at time t-1 ($\phi_{t-1}=1$), then by assumption 2.1, $\delta_t=1$ and the outstanding debt if simply B_t .

¹³The duration of debt restructuring after sovereign defaults in particular on external debt has received considerable attention in the literature. For instance, for Argentina's default in 2001 the settlement with the majority of the creditors was reached in 2005. In the default episodes of Russia (1998), Ecuador (1999) and Ukraine (1998), the renegotiation process lasted 2.3, 1.7 and 1.4 years, respectively, according to Benjamin and Wright [2009]. In general, domestic debt restructuring periods tend to be not as long as in the case of external debt. For example, as documented by Sturzenegger and Zettelmeyer [2006], after the default by Russia in 1998 it took six months to restructure the domestic GKO bonds.

¹⁴We assume $b_{t+1} \in [\underline{b}, \overline{b}]$ with $[\underline{b}, \overline{b}] \supset \mathbb{B}$ so in equilibrium these restrictions will not be binding.

The household's problem consists of choosing consumption, labor and debt processes in order to maximize the expected lifetime utility. That is, given (ω_0, b_0) and σ ,

$$\sup_{(c_t, n_t, b_{t+1})_{t=0}^{\infty} \in \mathbb{C}(g_0, b_0; \boldsymbol{\sigma})} E_{\Pi(\cdot | \omega_0)} \left[\sum_{t=0}^{\infty} \beta^t u(c_t(\omega^t), 1 - n_t(\omega^t)) \right]$$

where $\beta \in (0,1)$ is the discount factor, $E_{\Pi(\cdot|\omega_0)}[\cdot]$ is the expectation using the conditional probability $\Pi(\cdot|\omega_0)$, and $\mathbb{C}(g_0,b_0;\boldsymbol{\sigma})$ is the set of household's allocations and debt process, given government policy $\boldsymbol{\sigma}$, such that for all t and all $\omega^t \in \Omega^t$,

$$c_t(\omega^t) + p_t(\omega^t)b_{t+1}(\omega^t) = (1 - \tau_t(\omega^t))\kappa_t(\omega^t)n_t(\omega^t) + \varrho_t(\omega^t)b_t(\omega^{t-1}) + T_t(\omega^t),$$

where $T_t(\omega^t) \geq 0$ are lump-sum transfers from the government.

3 Competitive Equilibrium

We now define a competitive equilibrium for a given government policy and derive the equilibrium taxes and prices.

Definition 3.1. Given ω_0 , $B_0 = b_0$ and ϕ_{-1} , a competitive equilibrium is a government policy, σ , an allocation, $(g_t, c_t, n_t)_{t=0}^{\infty}$, a household debt process, $(b_{t+1})_{t=0}^{\infty}$, and a price process $(p_t)_{t=0}^{\infty}$ such that:

- 1. Given the government policy and the price process, the allocation and debt process solve the household's problem.
- 2. The government policy, σ , is attainable.
- 3. The allocation is feasible.
- 4. For all (t, ω^t) , $B_{t+1}(\omega^t) = b_{t+1}(\omega^t)$, and $B_{t+1}(\omega^t) = B_t(\omega^{t-1})$ if $\phi_t(\omega^t) = 0$.

The market clearing for debt imposes that, if the economy is in financial autarky — where the government cannot issue debt, and thus agents can only trade among themselves —, $B_{t+1}(\omega^t) = B_t(\omega^{t-1})$. This implies, since agents are identical, that in equilibrium $b_t(\omega^{t-1}) = b_{t+1}(\omega^t)$, i.e., agents do not change their debt positions.

3.1 Equilibrium Prices and Taxes

In this section we present the expressions for equilibrium taxes and prices of debt. The former quantity is standard (e.g. Aiyagari et al. [2002] and Lucas and Stokey [1983]); the latter quantity, however, incorporates the possibility of default of the government. The following assumption is standard and ensures that u is smooth enough to compute first order conditions.

Assumption 3.1. $u \in \mathbb{C}^2(\mathbb{R}_+ \times [0,1], \mathbb{R})$ with $u_c > 0$, $u_{cc} < 0$, $u_l > 0$ and $u_{ll} < 0$, and $\lim_{l \to 0} u_l(l) = \infty$.

Henceforth, for any (t, ω^t) , we use $u_c(\omega^t)$ as $u_c(c_t(\omega^t), 1 - n_t(\omega^t))$ and proceed similarly for other derivatives and functions. From the first order conditions of the optimization problem of the households (assuming an interior solution) the following equations hold for any (t, ω^t) , ¹⁶

$$\frac{u_l(\omega^t)}{u_c(\omega^t)} = (1 - \tau_t(\omega^t))\kappa_t(\omega^t), \tag{3.4}$$

and

$$p_{t}(\omega^{t}) = E_{\Pi(\cdot|\omega^{t})} \left[\beta \frac{u_{c}(\omega^{t+1})}{u_{c}(\omega^{t})} \varrho_{t+1}(\omega^{t+1}) \right]$$

$$= \beta E_{\Pi(\cdot|\omega^{t})} \left[\frac{u_{c}(\omega^{t+1})}{u_{c}(\omega^{t})} \phi_{t+1}(\omega^{t+1}) \delta_{t+1} \right] + \beta E_{\Pi(\cdot|\omega^{t})} \left[\frac{u_{c}(\omega^{t+1})}{u_{c}(\omega^{t})} (1 - \phi_{t+1}(\omega^{t+1})) q_{t+1}(\omega^{t+1}) \right]$$
(3.5)

Given the definition of ϱ and the restrictions on Π , equation 3.5 implies for $\phi_t(\omega^t) = 1,^{17}$

$$p_{t}(\omega^{t}) = \beta \int_{\mathbb{G}} \left(\frac{u_{c}(\omega^{t}, g', 1)}{u_{c}(\omega^{t})} (1 - d_{t+1}(\omega^{t}, g', 1)) \right) \pi_{\mathbb{G}}(dg'|g_{t})$$

$$+ \beta \int_{\mathbb{G}} \frac{u_{c}(\omega^{t}, g', 1)}{u_{c}(\omega^{t})} d_{t+1}(\omega^{t}, g', 1) q_{t+1}(\omega^{t}, g') \pi_{\mathbb{G}}(dg'|g_{t}), \tag{3.6}$$

and for $\phi_t(\omega^t) = 0$

$$q_{t}(\omega^{t}) = \beta \lambda \int_{\mathbb{G}} \int_{\Delta} \left(\frac{u_{c}(\omega^{t}, g', \delta')}{u_{c}(\omega^{t})} \delta' a_{t+1}(\omega^{t}, g', \delta') \right) \pi_{\Delta}(d\delta') \pi_{\mathbb{G}}(dg'|g_{t})$$

$$+ \beta \lambda \int_{\mathbb{G}} \left\{ \int_{\Delta} \left(\frac{u_{c}(\omega^{t}, g', \delta')}{u_{c}(\omega^{t})} (1 - a_{t+1}(\omega^{t}, g', \delta')) \pi_{\Delta}(d\delta') \right) \right\} q_{t+1}(\omega^{t}, g') \pi_{\mathbb{G}}(dg'|g_{t})$$

$$+ \beta (1 - \lambda) \int_{\mathbb{G}} \left(\frac{u_{c}(\omega^{t}, g', \bar{\delta})}{u_{c}(\omega^{t})} \right) q_{t+1}(\omega^{t}, g') \pi_{\mathbb{G}}(dg'|g_{t}).$$

$$(3.7)$$

Equation 3.5 reflects the fact that in equilibrium households anticipate the default strategies of the government and demand higher returns to compensate for the default risk. The second line in the Euler equation 3.6 shows that, due to the possibility of partial repayments in the future, defaulted debt has positive value and agents can sell it in a secondary market at price $q_{t+1}(\omega^{t+1})$.

 $^{^{15}\}mathbb{C}^2(X,Y)$ is the space of twice continuously differentiable functions from X to Y, the subscript c denotes the derivative with respect to the first argument and the subscript l with respect to the second one. The assumption $u_{cc} < 0$ could be relaxed to include $u_{cc} = 0$ (see section 5 below).

¹⁶See appendix B for the derivation.

¹⁷The notation (ω^t, g, δ) denotes the partial history ω^{t+1} where $(g_{t+1}, \delta_{t+1}) = (g, \delta)$. As it will become clear below, the price q_t does not depend on δ_t , so we omit it from the notation. Also, when $\phi_{t+1}(\omega^{t+1}) = 0$, $u_c(\omega^{t+1})$ is actually only a function of g_{t+1} (not the entire past history ω^{t+1}) because in equilibrium the government runs a balanced budget.

Equation 3.7 characterizes this price. Each summand in the right-hand side corresponds to a "branch" of the tree depicted in figure 2.1. The first line represents the value of one unit of debt when an offer arrives and the government decides to repay the realized fraction of the defaulted debt next period. The second and third lines capture the value of one unit of debt when either the government decides to reject the repayment offer, or it does not receive one.

It is easy to show that if $u_c = 1$, $\lambda = 0$, the equilibrium price described in equations 3.6 and 3.7 coincide with that in the standard sovereign default model (e.g., Arellano [2008] and Aguiar and Gopinath [2006]). The novelty of our pricing equations with respect to the standard sovereign default model is the presence of secondary market prices, q_t . By allowing for a positive recovery rate, the model is able to deliver a positive price of defaulted debt during the financial autarky period. In sections 5 and 6, we analyze further the pricing implications of this model.

3.2 Characterization of the Competitive Equilibrium

In this environment, the set of competitive equilibria can be characterized by a sequence of nonlinear equations which impose restrictions on $(d_t, a_t, B_{t+1}, n_t)_{t=0}^{\infty}$ and are derived from the first order conditions of the household, the budget constraint of the government and the feasibility condition. The next theorem formalizes this claim.

Henceforth, we call $(d_t, a_t, B_{t+1}, n_t)_{t=0}^{\infty}$ an outcome path of allocations. We say an outcome path is consistent with a competitive equilibrium if the outcome path and $(c_t, p_t, b_{t+1}, \tau_t, g_t)_{t=0}^{\infty}$, derived using the market clearing, feasibility and first order conditions, is a competitive equilibrium. Also, let

$$Z_t(\omega^t) \equiv z(\kappa_t(\omega^t), n_t(\omega^t), g_t) = \left(\kappa_t(\omega^t) - \frac{u_l(\omega^t)}{u_c(\omega^t)}\right) n_t(\omega^t) - g_t$$
(3.8)

be the primary surplus (if it is negative, it represents a deficit) at time t given history $\omega^t \in \Omega^t$.

Theorem 3.1. Given $\omega_0, B_0 = b_0$ and ϕ_{-1} , the outcome path $(d_t, a_t, B_{t+1}, n_t)_{t=0}^{\infty}$ is consistent with a competitive equilibrium iff for all $(t, \omega^t) \in \{0, 1, 2, ...\} \times \Omega^t$, the following holds:

$$Z_{t}(\omega^{t})u_{c}(\omega^{t}) + \phi_{t}(\omega^{t})\{p_{t}(\omega^{t})u_{c}(\omega^{t})B_{t+1}(\omega^{t}) - \delta_{t}u_{c}(\omega^{t})B_{t}(\omega^{t-1})\} \ge 0,$$

$$B_{t+1}(\omega^{t}) = B_{t}(\omega^{t-1}) \text{ if } \phi_{t}(\omega^{t}) = 0,$$
(3.9)

and $c_t(\omega^t) = \kappa_t(\omega^t) n_t(\omega^t) - g_t(\omega^t)$ and equations 3.4 and 3.6 hold.

For any $(\omega, B, \phi) \in (\mathbb{G} \times \overline{\Delta}) \times \mathbb{B} \times \{0, 1\}$, let $CE_{\phi}(\omega, B)$ denote the set of all outcome paths that are consistent with competitive equilibria, given $\omega_0 = \omega$, $\phi_0(\omega_0) = \phi$ and where B is the

outstanding debt of time 0, after any potential debt restructuring in that period.¹⁸ We observe that by setting $\phi_0(\omega_0) = \phi$ we are implicitly imposing restrictions on a_0, d_0, ϕ_{-1} and δ_0 .¹⁹

Equation 3.9 summarizes the budget constraint of the government but replacing prices and taxes by the first order conditions, as in the "primal approach" used by Lucas and Stokey [1983] and Aiyagari et al. [2002].

4 The Government Problem

The government is benevolent and maximizes the welfare of the representative household by choosing policies. The government, however, cannot commit to repaying the debt, but commits to previous tax promises until a debt restructuring takes place. This assumption facilitates the comparison to the optimal taxation literature in the spirit of Lucas and Stokey [1983] and Aiyagari et al. [2002].

For autarky states, the government chooses taxes that balance its budget. Once the government accepts an offer to restructure the debt, it regains access to financial markets and starts anew, without any outstanding tax promises, by assumption. A similar feature is present in Debortoli and Nunes [2010], where the government can randomly re-optimize and reset fiscal policies with a given exogenous probability.²⁰

The government problem can thus be viewed as a problem involving two types of authorities: a default authority and a fiscal authority. On the one hand, the default authority can be seen as comprised of a sequence of one-period administrations, where the time-t administration makes the default and repayment decision in period t, taking as given the behavior of all the other agents including the fiscal authority. On the other hand, the fiscal authority can be viewed as a sequence of consecutive administrations, each of which stays in office until there is a debt renegotiation. While ruling, a fiscal administration has the ability to commit, and chooses the optimal fiscal and debt processes, taking as given the behavior of the default authority. When debt is renegotiated, the fiscal administration is replaced by a new one, which is not bound by previous tax promises, and is free to reset the fiscal and debt policy. 21

¹⁸Constructing the set $CE_{\phi}(\omega, B)$ is useful since, in order to make a default/repayment decision, the default authority evaluates alternative utility values both for repayment and for autarky that are sustained by competitive equilibrium allocations.

¹⁹ For example, if $\phi_0 = 1$ we could only arrive to it because either $\phi_{-1} = 1$ and $d_0 = 0$, given $(g_0, B_0) = (g, B)$, or because $\phi_{-1} = 0$ with defaulted debt $\tilde{B}_0 = B_0/\delta_0$ and offer δ_0 is accepted $(a_0 = 1)$.

²⁰In our model, however, the *resetting* event, given by the debt restructuring, is an equilibrium outcome that emerges endogenously.

²¹We focus exclusively on symmetric strategies for households, where all of them take the same decisions along the equilibrium path. Similarly, we assume that all default and fiscal administrations choose identical actions conditional on the same state of the economy, thereby introducing a Markovian structure for optimal strategies.

4.1 The Government Policies

For any $t \in \{0, 1, ...\}$, let $h_t \equiv (\phi_{t-1}, B_t, \omega_t)$ and $h^t \equiv (h_0, h_1,, h_t)$ be the public history until time t. We use \mathbb{H}^t to denote the set of all public histories until time t.

A government strategy is given by a strategy for the default and fiscal authorities, $\gamma \equiv (\gamma^D, \gamma^F)$. The strategy for the default authority γ^D specifies a default and a repayment decision for any period t and any public history $h^t \in \mathbb{H}^t$, i.e., $\gamma^D = (\gamma_t^D(\cdot))_{t=0}^{\infty}$ with $\gamma_t^D(h^t) \equiv (d_t(h^t), a_t(h^t))$ for any $h^t \in \mathbb{H}^t$. The strategy for the fiscal authority, γ^F , specifies next period's debt level for any public history $h^t \in \mathbb{H}^t$ and any ϕ_t , i.e., $\gamma^F = (\gamma_t^F(\cdot, \cdot))_{t=0}^{\infty}$ with $\gamma_t^F(h^t, \phi_t) \equiv B_{t+1}(h^t, \phi_t)$ for any $(h^t, \phi_t) \in \mathbb{H}^t \times \{0, 1\}$. The fact that $\gamma_t^F(h^t, \phi_t)$ depends on ϕ_t reflects our assumption on the timing protocol by which the default authority moves first in each period.²² To stress that a particular policy action, say $B_{t+1}(h^t, \phi_t)$, belongs to a given strategy we use $B_{t+1}(\gamma)(h^t, \phi_t)$.

Let $\gamma|_{(h^t,\phi_t)}$ denote the continuation of strategy γ after history $(h^t,\phi_t) \in \mathbb{H}^t \times \{0,1\}$. We say a strategy γ is consistent with a competitive equilibrium, if after any $(h^t,\phi_t) \in \mathbb{H}^t \times \{0,1\}$, the outcome path generated by $\gamma|_{(h^t,\phi_t)}$ belongs to $CE_{\phi_t}(\omega_t,B)$ with outstanding debt $B=(\delta_t\phi_t+(1-\phi_t))B_t(\gamma)(h^{t-1},\phi_{t-1}(\gamma)(h^{t-1}))$. That is, if there is full repayment (i.e. no default) or not borrowing at all in the current period t, the debt level B is given by the bond holdings carried over from last period. Otherwise, if the government just regained access by accepting an offer δ_t , B is the restructured debt level. For any $h_0 \in \mathbb{H}$ and $\phi_0 \in \{0,1\}$, we use $\mathcal{S}(h_0,\phi_0)$ to denote the set of such strategies; see appendix D for the formal expression of $\mathcal{S}(h_0,\phi_0)$. Henceforth, we only consider strategies that are consistent with competitive equilibrium.

Finally, for any public history $h^t \in \mathbb{H}^t$, $\phi \in \{0,1\}$ and $\gamma \in \mathcal{S}(h_0,\phi)$, let

$$V_t(\boldsymbol{\gamma})(h^t, \phi) = E_{\Pi(\cdot|\omega_t)} \left[\sum_{j=0}^{\infty} \beta^j u(\kappa_{t+j}(\omega^{t+j}) n_{t+j}(\boldsymbol{\gamma})(\omega^{t+j}) - g_{t+j}, 1 - n_{t+j}(\boldsymbol{\gamma})(\omega^{t+j})) \right]$$
(4.10)

be the expected lifetime utility of the representative household at time t, given strategy $\gamma|_{(h^t,\phi)}$.

4.2 Default and Renegotiation Policies

As mentioned before, the default authority can be viewed as comprised by a sequence of oneperiod administrations, each of which makes the default and renegotiation decision in its respective period, taking as given the behavior of all the other agents including the other default

²²We omit labor taxes (or labor directly) as part of the government strategy because, given (h^t, ϕ_t) and $\gamma_t^F(h^t, \phi_t)$, labor taxes are obtained from the budget constraint. For this reason we do not include them as part of the public history.

²³Observe that while a strategy prescribes that the default authority moves first at t = 0, with the continuation strategy, as we defined, the fiscal authority is moving first at t and then the default authority moves at t + 1.

and fiscal administrations. It is easy to see that, for each public history $h^t \in \mathbb{H}^t$, the default authority will optimally choose as follows: if $\phi_{t-1} = 1$

$$d_t^*(\gamma)(h^t) = \begin{cases} 0 & if \ V_t(\gamma)(h^t, 1) \ge V_t(\gamma)(h^t, 0) \\ 1 & if \ V_t(\gamma)(h^t, 1) < V_t(\gamma)(h^t, 0) \end{cases}$$
(4.11)

and if $\phi_{t-1} = 0$

$$a_t^*(\gamma)(h^t) = \begin{cases} 1 & \text{if } V_t(\gamma)(h^t, 1) \ge V_t(\gamma)(h^t, 0) \\ 0 & \text{if } V_t(\gamma)(h^t, 1) < V_t(\gamma)(h^t, 0) \end{cases}$$
(4.12)

The dependence on γ denotes the fact that d_t^* and a_t^* are associated with the strategy of the fiscal authority γ^F . Indeed, to specify the optimal default and repayment decisions at any history $h^t \in \mathbb{H}^t$ we need to know the value of repayment and the value of default, $V_t(\gamma)(h^t, 1)$ and $V_t(\gamma)(h^t, 0)$, respectively, which are functions of γ^F . 24

4.3 Recursive Representation of the Government Problem

Taking as given the optimal decision rules 4.11 and 4.12 for the default authority, we now turn to the optimization problem of the fiscal authority and the recursive representation of the government problem. To do so, we adopt a recursive representation for the competitive equilibria by introducing an adequate state variable. Following Kydland and Prescott [1980] and Chang [1998] among others, it follows that the relevant (co-)state variable is the "promised" marginal utilities of consumption.²⁵

For any $h_0 = (\phi_{-1}, B_0, g_0, \delta_0) \in \mathbb{H}$ and $\phi \in \{0, 1\}$, let $\Omega(h_0, \phi)$ be the set of all marginal utility values (μ) and lifetime utilities (v) that can be sustained in a competitive equilibrium, wherein the default authority reacts optimally from next period on; see appendix D for the formal expression of $\Omega(h_0, \phi)$. This set differs from the standard set of equilibrium promised marginal utilities in Kydland and Prescott [1980] along some dimensions. In particular, in an standard Ramsey problem it would suffice to only specify the set of promised marginal utilities, but in our framework with endogenous default decisions we find it necessary to also specify continuation values to evaluate alternative courses of action of the default authority. By the same token, we compute this set for any ϕ , even for the value of ϕ not optimally chosen by the default authority through its policy action.

²⁴Also, recall that by assumption $a_t^*(\gamma)(h^t) = 0$ if $\phi_{t-1} = 1$ or $\delta_t = \bar{\delta}$ and $d_t^*(\gamma)(h^t) = 1$ if $\phi_{t-1} = 0$.

²⁵By keeping track of the profile of "promised" marginal utilities of consumption, we ensure that the fiscal authority commits to deliver the "promised" marginal utility as long as the default authority does not restructure the debt. If the debt is restructured and a new fiscal administration takes power, it sets the current marginal utility at its convenience, which in equilibrium is anticipated by the households.

For any $(g, B, \mu) \in \mathbb{G} \times \mathbb{B} \times \mathbb{R}_+$, let $V_1^*(g, B, \mu)$ be the value of a fiscal authority that had access to financial markets last period and continue to have it this current period (i.e., $\phi_{-1} = \phi = 1$) and that takes as given the optimal behavior of the default and subsequent fiscal authorities, with outstanding debt B and a promised marginal utility of μ and government expenditure g. Similarly, let $V_0^*(g, B)$ be the value of a fiscal authority that does not have access to financial markets (i.e., $\phi = 0$). Observe that since in financial autarky the government ought to run a balanced budget, V_0^* does not depend on μ .

Finally, let $\overline{V}_1^*(g, \delta B)$ be the value of a "new" fiscal authority (i.e., when $\phi_{-1} = 0$ and $\phi = 1$) that takes as given the optimal behavior of the default and subsequent fiscal authorities, when an offer δ is accepted, government spending equals g and the outstanding defaulted debt is B. In this case the fiscal authority does not have any outstanding "promised" marginal utility and thus it sets the current marginal utility at its convenience. Thus, by definition of Ω ,

$$\overline{V}_1^*(g, \delta B) = \max\{v | (\mu, v) \in \Omega(0, B, g, \delta, 1)\},\tag{4.13}$$

and let $\overline{\mu}(g, \delta, B) = \{\mu | (\mu, \overline{V}_1^*(g, \delta B)) \in \Omega(0, B, g, \delta, 1)\}$ be the associated marginal utility.

Given the aforementioned value functions, the optimal policy functions of the default authority in expressions 4.11 and 4.12 become 26

$$\mathbf{d}^*(g, B, \mu) = \begin{cases} 0 & if \ V_1^*(g, B, \mu) \ge V_0^*(g, B) \\ 1 & if \ V_1^*(g, B, \mu) < V_0^*(g, B) \end{cases}$$
(4.14)

and

$$\mathbf{a}^{*}(g, \delta, B) = \begin{cases} 1 & \text{if } \overline{V}_{1}^{*}(g, \delta B) \ge V_{0}^{*}(g, B) \\ 0 & \text{if } \overline{V}_{1}^{*}(g, \delta B) < V_{0}^{*}(g, B) \end{cases}$$
(4.15)

The next theorem presents a recursive formulation for the value functions. In what follows, we denote the marginal utility of consumption in financial autarky as $m_A(g)$ for all $g \in \mathbb{G}$.²⁷

Theorem 4.1. The value functions V_0^* and V_1^* satisfy the following recursions: For any (g, B, μ) ,

$$V_1^*(g, B, \mu) = \max_{(n, B', \mu'(\cdot)) \in \Gamma(g, B, \mu)} \left\{ u(n - g, 1 - n) + \beta \int_{\mathbb{G}} \max\{V_1^*(g', B', \mu'(g')), V_0^*(g', B')\} \pi_{\mathbb{G}}(dg'|g) \right\},$$
(4.16)

and

$$V_{0}^{*}(g,B) = u(\kappa \mathbf{n}_{0}^{*}(g) - g, 1 - \mathbf{n}_{0}^{*}(g)) + \beta \lambda \int_{\mathbb{G}} \int_{\Delta} \max\{\overline{V}_{1}^{*}(g',\delta'B), V_{0}^{*}(g',B)\} \pi_{\Delta}(d\delta') \pi_{\mathbb{G}}(dg'|g)$$

$$+ \beta(1-\lambda) \int_{\mathbb{G}} V_{0}^{*}(g',B) \pi_{\mathbb{G}}(dg'|g)$$
(4.17)

As indicated before, by assumption, $\mathbf{d}^*(g, B, \mu) = 1$ if $\phi_{-1} = 0$ and $\mathbf{a}^*(g, \delta, B) = 0$ if $\phi_{-1} = 1$ or $\delta = \bar{\delta}$.

²⁷ Formally, $m_A(g) = u_c(\kappa \mathbf{n}_0^*(g) - g, 1 - \mathbf{n}_0^*(g))$ where $\mathbf{n}_0^*(g) = \arg \max_{n \in [0,1]} \{u(\kappa n - g, 1 - n) : z(\kappa, n, g) = 0\}$. See appendix D for details.

where,

$$\Gamma(g, B, \mu) = \left\{ (n, B', \mu'(\cdot)) \in [0, 1] \times \mathbb{B} \times \mathbb{R}^{|\mathbb{G}|} : \\ (B', \mu'(g'), V_1^*(g', B', \mu'(g')) \in Graph(\Omega(1, \cdot, g', 1, 1)), \ \forall g' \in \mathbb{G} \right.$$

$$\mu = u_c(n - g, 1 - n) \ and \ z(1, n, g)\mu + \mathcal{P}_1^*(g, B', \mu'(\cdot))B' - B\mu \ge 0 \right\}$$
(4.18)

and, for any $(B', \mu'(\cdot))$,

$$\mathcal{P}_{1}^{*}(g, B', \mu'(\cdot)) = \beta \int_{\mathbb{G}} \left((1 - \mathbf{d}^{*}(g', B', \mu'(g')))\mu'(g') + \mathbf{d}^{*}(g', B', \mu'(g'))m_{A}(g')\mathcal{P}_{0}^{*}(g', B') \right) \pi_{\mathbb{G}}(dg'|g)$$

$$\mathcal{P}_{0}^{*}(g, B') = \beta \int_{\mathbb{G}} \left(\int_{\Delta} \overline{\mu}(g', \delta', B')\delta' \mathbf{a}^{*}(g', \delta', B')\pi_{\Delta}(d\delta') + \pi_{A}^{*}(g', B')m_{A}(g')\mathcal{P}_{0}^{*}(g', B') \right) \pi_{\mathbb{G}}(dg'|g)$$

$$where \ \pi_{A}^{*}(g, B) \equiv \left\{ (1 - \lambda) + \lambda \int_{\Delta} (1 - \mathbf{a}^{*}(g, \delta, B))\pi_{\Delta}(d\delta) \right\}.$$

Below we present some particular cases of special interest in order to illustrate the objects in the previous theorem.

Example 4.1 (non-defaultable debt). Consider an economy with (ad hoc) risk-free debt. The value function V_0^* is irrelevant and V_1^* boils down to

$$V_1^*(g, B, \mu) = \max_{(n, B', \mu'(\cdot)) \in \Gamma(g, B, \mu)} \left\{ u(n - g, 1 - n) + \beta \int_{\mathbb{G}} V_1^*(g', B', \mu'(g')) \pi_{\mathbb{G}}(dg'|g) \right\}$$

where

$$\Gamma(g, B, \mu) = \left\{ \begin{array}{l} (n, B', \mu'(\cdot)) : z(1, n, g)\mu + \beta E_{\pi_{\mathbb{G}}(\cdot|g)}[\mu'(g')]B' - B\mu \ge 0 \\ where \ \mu = u_c(n - g, 1 - n) \end{array} \right\}.$$

In addition, since there is no "re-setting" time, \bar{V}_1^* coincides with the value function at time 0 with μ chosen optimally. This case is precisely the type of model studied in Aiyagari et al. [2002].

The following example is analogous to the models studied by Arellano [2008] and Aguiar and Gopinath [2006] among others, but with a "non-standard" per-period utility that reflects the distortive nature of the labor tax.

Example 4.2 (quasi-linear per-period payoff, $\lambda \geq 0$, and $\pi_{\Delta} = \mathbf{1}_{\{0\}}$). Assume that u(c, 1-n) = c + H(1-n) for some function H consistent with assumption 3.1. Under this assumption, μ can be dropped as a state variable since $u_c = 1$ and thus it does not affect the pricing equation. In this case, the value during financial autarky is given by

$$V_0^*(g) = \kappa n_0^*(g) - g + H(1 - n_0^*(g)) + \beta \int_{\mathbb{G}} \left(\lambda V_1^*(g', 0) + (1 - \lambda)V_0^*(g')\right) \pi_{\mathbb{G}}(dg'|g).$$

Note that there is no need to keep the debt B as part of the state during financial autarky since none of the defaulted debt is ever repaid, and all the offers of zero repayment are accepted by the government. The value during financial access is given by

$$V_1^*(g,B) = \max_{(n,B')\in\Gamma(g,B)} \left\{ n - g + H(1-n) + \beta \int_{\mathbb{G}} \max\{V_1^*(g',B'),V_0^*(g')\} \pi_{\mathbb{G}}(dg'|g) \right\},$$

where
$$\Gamma(g,B) \equiv \{(n,B') : z(1,n,g) + \beta E_{\pi_{\mathbb{G}}(\cdot|g)}[\mathbf{1}_{\{g':V_1^*(g',B') \geq V_0^*(g')\}}(g')]B' - B \geq 0\}.$$

Moreover, assuming H'(1) < 1 and 2H''(l) < H'''(l)(1-l), we can view the government problem as directly choosing tax revenues R with a per-period payoff given by $W_{\kappa}(R) = \kappa n_{\kappa}(R) + H(1-n_{\kappa}(R))$ where $n_{\kappa}(R)$ is the amount of labor needed to collect revenues equal to R, given κ . Under our assumptions, W_{κ} is non-increasing and concave function. The Bellman equation of the value of repayment is given by

$$V_1^*(g,B) = \max_{(R,B')} \left\{ W_1(R) - g + \beta \int_{\mathbb{G}} \max\{V_1^*(g',B'), V_0^*(g')\} \pi_{\mathbb{G}}(dg'|g) \right\}, \tag{4.19}$$

subject to $R + \beta E_{\pi_{\mathbb{G}}(\cdot|g)}[\mathbf{1}_{\{g':V_1^*(g',B')\geq V_0^*(g')\}}(g')]B' \geq g + B$, and

$$V_0^*(g) = W_{\kappa}(g) - g + \beta \int_{\mathbb{G}} \left(\lambda V_1^*(g', 0) + (1 - \lambda) V_0^*(g') \right) \pi_{\mathbb{G}}(dg'|g). \tag{4.20}$$

This problem is analogous to that studied in Arellano [2008] and Aguiar and Gopinath [2006] among others, where the government chooses how much to "consume", captured by -R, given an exogenous process of "income", -g. An important difference, however, is the non-standard per-period payoff which has a satistion point at R = 0 (i.e., zero distortive taxes).²⁸

In the previous example, the expression for the price function, $E_{\pi_{\mathbb{G}}(\cdot|g)}[\mathbf{1}_{\{g':V_1^*(g',\cdot)\geq V_0^*(g')\}}(g')]$, highlights an important difference between our default model and a model with risk-free debt such as Aiyagari et al. [2002] (henceforth, AMSS). Since $u_c = 1$, the market stochastic discount factor is equal to β , and thus in the AMSS model the government cannot manipulate the return of the discount bond. In our economy, however, the government is still able to manipulate the return of the discount bond by altering its payoff through the decision of default.

5 Analytical Results

We present analytical results for a benchmark model characterized by quasi-linear per-period utility and i.i.d. government expenditure shocks. The proofs for the results are gathered in appendix E.

²⁸Another subtle difference with the standard sovereign default literature is that while in our economy government and bondholders share the same preference, in this literature they do not. In particular, the government tends to be more impatient than (foreign) investors, thus bringing about incentives to front-load consumption through borrowing.

Assumption 5.1. (i)
$$\kappa = 1$$
; (ii) $u(c, n) = c + H(1-n)$ where $H \in \mathbb{C}^2((0, 1), \mathbb{R})$ with $H'(0) = \infty$, $H'(l) > 0$, $H'(1) < 1$, $H''(l) < 0$ and $2H''(l) < H'''(l)(1-l)$

Part (i) implies that there are no direct cost of defaults in terms of output. Part (ii) of this assumption imposes that the per-period utility of the households is quasi-linear and it is analogous to assumption in p. 10 in AMSS. As noted above, under this assumption, μ can be dropped as a state variable. This implies that the value functions V_0^* , V_1^* are only functions of (g, B) and the same holds true for the optimal policy functions. We also assume that government expenditure are i.i.d., formally

Assumption 5.2. For any
$$g' \neq g$$
, $\pi_{\mathbb{G}}(\cdot|g) = \pi_{\mathbb{G}}(\cdot|g')$.

With a slight abuse of notation and to simplify the exposition we use $\pi_{\mathbb{G}}(\cdot)$ to denote the probability measure of g. Finally, to further simplify the technical details, we assume that \mathbb{B} has only finitely many points, unless stated otherwise.²⁹ For the rest of the section, assumptions 5.1 and 5.2 hold and will not be referenced explicitly.

5.1 Characterization of Optimal Default Decisions

The next proposition characterizes the optimal decisions to default and to accept offers to repay the defaulted debt as "threshold decisions". These results extends those in Arellano [2008] to our setting, where, among other things, we allow for partial repayments of government debt. Recall that $\mathbf{d}^*(g, B)$ and $\mathbf{a}^*(g, \delta, B)$ are the optimal decision of default and of renegotiation, respectively, given the state (g, δ, B) .

Proposition 5.1. There exists $\bar{\lambda}$ such that for all $\lambda \in [0, \bar{\lambda}]$, the following holds:

- 1. There exists $a \ \hat{\delta} : \mathbb{G} \times \mathbb{B} \to \Delta$ such that $\mathbf{a}^*(g, \delta, B) = \mathbf{1}_{\{\delta : \delta \leq \hat{\delta}(g, B)\}}(\delta)$ and $\hat{\delta}$ non-increasing as a function of B.
- 2. There exists $a \ \bar{g} : \mathbb{B} \to \mathbb{G}$ such that $\mathbf{d}^*(g, B) = \mathbf{1}_{\{g:g \geq \bar{g}(B)\}}(g)$ and \bar{g} non-increasing for all B > 0.

This result shows that for a (non-trivial) range of probabilities of receiving outside offers, $\lambda \in [0, \bar{\lambda}]$, default is more likely to occur for high levels of debt, and so are rejections of offers to exit financial autarky. The latter result implies that the average recovery rate, $E_{\pi_{\mathbb{G}}}[\int_{\delta' \in \Delta} \delta' \mathbf{1}_{\{\delta : \delta \leq \hat{\delta}(g,B)\}}(\delta')\pi_{\Delta}(d\delta')]$, is decreasing in the level of debt, as documented by Yue [2010] in the data. It also follows that other things equal, higher debt levels are on average

²⁹This assumption is made for simplicity. It can be relaxed to allow for general compact subsets, but some of the arguments in the proofs will have to be changed slightly. Also, $\mathbb{B} \equiv \{B_1, ..., B_{|\mathbb{B}|}\}$ is only imposed for the government; the households can still choose from convex sets; only in equilibrium we impose $\{B_1, ..., B_{|\mathbb{B}|}\}$.

associated with longer financial autarky periods. Thus, these two results imply a positive comovement between the (observed) average haircut and the average length of financial autarky. This last fact is consistent with the data: See fact 3 in Benjamin and Wright [2009] and also Cruces and Trebesch [2013] found a similar relationship for 180 sovereign debt restructuring cases of 68 countries between 1970 and 2010.³⁰

5.2 Implications for Equilibrium Prices and Taxes

We now study the implications of the above results on equilibrium prices and taxes.

Equilibrium prices and endogenous debt limits. Under assumption 5.2 equilibrium prices do not depend on g, i.e., $\mathcal{P}_{\phi}^{*}(\cdot) \equiv \mathcal{P}_{\phi}^{*}(g, \cdot)$ for any $g \in \mathbb{B}$. By proposition 5.1 it follows that, for any $B' \in \mathbb{B}$,

$$\mathcal{P}_{1}^{*}(B') = \beta \int_{\mathbb{G}} \mathbf{1}_{\{g' \leq \bar{g}(B')\}}(g') \pi_{\mathbb{G}}(dg') + \left(\beta \int_{\mathbb{G}} \mathbf{1}_{\{g' > \bar{g}(B')\}}(g') \pi_{\mathbb{G}}(dg')\right) \mathcal{P}_{0}^{*}(B') \tag{5.21}$$

and 31

$$\mathcal{P}_{0}^{*}(B) = \frac{\beta \lambda \int_{\Delta} \left(\int_{\mathbb{G}} \mathbf{1}_{\{\delta:\delta \leq \hat{\delta}(g',B)\}}(\delta) \pi_{\mathbb{G}}(dg') \right) \delta \pi_{\Delta}(d\delta)}{1 - \beta + \beta \lambda \int_{\Delta} \int_{\mathbb{G}} \mathbf{1}_{\{\delta:\delta \leq \hat{\delta}(g',B)\}}(\delta) \pi_{\mathbb{G}}(dg') \pi_{\Delta}(d\delta)}.$$
 (5.22)

A key feature of endogenous default models is the existence of endogenous borrowing limits. A necessary condition for this result to hold is that, due to the possibility of default, equilibrium prices are non-increasing as a function of debt, thus implying a "Laffer-type curve" for the revenues coming from selling bonds. In an economy without debt repayment (e.g., $\pi_{\Delta} = \mathbf{1}_{\{0\}}$), it follows that $\mathcal{P}_0^* = 0$ and $\mathcal{P}_1^*(B') = \beta \int_{\mathbb{G}} \mathbf{1}_{\{g:g \leq \bar{g}(B')\}}(g')\pi_{\mathbb{G}}(dg')$ which is non-increasing in B' by proposition 5.1. Moreover, it takes value zero for sufficiently high B'. Therefore, there exists an endogenous debt limit, i.e., finite value of B' that maximize the debt revenue $\mathcal{P}_1^*(B')B'$. In an economy where we allow for debt renegotiation, by inspection of equation 5.21 and the fact that $\mathcal{P}_0^* \geq 0$, it is easy to see that, other things equal, the previous result is attenuated by the presence of (potential) defaulted debt payments and secondary markets. The next proposition shows that for (non-random) repayment offers, the price is non-increasing on the level of debt and there are endogenous borrowing limits. Hence, high levels of debt are associated with higher return on debt, both before and during financial autarky.

Proposition 5.2. Suppose $\pi_{\Delta}(\cdot) = \mathbf{1}_{\delta_0}(\cdot)$ for some $\delta_0 \in [0,1]$. Then there exists a $\bar{\lambda} > 0$, such that for all $\lambda \in [0,\bar{\lambda}]$, $\mathcal{P}_i^*(\cdot)$ is non-increasing for B > 0 and for i = 0,1.

³⁰It is important to note, however, that we derived the implications by looking at *exogenous* variations of the debt level; in the data this quantity is endogenous and, in particular, varies with g. This endogeneity issue taken into account in the numerical simulations.

³¹See lemma E.5(3) in the appendix for the derivation.

This result is consistent with the evidence of the positive relationship between debt-to-output levels and default risk measures; see section \mathbf{F} in the supplementary material. In addition, the existence of endogenous borrowing limits implies that the ability to roll over high levels of debt is hindered. Since the primary surplus function $z(1,\cdot,g)$ is concave in n, as shown in lemma $\mathbf{D}.1$ of appendix \mathbf{D} , labor is more "sensitive" to fluctuations in government expenditure when the indebtedness level is high. This feature is consistent with the stylized fact that on average higher volatility of tax revenue-to-output ratios is observed when debt and default risk are high. We further explore this mechanism in the numerical simulations.

Default risk and the law of motion of equilibrium taxes. In order to analyze the exante effect of default risk on the law of motion of taxes, we look at the case $\lambda = 0$ (i.e., autarky is an absorbing state) to simplify the analysis. We also strengthen assumption 5.1 by requiring that H''(l) < H'''(l)(1-l). By proposition 5.1, the default decision is a threshold decision, so for each history $\omega^{\infty} \in \Omega^{\infty}$ we can define $T(\omega^{\infty}) = \inf\{t : g_t \geq \bar{g}(B_t(\omega^{t-1}))\}$ (it could be infinity) as the first time the economy enters in default. For all $t \leq T(\omega^{\infty})$ the economy is not in financial autarky, and the implementability constraint is given by

$$B_t(\omega^{t-1}) + g_t \le (1 - H'(1 - n_t(\omega^t))) n_t(\omega^t) + \mathcal{P}_1^*(B_{t+1}(\omega^t)) B_{t+1}(\omega^t),$$

where $\mathcal{P}_1^*(g_t, B_{t+1}(\omega^t)) \equiv E_{\pi_{\mathbb{G}}}[1 - \mathbf{d}^*(g', B_{t+1}(\omega^t))]$. Let $\nu_t(\omega^t)$ be the Lagrange multiplier associated to this restriction in the optimization problem of the government, given $\omega^t \in \Omega^t$. In appendix E.2 we derive the FONC of the government and provide a closed-form expression for $\nu_t(\omega^t)$ as a decreasing nonlinear function of $n_t(\omega^t)$; see equation E.66. Hence, as noted by AMSS, studying the law of motion of ν_t we can shed light on the law of motion of taxes.³²

From the FONC of the government it follows (see appendix E.2 for the derivation)^{33,34}

$$\nu_{t}(\omega^{t})\left(1 + \frac{d\mathcal{P}_{1}^{*}(B_{t+1}(\omega^{t}))}{dB_{t+1}} \frac{B_{t+1}(\omega^{t})}{\mathcal{P}_{1}^{*}(B_{t+1}(\omega^{t}))}\right) = \int_{\mathbb{G}} \nu_{t+1}(\omega^{t}, g') \frac{1\{g' \leq \bar{g}(B_{t+1}(\omega^{t}))\}}{\int_{\mathbb{G}} 1\{g' \leq \bar{g}(B_{t+1}(\omega^{t}))\} \pi_{\mathbb{G}}(dg')} \pi_{\mathbb{G}}(dg').$$

$$(5.23)$$

Equation 5.23 reflects the role of debt for tax-smoothing purposes and the trade-off the government is confronted with. The Lagrange multiplier associated with the implementability condition is constant in Lucas and Stokey [1983] and, thus, trivially a martingale. In Aiyagari et al. [2002], away from the asset limits, the Lagrange multiplier associated with the implementability condition is a martingale with respect to the probability measure $\pi_{\mathbb{G}}$; i.e., the

 $^{^{-32}}$ Under our assumptions, τ_t are decreasing in $n_t(\omega^t)$ which, in turn, implies a positive relationship between ν_t and τ_t .

³³This derivation assumes that \mathbb{B} is a convex set and $\pi_{\mathbb{G}}$ has a density with respect to the Lebesgue measure, so as to make sense of differentiation. It also assumes differentiability of V^* .

³⁴The martingale property is also preserved if capital is added to the economy; see Farhi [2010].

government spreads over time the tax burden up to the point that ν_t is equal to ν_{t+1} in expected terms. Equation 5.23 implies that in our economy this is not the case; the presence of default risk affects the law of motion of the Lagrange multiplier in two important ways. First, the expectation is computed under the so-called default-adjusted probability measure, given by $\frac{1\{\cdot \leq \bar{g}(B_{t+1}(\omega^t))\}}{\int_{\mathbb{G}} 1\{g' \leq \bar{g}(B_{t+1}(\omega^t))\} \pi_{\mathbb{G}}(dg')} \pi_{\mathbb{G}}(\cdot).$ The default-adjusted probability measure is first-order dominated by $\pi_{\mathbb{G}}$, which reflects the fact that the option to default adds "some" degree of state-contingency to the payoff of the government debt; in particular it implies that only the states tomorrow in which there is repayment, are relevant for the law of motion of ν_t . Moreover, to the extent that $\nu_t(\omega^t,.)$ is increasing, the left-hand side of the equation is lower than the expectation of ν_{t+1} under $\pi_{\mathbb{G}}$. Second, $\nu_t(\omega^t)$ in the left-hand side is multiplied by $\left(1 + \frac{d\mathcal{P}_1^*(B_{t+1}(\omega^t))}{dB_{t+1}} \frac{B_{t+1}(\omega^t)}{\mathcal{P}_1^*(B_{t+1}(\omega^t))}\right)$, which can be interpreted as the "markup" that the government has to pay for having the option to default. In the presence of default risk the markup is less than one and hence ν_t is higher than the expectation of ν_{t+1} under the default-adjusted probability measure. This reflects the fact that default risk entails higher borrowing costs and limited debt issuance which prevent the government from smoothing taxes completely, as it would be the case if ν_t were a Martingale, like in the risk-free debt economy.

These two forces act in opposite directions, and is not clear which one will prevail. In order to shed more light on this issue, in section 6 we explore quantitatively this trade-off by studying the impulse responses of ν_t .

6 Numerical Results

Throughout this section, we run a battery of numerical exercises in order to assess the impact of endogenous default risk on fiscal policy and the overall economy's dynamics. We compare our findings with an economy in which the option to default is not present—precisely the model considered in Aiyagari et al. [2002]. We denote the variables associated with this model with a (sub)superscript "AMSS"; variables associated to our economy are denoted with a (sub)superscript "ED" (short for Economy with Default).

A natural question that arises in this context is what characteristics of an economy will prompt it to behave as the AMSS- or ED-type models prescribe, in particular when it comes to the propensity or willingness to honor debt contracts. Several reasons have been put forth to explain why some governments always repay while some others do not. One reason is attributed to factors unrelated to the model, such as political instability and polarization, which could result in lower discounting of future consumption by the incumbent ruling party and hence stronger incentives to default.³⁵ An alternative explanation, in line with our model, is that for AMSS-type

³⁵See for example Cuadra and Sapriza [2008] and D'Erasmo [2011]. In a small open political economy where

economies, default is more costly because they are financially more integrated, and the inability to borrow from capital markets after a default could have a more severe impact on financing of the firms, thus lowering their productivity (in our model represented by a lower κ).³⁶ A third explanation is connected to income inequality and re-distributional motives. High income dispersion across domestic households provides stronger incentives to default to the government, expropriate wealth and redistribute those resources to reduce inequality.³⁷ Although we consider these issues important, we think they are out of the scope of the present paper and do not explore them herein. We take them as given and proceed to characterize the optimal government policies in this economic environment.

The main focus of the numerical results is to describe some features pointed out in the normative analysis, and not to replicate business cycle dynamics of any particular economy or historical default event. The numerical simulations show that our model can spawn recurrent default episodes and is able to generate considerable levels of "debt intolerance" and high volatility of taxes, compared to an analogous AMSS economy.

Parametrization and functional forms. The utility function is given by $u(c, 1 - n) = c + C_1 \frac{(1-n)^{1-\sigma}}{1-\sigma}$. For this preference specification, it is easy to see that whether the fiscal authority has the ability to commit to tax policies or not renders the same equilibrium results. In this parametrization, we assume that the government expenditure g_t follows an AR(1) log-normal process

$$\log g_t = (1 - \rho)\mu + \rho \log g_{t-1} + \sigma_{\varepsilon} \varepsilon_t$$
, with $\varepsilon_t \sim N(0, 1)$,

which is approximated by an 11-state Markov chain using Tauchen [1986] procedure.³⁸

We choose the parameters of the model as follows: $\beta=0.97, \ \psi=2, \ \kappa=0.998$ and $C_1=0.15.^{39}$ The parameter values for the stochastic process of the government expenditure different political groups compete with each other for access to government resources, Amador [2011] arrives to a different conclusion. The same arguments why political interactions lead to over-spending actually provide incentives not to repudiate sovereign debt contracts.

³⁶Along this line, in a general equilibrium setup Mendoza and Yue [2012] generates an endogenous loss of output resulting from the substitution of imported inputs by less-efficient domestic ones as firms' credit lines are cut during default episodes. Instead, in Sosa-Padilla [2014] a financial disruption in the banking sector occurs after a default event, as banks' balance sheets deteriorate, causing a domestic credit crunch followed by an output drop.

³⁷D'Erasmo and Mendoza [2015] and Dovis et al. [2015] elaborate along this dimension.

 $^{^{38}}$ The debt state space $\mathbb B$ is constructed by discretizing [0,0.4] into 800 grid-points The one-period gross risk-free rate $1+r^f$ is equal to the reciprocal of the households' discount factor β and bond spreads are computed as the differential between bond returns and the risk-free rate. Finally, as in AMSS, we rule out negative lump-sum transfers to the households. The model is solved numerically using value function iterations with a discrete state space and an "outer" loop that iterates on prices until convergence.

 $^{^{39}}$ While the exogenous ad hoc output cost of default $1-\kappa$ is only 0.2 percent, the endogenous drop of consump-

are $\mu = 0.114$, $\rho = 0.56$ and $\sigma_{\varepsilon} = 0.037$. For the debt restructuring process we choose a probability of receiving an offer $\lambda = 0.47$, and consider ten equally-probable renegotiation offers with equidistant haircuts ranging from 0.45 to 0.9.

We perform 5,000 Monte Carlo (MC) iterations, each consisting of sample paths of 2,500 observations for which the first 500 observations were disregarded in order to eliminate the effect of the initial conditions. We then compute the statistics across MC simulations.

Behavior of debt. In the numerical simulations, default occurs at an average frequency of around 1.8 percent. 40 Households in the model anticipate the default strategies in equilibrium and demand higher returns to hold the bond. Facing higher borrowing costs, the government responds by issuing less debt. Consequently, the average level of indebtedness is significantly lower in our environment than in AMSS model, as illustrated in figure 6.2. The histograms (which were smoothed using kernel methods) of debt-to-output ratios in our model (solid red) and in AMSS (dotted blue) are shown for different values of the government expenditure. 41 First, as the government expenditure increases, in both economies more debt is optimally chosen in order to finance it due to tax-smoothing motives. In addition, the debt-to-output ratio in our model becomes more concentrated the higher the value of g is. This clustering feature is due to the fact that, as g increases, the government wants to issue more debt, but faces tighter (endogenous) borrowing limits resulting from higher default risk. This behavior is in stark contrast with the one for AMSS, where the debt-to-output ratios are more spread out and can take higher values. In fact, for the bottom panels there is almost full separation between the histogram of our model and that of AMSS. It is worth to note as well, that even for low values of g (e.g. the top panel) our model exhibits "thinner right tail" for the distribution of debt-to-output ratio, again illustrating the latent borrowing limits.

Behavior of taxes. As mentioned in section 5, we typically observe in the data that default risk and tax volatility are positively correlated and that both are higher for high levels of debt-to-output ratio. Figure 6.3 shows that our model is able to generate this pattern. The blue (red) dots indicate the standard deviation of taxes and spreads for low (high) levels of debt, respectively. Each dot corresponds to the subsample of periods with financial access in a MC simulation. The solid black line represents the regression line. For low (high) debt we consider debt-to-output ratios below (over) the median of its asymptotic distribution. For both cases

tion is significantly larger. Indeed, if the government runs a balanced budget, the autarkic level of consumption is over 1 percent lower than its counterpart in repayment for high government spending.

⁴⁰The unconditional default frequency is computed as the sample mean of the number of default events in the simulations.

⁴¹To construct the histogram, we disregarded few observations of debt-to-output ratios corresponding to bond spread levels exceeding 50 percent.

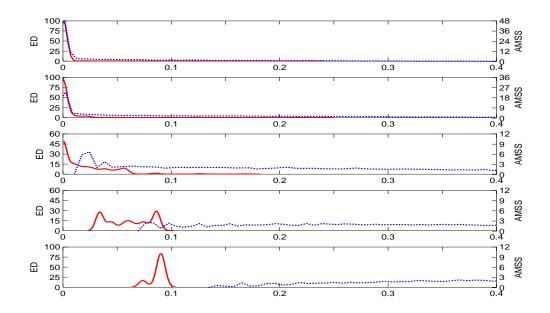


Figure 6.2: Histograms of debt-to-output ratio for our model (solid red) and AMSS (dotted blue) conditioned on different values of g. From top to bottom, the five panels correspond to the second, fourth, sixth, eighth and tenth gridpoint of g.

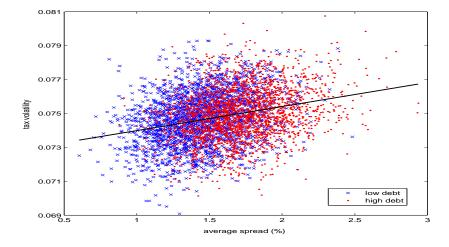


Figure 6.3: Standard deviation of tax rates and mean bond spreads in financial access for low debt (blue) and high debt (red), and fitted OLS line between them (black line).

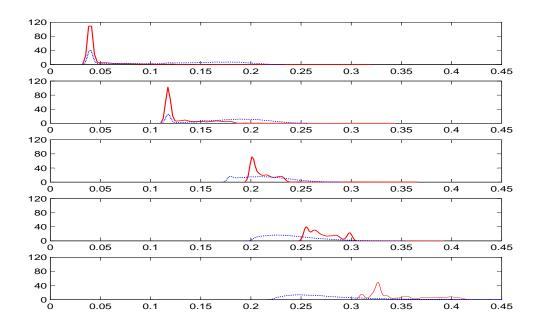


Figure 6.4: Histogram of tax rates in financial access for our model (solid red) and AMSS (dotted blue) conditioned on different values of g. From top to bottom, the five panels correspond to the second, fourth, sixth, eighth and tenth realization of g.

we see a positive relationship between spreads and tax volatility, reflecting the government's limited ability to spread out the tax burden across time in the context of default risk. In the simulations, the standard deviation of tax rates in financial access is roughly 50 percent higher than in AMSS model. Another feature that stands out in the figure is that the red dotted-cloud is shifted to the upper right corner of the graph with respect to the blue crossed-cloud, thus indicating that both spreads and tax volatility are higher for higher level of debts.

In order to shed more light about the behavior of taxes when there is risk of default, we compare in figure 6.4 the histograms (again smoothed using kernel methods) of tax rates in our model (solid red) with that in AMSS (dotted blue), for different values of government expenditure. First, as observed in the bottom panels, for high values of g the distribution of taxes in our model is shifted to the right compared to that in AMSS model. This difference arises from the fact that in our environment, with default risk, debt is too costly for the government to finance high government expenditure and hence it has to resort to higher tax rates. In contrast, in the top panels, when the g realization is low, the situation is reversed and now the distribution of taxes in AMSS model is shifted to the right relative to our model. During those states, the government repays the outstanding debt, which typically is higher in AMSS than in our credit-constrained economy. In addition, in our model taxes are more concentrated around a single peak (which shifts to the right with the level of government expenditure), reflecting

more limited borrowing. In contrast, in AMSS the distribution of taxes is more spread-out for each g realization but at the same time more less sensitive to changes in g, a clear reflection of more tax smoothing.

Debt renegotiation. In table 6.1 we present some statistics regarding the debt renegotiation process for different values of λ .

λ	0.2	0.4	0.6	0.8	1.0
Avg. offer accepted	0.60	0.59	0.59	0.58	0.57
Avg. duration High debt	10.08	6.69	6.03	5.19	5.06
Avg. duration Low debt	9.46	5.82	3.42	3.16	2.92

Table 6.1: MC Statistics for Debt Renegotiation for Different Values of λ .

In the first row, as the probability of receiving an offer increases, the average offer accepted decreases. This result follows because as λ increases the option value of staying in financial autarky increases and thus the government accepts less offers. The last two rows in the table show the average duration, conditioning on the fact that the defaulted debt is "high" (second row) and "low" (third row).⁴² For both cases, it decreases as the probability of receiving an offer increases, but more importantly it shows that for "high" levels of debt we have, on average, longer financial autarky spells. In fact, the difference can be as large as 75 percent higher for intermediate values of λ . This result coincides with the implications of proposition 5.1. Moreover, as we see from the table, differences in the duration can be non-negligible.

Impulse responses. Figure 6.5 presents the impulse response for debt, fiscal primary surplus and taxes for our model and AMSS. The path of government expenditure is plotted in the first panel: the government expenditure is low and equal to 0.0915 except for t = 2, 3, 4 where it is high and equal to 0.159. The initial debt level is set to zero. While in both economies the government accumulates debt in periods of higher government expenditure, in our model it does so to a lesser extent due to the presence of endogenous borrowing limits. From t = 5 onwards, when government expenditure becomes low, the debt is gradually paid back, eventually reaching zero.

Taxes behave analogously: in our economy taxes are higher than AMSS during the periods of high government expenditure since borrowing is more limited and costly, but decrease more rapidly when the realization of government expenditure becomes lower (see the third panel). Overall, not surprisingly, a smoother behavior for taxes is observed in AMSS than in our economy, resulting from the absence of default risk. In both economies, a hike in the tax rate reduces

⁴²As low (high) defaulted debt we consider debt-to-output ratios in the default episodes below (above) the unconditional median.

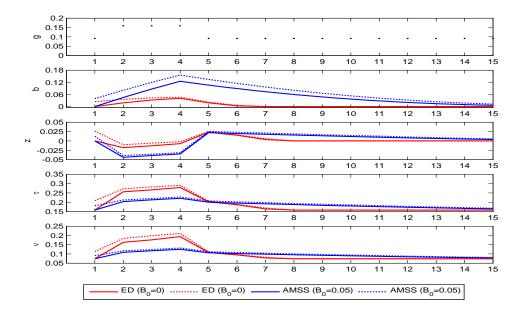


Figure 6.5: Impulse responses for our model (red) and AMSS (blue). Realization of government expenditure (first panel), debt path (second panel), primary surplus path (third panel), tax path (fourth panel), and Lagrange multiplier path (fifth path).

after-tax wages inducing substitution from labor to leisure (recall that with quasi-linear preferences the labor supply curve is invariant to changes in wealth). Consequently, output drops. Debt is more persistent than tax rates in both models, a feature that stands out under incomplete markets, as stressed by Marcet and Scott [2009]. Also, in line with the findings of Marcet and Scott [2009], both economies experience a significant fiscal deficit as g increases and debt grows. In AMSS model, since the government has more borrowing capacity, it therefore issues more debt, and hence the fiscal deficit in the short run is relatively larger.

The last panel plots the behavior of the Lagrange multiplier ν_t of the implementability constraint, studied in subsection 5.2. The fact that ours is above the one of AMSS for periods of high government expenditure reflects the "mark-up" effect mentioned in subsection 5.2. Also note that the Lagrange multiplier increases during these periods, reflecting the fact that the shadow cost of debt is increasing in the level of debt. From t=4 onwards, as debt decreases, the Lagrange multiplier in our model falls and eventually converges to the one of AMSS.

Dynamics around default episodes. To better understand the role of default and its implications for fiscal policy, we show here the evolution of taxes around a 9-period window around the default event. To do so, we pick 1,000 default episodes in our simulations that were preceded by at least 6 periods of access to financial markets and that were followed by at least 4 periods of financial exclusion. Figure 6.6 presents the dynamics of the cross-sectional medians

of government spending and tax rates in AMSS and in our model around these default events. We also compute a counterfactual tax rate in our economy assuming that the government is not allowed to default at time 0 nor in any of the following 4 periods. The dashed lines correspond to 25 and 75th-percentile bands for each series.

As shown in the top panel, default episodes are preceded by high government expenditure realizations, which peak two periods ahead of the announcement. Even though government expenditure drops in the subsequent two periods, it does not do so enough to prevent default from occurring. Taxes remain on the rise to finance the government spending and the growing debt built over time. In period 0 the government finds optimal to default and tax rates are cut and continue declining thereafter. Had the government not defaulted, taxes would have jumped by almost 50 percent and increase further in the next period, as debt continued rising. The fact that the tax rate is lower upon defaulting than in the counterfactual scenario follows from lemma E.4 in the appendix. This lemma shows that in the states in which default is optimal, if the government repaid, it would not be able to raise any funds from the debt management for any available debt contract. Rather, it would be subject to additional outlays. Consequently, taxes would necessarily be higher in that case. Thus, by defaulting, the government avoids transiently higher tax distortions. In the counterfactual scenario, as shown in the figure, after period 1 tax rates start declining along with the debt level as the government expenditure becomes lower. In sharp contrast with our economy, in AMSS taxes remain quite stable and more persistent, as illustrated in the bottom panel. As expected, taxes after t=0 do not decline as much as in our economy, given the high outstanding debt that the government has to repay.

Aversion to consumption risk. In our previous parametrization we assumed that households were consumption-risk neutral by endowing them with quasi-linear preferences. In what follows we relax this assumption by considering a balanced-growth preference specification, as in Aiyagari et al. [2002] and Farhi [2010]. More specifically, we assume $u(c, 1 - n) = \log c + C_1 \frac{(1-n)^{1-\sigma}}{1-\sigma}$, with $C_1 = 0.05$ and $\sigma = 3$. For computational purposes, in this new numerical exercise, the government spending shock can only take three values: g^L ("low"), g^I ("normal") and g^H ("expansionary"), such that $g^H > g^I > g^L$, with transition probability matrix⁴³

$$\left(\begin{array}{cccc}
0.6 & 0.4 & 0 \\
0.5 & 0.45 & 0.05 \\
0.1 & 0.1 & 0.8
\end{array}\right)$$

There is only one debt renegotiation offer $\delta = 0.7$ with arrival probability $\lambda = 0.5$ and an

⁴³Under this Markov chain for the government expenditure, borrowing is widely used to smooth taxes as the economy fluctuates between the two (likely) states of g^L and g^I . Default typically occurs when the economy switches to the persistent expansionary state g^H carrying in high debt and remains in this state for a sufficiently large number of periods.

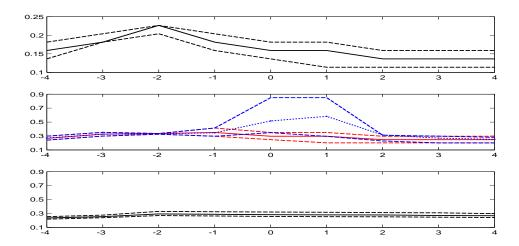


Figure 6.6: Default episode windows in model simulations. Top panel: Cross-sectional medians of government expenditure. Middle panel: Actual (solid) and counterfactual (dotted) tax rates in our economy. Bottom panel: Tax rates in AMSS. Dashed lines correspond to 25 and 75th-percentile bands.

ad hoc output cost for default of $1 - \kappa$ equal to 0.4 percent. In this setup, low unconditional probability of occurrence of g^H together with a non-negligible output loss in autarky are sufficient to deter the government from defaulting too often. The time discount factor β is set to 0.98.

Again, this numerical exercise is not designed to replicate key features in the data, but to simply provide guidance regarding the robustness of our main insights to nonlinear utility in consumption. A novel feature of defaulting in this environment with commitment to fiscal policies is that it allows for a resetting of taxes. While in our economy after every default episode the fiscal authority has the chance eventually to review and reset its tax policy, in the AMSS model this is not the case, as the government is bound by previous marginal utility promises when $u_c \neq 1$. Consequently, fiscal policy will tend to exhibit even more history dependence in the latter environment, as manifested, for example, in high and persistent taxes in states with high indebtedness as the economy hovers around the *ad hoc* borrowing limits.

As illustrated in figure 6.7, even when the household is risk averse to consumption fluctuations, the positive relationship between tax volatility and average default risk is observed in the simulations. Additionally, both statistics are higher for high debt. Not surprisingly, debt-to-output ratios are again lower on average in our economy than in the AMSS model, as shown in figure 6.8. Finally, in figure 6.9 we present the dynamics of our model around default episodes. In contrast with the quasi-linear case, we do not conduct the counterfactual exercise computing the tax dynamics should the government were not allowed to default. The reason is simple: the marginal utility promised in the period before the default announcement, i.e. t = -1, is state-

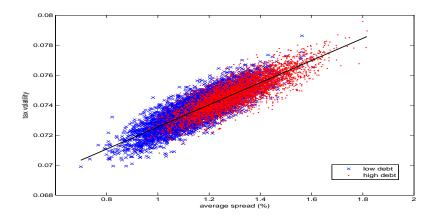


Figure 6.7: Standard deviation of tax rates and mean bond spreads in financial access for low debt (blue) and high debt (red), and fitted OLS line between them (black line) in economy with aversion to consumption risk.

contingent and captures the fact that at t = 0, upon the government expenditure realization, default occurs and hence the marginal utility corresponds to the financial autarky one. This autarkic marginal utility is not necessarily an equilibrium object when the government repays, i.e. it may not belong to $\Omega(1, B_0, g_0, 1, 1)$. As implied by the dynamics of the median and percentile bands of g in the top panel, all default episodes occur upon two consecutive realizations of the highest government expenditure. In the second and bottom panels we see that taxes are higher on average in our economy than in AMSS, and, more relevant, they grow faster during the periods of financial access preceding the default announcement.

7 Conclusion

Our model extends the results on optimal taxation under incomplete markets results to environments where the government can default on its debt. We study how default risk and the actual default event affect tax policies and vice-versa. By defaulting the government avoids higher tax distortions in the future that would come along with the service of the debt. The presence of default risk, however, gives rise to endogenous credit limits that hinder the government's ability to smooth shocks using debt. As a result, taxes are more volatile and less serially correlated than in the standard incomplete market setting. We view our model as a suitable framework to study government policies for economies that are (or were) prone to default and to restructure their debt. Some examples throughout history include France and the U.S. in the 18th century, and emerging economies nowadays.

Our model also provides a novel device that allows us to study asset prices of domestic debt

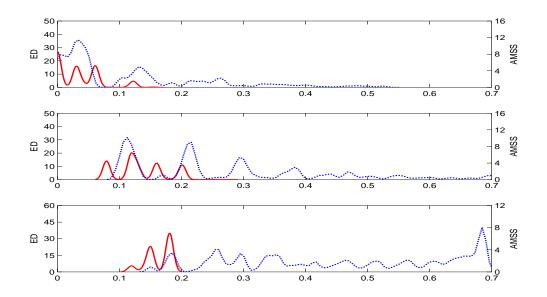


Figure 6.8: Histograms of debt-to-output ratio for our model (solid red) and AMSS (dotted blue) conditioned on different values of g for an economy with aversion to consumption risk. From top to bottom: low, intermediate and high realization of g.

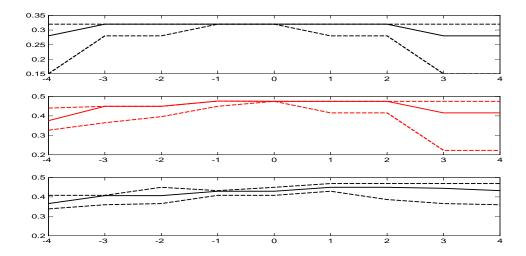


Figure 6.9: Default episode windows in model simulations for economy with aversion to consumption risk. Top panel: Cross-sectional medians of government expenditure. Middle panel: actual tax rates (solid) in our economy. Bottom panel: tax rates in AMSS. Dashed lines correspond to 25 and 75th-percentile bands.

both during periods of financial access and autarky. Further research could fully explore the pricing implications of this device for general government bonds held by uncertainty or risk averse creditors. In addition, our reduced-form debt restructuring process could be used to study more in detail some observed features in recent debt renegotiation episodes.

References

- D Abreu, D Pearce, and E Stacchetti. Toward a theory of discounted repeated games with imperfect monitoring. *Econometrica*, 58:1041–1063, 1990.
- M Aguiar and G Gopinath. Defaultable debt, interest rates and the current account. *Journal of International Economics*, 69(1):64–83, 2006.
- M Aguiar, M Amador, and G Gopinath. Investment cycles and sovereign debt overhang. *Review of Economic Studies*, 76(1):1–31, 2009.
- R Aiyagari, A Marcet, T Sargent, and J Seppälä. Optimal taxation without state contingent debt. *Journal of Political Economy*, 110:1220–1254, 2002.
- M Amador. Sovereign debt and the tragedy of the commons. Mimeo, Stanford University, 2011.
- G M Angeletos. Fiscal policy with non-contingent debt and the optimal maturity structure. Quarterly Journal of Economics, 117:1105–1131, 2002.
- C Arellano. Default risk and income fluctuations in emerging economies. *American Economic Review*, 98(3):690–713, 2008.
- Y Bai and J Zhang. Duration of sovereign debt renegotiation. *Journal of International Economics*, 86:252–268, 2012.
- R J Barro. On the determination of the public debt. *Journal of Political Economy*, 87(5):940–71, 1979.
- S Bauducco and F Caprioli. Optimal fiscal policy in a small open economy with limited commitment. *Journal of International Economics*, 93(6), 2014.
- D Benjamin and M Wright. Recovery before redemption: A theory of delays in sovereign debt renegotiations. *Mimeo, Dept. of Economics, UCLA*, 2009.
- A Bhandari, D Evans, M Golosov, and T Sargent. Fiscal policy and debt management with incomplete markets. *Mimeo*, NYU, 2016.
- F Buera and J P Nicolini. Optimal maturity of government debt without state contingent bonds. Journal of Monetary Economics, 51:531–554, 2004.

- R Chang. Credible monetary policy in a infinite horizon model: Recursive approaches. *Journal of Economic Theory*, 81:431–461, 1998.
- S Chatterjee and B Eyingungor. Maturity, indebtedness, and default risk. *American Economic Review*, 102(6):2674–99, 2012.
- J Cruces and C Trebesch. Sovereign defaults: The price of haircuts. American Economic Journal: Macroeconomics, 5(3):85–117, 2013.
- G Cuadra and H Sapriza. Sovereign default, interest rates and political uncertainty in emerging markets. *Journal of International Economics*, 76(1):78–88, 2008.
- G Cuadra, J M Sanchez, and H Sapriza. Fiscal policy and default risk in emerging markets. Review of Economic Dynamics, 13(2):919–933, 2010.
- D Debortoli and R Nunes. Fiscal policy under loose commitment. *Journal of Economic Theory*, 145(3), 2010.
- P D'Erasmo. Government reputation and debt repayment in emerging economies. *Mimeo*, *University of Maryland*, *College Park*, 2011.
- P D'Erasmo and Enrique Mendoza. Distributional incentives in an equilibrium model of domestic sovereign default. Working Paper, Federal Reserve Bank of Philadelphia, 2015.
- B Doda. Optimal fiscal policy with sovereign default. *Mimeo, Dept. of Economics, University of Toronto*, 2007.
- A Dovis, M Golosov, and A Shourideh. Political economy of sovereign debt: Cycles of debt crisis and inequality overhang. *Mimeo, Dept. of Economics, Penn State University*, 2015.
- J Eaton and M Gersovitz. Debt with potential repudiation: Theoretical and empirical analysis. *Review of Economic Studies*, 48(2):289–309, 1981.
- E Farhi. Capital taxation and ownership when markets are incomplete. *Journal of Political Economy*, 118:908–948, 2010.
- G Hall and T Sargent. Fiscal discriminations in three wars. *Journal of Monetary Economics*, 61:148–166, 2014.
- G Kaminsky, C Reinhart, and C Vegh. When it rains, it pours: Procyclical capital flows and macroeconomic policies. NBER Working Papers 10780, National Bureau of Economic Research, Inc. 2004.
- R Koenker. *Quantile Regression*. Econometric Society Monograph Series. Cambridge University Press, 2005.

- F Kydland and E Prescott. Dynamic optimal taxation, rational expectations and optimal control. *Journal of Economic Dynamics and Control*, 2:79–91, 1980.
- R Lucas and N L Stokey. Optimal fiscal and monetary policy in an economy without capital. Journal of Monetary Economics, 12(1):55–93, 1983.
- M Magill and M Quinzii. Infinite horizon incomplete markets. Econometrica, 62:853–880, 1994.
- A Marcet and A Scott. Debt and deficit fluctuations and the structure of bond markets. *Journal of Economic Theory*, 144(2):473–501–946, 2009.
- E Mendoza and V Yue. A general equilibrium model of sovereign default and business cycles. Quaterly Journal of Economics, 127(2):889–946, 2012.
- U Panizza. Domestic and external public debt in developing countries. Technical Report 188, United Nations conference on trade and development, 2008.
- R Pitchford and M Wright. Restructuring the sovereign debt restructuring mechanism. *Mimeo*, *Dept. of Economics*, *University of Sidney and UCLA*, 2008.
- C Reinhart and K Rogoff. The forgotten history of domestic debt. Working Paper 13946, National Bureau of Economic Research, 2008.
- C Reinhart, K Rogoff, and M Savastano. Debt intolerance. Working Paper 9908, National Bureau of Economic Research, 2003.
- T Sargent and F Velde. Macroeconomic features of the French revolution. *Journal of Political Economy*, 103:474–518, 1995.
- Y Shin. Ramsey meets Bewley: Optimal government financing with incomplete markets. *Mimeo*, *Dept. of Economics*, *University of Wisconsin*, 2006.
- C Sosa-Padilla. Sovereign defaults and banking crises. Mimeo, McMaster University, 2014.
- N Stokey, R Lucas, and E Prescott. Recursive Methods in Economic Dynamics. Harvard University Press, 1989.
- F Sturzenegger and J Zettelmeyer. Debt Defaults and Lessons from a Decade of Crises. The MIT press, 2006.
- G Tauchen. Finite state markov-chain approximations to univariate and vector autoregressions. *Economics Letters*, 20:177–181, 1986.
- V Yue. Sovereign default and debt renegotiation. *Journal of International Economics*, 80(2): 176–187, 2010.

Appendix

A Notation and Stochastic Structure of the Model

Throughout the appendix for a generic mapping f from a set S to T, we use $s \mapsto f(s)$ or $f: S \to T$ to denote it. For the case that a mapping depends on many variables, the notation $s_1 \mapsto f(s_1, s_2)$ is used to denote the function f only as a function of s_1 , keeping s_2 fixed. Also, for a generic set A, |A| denotes the cardinality of A.

B Optimization Problem for the Households

The Lagrangian associated to the household's problem is given by

$$\mathcal{L}(\{c_{t}, n_{t}, b_{t+1}, \nu_{t}, \mu_{t}, \psi_{t}\}_{t=0}^{\infty}) \equiv \sum_{t=0}^{\infty} \beta^{t} E_{\Pi(\cdot|\omega_{0})} \left[\left\{ u(c_{t}(\omega^{t}), 1 - n_{t}(\omega^{t})) - n_{t}(\omega^{t}) \right\} - \nu_{t}(\omega^{t}) \left\{ c_{t}(\omega^{t}) - (1 - \tau_{t}(\omega^{t})) \kappa_{t}(\omega^{t}) n_{t}(\omega^{t}) + p_{t}(\omega^{t}) b_{t+1}(\omega^{t}) - \varrho_{t}(\omega^{t}) b_{t}(\omega^{t-1}) \right\} + \Psi_{t}(\omega^{t}) c_{t}(\omega^{t}) + \psi_{1t}(b_{t+1}(\omega^{t}) - \underline{b}) + \psi_{2t}(\overline{b} - b_{t+1}(\omega^{t})) \right\} \right],$$

where ν_t and Ψ_t are the Lagrange multipliers associated to the budget constraint and to the non-negativity restrictions for consumption, and ψ_{it} i=1,2 are the Lagrange multipliers associated to the debt limits.

Assuming interiority of the solutions, the first order conditions (FONC) are given by:

$$c_{t}(\omega^{t}) \colon u_{c}(c_{t}(\omega^{t}), 1 - n_{t}(\omega^{t})) - \nu_{t}(\omega^{t}) = 0$$

$$n_{t}(\omega^{t}) \colon -u_{l}(c_{t}(\omega^{t}), 1 - n_{t}(\omega^{t})) + \nu_{t}(\omega^{t})(1 - \tau_{t}(\omega^{t}))\kappa_{t}(\omega^{t}) = 0$$

$$b_{t+1}(\omega^{t}) \colon p_{t}(\omega^{t})\nu_{t}(\omega^{t}) - E_{\Pi(\cdot|\omega^{t})}[\beta\nu_{t+1}(\omega^{t+1})\varrho_{t+1}(\omega^{t+1})] = 0.$$

Then, using $u_j(\omega^t)$ for $u_j(c_t(\omega), 1 - n_t(\omega))$ with $j \in \{c, l\}$, it follows

$$\frac{u_l(\omega^t)}{u_c(\omega^t)} = (1 - \tau_t(\omega^t))\kappa_t(\omega^t), \tag{B.24}$$

$$p_t(\omega^t) = E_{\Pi(\cdot|\omega^t)} \left[\beta \frac{u_c(\omega^{t+1})}{u_c(\omega^t)} \varrho_{t+1}(\omega^{t+1}) \right]. \tag{B.25}$$

From the definition of ϱ , equation B.25 implies, for $\phi_t = 1$,

$$p_t(\omega^t) = E_{\Pi(\cdot|\omega^t)} \left[\beta \frac{u_c(\omega^{t+1})}{u_c(\omega^t)} (1 - d_{t+1}(\omega)) \right] + E_{\Pi(\cdot|\omega^t)} \left[\beta \frac{u_c(\omega^{t+1})}{u_c(\omega^t)} d_{t+1}(\omega^{t+1}) q_{t+1}(\omega^{t+1}) \right].$$

For $\phi_t = 0$, (where in this case recall that $p_t = q_t$)

$$p_t(\omega^t) = \lambda E_{\Pi(\cdot|\omega^t)} \left[\beta \frac{u_c(\omega^{t+1})}{u_c(\omega^t)} a_{t+1}(\omega^{t+1}) \delta_{t+1} \right] + E_{\Pi(\cdot|\omega^t)} \left[\beta \frac{u_c(\omega^{t+1})}{u_c(\omega^t)} \{1 - \lambda + \lambda (1 - a_{t+1}(\omega^{t+1}))\} q_{t+1}(\omega^{t+1}) \right].$$

C Proofs for Section 3.2

The next lemma characterizes the set of competitive equilibria as a sequence of restrictions involving FONC and budget constraints. The proof is relegated to the end of the section.

Lemma C.1. Suppose assumption 3.1 holds. The tuple $(c_t, g_t, n_t, b_{t+1}, p_t)_{t=0}^{\infty}$ and σ is a competitive equilibrium iff given a $B_0 = b_0$, for all $\omega^t \in \Omega^t$, for all t,

$$c_t(\omega^t) = \kappa_t(\omega^t) n_t(\omega^t) - g_t, \text{ and } B_{t+1}(\omega^t) = b_{t+1}(\omega^t), \tag{C.26}$$

$$\kappa_t(\omega^t)\tau_t(\omega^t) = \left(\kappa_t(\omega^t) - \frac{u_l(\omega^t)}{u_c(\omega^t)}\right),\tag{C.27}$$

$$Z_t(\omega^t) + \phi_t(\omega^t) \{ p_t(\omega^t) B_{t+1}(\omega^t) - \delta_t B_t(\omega^t) \} \ge 0, \tag{C.28}$$

where

$$p_t(\omega^t) = E_{\Pi(\cdot|\omega^t)} \left[\beta \frac{u_c(\omega^{t+1})}{u_c(\omega^t)} \varrho_{t+1}(\omega^{t+1}) \right], \tag{C.29}$$

and if $\phi_t(\omega^t) = 0$, $B_{t+1}(\omega^t) = B_t(\omega^{t-1})$.

Proof of Theorem 3.1. We now show the " \Rightarrow " direction. Consider an outcome path $(d_t, a_t, B_{t+1}, n_t)_{t=0}^{\infty}$ that is consistent. This means by lemma C.1 that the tuple $(c_t, g_t, n_t, b_{t+1}, p_t)_{t=0}^{\infty}$ and σ is a competitive equilibrium iff given a $B_0 = b_0$, for all $\omega^t \in \Omega^t$, for all t, equations C.26, C.27, C.28 and C.29 hold. Equations C.27 and C.29 imply equations 3.4-3.5. Equations C.27-C.29 imply condition 3.9.

We now show the " \Leftarrow " direction. Suppose now that the outcome path satisfies, for all $\omega^t \in \Omega^t$, the following equations: 2.1, 3.4, 3.5, and 3.9. By using $B_{t+1}(\omega^t) = b_{t+1}(\omega^t)$, equations 3.4, 3.5 and the feasibility condition, we can enlarge the outcome path by $(c_t, p_t, b_{t+1}, \tau_t, g_t)_{t=0}^{\infty}$. Clearly, restrictions C.26, C.27 and C.29 hold. By replacing equations 3.4 and 3.5 on 3.9, it is easy to see that equation C.27 holds too.

C.1 Proofs of Supplementary Lemmas

For the proof of Lemma C.1 we need the following lemma (the proof is relegated to the end of the section).

Lemma C.2. Suppose assumption 3.1 holds. Then first order conditions 3.4 and 3.5 are also sufficient.

Proof of Lemma C.1. Take σ and $(c_t, g_t, n_t, b_{t+1})_{t=0}^{\infty}$, and a price schedule $(p_t)_t$ that satisfy the equations. It is easy to see that feasibility and market clearing holds (conditions 3 and 4). Also, by lemma C.2 optimality of the households is also satisfied.

To check attainability of the government policy (condition 2), observe that equations C.26 - C.28 imply for all $\omega^t \in \Omega^t$,

$$g_t + \phi_t(\omega^t)\delta_t B_t(\omega^{t-1}) - \phi_t(\omega^t) p_t(\omega^t) B_{t+1}(\omega^t) \le \kappa_t(\omega^t) \tau_t(\omega^t) n_t(\omega^t).$$

Finally, we check optimality of the households. We first check that the sequences satisfy the budget constraint. Observe that by equations C.26 - C.28

$$-c_t(\omega^t) + \kappa_t(\omega^t)n_t(\omega^t) + \phi_t(\omega^t)\{\delta_t B_t(\omega^{t-1}) - p_t(\omega^t)B_{t+1}(\omega^t)\} \le \kappa_t(\omega^t)\tau_t(\omega^t)n_t(\omega^t).$$

If $\phi_t(\omega^t) = 1$, then equation C.28 implies that $b_{t+1}(\omega^t) = B_{t+1}(\omega^t)$ for all t (and for b_0 we assume it is equal to B_0) and thus

$$-c_t(\omega^t) + \kappa_t(\omega^t)n_t(\omega^t) + \delta_t b_t(\omega^{t-1}) - p_t(\omega^t)b_{t+1}(\omega^t) \le \kappa_t(\omega^t)\tau_t(\omega^t)n_t(\omega^t).$$

This coincides with the budget constraint of the household.

If $d_t(\omega^t) = 1$, but $a_t(\omega^t) = 0$, equations C.26 and C.28 imply that $b_t(\omega^{t-1}) = b_{t+1}(\omega^t) = 0$ for all t, so $-c_t(\omega^t) + \kappa_t(\omega^t) n_t(\omega^t) = \kappa_t(\omega^t) \tau_t(\omega^t) n_t(\omega^t)$, which is the budget constraint of the household. Take $\boldsymbol{\sigma}$ and $(c_t, g_t, n_t, b_{t+1}, p_t)_{t=0}^{\infty}$ being a competitive equilibrium. Then it is easy to see that it satisfies the equations.

Proof of Lemma C.2. Under assumption 3.1 the objective function of the household optimization problem is strictly concave. The budget constraints and debt constraint form a convex set of constraints. Thus, if the transversality condition holds, the FONC are sufficient; this follows from a simple adaptation of the results in Stokey et al. [1989] Ch. 4.5.

In order to verify the transversality condition, it suffices to show that for any $\zeta_t(\omega^t)$ such that $b_t(\omega^t) + \zeta_t(\omega^t) \in \mathbb{B}$,

$$\lim_{T \to \infty} \beta^T E_{\Pi}[u_c(\kappa_T(\omega^T)n_T(\omega^T) - g_T, 1 - n_T(\omega^T))\varrho_T(\omega^T)\zeta_T(\omega^T)] = 0,$$

which follows from Magill and Quinzii [1994] Theorem 5.2 as debt is constrained by assumption. \Box

D Proofs for Section 4

In this section we provide formal definitions of the sets $S(h_0, \phi)$ and $\Omega(h_0, \phi)$ introduced in the recursive representation of the government problem. We also provide the proof of Theorem 4.1.

Formal definition of $S(h_0, \phi_0)$. For any $h_0 \in \mathbb{H}$ and $\phi_0 \in \{0, 1\}$, let

$$S(h_0, \phi_0) \equiv \left\{ \boldsymbol{\gamma} : \forall (h^t, \phi_t) \in \mathbb{H}^t \times \{0, 1\}, \ \boldsymbol{\gamma}|_{(h^t, \phi_t)} \ renders \ (d_{\tau}(\boldsymbol{\gamma}), a_{\tau}(\boldsymbol{\gamma}), B_{\tau+1}(\boldsymbol{\gamma}), n_{\tau}(\boldsymbol{\gamma}))_{\tau=t}^{\infty} \in CE_{\phi_t}(\omega_t, B), \right.$$

$$with \ B = \left(\delta_t \phi_t + (1 - \phi_t) \right) B_t(\boldsymbol{\gamma}) (h^{t-1}, \phi_{t-1}(\boldsymbol{\gamma})(h^{t-1})) \right\}.$$

Analogously to Chang [1998], by drawing the strategies γ from $\mathcal{S}(h_0, \phi_0)$ we ensure that after any history following (h_0, ϕ_0) the continuation strategy delivers competitive equilibrium allocations. As it will become clearer later on, when making the default/repayment decision embedded in ϕ_0 , the default authority evaluates welfare after his alternative courses of action. To then compute the utility for any ϕ_0 , the candidate strategies γ to be considered have to belong to the corresponding $\mathcal{S}(h_0, \phi_0)$.

Formal definition of $\Omega(h_0, \phi)$. Recall that for autarky $(\phi = 0)$, the "promised" marginal utilities of consumption are trivially pinned down by the choice of labor that balances the government budget and maximizes the per-period payoff; i.e., for any $g \in \mathbb{G}$, the "promised" marginal utility of consumption equals $m_A(g) \equiv u_c(\kappa \mathbf{n}_0^*(g) - g, 1 - \mathbf{n}_0^*(g))$ where

$$\mathbf{n}_0^*(g) = \arg\max_{n \in [0,1]} \{ u(\kappa n - g, 1 - n) : z(\kappa, n, g) = 0 \}.$$

We now proceed to formally define our object of interest. For any $h_0 = (\phi_{-1}, B_0, g_0, \delta_0) \in \mathbb{H}$ and $\phi \in \{0, 1\}$, let

$$\Omega(h_0, \phi) = \{ (\mu, v) \in \mathbb{R}_+ \times \mathbb{R} : \exists \; \gamma \in \mathcal{S}(h_0, \phi), \; and \; (V_\tau(h^\tau, 0), V_\tau(h^\tau, 1))_{h^\tau, \tau} \; such \; that : \\
\mu = m_A(g) \; if \; \phi = 0, \; and \; \mu = u_c(n_0(\gamma)(h_0) - g_0, 1 - n_0(\gamma)(h_0)) \; if \; \phi = 1, \\
v = V_0(h_0, \phi) \\
(V_\tau(h^\tau, \phi))_{h^\tau, \tau} \; satisfies \; expression \; 4.10 \; for \; any \; \phi \in \{0, 1\}, \\
\gamma^D|_{h_0, \phi_1(\gamma)} \; are \; determined \; by \; expressions \; 4.11 - 4.12 \},$$

⁴⁴Technically, it could be the case that $\phi_t = 1$ but the debt that period is too high to be repaid in the competitive equilibrium. For this case, we simply set the per-period payoff at an arbitrary large negative value and thus ensure that this choice of ϕ_t will never arise as part of the optimal solution of the government problem.

⁴⁵The lemma D.1(1) ensures that $\mathbf{n}_0^*(g)$ exists and is unique for all g.

For each initial history h_0 and ϕ , the set $\Omega(h_0, \phi)$ is given by all the values for marginal utility and lifetime utility values at time zero that can be sustained in a competitive equilibrium, wherein the default authority reacts optimally from next period on. Each pair (μ, v) imposes restrictions on the labor allocation at time 0 as well as on the lifetime utility at time 0, given h_0 and ϕ . Finally, note that the set $\Omega(h_0, \phi)$ when ϕ is the value chosen by the government, contains the promised marginal utilities (and utility values) that can be delivered along the equilibrium path, while $\Omega(h_0, \phi)$ when ϕ is the value not chosen by the government, contains off-equilibrium marginal utilities.

The correspondence Ω is an equilibrium object, endogenously determined, that can be computed using numerical methods as the largest fixed point of an appropriately constructed correspondence operator, in the spirit of Abreu et al. [1990]. Henceforth, we proceed to formulate and solve the recursive problem of the fiscal authority as if we already know Ω .

Proof of theorem 4.1 The next lemma characterizes the government surplus function, the proof is relegated to the end of this section.

Lemma D.1. Let
$$(\kappa, n, g) \mapsto z(\kappa, n, g) = \left(\kappa - \frac{u_l(n-g, 1-n)}{u_c(n-g, 1-n)}\right)n - g$$
. Then:

- 1. $\arg\max_{n\in[0,1]}\{u(\kappa n-g,1-n): z(\kappa,n,g)=0\}$ exists and is unique.
- 2. Suppose assumption 5.1 holds and let $\bar{n}(g) = \arg \max_{n \in [0,1]} z(1,n,g)$. Then, $n \mapsto z(1,n,g)$ is decreasing and strictly concave for all $n \in [\bar{n}(g),1]$

To show theorem 4.1 we need the following lemma whose proof is relegated to the end of this section.

Lemma D.2. If, for any $h_0 = (1, B, g, \delta) \in \mathbb{H}$ and $\phi_0 \in \{0, 1\}$, $\gamma \in \mathcal{S}(h_0, \phi_0)$, then $\gamma|_{h^t, \phi} \in \mathcal{S}(h_t, \phi)$ for any $h^t \in \mathbb{H}^t$ and $\phi \in \{0, 1\}$. Moreover,

$$z(\kappa_{\phi_0}, n_0(\boldsymbol{\gamma})(h_0), g)\mu_0(\boldsymbol{\gamma})(h_0) + \phi_0\{\mathcal{P}_{\phi_0}(g, B_1(\boldsymbol{\gamma})(h_0, \phi_0), \mu_1(\boldsymbol{\gamma})(h_0, h_1(\cdot)))B_1(\boldsymbol{\gamma})(h_0, \phi_0) - \delta\mu_0(\boldsymbol{\gamma})(h_0)B\} \ge 0$$
where $\kappa_{\phi} = \kappa(1 - \phi) + \phi$ and $h_1(\cdot) \equiv (1, B_1(\boldsymbol{\gamma})(h_0, 1), \cdot, 1)$ and for $t = 0, 1$

$$\mu_{t+1}(\boldsymbol{\gamma})(h^t, h_{t+1}(g')) = u_c(n_{t+1}(\boldsymbol{\gamma})(h^t, h_{t+1}(g')) - g', 1 - n_{t+1}(\boldsymbol{\gamma})(h^t, h_{t+1}(g')))$$

The proof of Theorem 4.1 is analogous to the standard proof of the principle of optimality for the

Proof of Theorem 4.1. By definition of V_1^* , V_0^* and \overline{V}_1^* , it follows that with $h_0 = (\phi_{-1}, B, g, \bar{\delta})$ and $\phi = 0$

$$V_0^*(g,B) = \sup V_0(\gamma)(h_0,0)$$
 (D.30)

subject to
$$\gamma = (\gamma^F, \gamma^D) \in \mathcal{S}(h_0, 0)$$
 (D.31)

$$\gamma^{D}|_{h_{0},\phi=0}$$
 are determined by (4.12) – (4.11) (D.32)

$$u_c(\kappa n_0(\gamma)(h_0) - g, 1 - n_0(\gamma)(h_0)) = m_A(g)$$
 (D.33)

and similarly, with $h_0=(1,B,g,1)$ and $\mu\in\mathbb{R}_+$ and $\phi_0=1$

single agent case, e.g. Theorem 9.2 in Stokey et al. [1989].

$$V_1^*(g, B, \mu) = \sup_{\gamma} V_0(\gamma)(h_0, 1)$$
(D.34)

subject to
$$\gamma = (\gamma^F, \gamma^D) \in \mathcal{S}(h_0, 1)$$
 (D.35)

$$\gamma^{D}|_{h_0,\phi=1}$$
 are determined by (4.12) – (4.11) (D.36)

$$u_c(n_0(\gamma)(h_0) - g, 1 - n_0(\gamma)(h_0)) = \mu.$$
 (D.37)

Finally, with $h_0 = (0, B, g, \delta)$ and $\phi_0 = 1$

$$\overline{V}_1^*(g, \delta B) = \sup_{\gamma} V_0(\gamma)(h_0, 1) \tag{D.38}$$

subject to
$$\gamma = (\gamma^F, \gamma^D) \in \mathcal{S}(h_0, 1)$$
 (D.39)

$$\gamma^{D}|_{h_{0},\phi=1}$$
 are determined by (4.12) – (4.11). (D.40)

The first (sequential) problem consists of selecting γ , consistent with competitive equilibrium and optimality for the default authority from t=1 on, to maximize the lifetime utility of households, conditional on $h_0 = (\phi_{-1}, B, g, \delta)$ and $\phi = 0$. The solution is given by $V_0^*(g, B)$, which does not depend on δ nor μ . Condition D.33 ensures that the current marginal utility is equal to the autarkic value defined before.

Problem D.34 is analogous to Problem D.30 with $\phi = 1$ and $\phi_{-1} = 1$ instead. In this case, we impose through condition D.37 that the current marginal utility is μ .

Henceforth, we refer to strategies that satisfy the restrictions on the above programs as *admissible*. We also assume that the suprema are achieved; this assumption is to ease the exposition, if this were not the case the proof still goes through by exploiting the definition of the supremum.

By definition, $\overline{V}_1^*(g, \delta B) \geq V_0(\gamma)(0, B, g, \delta, 1)$ for all $\gamma \in \mathcal{S}(0, B, g, \delta, 1)$ and $\gamma^D|_{h_0, \phi=1}$ are determined by (4.12)-(4.11). By definition of $\Omega(0, B, g, \delta, 1)$, this implies that for all $(\mu, v) \in \Omega(0, B, g, \delta, 1)$, $\overline{V}_1^*(g, \delta B) \geq v$. On the other hand, assuming that the there exists a strategy γ that achieves the supremum, it has to be true that there exists a μ such that $(\mu, \overline{V}_1^*(g, \delta B)) \in \Omega(0, B, g, \delta, 1)$. Therefore,

$$\overline{V}_1^*(g, \delta B) = \max\{v | (\mu, v) \in \Omega(0, B, g, \delta, 1)\}. \tag{D.41}$$

It is easy to see that the same result applies for any time t and any history $(h^t, 0, B, g, \delta)$ (not just t = 0 and $h_0 = (0, B, g, \delta)$).

Let $h_0 \equiv (\phi_{-1}, B, g, \delta)$ and $\phi = 0$. Suppose that there exists a strategy $\hat{\gamma}$ that achieves the supremum in program D.30. Then, ⁴⁶

$$\begin{split} V_0^*(g,B) = & u(\kappa n_0(\hat{\gamma})(g) - g, 1 - n_0(\hat{\gamma})(g)) \\ & + \beta \lambda \int_{\mathbb{G}} \int_{\Delta} \max\{V_1(\hat{\gamma})(h_0,0,B,(g',\delta'),1), V_1(\hat{\gamma})(h_0,0,B,(g',\delta'),0)\} \pi_{\Delta}(d\delta') \pi_{\mathbb{G}}(dg'|g) \\ & + \beta (1-\lambda) \int_{\mathbb{G}} V_1(\hat{\gamma})(h_0,0,B,(g',\overline{\delta}),0) \pi_{\mathbb{G}}(dg'|g). \end{split}$$

Observe that, for any $g' \in \mathbb{G}$, $V_1(\hat{\gamma})(h_0, 0, B, (g', \delta'), 0)$ is constant with respect to δ' . Also, note that $\hat{\gamma}|_{h^1,\phi}$ is admissible by lemma D.2. It also follows that $V_1(\gamma)(h_0, 0, B, (g', \delta'), 0) = V_0(\gamma)(0, B, (g', \delta'), 0)$ for any strategy γ and any (h_0, g', δ') . Thus

$$V_1(\hat{\gamma})(h_0, 0, B, (g', \bar{\delta}), 0) = V_0^*(g', B), \ \forall g' \in \mathbb{G}.$$
 (D.42)

Therefore,

$$V_{0}^{*}(g, B) = u(\kappa n_{0}(\hat{\gamma})(g) - g, 1 - n_{0}(\hat{\gamma})(g))$$

$$+ \beta \lambda \int_{\mathbb{G}} \int_{\Delta} \max\{V_{1}(\hat{\gamma})(h_{0}, 0, B, (g', \delta'), 1), V_{0}^{*}(g', B)\} \pi_{\Delta}(d\delta') \pi_{\mathbb{G}}(dg'|g)$$

$$+ \beta (1 - \lambda) \int_{\mathbb{G}} V_{0}^{*}(g', B) \pi_{\mathbb{G}}(dg'|g).$$
(D.43)

⁴⁶Henceforth we abuse notation and use $n_0(\gamma)(g)$ instead of $n_0(\gamma)(h_0)$.

By construction, $n_0(\hat{\gamma})(g) = \mathbf{n}_0^*(g)$ and thus,

$$\begin{split} V_{0}^{*}(g,B) = & u(\kappa \mathbf{n}_{0}^{*}(g) - g, 1 - \mathbf{n}_{0}^{*}(g)) \\ & + \beta \lambda \int_{\mathbb{G}} \int_{\Delta} \max\{V_{1}(\hat{\gamma})(h_{0},0,B,(g',\delta'),1), V_{0}^{*}(g',B)\}\pi_{\Delta}(d\delta')\pi_{\mathbb{G}}(dg'|g) \\ & + \beta(1-\lambda) \int_{\mathbb{G}} V_{0}^{*}(g',B)\pi_{\mathbb{G}}(dg'|g). \end{split}$$

Observe that at $(h_0, \phi_0 = 0, B, g', \delta', \phi_1 = 1)$ a "new" fiscal authority begins at time t = 1. By construction, this fiscal authority starts without binding promises regarding the marginal utility of consumption. Since $\hat{\gamma}$ is optimal, it follows that $V_1(\hat{\gamma})(h_0, 0, B, g', \delta', 1) = \overline{V}_1^*(g', \delta'B)$. Therefore,

$$V_0^*(g, B) = u(\kappa \mathbf{n}_0^*(g) - g, 1 - \mathbf{n}_0^*(g)) + \beta \lambda \int_{\mathbb{G}} \int_{\Delta} \max\{\overline{V}_1^*(g', \delta'B), V_0^*(g', B)\} \pi_{\Delta}(d\delta') \pi_{\mathbb{G}}(dg'|g) + \beta (1 - \lambda) \int_{\mathbb{G}} V_0^*(g', B) \pi_{\mathbb{G}}(dg'|g).$$

We now consider program D.34. With an slight abuse of notation, let $\hat{\gamma}$ be the strategy that achieves the supremum in program D.34. Henceforth, let $\mu_t(\gamma)(h^t) \equiv u_c(n_t(\gamma)(h^t) - g_t, 1 - n_t(\gamma)(h^t))$ for any strategy γ and history $h^t \in \mathbb{H}^t$. Observe that, for $h_1 = (1, B_1(\hat{\gamma})(h_0, 1), (g', 1))$, due to lemma D.2, $\hat{\gamma}|_{h^1, \phi}$ is admissible (taking μ as $\mu_1(\hat{\gamma})(h^1)$), because $\hat{\gamma}|_{h^1, \phi} \in \mathcal{S}(h_1, \phi)$, and also $\gamma^D|_{h^1, \phi=1}$ are determined by expressions 4.12-4.11. Thus

$$V_1(\hat{\gamma})(h_0, h_1, 1) \le V_1^*(g', B_1(\hat{\gamma})(h_0, 1), \mu_1(\hat{\gamma})(h^1))$$
 and $V_1(\hat{\gamma})(h_0, h_1, 0) \le V_0^*(g', B_1(\hat{\gamma})(h_0, 1)).$

Therefore, letting $h^1(g') = (1, B_1(\hat{\gamma})(h_0, 1), (g', 1)),$

$$V_1^*(g, \delta B, \mu) \le u(n_0(\hat{\gamma})(g) - g, 1 - n_0(\hat{\gamma})(g))$$

+ $\beta \int_{\mathbb{G}} \max\{V_1^*(g', B_1(\hat{\gamma})(h_0, 1), \mu_1(\hat{\gamma})(h^1(g'))), V_0^*(g', B_1(\hat{\gamma})(h_0, 1))\}\pi_{\mathbb{G}}(dg'|g).$

By lemma D.2, $(n_0(\hat{\gamma})(g), B_1(\hat{\gamma})(h_0, 1), \mu_1(\hat{\gamma})(h^1(\cdot)))$ are such that $u_c(n_0(\hat{\gamma})(g) - g, 1 - n_0(\hat{\gamma})(g)) = \mu$ and

$$z(1, n_0(\hat{\gamma})(g), g)\mu + \mathcal{P}_1^*(g, B_1(\hat{\gamma})(h_0, 1), \mu_1(\hat{\gamma})(h^1(\cdot))B_1(\hat{\gamma})(h_0, 1) \ge B\mu.$$

Therefore,

$$V_1^*(g, B, \mu) \le \max_{(n', B', \mu'(\cdot)) \in \Gamma(g, B, \mu)} u(n - g, 1 - n) + \beta \int_{\mathbb{C}} \max\{V_1^*(g', B', \mu'(g')), V_0^*(g', B')\} \pi_{\mathbb{G}}(dg'|g).$$

We now show that the reversed inequality holds:

$$V_{1}^{*}(g, B, \mu) = u(n_{0}(\hat{\gamma})(g) - g, 1 - n_{0}(\hat{\gamma})(g))$$

$$+\beta \int_{\mathbb{G}} \max\{V_{1}(\hat{\gamma})(h_{0}, 1, B_{1}(\hat{\gamma})(h_{0}, 1), (g', 1), 1), V_{1}(\hat{\gamma})(h_{0}, 1, B_{1}(\hat{\gamma})(h_{0}, 1), (g', 1), 0)\}\pi_{\mathbb{G}}(dg'|g)$$

$$\geq u(n_{0}(\gamma)(g) - g, 1 - n_{0}(\gamma)(g))$$

$$+\beta \int_{\mathbb{G}} \max\{V_{1}(\gamma)(h_{0}, 1, B_{1}(\gamma)(h_{0}, 1), (g', 1), 1), V_{1}(\gamma)(h_{0}, 1, B_{1}(\gamma)(h_{0}, 1), (g', 1), 0)\}\pi_{\mathbb{G}}(dg'|g)$$
(D.44)

where $h_0 = (1, B, g, 1)$ and the second line holds for any γ admissible.

For this we construct the following strategy $\tilde{\gamma}$: (1) $\tilde{\gamma}^D$ are determined by expressions 4.12-4.11; (2) for any ϕ and h_1 , $\tilde{\gamma}^F(h_0, \phi) = B_1(\tilde{\gamma})(h_0, \phi)$ and $\mu_1(\tilde{\gamma})(h^1)$ are such that

$$z(1, n_0(\tilde{\gamma})(g), g)\mu + \phi\{\mathcal{P}_1^*(g, B_1(\tilde{\gamma})(h_0, 1), \mu_1(\tilde{\gamma})(h_0, \circ))B_1(\tilde{\gamma})(h_0, 1) - B\mu\} \ge 0, \tag{D.45}$$

where \circ stands for $(1, B_1(\tilde{\gamma})(h_0, \phi), (\cdot, \phi))$, and $B_1(\tilde{\gamma})(h_0, \phi) = B$ and $\mu_1(\tilde{\gamma})(h^1) = m_A(g')$ if $\phi = 0$; (3) the remaining components of the strategy $\tilde{\gamma}^F$ agree with $\hat{\gamma}^F$, i.e., $\tilde{\gamma}^F|_{h^1, \phi} = \hat{\gamma}^F|_{h^1, \phi}$ for all history $h^1 \in \mathbb{H}^1$ and $\phi \in \{0, 1\}$.

We now verify that $\tilde{\gamma}$ is admissible, which boils down to proving that $\tilde{\gamma} \in \mathcal{S}(h_0, 1)$. Observe that by our construction $(n_0(\tilde{\gamma})(g), B_1(\tilde{\gamma})(h_0, 1))$ satisfy the implementability constraint (equation D.45) at time t = 0 for a price given by $\mathcal{P}_1^*(g, B_1(\tilde{\gamma})(h_0, 1), \mu_1(\tilde{\gamma})(h_0, 0))$ and it satisfies that $B_1(\tilde{\gamma})(h_0, 0) = B$. Additionally, from lemma D.2, $\hat{\gamma}|_{h^1,\phi} \in \mathcal{S}(h_1,\phi)$, so these two results imply that $\tilde{\gamma} \in \mathcal{S}(h_0, 1)$.

Also for any $h^1 \in \mathbb{H}^2$ and $\phi \in \{0,1\}$ with $h_1 = (1, B_1(\tilde{\gamma})(h_0, 1), g', 1)$, since $\hat{\gamma}|_{h^1, \phi} \in \mathcal{S}(h_1, \phi)$, it follows that $V_1(\hat{\gamma})(h^1, 1) = V_1^*(g', B_1(\tilde{\gamma})(h_0, 1), \mu_1(\tilde{\gamma})(h^1))$ and $V_1(\hat{\gamma})(h^1, 0) = V_0^*(g', B_1(\tilde{\gamma})(h_0, 1))$, otherwise there would be an admissible strategy that achieves a higher value for $V_0(\cdot)(h_0, \phi)$ than $\hat{\gamma}$.

Hence, evaluating display D.44 at $\tilde{\gamma}$, it follows that

$$\begin{split} V_1^*(g,B,\mu) \ge & u(n_0(\tilde{\gamma})(g) - g, 1 - n_0(\tilde{\gamma})(g)) \\ & + \beta \int_{\mathbb{G}} \max\{V_1^*(g',B_1(\tilde{\gamma})(h_0,1),\mu_1(\tilde{\gamma})(h_0,h_1(g'))), V_0^*(g',B_1(\tilde{\gamma})(h_0,1))\} \pi_{\mathbb{G}}(dg'|g) \end{split}$$

where $h_1(g')$ stands for $(1, B_1(\tilde{\gamma})(h_0, 1), (g', 1))$. Since $(n_0(\tilde{\gamma})(h_0), B_1(\tilde{\gamma})(h_0, 1), \mu_1(\tilde{\gamma})(h^1))$ are arbitrary (other than the fact that they belong to $\Gamma(g, B, \mu)$), it follows that

$$V_1^*(g,B,\mu) \geq \max_{(n,B',\mu'(\cdot) \in \Gamma(g,\delta B,\mu)} u(n-g,1-n) + \beta \int_{\mathbb{G}} \max\{V_1^*(g',B',\mu'(g')),V_0^*(g',B')\} \pi_{\mathbb{G}}(dg'|g).$$

D.1 Proofs of Supplementary Lemmas

Proof of Lemma D.1. (1) Under assumption assumption 3.1, $n \mapsto u'(\kappa n - g, 1 - n) = u_c(\kappa n - g) - u_l(1-n) = 1 - (1-\tau)\kappa$ and since $\kappa < 1$ and $\tau \in [0,1]$ it implies that $u'(\kappa n - g, 1-n) > 0$. Also, $n \mapsto u(\kappa n - g, 1-n)$ is continuous. Moreover, $\{n : z(\kappa, n, g) = 0\} = \{n : \kappa(u_c(n-g, 1-n) - u_l(n-g, 1-n))n - u_c(n-g, 1-n)g = 0\}$. Under assumption 3.1, u_c and u_l are continuous, and thus this set is closed (and bounded). Therefore it is compact. By the theorem of the maximum $\max_{n \in [0,1]} \{u(\kappa n - g, 1-n) : z(\kappa, n, g) = 0\}$ exists. Uniqueness follows from the fact that $n \mapsto u(\kappa n - g, 1-n)$ is increasing.

(2) First observe that $n \mapsto z(1,n,g) = (1-H'(1-n))n-g$ (with $u_c=1$) is continuous and thus $\bar{n}(g)$ exists for all $g \in \mathbb{G}$ (\mathbb{G} is such that for all $g \in \mathbb{G}$, $\max_{n \in [0,1]} z(1,n,g) \geq g$). Observe that $n \mapsto z'(1,n,g) = (1-H'(1-n)) + H''(1-n)n$ and $n \mapsto z''(1,n,g) = 2H''(1-n) - H'''(1-n)n$. By assumption 5.1, z''(1,n,g) < 0 and thus is strictly concave. We now show that z is decreasing. If $\bar{n}(g) = 1$ then the statement is vacuous, so consider $\bar{n}(g) < 1$. Since $\bar{n}(g)$ is the "argmax", $z'(1,\bar{n}(g),g) \leq 0$. Since z is strictly concave, z' is a decreasing, hence $z'(1,n,g) < z'(1,\bar{n}(g),g) \leq 0$ for all $n > \bar{n}(g)$, and the result follows.

Proof of Lemma D.2. If $\gamma \in \mathcal{S}(h_0, \phi_0)$ it follows that, for any public history h^t with $h_t = (\phi_{t-1}, B_t, \omega_t = (g_t, \delta_t))$ with $B_t = B_t(\gamma)(h^{t-1}, \phi)$ and any $\phi \in \{0, 1\}$,

$$z(\kappa_{\phi}, n_t(\boldsymbol{\gamma})(h^t), g_t)u_c(\omega^t) + \phi\{p_t(\omega^t)u_c(\omega^t)B_{t+1}(\boldsymbol{\gamma})(h^t, \phi) - \delta_t u_c(\omega^t)B_t\} \ge 0$$

and $B_{t+1}(\gamma)(h^t, 0) = B_t$,

$$p_{t}(\omega^{t})u_{c}(\omega^{t}) = \beta \int_{\mathbb{G}} d_{t+1}(\gamma)(h^{t}, h_{t+1}(g'))\mu_{t+1}(\gamma)(h^{t}, h_{t+1}(g'))\pi_{\mathbb{G}}(dg'|g_{t})$$

$$+ \beta \int_{\mathbb{G}} (1 - d_{t+1}(\gamma)(h^{t}, h_{t+1}(g')))m_{A}(g')q_{t+1}(\omega^{t}, \bar{\delta}, g')\pi_{\mathbb{G}}(dg'|g_{t})$$
(D.46)

where $h_{t+1}(g') \equiv (1, B_{t+1}(\gamma)(h^t, 1), g', 1)$ and

$$\mu_{t+1}(\gamma)(h^t, h_{t+1}(g')) = u_c(n_{t+1}(\gamma)(h^t, h_{t+1}(g')) - g', 1 - n_{t+1}(\gamma)(h^t, h_{t+1}(g')))$$

and q_t is the "secondary market" price at time t, i.e.,

$$q_{t+1}(\omega^{t+1}, \bar{\delta}, g) \equiv \beta \lambda \int_{\mathbb{G}} \int_{\Delta} a_{t+1}(\gamma) (h^t, h_{t+1}(g', \delta')) \mu_{t+1}(\gamma) (h^t, h_{t+1}(g', \delta')) \delta' \pi_{\Delta}(d\delta') \pi_{\mathbb{G}}(dg'|g)$$

$$+ \beta \int_{\mathbb{G}} \left(1 - \lambda + \lambda \int_{\Delta} (1 - a_{t+1}(\gamma) (h^t, h_{t+1}(g', \delta'))) \pi_{\Delta}(d\delta') \right) m_A(g') q_{t+2}(\omega^{t+1}, \bar{\delta}, g') \pi_{\mathbb{G}}(dg'|g)$$

$$(D.47)$$

with $h_{t+1}(g', \delta') = (0, \delta' B_{t+1}(\gamma)(h^t, 1), g', \delta').$

From equation D.46 it follows that $p_t(\omega^t)u_c(\omega^t) = \mathcal{P}_1(g_t, B_{t+1}(\gamma)(h^t, 1), \mu_{t+1}(\gamma)(h^t, h_{t+1}(\cdot)))$ and from equation D.47 $q_{t+1}(\omega^t, \bar{\delta}, g') = \mathcal{P}_0(g', B_{t+1}(\gamma)(h^t, 1))$. Also, from these equations and the first display it is clear that if $\gamma \in \mathcal{S}(h_0, \phi_0)$, then $\gamma|_{h^t, \phi} \in \mathcal{S}(\phi_{t-1}, B_t, \omega_t, \phi)$.

E Proofs for Section 5

In order to show proposition 5.1, we need the following lemmas (whose proofs are relegated to the end of this section). Throughout this section we assume that assumption 5.1 holds.

Throughout this section, let

$$\Gamma_{\phi}(g,B) = \{(n,B') : z(\kappa_{\phi},n,g) + \phi(\mathcal{P}_{\phi}^{*}(g,B')B' - B) \geq 0 \text{ and } B' = B \text{ if } \phi = 0\}$$

with $\kappa_{\phi} \equiv \phi + \kappa (1 - \phi)$.

Lemma E.1. There exists a constant $\infty > C > 0$, such that $|V_{\phi}^*(g,B)| \leq C$ for all (ϕ,g,B) such that $\Gamma_{\phi}(g,B) \neq \{\emptyset\}$.

Lemma E.2. $B \mapsto V_1^*(g, B)$ is non-increasing for all $g \in \mathbb{G}$.

Lemma E.3. There exists a C > 0, such that $\max_{g' \in \mathbb{G}} \max_{B_1, B_2 \in \mathbb{B}^2} |V_0^*(g', B_1) - V_0^*(g', B_2)| \le \lambda \frac{\beta C}{1 - \beta}$.

The previous lemma implies that, for any $\epsilon > 0$, there exists a $\lambda(\epsilon) > 0$ such that, for any $\lambda \in [0, \lambda(\epsilon)]$

$$\max_{g' \in \mathbb{G}} \max_{B_1, B_2 \in \mathbb{B}^2} |V_0^*(g', B_1) - V_0^*(g', B_2)| \le \epsilon.$$
 (E.48)

Lemma E.4. There exists $\bar{\lambda} > 0$ such that for all $\lambda \in [0, \bar{\lambda}]$, the following holds: For all (g, B) such that B > 0 and $\mathbf{d}^*(g, B) = 1$, $\mathcal{P}_1^*(g, B')B' \leq B$ for all $B' \in \mathbb{B}$.

We observe that for each $B \in \mathbb{B}$, \mathcal{P}_0^* is the fixed point of the following mapping

 $q \mapsto T_B^*[q](\cdot)$

$$\begin{split} &= \lambda \beta \int_{\mathbb{G} \times \Delta} \mathbf{a}^*(g', \delta', B) \delta' \pi_{\Delta}(d\delta') \pi_{\mathbb{G}}(dg'|\cdot) + \beta \int_{\mathbb{G}} \left((1 - \lambda) + \lambda \int_{\Delta} (1 - \mathbf{a}^*(g', \delta', B)) \pi_{\Delta}(d\delta') \right) q(g') \pi_{\mathbb{G}}(dg'|\cdot) \\ &= \lambda \beta \int_{\mathbb{G} \times \Delta} \mathbf{a}^*(g', \delta', B) \delta' \pi_{\Delta}(d\delta') \pi_{\mathbb{G}}(dg'|\cdot) + \beta \int_{\mathbb{G}} \left(1 - \lambda \int_{\Delta} \mathbf{a}^*(g', \delta', B) \pi_{\Delta}(d\delta') \right) q(g') \pi_{\mathbb{G}}(dg'|\cdot) \end{split}$$

for any $B \in \mathbb{B}$, and $q \in \{f : \mathbb{G} \to \mathbb{R} \text{ uniformly bounded}\}$. We use this insight to derive properties of \mathcal{P}_0^* .

⁴⁷This result clearly implies that $\delta \mapsto V_1^*(g, \delta B)$ is non-decreasing for all $g \in \mathbb{G}$ and B > 0.

Lemma E.5. Suppose assumption 5.1 holds. Then:

- 1. For each $B \in \mathbb{B}$, T_B^* is a contraction.
- 2. For any $(g, B) \in \mathbb{G} \times \mathbb{B}$, $\mathcal{P}_0^*(g, B) \in \left[0, \lambda \frac{\beta}{1-\beta} E_{\pi_{\Delta}}[\delta]\right]$.
- 3. If g is iid (distributed according to $\pi_{\mathbb{G}}(\cdot)$), then $\mathcal{P}_0^*(g,B)$ is constant in g and given by

$$\mathcal{P}_0^*(g,B) = \frac{\lambda \beta \int_{\mathbb{G} \times \Delta} \mathbf{a}^*(g', \delta', B) \delta' \pi_{\Delta}(d\delta') \pi_{\mathbb{G}}(dg')}{1 - \beta + \beta \lambda \int_{\mathbb{G} \times \Delta} \mathbf{a}^*(g', \delta', B) \pi_{\Delta}(d\delta') \pi_{\mathbb{G}}(dg')}$$

and in this case $|\mathcal{P}_0^*(g,B)| \leq \frac{\beta\lambda}{1-\beta+\beta\lambda} < 1$.

Proof of Proposition 5.1. Part (1). By lemma E.2, $\delta \mapsto V_1^*(g, \delta B)$ is non-increasing, provided B > 0 (but this is the only case it matters since the government will never default on savings B < 0). On the other hand $V_0^*(g, B)$ is constant with respect to δ . Therefore if for some $\delta \in \Delta$, $\mathbf{a}^*(g, \delta, B) = 1$, then for all $\delta_1 \leq \delta$ the same must hold. Thus, there exists a $\hat{\delta} : \mathbb{G} \times \mathbb{B} \to [0, 1]$ such that

$$\mathbf{a}^*(g, \delta, B) = \mathbf{1}_{\{\delta: \delta < \hat{\delta}(g, B)\}}(\delta). \tag{E.49}$$

We now show that $B \mapsto \hat{\delta}(g, B)$ is non-increasing, for all $g \in \mathbb{G}$. It suffices to show that for any δ such that $\delta > \hat{\delta}(g, B_1)$ then $\delta > \hat{\delta}(g, B_2)$ for any $B_1 < B_2$.

Since $\delta > \hat{\delta}(g, B_1)$, it follows that $V_1^*(g, \delta B_1) < V_0^*(g, B_1)$. Let $\epsilon(g, B_1, \delta) \equiv V_0^*(g, B_1) - V_1^*(g, \delta B_1)$. It is easy to see that $\epsilon(g, B_1, \delta) > 0$ for any (g, B_1, δ) such that $\delta > \hat{\delta}(g, B_1)$. Moreover, since g, B_1 and δ belong to discrete sets, there exists a $\epsilon > 0$ such that $\epsilon \leq \epsilon(g, B_1, \delta)$ for all (g, B_1, δ) such that $\delta > \hat{\delta}(g, B_1)$.

Since $B \mapsto V_1^*(g, B)$ is non-increasing (see lemma E.2) for any $g \in \mathbb{G}$, it follows that $V_1^*(g, \delta B_2) \le V_1^*(g, \delta B_1)$ for all $(g, \delta) \in \mathbb{G} \times \Delta$ (observe that $\delta > 0$ always). Therefore,

$$V_1^*(g,\delta B_2) - V_0^*(g,B_2) \le V_1^*(g,\delta B_1) - V_0^*(g,B_2) \le V_1^*(g,\delta B_1) - V_0^*(g,B_1) + \{V_0^*(g,B_1) - V_0^*(g,B_2)\},$$

for all (g, B_1, B_2, δ) such that $\delta > \hat{\delta}(g, B_1)$.

Hence, if $|V_0^*(g,B_1)-V_0^*(g,B_2)|<\epsilon$ for any (g,B_1,B_2) , the previous display implies that $V_1^*(g,\delta B_2)-V_0^*(g,B_2)<0$ and the desired result follows. We now show that $|V_0^*(g,B_1)-V_0^*(g,B_2)|<\epsilon$ for any (g,B_1,B_2) . By lemma E.3, there exists a C>0 such that $|V_0^*(g,B_1)-V_0^*(g,B_2)|<\lambda\frac{\beta C}{1-\beta},\ \forall (B_1,B_2,g)$. Thus for any $\varepsilon>0$, there exists a $\lambda(\varepsilon)$, such that $|V_0^*(g,B_1)-V_0^*(g,B_1)|<\varepsilon$ for all $\lambda\in[0,\lambda(\varepsilon)]$. By setting $\varepsilon=\epsilon$ and $\bar{\lambda}=\lambda(\epsilon)$, the desired result follows.

Part (2). Following Arellano [2008] we show the result in two steps. Throughout the proof \mathbf{n}_{ϕ}^* and \mathbf{B}^* are the optimal policy functions for labor and debt.

Step 1. We show that for any $B_1 < B_2$, $\mathbb{S}(B_1) \subseteq \mathbb{S}(B_2)$ where $\mathbb{S}(B) = \{g : \mathbf{d}^*(g, B) = 1\}$. If $\mathbb{S}(B_1) = \{\emptyset\}$ the proof is trivial, so we proceed with the case in which this does not hold and let $\bar{g} \in \mathbb{S}(B_1)$. If B_2 is not feasible, in the sense that there does not exist any B' such that $B_2 - \mathcal{P}_1^*(g; B')B' - \max_{n \in [0,1]} z(1, n, \bar{g}) \leq 0$, then $\mathbb{S}(B_2) = \mathbb{G}$. And the result holds trivially, so we proceed with the case that B_2 is feasible, given \bar{g} .

It follows (since we assume that under indifference, the government chooses not to default) $V_1^*(\bar{g}, B_1) < V_0^*(\bar{g}, B_1)$. Since $B \mapsto V_1^*(\bar{g}, B)$ is non-increasing (see lemma E.2), it follows that

$$V_1^*(\bar{g}, B_2) \le V_1^*(\bar{g}, B_1), \text{ for all } B_1 < B_2.$$

Therefore,

$$V_1^*(\bar{g}, B_2) - V_0^*(\bar{g}, B_2) \le V_1^*(\bar{g}, B_1) - V_0^*(\bar{g}, B_2) \le V_1^*(\bar{g}, B_1) - V_0^*(\bar{g}, B_1) + \{V_0^*(\bar{g}, B_1) - V_0^*(\bar{g}, B_2)\}.$$

Let $\epsilon(\bar{g}, B_1) \equiv -\{V_1^*(\bar{g}, B_1) - V_0^*(\bar{g}, B_1)\}$, observe that $\epsilon(\bar{g}, B_1) > 0$ for any $(B_1, \bar{g}) \in Graph\{\mathbb{S}\}$. Thus, if $V_0^*(\bar{g}, B_1) - V_0^*(\bar{g}, B_2) < \epsilon(\bar{g}, B_1)$, then $V_1^*(\bar{g}, B_2) < V_0^*(\bar{g}, B_2)$ and the desired result follows.

Observe that $|\mathbb{B} \times Graph(\mathbb{S})| < \infty$, so there exists $\epsilon > 0$ such that $\epsilon \le \epsilon(\bar{g}, B_1)$ for any \bar{g} and B_1 in $Graph(\mathbb{S})$. By lemma E.3 and our derivations in part (1), there exists a $\lambda(\epsilon) > 0$ such that

$$|V_0^*(g, B_1) - V_0^*(g, B_2)| < \epsilon, \ \forall \lambda \in [0, \lambda(\epsilon)] \ and \ (g, B_1, B_2) \in \mathbb{G} \times \mathbb{B}^2.$$

Hence, $V_1^*(\bar{g}, B_2) - V_0^*(\bar{g}, B_2) < 0$, thereby implying that $\bar{g} \in \mathbb{S}(B_2)$.

Step 2. We show that, for any $B \in \mathbb{B}$ and any $g_1 < g_2$ in \mathbb{G} , if $\mathbf{d}^*(g_1, B) = 1$, then $\mathbf{d}^*(g_2, B) = 1$. That is, we want to show that $V_1^*(g_2, B) < V_0^*(g_2, B)$. Since default occurs for g_1 , it suffices to show that

$$V_1^*(g_2, B) - V_0^*(g_2, B) < V_1^*(g_1, B) - V_0^*(g_1, B)$$
 (E.50)

or equivalently, $V_1^*(g_2, B) - V_1^*(g_1, B) < V_0^*(g_2, B) - V_0^*(g_1, B)$. Observe that

$$V_0^*(g_2, B) - V_0^*(g_1, B) = r(\mathbf{n}_0^*(g_2)) - r(\mathbf{n}_0^*(g_1)) - (g_2 - g_1)$$
(E.51)

where $n \mapsto r(n) = n + H(1 - n)$. And now take \tilde{n} such that

$$z(1, \tilde{n}, g_1) = B - \mathcal{P}_1^*(\mathbf{B}^*(g_2, B))\mathbf{B}^*(g_2, B);$$

i.e., \tilde{n} is such that $(\tilde{n}, \mathbf{B}^*(g_2, B))$ are feasible choices given the state (g_1, B) , and recall $z(1, n, g) \equiv (1 - H'(1 - n))n - g$ and $(g, B) \mapsto \mathbf{B}^*(g, B)$ is the optimal policy function for debt, when the government has access to financial markets. Observe that if no such choice exists, then, since $z(1, \tilde{n}, g_1) \geq z(1, \tilde{n}, g_2)$, trivially $\mathbf{d}^*(g_2, B) = 1$. Also, \mathcal{P}_1^* does not depend on g because of the i.i.d. assumption. Given this construction,

$$V_{1}^{*}(g_{2},B) - V_{1}^{*}(g_{1},B)$$

$$\leq r(\mathbf{n}_{1}^{*}(g_{2},B)) - g_{2} + \beta \int_{\mathbb{G}} \mathbb{V}^{*}(g',\mathbf{B}^{*}(g_{2},B))\pi_{\mathbb{G}}(dg') - \left\{ r(\tilde{n}) - g_{1} + \beta \int_{\mathbb{G}} \mathbb{V}^{*}(g',\mathbf{B}^{*}(g_{2},B))\pi_{\mathbb{G}}(dg') \right\}$$

$$= r(\mathbf{n}_{1}^{*}(g_{2},B)) - r(\tilde{n}) - (g_{2} - g_{1})$$

where $(g, B) \mapsto \mathbb{V}^*(g, B) \equiv \max\{V_1^*(g, B), V_0^*(g, B)\}$. Given this and E.51, it suffices to show that

$$r(\mathbf{n}_1^*(g_2, B)) - r(\tilde{n}) \le r(\mathbf{n}_0^*(g_2)) - r(\mathbf{n}_0^*(g_1)).$$
 (E.52)

We now show this inequality. By construction of \tilde{n} ,

$$z(1, \tilde{n}, q_1) = z(1, \mathbf{n}_1^*(q_2, B), q_2)$$
 (E.53)

where $(g, B) \mapsto \mathbf{n}_1^*(g, B)$ is the optimal policy function for labor, when the government has access to financial markets. Since $n \mapsto z(1, n, g)$ is non-increasing in the relevant domain (by relevant domain we mean the interval of n which are in "correct side of the Laffer curve"; see lemma $\mathbf{D}.\mathbf{1}(2)$) and $g_1 < g_2$, $\tilde{n} \ge \mathbf{n}_1^*(g_2, B)$. By analogous arguments, it follows that $\mathbf{n}_0^*(g_1) > \mathbf{n}_0^*(g_2)$.

Also, note that

$$z(1, \tilde{n}, g_1) - z(1, \mathbf{n}_1^*(g_1), g_1) = \mathcal{P}_1^*(\mathbf{B}^*(g_2, B))\mathbf{B}^*(g_2, B) = z(1, \mathbf{n}_1^*(g_2, B), g_2) - z(1, \mathbf{n}_0^*(g_2), g_2), \quad (E.54)$$

or equivalently, with $n \mapsto \rho(n) = (1 - H'(1 - n))n$

$$\rho(\tilde{n}) - \rho(\mathbf{n}_0^*(q_1)) = \rho(\mathbf{n}_1^*(q_2, B)) - \rho(\mathbf{n}_0^*(q_2)). \tag{E.55}$$

Since $n \mapsto z(1, n, g)$ (and thus ρ) is concave and non-increasing (see lemma D.1(2)), it follows $\tilde{n} > (<)\mathbf{n}_0^*(g_1)$ iff $\mathbf{n}_1^*(g_2, B) > (<)\mathbf{n}_0^*(g_2)$.

Putting all these observations together, we have the following possible orders

$$(I): \mathbf{n}_{0}^{*}(g_{1}) \geq \tilde{n} \geq \mathbf{n}_{0}^{*}(g_{2}) \geq \mathbf{n}_{1}^{*}(g_{2}, B)$$

$$(II): \mathbf{n}_{0}^{*}(g_{1}) \geq \mathbf{n}_{0}^{*}(g_{2}) \geq \tilde{n} \geq \mathbf{n}_{1}^{*}(g_{2}, B)$$

$$(III): \tilde{n} \geq \mathbf{n}_{0}^{*}(g_{1}) \geq \mathbf{n}_{1}^{*}(g_{2}, B) \geq \mathbf{n}_{0}^{*}(g_{2})$$

$$(IV): \tilde{n} \geq \mathbf{n}_{1}^{*}(g_{2}, B) \geq \mathbf{n}_{0}^{*}(g_{1}) \geq \mathbf{n}_{0}^{*}(g_{2}).$$

Moreover, since in (g_1, B) the government defaults, it follows from the proof of lemma E.4 that $B - \mathcal{P}_1^*(B')B' \geq 0$ for any $B' \in \mathbb{B}$, in particular for $B' = \mathbf{B}^*(g_2, B)$. Therefore, $z(1, \tilde{n}, g_1) > z(1, \mathbf{n}_0^*(g_1), g_1)$, and thus $\tilde{n} \leq \mathbf{n}_0^*(g_1)$, and consequently $\mathbf{n}_1^*(g_2, B) \leq \mathbf{n}_0^*(g_2)$. Hence, cases (III) and (IV) are ruled out.

We now study cases (I) and (II). Since $n \mapsto z(1, n, g)$ is strictly concave and non-increasing (see lemma D.1), equation E.55 and (I) and (II) imply

$$\mathbf{n}_0^*(g_1) - \tilde{n} \le \mathbf{n}_0^*(g_2) - \mathbf{n}_1^*(g_2, B).$$
 (E.56)

Since $n \mapsto r(n) \equiv n + H(1-n)$ is concave and increasing under our assumptions, the previous inequality implies that

$$r(\mathbf{n}_0^*(g_1)) - r(\mathbf{n}_0^*(g_2)) \le r(\tilde{n}) - r(\mathbf{n}_1^*(g_2, B))$$
(E.57)

for both case (I) and (II), or equivalently

$$r(\mathbf{n}_{1}^{*}(g_{2}, B)) - r(\tilde{n}) \le r(\mathbf{n}_{0}^{*}(g_{2})) - (\mathbf{n}_{0}^{*}(g_{1})),$$

which is precisely equation E.52.

Hence, step 2 establishes that \mathbf{d}^* is of the threshold type, since it shows that, for any B, if $\mathbf{d}^*(g, B) = 1$, the same is true for any g' > g. That is $\{g : \mathbf{d}^*(g, B) = 1\}$ is of the form $\{g : g \geq \bar{g}(B)\}$. Step 1 shows that the \bar{g} ought to be non-increasing.

Proof of Proposition 5.2. We first establish the result for i=0. From lemma E.5(3), observe that

$$\mathcal{P}_0^*(B) = \frac{\beta \lambda \int_{\mathbb{G}} \int_{\Delta} \mathbf{1}_{\{\delta \leq \hat{\delta}(g',B)\}}(\delta) \pi_{\Delta}(d\delta) \pi_{\mathbb{G}}(dg')}{1 - \beta + \beta \lambda \int_{\mathbb{G}} \int_{\Delta} \mathbf{1}_{\{\delta \leq \hat{\delta}(g',B)\}}(\delta) \pi_{\Delta}(d\delta) \pi_{\mathbb{G}}(dg')} \frac{\int_{\mathbb{G}} \int_{\Delta} \mathbf{1}_{\{\delta \leq \hat{\delta}(g',B)\}}(\delta) \delta \pi_{\Delta}(d\delta) \pi_{\mathbb{G}}(dg')}{\int_{\mathbb{G}} \int_{\Delta} \mathbf{1}_{\{\delta \leq \hat{\delta}(g',B)\}}(\delta) \pi_{\Delta}(d\delta) \pi_{\mathbb{G}}(dg')}$$

Note that the first term in the RHS is an increasing function (namely $x \mapsto \frac{x}{1-\beta+x}$) of $\beta\lambda\int_{\mathbb{G}}\int_{\Delta}\mathbf{1}_{\{\delta\leq\hat{\delta}(g',B)\}}(\delta)\pi_{\Delta}(d\delta)\pi_{\mathbb{G}}(dg')$. Since $B\mapsto\hat{\delta}(g,B)$ is non-increasing (proposition 5.1), it follows that $B\mapsto\int_{\Delta}\mathbf{1}_{\{\delta\leq\hat{\delta}(g',B)\}}(\delta)\pi_{\Delta}(d\delta)$ is also non-increasing, this in turn implies that the first term in the RHS is also non-increasing as a function of B.

By our assumption $\pi_{\Delta}(\cdot) = 1_{\delta_0}(\cdot)$, the second term in the RHS is given by

$$\frac{\int_{\mathbb{G}}\int_{\Delta}\mathbf{1}_{\{\delta\leq\hat{\delta}(g',B)\}}(\delta)\delta\pi_{\Delta}(d\delta)\pi_{\mathbb{G}}(dg')}{\int_{\mathbb{G}}\int_{\Delta}\mathbf{1}_{\{\delta<\hat{\delta}(g',B)\}}(\delta)\pi_{\Delta}(d\delta)\pi_{\mathbb{G}}(dg')}=\delta_{0}\frac{\int_{\mathbb{G}}\mathbf{1}_{\{\delta_{0}\leq\hat{\delta}(g',B)\}}(\delta)\pi_{\mathbb{G}}(dg')}{\int_{\mathbb{G}}\mathbf{1}_{\{\delta_{0}<\hat{\delta}(g',B)\}}(\delta)\pi_{\mathbb{G}}(dg')}=\delta_{0}$$

and thus constant. Hence, $B \mapsto \mathcal{P}_0^*(B)$ is non-increasing.

For i = 1, observe that for any $B_1 \leq B_2$,

$$\mathcal{P}_{1}^{*}(B_{1}) = \beta \int_{\mathbb{G}} \mathbf{1}_{\{g' \leq \bar{g}(B_{1})\}}(g') \pi_{\mathbb{G}}(dg') + \beta \int_{\mathbb{G}} \mathbf{1}_{\{g' > \bar{g}(B_{1})\}}(g') \pi_{\mathbb{G}}(dg') \mathcal{P}_{0}^{*}(B_{1})$$

$$\geq \beta \int_{\mathbb{G}} \mathbf{1}_{\{g' \leq \bar{g}(B_{2})\}}(g') \pi_{\mathbb{G}}(dg') + \beta \int_{\mathbb{G}} \mathbf{1}_{\{g' > \bar{g}(B_{2})\}}(g') \pi_{\mathbb{G}}(dg') \mathcal{P}_{0}^{*}(B_{1})$$

$$\geq \beta \int_{\mathbb{G}} \mathbf{1}_{\{g' \leq \bar{g}(B_{2})\}}(g') \pi_{\mathbb{G}}(dg') + \beta \int_{\mathbb{G}} \mathbf{1}_{\{g' > \bar{g}(B_{2})\}}(g') \pi_{\mathbb{G}}(dg') \mathcal{P}_{0}^{*}(B_{2})$$

$$= \mathcal{P}_{1}^{*}(B_{2})$$

where the first inequality follows from the fact that $B \mapsto \bar{g}(B)$ is non-increasing (proposition 5.1) and $\mathcal{P}_0^*(B) < 1$ for any $B \in \mathbb{B}$ (see lemma E.5(3)); the second inequality follows from the fact that \mathcal{P}_0^* is non-increasing.

E.1 Proofs of Supplementary Lemmas

Proof of Lemma E.1. For any $(\phi_-, g, \delta, B) \in \{0, 1\} \times \mathbb{G} \times \Delta \times \mathbb{B}$, and any function $(\phi_-, g, \delta, B) \mapsto F(\phi_-, g, \delta, B)$ we define the following operator

$$T[F](\phi_{-}, g, \delta, B) = \max_{(a,d) \in D(\phi_{-}, \delta)} T_{1}[F](\phi_{-}(1-d) + a(1-\phi_{-}), g, \delta, \varphi(B, \delta, a, d))$$
(E.58)

with $D(0, \delta) = \{0, 1\} \times \{1\}$ if $\delta \neq \bar{\delta}$ and $D(0, \bar{\delta}) = \{0\} \times \{1\}$, also $D(1, \delta) = \{1\} \times \{0, 1\}$; $\varphi(B, \delta, a, 1) = \delta B a + (1 - a) B$ and $\varphi(B, \delta, 0, d) = B$; and

$$T_{1}[F](\phi, g, \delta, B) = \max_{(n, B') \in \Gamma_{\phi}(g, B)} \left\{ \kappa_{\phi} n - g + H(1 - n) + \beta \int_{\mathbb{G}} \int_{\bar{\Delta}} F(\phi, g', \delta', B') \pi_{\bar{\Delta}}(d\delta' | \phi) \pi_{\mathbb{G}}(dg') \right\}, \tag{E.59}$$

where $\pi_{\bar{\Delta}}(\cdot|\phi) = \mathbf{1}_{\{1\}}(\cdot)$ if $\phi = 1$ and $\pi_{\bar{\Delta}}(\cdot|\phi) = (1 - \lambda)\mathbf{1}_{\{\bar{\delta}\}}(\cdot) + \lambda\pi_{\Delta}(\cdot)$ if $\phi = 0$. A fixed point of the T operator is given by

$$\mathbb{V}^*(\phi_{-}, g, \delta, B) = \max_{\substack{(a,d) \in D(\phi_{-}, \delta)}} V_{\phi_{-}(1-d)+a(1-\phi_{-})}^*(g, \varphi(B, \delta, a, d))$$
(E.60)

and for any $\phi \in \{0, 1\}$

$$V_{\phi}^{*}(g,B) = \max_{(n,B')\in\Gamma_{\phi}(g,B)} \left\{ \kappa_{\phi}n - g + H(1-n) + \beta \int_{\mathbb{G}} \int_{\bar{\Delta}} \mathbb{V}^{*}(\phi,g',\delta',B') \pi_{\bar{\Delta}}(d\delta'|\phi) \pi_{\mathbb{G}}(dg') \right\}. \quad (E.61)$$

To verify equation E.61, see that if $\phi = 0$, B' = B by the restrictions imposed on Γ_0 , $\kappa_0 = \kappa$ and

$$\int_{\bar{\Delta}} \mathbb{V}^{*}(0, g', \delta', B') \pi_{\bar{\Delta}}(d\delta'|0) = \lambda \int_{\Delta} \mathbb{V}^{*}(0, g', \delta', B) \pi_{\bar{\Delta}}(d\delta') + (1 - \lambda) \mathbb{V}^{*}(0, g', \bar{\delta}, B)
= \lambda \int_{\Delta} \max_{a \in \{0, 1\}} V_{a}^{*}(g', B(\delta a + (1 - a))) \pi_{\bar{\Delta}}(d\delta') + (1 - \lambda) \mathbb{V}^{*}(0, g', \bar{\delta}, B)
= \lambda \int_{\Delta} \max\{V_{1}^{*}(g', B\delta), V_{0}^{*}(g', B)\} \pi_{\bar{\Delta}}(d\delta') + (1 - \lambda) V_{0}^{*}(g', B)$$

where the last line follows from the fact that $D(0, \bar{\delta}) = \{0\} \times \{1\}$. If $\phi = 1$, then

$$\begin{split} \int_{\bar{\Delta}} \mathbb{V}^*(1, g', \delta', B') \pi_{\bar{\Delta}}(d\delta'|1) &= \mathbb{V}^*(1, g', 1, B') \\ &= \max_{d \in \{0, 1\}} V_{(1-d)}^*(g', \varphi(B', 1, 1, d)) \\ &= \max\{V_1^*(g', \varphi(B', 1, 0, 0)), V_0^*(g', \varphi(B', 1, 0, 1))\} \\ &= \max\{V_1^*(g', B'), V_0^*(g', B')\}. \end{split}$$

Observe that from this fixed point we can derive the functions V^* by using equation E.61.

We now show that the operator T maps bounded functions onto bounded functions. Take F such that $|F(\phi_-, g, \delta, B)| \le C$ for all (ϕ_-, g, δ, B) and for some finite constant C > 0. Then

$$|T[F](\phi_{-},g,\delta,B)| = |\max_{(a,d) \in D(\phi_{-},\delta)} T_{1}[F](\phi_{-}(1-d) + a(1-\phi_{-}),g,\delta,\varphi(B,\delta,a,d))|.$$

If (g, δ, B) are such that $\Gamma_1(g, \delta B) = \{\emptyset\}$, then by convention, $\phi_-(1-d) + a(1-\phi_-) = 0$ (i.e., there is default/no repayment) and thus $\max_{(a,d)\in D(\phi_-,\delta)} T_1[F](\phi_-(1-d) + a(1-\phi_-), g, \delta, \varphi(B,\delta,a,d)) = F(0,g,\delta,\varphi(B,\delta,0,1)) = F(0,g,\delta,B)$ and since by our assumptions over \mathbb{G} , $\Gamma_0(g,B) \neq \{\emptyset\}$ for any (g,B), there exists a finite c'>0 such that $|\max_{n\in\Gamma_0(g,B)} \kappa n - g + H(1-n)| \leq c'$. This implies that in this case $|T[F](\phi_-,g,\delta,B)| \leq c' + \beta C$.

Similarly, if (g, δ, B) are such that $\Gamma_1(g, \delta B) \neq \{\emptyset\}$ then $|\max_{n \in \Gamma_1(g, \delta B)} n - g + H(1 - n)| \leq c'$ and it follows that $|T[F](\phi_-, g, \delta, B)| \leq c' + \beta C$. Hence, by letting $C = \frac{c'}{1-\beta}$ we showed that T maps bounded functions onto bounded functions.

The fix point \mathbb{V}^* inherits this property, i.e., $|\mathbb{V}^*(\phi_-, g, \delta, B)| \leq C$ for all (ϕ_-, g, δ, B) . This result, the fact that $|\max_{n \in \Gamma_0(g,B)} \kappa n - g + H(1-n)| \leq c'$ and equation E.61 implies that there exists a finite constant C'' > 0, such that $|V_0^*(g,B)| \leq C''$. An analogous result holds for $V_1^*(g,B)$ provided that (g,B) are such that $\Gamma_1(g,B) \neq \{\emptyset\}$.

Proof of Lemma E.2. It is easy to see that $\Gamma_1(g, B_1) \subseteq \Gamma_1(g, B_2)$ for any $B_1 \geq B_2$ and this immediately implies that

$$V_{1}^{*}(g, B_{1}) = \max_{(n, B') \in \Gamma_{1}(g, B_{1})} \{n - g + H(1 - n) + \beta \int_{\mathbb{G}} \max\{V_{0}^{*}(g', B'), V_{1}^{*}(g', B')\} \pi_{\mathbb{G}}(dg')$$

$$\leq \max_{(n, B') \in \Gamma_{1}(g, B_{2})} \{n - g + H(1 - n) + \beta \int_{\mathbb{G}} \max\{V_{0}^{*}(g', B'), V_{1}^{*}(g', B')\} \pi_{\mathbb{G}}(dg')$$

$$= V_{1}^{*}(g, B_{2})$$

and the result follows for V_1^* .

Proof of Lemma E.3. Observe that, for any $(g, B_1, B_2) \in \mathbb{G} \times \mathbb{B}^2$,

$$\begin{split} |V_{0}^{*}(g,B_{1}) - V_{0}^{*}(g,B_{2})| \leq & \lambda \beta \int_{\mathbb{G}} \int_{\Delta} \mathbf{a}^{*}(g,\delta,B) |V_{1}^{*}(g',\delta B_{1}) - V_{1}^{*}(g',\delta B_{2}) |\pi_{\Delta}(d\delta)\pi_{\mathbb{G}}(dg'|g) \\ &+ \beta \int_{\mathbb{G}} \{(1-\lambda) + \lambda \int_{\Delta} (1-\mathbf{a}^{*}(g,\delta,B))\pi_{\Delta}(d\delta)\} |V_{0}^{*}(g',B_{1}) - V_{0}^{*}(g',B_{2}) |\pi_{\mathbb{G}}(dg'|g) \\ \leq & \lambda \beta \int_{\mathbb{G}} \int_{\Delta} \mathbf{a}^{*}(g,\delta,B) |V_{1}^{*}(g',\delta B_{1}) - V_{1}^{*}(g',\delta B_{2}) |\pi_{\Delta}(d\delta)\pi_{\mathbb{G}}(dg'|g) \\ &+ \beta \max_{g' \in \mathbb{G}} |V_{0}^{*}(g',B_{1}) - V_{0}^{*}(g',B_{2})| \\ \leq & \lambda \beta C + \beta \max_{g' \in \mathbb{G}} |V_{0}^{*}(g',B_{1}) - V_{0}^{*}(g',B_{2})| \end{split}$$

where the last line follows from lemma E.1 and the fact that if (g, δ, B) are such that $\Gamma_1(g, \delta B) = \{\emptyset\}$ then $\mathbf{a}^*(g, \delta, B) = 0$. Therefore,

$$\max_{g' \in \mathbb{G}} \max_{B_1, B_2 \in \mathbb{B}^2} |V_0^*(g', B_1) - V_0^*(g', B_2)| \le \lambda \frac{\beta C}{1 - \beta}.$$

Proof of Lemma E.4. Suppose not. That is, for any λ , there exists a (g, B) with B > 0 such that $\mathbf{d}^*(g, B) = 1$ but there exists a B' such that $\mathcal{P}_1^*(g, B')B' > B$.

First observe that for any (g, B, B') such that $\mathcal{P}_1^*(g, B')B' > B$,

$$z(1, \mathbf{n}(g, B, B'), g) < z(1, \mathbf{n}_0^*(g), g)$$

where $\mathbf{n}(g, B, B')$ is the level of labor that solves $z(1, n, g) + \mathcal{P}_1^*(g, B')B' = B$. Since $n \mapsto z(1, n, g)$ is non-increasing in the relevant domain (see lemma $\mathbf{D}.1(2)$), it follows that $\mathbf{n}(g, B, B') > \mathbf{n}_0^*(g)$, thereby implying that the per-period payoff is greater under no default, i.e.,

$$r(\mathbf{n}(g, B, B')) - g - \{r(\mathbf{n}_0^*(g)) - g\} > 0$$
 (E.62)

where $n \mapsto r(n) = n + H(1 - n)$ is increasing by our assumptions. Let $U \equiv \{(g, B, B') \in \mathbb{G} \times \mathbb{B}^2 : equation \ E.62 \ holds\}$. Under our assumptions $|U| < \infty$, so there exists a $\epsilon' > 0$ such that $r(\mathbf{n}(g, B, B')) - g - \{r(\mathbf{n}_0^*(g)) - g\} \ge \epsilon'$ for all $(g, B, B') \in U$. Consider any $\lambda \in [0, \lambda(0.5\epsilon')]$ where $\epsilon \mapsto \lambda(\epsilon)$ is such that

$$\lambda(\epsilon) \left| \int_{\mathbb{G}} \left\{ \int_{\Delta} \max\{V_1^*(g', \delta B') - V_0^*(g', B'), 0\} \pi_{\Delta}(d\delta) \right\} \pi_{\mathbb{G}}(dg'|g) \right| \le \epsilon; \tag{E.63}$$

such λ exists by lemma E.1. By our hypothesis, there exists a (g, B, B') with B > 0 such that $\mathbf{d}^*(g, B) = 1$ and $\mathcal{P}_1^*(g, B')B' > B$. And thus $(g, B, B') \in U$. By our choice of λ ,

$$\int_{\mathbb{G}} V_0^*(g', B') \pi_{\mathbb{G}}(dg'|g) + 0.5\epsilon' \ge \int_{\mathbb{G}} \{\lambda \int_{\Delta} \max\{V_1^*(g', \delta B'), V_0^*(g', B')\} \pi_{\Delta}(d\delta) + (1 - \lambda)V_0^*(g', B')\} \pi_{\mathbb{G}}(dg'|g).$$

By definition of ϵ' and the fact that $(g, B, B') \in U$, it follows that

$$r(\mathbf{n}(g, B, B')) - g + \beta \int_{\mathbb{G}} \max\{V_1^*(g', B'), V_0^*(g', B')\} \pi_{\mathbb{G}}(dg'|g)$$

$$> r(\mathbf{n}_0^*(g)) - g + 0.5\epsilon' + \beta \int_{\mathbb{G}} V_0^*(g', B') \pi_{\mathbb{G}}(dg'|g)$$

$$\geq r(\mathbf{n}_0^*(g)) - g + \beta \{ \int_{\mathbb{G}} V_0^*(g', B') \pi_{\mathbb{G}}(dg'|g) + 0.5\epsilon' \}$$

$$\geq V_0^*(g, B).$$

Since $V_1^*(g, B)$ is larger or equal than the LHS, we conclude that for (g, B) the government decides not to default, but this is a contradiction to the fact that $\mathbf{d}^*(g, B) = 1$.

Proof of Lemma E.5. Part 1. To show part 1 we show that for each $B \in \mathbb{B}$, T_B^* satisfies the Blackwell sufficient conditions. Henceforth, consider $B \in \mathbb{B}$ given, observe that T_B^* is of the form

$$T_B^*[q](g) = A_B(g) + \beta \int_{\mathbb{G}} C_B(g')q(g')\pi_{\mathbb{G}}(dg'|g)$$
 (E.64)

where $A_B(\cdot) \equiv \lambda \beta \int_{\mathbb{G} \times \Delta} \mathbf{a}^*(g', \delta', B) \delta' \pi_{\Delta}(d\delta') \pi_{\mathbb{G}}(dg'|\cdot)$, and $C_B(g) \equiv ((1 - \lambda) + \lambda \int_{\Delta} (1 - \mathbf{a}^*(g', \delta', B)) \pi_{\Delta}(d\delta'))$ is non-negative and less than one. Hence for any $g \in \mathbb{G}$ and for any $q \leq q'$, $T_B^*[q](g) \leq T_B^*[q'](g)$ and $T^*[q+a](g) = A_B(g) + \beta \int_{\mathbb{G}} C_B(g')q(g')\pi_{\mathbb{G}}(dg'|g) + \beta \int_{\mathbb{G}} C_B(g')q(g')\pi_{\mathbb{G}}(dg'|g) = A_B(g) + \beta \int_{\mathbb{G}} C_B(g')q(g')\pi_{\mathbb{G}}(dg'|g) + \beta a = T_B^*[q](g) + \beta a$. Therefore T_B^* is a contraction by Blackwell sufficient conditions, see Stokey et al. [1989], moreover its modulus is given by β which does not depend on B.

Part 2. Consider $C \equiv \beta \lambda \frac{E_{\pi_{\Delta}}[\delta]}{1-\beta}$ such that $|q(g)| \leq C$, then

$$|T_B^*[q](g)| \le |A_B(g)| + \beta C \le \beta \lambda E_{\pi_\Delta}[\delta] + \beta C = \beta \lambda E_{\pi_\Delta}[\delta] \{1 + \frac{\beta}{1 - \beta}\} = \beta \lambda E_{\pi_\Delta}[\delta] \frac{1}{1 - \beta}, \quad (E.65)$$

so in fact T_B^* maps functions bounded by C into themselves; and this holds for any $B \in \mathbb{B}$. Thus the fixed point of T_B^* also satisfies the inequality.

Part 3. Since $\pi_{\mathbb{G}}(\cdot|g)$ are constant with respect to g it follows that

$$\mathcal{P}_{0}^{*}(g,B) = \lambda \beta \int_{\mathbb{G} \times \Delta} \mathbf{a}^{*}(g',\delta',B) \delta' \pi_{\Delta}(d\delta') \pi_{\mathbb{G}}(dg') + \beta \int_{\mathbb{G}} \left(1 - \lambda \int_{\Delta} \mathbf{a}^{*}(g',\delta',B) \pi_{\Delta}(d\delta')\right) \mathcal{P}_{0}^{*}(g',B) \pi_{\mathbb{G}}(dg')$$

and thus $\mathcal{P}_0^*(g, B)$ is constant with respect to g, abusing notation we denote it as $\mathcal{P}_0^*(B)$. From the display above it follows that

$$\mathcal{P}_0^*(B) = \frac{\lambda \beta \int_{\mathbb{G} \times \Delta} \mathbf{a}^*(g', \delta', B) \delta' \pi_\Delta(d\delta') \pi_\mathbb{G}(dg')}{1 - \beta \int_{\mathbb{G}} \left(1 - \lambda \int_{\Delta} \mathbf{a}^*(g', \delta', B) \pi_\Delta(d\delta')\right) \pi_\mathbb{G}(dg')} = \frac{\lambda \beta \int_{\mathbb{G} \times \Delta} \mathbf{a}^*(g', \delta', B) \delta' \pi_\Delta(d\delta') \pi_\mathbb{G}(dg')}{1 - \beta + \beta \lambda \left(\int_{\mathbb{G}} \int_{\Delta} \mathbf{a}^*(g', \delta', B) \pi_\Delta(d\delta') \pi_\mathbb{G}(dg')\right)}$$

Since
$$\delta \in \Delta$$
 is such that $\delta \leq 1$, $|\mathcal{P}_0^*(B)| \leq \frac{\lambda \beta \left(\int_{\mathbb{G}} \int_{\Delta} \mathbf{a}^*(g', \delta', B) \pi_{\Delta}(d\delta') \pi_{\mathbb{G}}(dg') \right)}{1 - \beta + \beta \lambda \left(\int_{\mathbb{G}} \int_{\Delta} \mathbf{a}^*(g', \delta', B) \pi_{\Delta}(d\delta') \pi_{\mathbb{G}}(dg') \right)} \leq \frac{\beta \lambda}{1 - \beta + \beta \lambda} < 1$.

E.2 Derivation of Equation 5.23

In this setting, to default or not, boils down to choosing a T (contingent on ω^{∞}) such that for all $t < T(\omega^{\infty})$ there is no default and for $t \geq T(\omega^{\infty})$ there is financial autarky. Recall that under our assumptions u(c,l) = c + H(l) and $g_t \sim iid\pi_{\mathbb{G}}$, also $\pi_{\mathbb{G}}$ has a density with respect to Lebesgue, which we denote as $f_{\pi_{\mathbb{G}}}$.

For any $\omega^t \in \Omega^t$ and $t \leq T(\omega^{\infty})$,

$$V_1^*(g_t, B_t(\omega^{t-1})) = \max_{(n, B') \in \Gamma(g_t, B_t(\omega^{t-1}), 1)} n - g + H(1 - n) + \beta \int_{\{g': g' \leq \bar{g}(B')\}} \{V_1^*(g', B') - V_0^*(g')\} \pi_{\mathbb{G}}(dg') + \beta \int_{\mathbb{G}} V_0^*(g') \pi_{\mathbb{G}}(dg')$$

and let $\nu_t(\omega^t)$ is the Lagrange multiplier of the restriction, $z(1, n, g_t) + \mathcal{P}_1^*(B')B' - B_t(\omega^{t-1}) \geq 0$. By assumption, the solution of B' is in the interior. So the optimal choice $((n_t(\omega^t))_{t=0}^{\infty}, (B_{t+1}(\omega^t))_{t=0}^{\infty})$ satisfy

$$1 - H'(1 - n_t(\omega^t)) + \nu_t(\omega^t) \left(\frac{dz(1, n_t(\omega^t), g_t)}{dn} \right) = 0$$

or equivalently

$$\nu_t(\omega^t) \equiv \nu(n_t(\omega^t)) = -\frac{1 - H'(1 - n_t(\omega^t))}{1 - H'(1 - n_t(\omega^t)) + H''(1 - n_t(\omega^t))n_t(\omega^t)},$$
(E.66)

and

$$\begin{split} & \nu_t(\omega^t) \left\{ \mathcal{P}_1^*(B_{t+1}(\omega^t)) + \frac{d\mathcal{P}_1^*(B_{t+1}(\omega^t))}{dB_{t+1}} B_{t+1}(\omega^t) \right\} \\ = & \beta \frac{d \int_{\{g': g' \leq \bar{g}(B_{t+1}(\omega^t))\}} \{V_1^*(g', B_{t+1}(\omega^t)) - V_0^*(g')\} \pi_{\mathbb{G}}(dg')}{dB_{t+1}} \\ = & \beta \int_{\{g': g' \leq \bar{g}(B_{t+1}(\omega^t))\}} \frac{dV_1^*(g', B_{t+1}(\omega^t))}{dB_{t+1}} \pi_{\mathbb{G}}(dg') \\ & + \beta \{V_1^*(\bar{g}(B_{t+1}(\omega^t)), B_{t+1}(\omega^t)) - V_0^*(\bar{g}(B_{t+1}(\omega^t)))\} f_{\pi_{\mathbb{G}}}(\bar{g}(B_{t+1}(\omega^t))) \frac{d\bar{g}(B_{t+1}(\omega^t))}{dB_{t+1}}. \end{split}$$

Since $V_1^*(\bar{g}(B_{t+1}(\omega^t)), B_{t+1}(\omega^t)) - V_0^*(\bar{g}(B_{t+1}(\omega^t))) = 0$, the last term in the RHS is naught. Also, $\frac{dV_1^*(g_t, B_t(\omega^{t-1}))}{dB_t} = \nu_t(\omega^t)$ and thus

$$\nu_{t}(\omega^{t}) \left\{ \mathcal{P}_{1}^{*}(B_{t+1}(\omega^{t})) + \frac{d\mathcal{P}_{1}^{*}(B_{t+1}(\omega^{t}))}{dB_{t+1}} B_{t+1}(\omega^{t}) \right\} = \beta \int_{\{g': g' \leq \bar{g}(B_{t+1}(\omega^{t}))\}} \nu_{t+1}(\omega^{t}, g') \pi_{\mathbb{G}}(dg') \quad (E.67)$$

We now show that ν is decreasing. For this it is easier to first establish that $\nu^- \equiv 1/\nu$ is increasing. Observe that

$$\nu^{-}(n) = -1 - \frac{H''(1-n)n}{1 - H'(1-n)}$$

and thus

$$\frac{d\boldsymbol{\nu}^-(n)}{dn} = -\frac{-H^{\prime\prime\prime}(1-n)n + H^{\prime\prime}(1-n)}{1-H^\prime(1-n)} - \frac{(H^{\prime\prime}(1-n))^2n}{(1-H^\prime(1-n))^2}$$

Since -H'''(1-n)n + H''(1-n) < 0 by assumption and $1 - H'(1-n) = \tau > 0$, then the first term in the RHS is negative; the second term in the RHS is also negative. Hence ν^- is increasing, which readily implies that ν is decreasing.

Supplementary Online Material

F Stylized Facts: Emerging vs. Industrialized Economies

Throughout the paper, we mention that our theoretical model is capable of replicating qualitatively several stylized facts observed for a wide range of economies. In this section, we present these stylized facts regarding the domestic government debt-to-output ratio and central government revenue-to-output ratio of several countries: industrialized economies (IND), emerging economies (EME) and a subset of these: Latin American (LAC).⁴⁸

In the dataset set which covers the period 1800-2010, no default event is observed for IND, whereas EME/LAC (LAC in particular) do exhibit several defaults. Thus, we take the former group as a proxy for economies with access to risk-free debt and the latter group as a proxy for economies without commitment to repay. It is worth to point out however that we are not presuming that IND economies are a type of economy that would never never default. In turn, we are just using the fact that in our dataset IND economies do not show default events, to use them as a proxy for the type of economy modeled in AMSS, that is, one with risk-free government debt.

Several stylized facts that stand out in our dataset. First, in EME/LAC economies default is more likely than in IND economies and within the former group, the default risk is much higher for highly indebted economies. Second, EME and LAC economies exhibit tighter debt ceilings than IND, as also reported by Reinhart et al. [2003]. Third, economies with higher default risk tend to exhibit more volatile tax revenues than those with low default risk, and this fact is particularly notable for the group of EME/LAC economies. Bauducco and Caprioli [2014] documents a similar finding.

As shown in section 5, our theory predicts that endogenous borrowing limits are more active for a high level of indebtedness. That is, when the government debt is high relative to output, the probability of default next period is higher, thus implying tighter borrowing limits and higher bond spreads. As the government's ability to smooth its needs for funds using debt is hindered, the volatility of taxes turns out to be higher. But when debt is low, default is an unlikely event, thereby implying slacker borrowing limits, lower spreads and therefore lower volatility in taxes. Hence, implications in the upper tail of the domestic debt-to-output ratio distribution can be different from those in the "central part" of it. Therefore, the mean and even the variance of the distribution may not be too informative, as they are affected by the central part of the distribution. Quantiles are better suited for recovering the information in the tails of the distribution.⁴⁹

Figure F.10 plots the percentiles of the domestic government debt-to-output ratio and of a measure of default risk for three groups: IND (black triangle), EME (blue square) and LAC (red circle).⁵⁰ The X-axis plots the time series averages of domestic government debt-to-output ratio, and the Y-axis plots

 $^{^{48}}$ For government revenue-to-output ratios, we used the data from Kaminsky et al. [2004], and for the domestic government debt-to-output ratios, we used the data from Panizza [2008]. We thank Ugo Panizza and Carmen Reinhart for kindly sharing their datasets with us. See appendix G for a detailed description of the data.

⁴⁹We refer the reader to Koenker [2005] for a thorough treatment of quantiles and quantile-based econometric models.

⁵⁰This type of graph is not the conventional QQplot as the axis have the value of the random variable which achieves a certain quantile and not the quantile itself. For our purposes, this representation is more convenient.

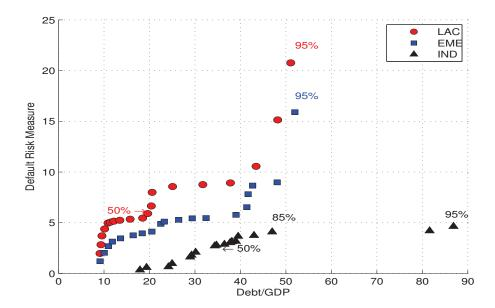


Figure F.10: The percentiles of the domestic government debt-to-output ratio and of a measure of default risk for three groups: IND (black triangle), EME (blue square) and LAC (red circle)

the values of the measure of default risk.⁵¹ For each group, the last point on the right corresponds to the 95 percentile, the second to last to the 90 percentile and so on; these are comparable between groups as all of them represent a percentile of the corresponding distribution. EME and LAC have lower domestic debt-to-output ratio levels than IND; in fact the domestic debt-to-output ratio value of around 50 percent that pertains to the 95 percentile for EME and LAC, corresponds roughly to only the 85 percentile for IND. Thus, economies that are prone to default (EME and LAC) exhibit tighter debt ceilings than economies that do not default (in this dataset, represented by IND).

Figure F.10 also shows that for the IND group, the default risk measure is low and roughly constant for different levels of debt-to-output ratios. On the other hand, the default risk measure for the EME group is not only higher, but increases substantially for high levels of indebtness. We consider this as evidence that for EME economies higher default risk is more prevalent for high levels of debt-to-output ratios.

Table F(A) compares the measure of default risk between IND and EME for low and high debt-to-output ratio levels. That is, for both groups (IND and EME) we select economies with debt-to-output ratio below the 25th percentile (low debt-to-output) for which we compute the average risk measure. We proceed analogously with those economies with debt-to-output ratio above the 75th percentile (high

⁵¹The measure of default risk is constructed as the spread using the EMBI+ real index from J.P. Morgan for countries for which it is available and using the 3-7 year real government bond yield for the rest, minus the return of a US Treasury bond of similar maturity. Although bond returns are not entirely driven by default risk but also respond to other factors related to risk appetite, uncertainty and liquidity, for our purpose they constitute a valid conventional proxy of default risk. Furthermore, our spreads are an imperfect measure of default risk for domestic debt since EMBI+ considers mainly foreign debt. However, it is still informative since domestic default are positively correlated with defaults on sovereign debt, at least for the period from 1950's onwards. See figure 10 in Reinhart and Rogoff [2008].

Table F.2: (A) Measure of default risk (%) for EME and IND groups for different levels of debt-to-output ratio (%); (B) standard deviation of central government revenue over GDP (%) for EME and IND groups for different levels of default risk.

(A)			(B)		
Debt/GDP	EME	IND	Default Risk	EME	IND
25	5.4	2.0	25	0.9	1.4
75	10.7	2.9	75	2.5	1.7

debt-to-output). For the case of low debt-to-output levels, the EME group presents higher (approximately twice as high) default risk than the IND group. For high debt-to-output ratio economies, however, this difference is quadrupled. Thus, economies that are prone to default (EME and LAC) exhibit higher default risk than economies that do not default (in this dataset, represented by IND), and, moreover, the default risk is much higher for economies in the former group that have high levels of debt-to-output ratio.

Table **F**(B) compares the standard deviation of the central government revenue-to-output ratio between IND and EME for low and high default risk levels. It indicates that for IND there is little variation of the volatility across low and high levels of default risk. For EME, however, the standard deviation of the central government revenue-to-output ratio is dramatically higher for economies with high default risk. ⁵². It is worth pointing out that all the EME with high default risk levels defaulted at least once during our sample period. *Thus, economies with higher default risk exhibit more volatile tax revenues than economies with low default risk*. This is particularly notable for the group of EME/LAC economies.

These stylized facts establish a link between (a) default risk/default events, (b) debt ceilings and (c) volatility of tax revenues. In particular, the evidence suggests that economies that show higher default risk, also exhibit lower debt ceilings and more volatile tax revenues. The theory behind our model helps shed light upon the forces driving these facts.⁵³

G Description of the Data

In this section we describe how we constructed the figures presented in section F.

The industrialized economies group consists of AUSTRALIA (1990-1999), AUSTRIA (1990-1999), BELGIUM (1990-2001), CANADA (1990-2003), DENMARK (1990-2003), FINLAND (1994-1998), FRANCE (1990-2003), GERMANY (1990-1998), GREECE (1990-2001), IRELAND (1995-2003), ITALY (1990-2003), JAPAN (1990-1993), NETHERLANDS (1990-2001), NEW ZEALAND (1990-2003), NORWAY (1990-2003), PORTUGAL (1990-2001), SPAIN (1990-2003), SWEDEN (1990-2003), SWITZERLAND (1990-2003), UNITED KINGDOM (1990-2003) and UNITED STATES (1990-2003).

The emerging economies group consists of ARGENTINA¹ (1998-2003), BOLIVIA¹ (2001-2003), BRAZIL¹ (1997-2003), CHILE¹ (1993-2003), COLOMBIA¹ (1999-2003), ECUADOR¹ (1998-2003), EL SALVADOR¹ (2000-2003), HONDURAS¹ (1990-2003), JAMAICA¹ (1990-2003), MEXICO¹ (1990-2003), PANAMA¹ (1997-2003), PERU¹ (1998-2003), VENEZUELA¹ (1997-2003), ALBANIA (1995-2003), BUL-

⁵²We looked also at the inflation tax as a proxy for tax policy; results are qualitatively the same.

⁵³It is important to note that we are not arguing any type of causality; we are just illustrating co-movements. In fact, in the model below all three features are endogenous outcomes of equilibrium.

GARIA (1991-2003), CYPRUS (1990-2003), CZECH REPUBLIC (1993-2003), HUNGARY (1991-2003), LATVIA (1990-2003), POLAND (1990-2003), RUSSIA (1993-2003), TURKEY (1998-2003), ALGERIA (1990-2003), CHINA (1997-2003), EGYPT (1993-2003), JORDAN (1990-2003), KOREA (1990-2003), MALAYSIA (1990-2003), MAURITIUS (1990-2003), MOROCCO (1997-2003), PAKISTAN (1990-2003), PHILIPPINES (1997-2003), SOUTH AFRICA (1990-2003), THAILAND (1999-2003) and TUNISIA (1994-2003). The LAC group is conformed by the countries with "1".

For section F we constructed the data as follows. First, for each country, we computed time average, or time standard deviations or any quantity of interest (in parenthesis is the number of observations use to construct these). Second, once we computed these averages, we group the countries in IND, EME and LAC. We do this procedure for (a) central government domestic debt (as % of output); (b) central government expenditure (as % of output); (c) central government revenue (as % of output), and (d) Real Risk Measure. The data for (a) is taken from Panizza [2008]; the data for (b-c) is taken from Kaminsky et al. [2004]; finally the data for (d) is taken from www.globalfinancialdata.com.

For Greece and Portugal we use central government public debt because central government domestic debt was not available. For Sweden, Ecuador and Thailand we use general government expenditure because central government expenditure was not available. For Albania, Bulgaria, Cyprus, Czech Rep., Hungary, Latvia, Poland and Russia no measure of government expenditure was available and thus were excluded from the sample for the calculations of this variable. The same caveats apply to the central government revenue sample. For Argentina, Brazil, Colombia, Ecuador, Egypt, Mexico, Morocco, Panama, Peru, Philippines, Poland, Russia, Turkey and Venezuela we used the real EMBI+ as a measure of real risk. For the rest of the countries we used government note yields of 1-5 years maturity, depending on availability.