Short-range, spin-dependent interactions of electrons: a probe for exotic pseudo-Goldstone bosons

W. A. Terrano, E. G. Adelberger, J. G. Lee, and B. R. Heckel Center for Experimental Nuclear Physics and Astrophysics, Box 354290, University of Washington, Seattle, Washington 98195-4290 (Dated: August 12, 2015)

We used a torsion pendulum and rotating attractor with 20-pole electron-spin distributions to probe dipole-dipole interactions mediated by exotic pseudo-Goldstone bosons with $m_{\rm b} \leq 500~\mu{\rm eV}$ and coupling strengths up to 14 orders of magnitude weaker than electromagnetism. This corresponds to symmetry-breaking scales $F \leq 70~{\rm TeV}$, the highest reached in any laboratory experiment. We used an attractor with a 20-pole unpolarized mass distribution to improve laboratory bounds on CP-violating monopole-dipole interactions with 1.5 $\mu{\rm eV} < m_{\rm b} < 400~\mu{\rm eV}$ by a factor of up to 1000

PACS numbers: 12.60.Cn, 11.30.Qc, 12.20.Fv

Spontaneously-broken global symmetries play an important role in particle physics[1]. When the underlying symmetry is exact, the process always produces massless pseudoscalar Goldstone bosons whose coupling to a fermion with mass m_f is $g_p = m_f/F$, where F is the energy scale of the spontaneously broken symmetry. If the symmetry is not exact but explicitly broken as well, as in the chiral symmetry of QCD, the fermionic couplings are unchanged, but the resulting pseudo-Goldstone bosons, such as the QCD pions, acquire a small mass $m_{\rm b} = \Lambda^2/F$ where Λ is the explicit symmetry-breaking scale of the effective Lagrangian. Searches for the ultraweak, long-range interactions mediated by exotic pseudo-Goldstone bosons, therefore, provide very sensitive and general probes for new hidden symmetries broken at extremely high energies.

The tree-level potentials from pseudoscalar boson exchange are purely spin-dependent. The classic pseudoscalar potential is the dipole-dipole interaction

$$V_{\rm dd} = \frac{g_{\rm p}^2 \hbar^2}{16\pi m_e^2 c^2 r^3} \left[(\hat{\boldsymbol{\sigma}}_1 \cdot \hat{\boldsymbol{\sigma}}_2) \left(1 + \frac{r}{\lambda} \right) - 3 \left(\hat{\boldsymbol{\sigma}}_1 \cdot \hat{\boldsymbol{r}} \right) (\hat{\boldsymbol{\sigma}}_2 \cdot \hat{\boldsymbol{r}}) \left(1 + \frac{r}{\lambda} + \frac{r^2}{3\lambda^2} \right) \right] e^{-r/\lambda} , \quad (1)$$

where $\lambda = \hbar/(m_b c)$. Axion-like bosons with an additional scalar coupling, g_S , can also generate a monopole-dipole interaction[2]

$$V_{\rm md} = \frac{\hbar g_{\rm s} g_{\rm p}}{8\pi m_e c} \left[(\hat{\boldsymbol{\sigma}} \cdot \hat{\boldsymbol{r}}) \left(\frac{1}{r\lambda} + \frac{1}{r^2} \right) \right] e^{-r/\lambda} \ . \tag{2}$$

Because these potentials average to zero for unpolarized bodies, traditional searches for new macroscopic forces are essentially insensitive to such bosons. Motivated by theoretical conjectures that propose additional pseudo-Goldstone bosons such as axions, familons, majorons, closed-string axions and accidental pseudo-Goldstone bosons (see [3] for a recent review), we developed a generic "pseudo-Goldstone detector" with high sensitivity to both $V_{\rm dd}$ and $V_{\rm md}$ interactions. We combined the

strategies of previous Eöt-Wash torsion-balance probes of electron-spin-dependent forces[4, 5] (closed magnetic circuits containing high and low spin-density materials) and short-distance gravity[6, 7] (planar geometry, high-multipolarity signals and continuously rotating attractors) to produce the torsion-pendulum/rotating-attractor instrument shown in Fig. 1. The small scale of our device allowed us to probe $V_{\rm dd}$ interactions with $m_{\rm b} \leq 500~\mu{\rm eV}$. Previous studies with polarized electrons[5] and neutrons[8, 9] were restricted to $m_{\rm b} \lesssim 5~\mu{\rm eV}$.

The key element of our instrument was a spin-ring

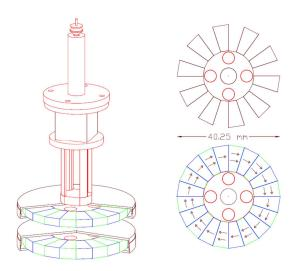


FIG. 1: Left: the 20-pole spin pendulum and spin-attractor; μ -metal cans on the pendulum and attractor are cut away to show the Alnico (green) and SmCo₅ (blue) segments and one of the 4 pairs of calibration cylinders (red). The mirror cube allowed us to monitor the pendulum twist angle. The magnetic shield surrounding the entire pendulum is not shown. Lower and upper right: top views of the spin and mass attractors, respectively. Arrows indicate net spin density and direction.

containing 20 equally-magnetized segments of alternating high and low spin-density materials. This formed a spin 20-pole with a negligible external magnetic field; the sensitivity to $V_{\rm dd}$ or $V_{\rm md}$ interactions arises entirely from the spin-density contrast in the rings. One spin-ring was the active element of our detector, a torsion pendulum placed just above an attractor rotating at frequency ω . Our dipole-dipole search used an attractor consisting of a second 20-pole spin-ring so that $V_{\rm dd}$ interactions would produce a 10ω torque on the pendulum. We used an unpolarized copper attractor that formed a mass 20pole to measure the gravitational background in our $V_{\rm dd}$ study and to probe $V_{\rm md}$ interactions. The 10ω torques from $V_{\rm md}$ and from gravity were distinguishable because their turntable phases differ by 9 degrees. The pendulum and both attractors each contained four 4.8 mm-diameter cylinders (tungsten and vacuum for the spin and mass attractors, respectively) that provided a continuous 4ω gravitational calibration signals.

Alternating wedges of SmCo₅ and Alnico provided the spin contrast of the rings. SmCo₅ has a substantial orbital contribution to its magnetic field[4] while Alnico's magnetism comes almost entirely from polarized electrons. SmCo₅ fully magnetized to 9.8 kG contains $\sim 4.5 \cdot 10^{22} \ \rm spins/cm^3$ while Alnico magnetized to the same degree has $\sim 8 \cdot 10^{22} \text{ spins/cm}^3$ [4]. We cut the SmCo₅ wedges from commercially magnetized material while the Alnico was magnetized simply by assembling the ring. We tuned the precise magnetization of each Alnico wedge in situ by applying a localized external field until the peak-to-peak leakage field 3 mm from the ring was reduced from $\sim 100\,\mathrm{G}$ to $\sim 8\,\mathrm{G}$. We then enclosed the ring assemblies in nested 2-layer μ -metal cans with a total thickness of 0.53 mm, reducing the peak-to-peak residual field to $\sim 10 \,\mu\text{G}$. A 0.99 mm thick shielding screen consisting of 21 layers of alternating μ -metal and aluminum foils separated the attractor assembly from the pendulum. A 1.27 mm thick, cylindrical, μ -metal "house" surrounded the pendulum except for a hole for the suspension fiber and another that provided optical access to the pendulum; a $0.76 \,\mathrm{mm}$ -thick μ -metal tube surrounded the attractor turntable. The peak-to-peak magnetic field change at the pendulum location with the full shielding in place was below our resolution of $2 \mu G$.

Could the magnetic shielding also shield the $V_{\rm dd}$ and $V_{\rm md}$ interactions? We discuss this important point elsewhere[10] and show that such a shielding effect is completely negligible in our case.

The mass-density difference between SmCo₅ (8.31 g/cm³) and Alnico (7.31 g/cm³) would produce a significant gravitational 10ω torque. We placed $76\,\mu\mathrm{m}$ thick W shims above and below each Alnico segment and Ti shims above and below each SmCo₅ segment to minimize 10ω gravitational torques.

The active elements of the pendulum and attractor, along with the magnetic shielding, were installed in a rotating-attractor torsion balance normally used to study short-distance gravity. Details of that torsion balance and the general methods of data analysis are given in Refs.[6, 7]. The only other significant change to the apparatus described in Ref. [7] was an improved attractor drive that locked the output of a 2²¹ pulses/rev angle-encoder to a crystal-controlled oscillator[11].

We centered and leveled the attractor ring to $\sim 15 \,\mu \mathrm{m}$ of the turntable rotation axis with optical and mechanical techniques. We leveled the pendulum to 130 μ m of its rotation axis using capacitive techniques, and centered it to about $\pm 20\mu m$ of the attractor rotation axis by maximizing the 4ω signal from the mass attractor. These misalignments were negligible relative to our typical separations $s \gtrsim 2$ mm. We inferred the vertical separation, s, between the bottom of the pendulum ring magnets and the top of the attractor magnets (or copper) using a z-micrometer on the vertical translation stage that supported the suspension fiber. We measured the attractorpendulum capacitance as a function of z and fitted these data to a finite-element electrostatic model to map the z-micrometer readings into the pendulum-screen separation. Mechanical and optical measurements provided the additional information needed to determine s.

The torque on the pendulum was inferred from a harmonic analysis of its twist angle, θ , as a function of the attractor angle $\phi = \omega t$. The data analysis procedure was similar to that used in Ref. [7]. The $\theta(\phi)$ time series was processed by a 4-point digital filter that suppressed free torsional oscillations as well as the DC response and linear drift. Data runs were divided into cuts containing exactly one attractor revolution and each cut was fitted with a quadratic drift term plus the first 14 harmonics of the turntable angle. The harmonic amplitudes were corrected for pendulum inertia, electronic time constants and the response of the digital filter, and then converted into torques using the effective value of the fiber's torsional constant $\kappa = I(2\pi/T_0)^2 = 3.1$ aN m/nrad, where the T_0 is pendulum's free oscillation period and its moment of inertia, $I = 134 \text{ g cm}^2$, was computed from a detailed numerical model. T_0 was determined from "sweep runs" taken after each science run; the attractor turntable was stopped and the pendulum was given a $\sim 10 \mu \text{rad}$ kick. The resulting oscillations were analyzed to obtain a precise period and, crucially, to map out small nonlinearities in the autocollimator's analog position-sensitive detector. The measured 10ω and 4ω torques from a run were found by weighting equally all (typically 48) cuts in that run with the statistical uncertainties determined by the scatter of the results. These data were compared to those expected from $V_{\rm dd}$ and $V_{\rm md}$ interactions and from gravity. The expected torques, assuming that the pendulum was aligned with the attractor, were computed using the Fourier-Bessel expansion which converges rapidly for our application.

The attractor rotation periods, $T_{\text{att}} = 7T_0 \text{ or } 6T_0$, were

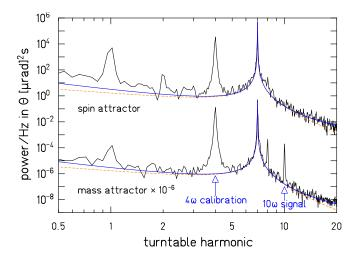


FIG. 2: Sample power spectral densities of the twist signals from the spin and mass attractors at the closest attained separations. The dashed lines show the thermal noise, solid lines include the effect of an additional $1/f^2$ component. The 8ω peak in the mass attractor data is the 1st harmonic of the calibration signal. It is much smaller in the spin attractor data because of its larger value of s.

selected to place our 4ω and 10ω signals in low-noise regions (see Fig. 2). The noise was dominated by thermal fluctuations from internal losses in the suspension fiber which gave the torsion oscillator a quality factor of $Q \approx 1500$.

Spin-attractor data were taken at $s=4.12,\,5.13,\,$ and $8.15\,$ mm (uncertainties are $\pm 0.015\,$ mm). Because of the $1/r^3$ fall off of the potential, our $V_{\rm dd}$ sensitivity comes entirely from the $s=4.12\,$ mm data. The results from 165 hours of $s=4.12\,$ mm data are shown in Table I. We expected the largest systematic effects with the spin attractor to be residual gravitational and magnetic couplings betweens the pendulum and the attractor. Mass attractor data supplemented by calculations showed that our shims reduced the gravitational component of $A_{10\omega}$ by two orders of magnitude to $\sim 1\,$ aN m. Measurements showed that the magnetic leakage field was fairly constant across all higher ($>5\omega$) harmonics. We observed little evidence for such couplings (see Fig. 3), which would have produced torques at all these frequencies as

TABLE I: Observed 4ω and 10ω torques. Amplitudes A, are in units of aN m, phases ϕ are in degrees, and separations s are in mm. The 1σ uncertainties do not include systematic effects. If $V_{\rm md} = 0$, we expect $\Delta \phi = \phi_{10\omega} - \phi_{4\omega} = -9.0^{\circ}$.

attractor	n	$A_{4\omega}$	$A_{10\omega}$	$\phi_{10\omega} - \phi_{4\omega}$
spin: $s = 4.12$	7	2855 ± 5	0.7 ± 2.9	$+3\pm 25$
spin: $s = 4.12$	6	2863 ± 4	2.9 ± 2.8	-7.9 ± 5.5
spin: $s = 4.12$	7 + 6	2860 ± 3	1.3 ± 2.0	-6.1 ± 8.6
mass: $s = 1.98$	7	5611 ± 8	344 ± 4	-9.47 ± 0.08

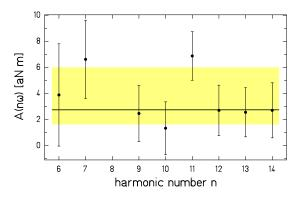


FIG. 3: Comparison of the spin-attractor 10ω science signal with nearby background signals. The shaded horizontal band indicates the mean and standard deviation, σ , of the background signals. The horizontal line shows the mean amplitude, $\sigma\sqrt{\pi/2}$, expected for random signals whose quadrature components have zero mean and spread σ .

well as at 10ω . As a result, no corrections for magnetic backgrounds were necessary. Other systematic concerns such as thermal and electrostatic effects were found to be negligible. Our final value is $A_{10\omega}=(1.3\pm2.2)$ aN m for a 2σ upper limit of 5.1 aN m. The corresponding constraints on a new dipole-dipole interaction, and the associated bounds on the symmetry-breaking scale F, are shown in Fig 4. These are the most sensitive laboratory constraints on $(g_p^e)^2/\hbar c$ for $m_b \leq 500\,\mu\text{eV/c}^2$ (at the 5.5×10^{-17} level for $m_b < 30\,\mu\text{eV}$). To our knowledge, the only other laboratory constraints on pseudoscalars in this mass range are Ramsey's 1979 limit, $(g_p^p)^2/\hbar c < 3\times10^{-4}$ level[17], on anomalous spin-spin interactions between protons. Our results indicate that F > 70 TeV.

Because magnetic backgrounds in our $V_{\rm md}$ study using the mass attractor were small, we could use a single 0.25 mm thick μ -metal screen. This allowed us to take mass-attractor data at s = 1.98 mm as well as at 2.03, 3.00, 4.04 and 7.99 mm (uncertainties are \pm .015 mm). Our $V_{\rm md}$ constraints come entirely from the $s=1.98\,{\rm mm}$ data. The other data allowed us to check for systematics and validate our gravitational calculations. The observed 4ω and 10ω torques from 38 hours of s=1.98 mm data are shown in Table I. The gravitational contribution to the 10ω torque vanishes when the copper arms of the attractor are directly below either the SmCo₅ or the Alnico. This occurs (see Fig. 1) when the attractor is rotated 9° away from the angle at which calibration cylinders are aligned. Conversely, the $V_{\rm md}$ torque is maximal at those orientations. This allowed us to separate the effects of gravity from a $V_{\rm md}$ interaction. The $V_{\rm md}$ component of the 10ω torque is

$$A_{\rm md} = A_{10\omega} |\sin 10(\Delta \phi + \delta \phi)| , \qquad (3)$$

where $\Delta \phi = \phi_{10\omega} - \phi_{4\omega}$ and $\delta \phi$ is nominally 9°. The

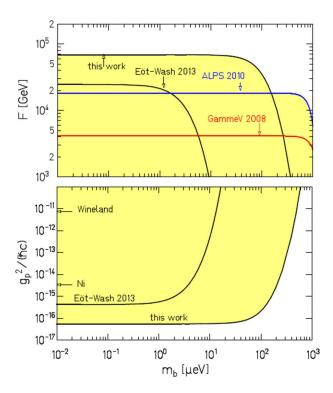


FIG. 4: Bottom: exotic dipole-dipole limits from this work and Ref. [5]. Arrows indicate the infinite-range constraints from Refs. [12, 13]. Electron g-2 constraints are at the 10^{-10} level[14]. Top: limits on the symmetry-breaking scale from this work and Refs. [15, 16]. The shaded areas are excluded at 2σ .

absolute value occurs because of the 4-fold ambiguity in the attractor angle inferred from the 4ω signal. Our $A_{\rm md}$ bound is dominated by the systematic uncertainty in $\delta\phi$. Alignment microscope measurements showed that phase of the magnet ring relative to the calibration cylinders was only fixed to $\pm 0.17^{\circ}$. An estimated 50 μ m accuracy

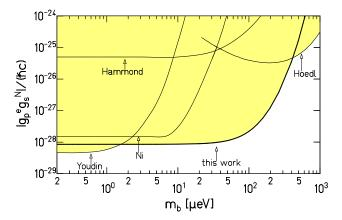


FIG. 5: Monopole-dipole constraints from this work and refs.[18–21] The shaded region is excluded at 2σ . The $m_{\rm b}=0$ limit from Ref. [4]is 2×10^{-36} . (We doubled the 1σ limits given in refs.[18, 21].)

in positioning the gravitational shims, revealed by the behavior of $\phi_{10\omega}$ in our centering data, contributed an additional error of $\pm 0.29^{\circ}$ and increased the uncertainty in $\delta\phi$ to $\pm 0.34^{\circ}$. This gives a 1σ result $A_{\rm md}=(18\pm12)$ aN m with a 2σ limit, $A_{\rm md}\leq38\,{\rm aN\,m}$. Our $|(g_{\rm p}^eg_{\rm s}^N)|/\hbar c$ constraint, shown in Fig. 5, improves upon previous work by up to a factor of 1000 for $1.5\leq m_{\rm b}\leq400~\mu{\rm eV/c^2}$. The most sensitive limit on $(g_{\rm p}^ng_{\rm s}^N)/\hbar c$ is also at the 10^{-28} level[22].

Stellar cooling rates [23] constrain $V_{\rm dd}$ interactions of simple pseudoscalar particles at a level well below our bound, and the astrophysics bound on $g_{\rm p}^e$, combined with bounds on g_s^N from gravitational experiments, set very tight limits on $V_{\rm md}$ interactions between electrons and nucleons[24]. However, a chameleon mechanism could invalidate these astrophysical bounds while having a negligible effect in cooler, less dense lab environments[25]. In this case $V_{\rm dd}$ and $V_{\rm md}$ can only be constrained by laboratory experiments such as this work which reveals that any hidden symmetry involving electrons must be broken at an energy scale F > 70 TeV and, if it is explicitly broken as well, that scale Λ must be > 0.1 MeV. These set the highest laboratory bounds on the minimum energy scale of new hidden symmetries involving leptons. Extensions of general relativity that include torsion as well as curvature predict infinite-range dipole-dipole interactions [26] and are also constrained by this work.

We thank T.S. Cook, S.M. Fleischer and H.E. Swanson for assistance with the apparatus, C.A. Hagedorn and Amol Upadhye for helpful conversations. This work was supported by NSF Grants PHY0969199 and PHY1305726 and by the DOE Office of Science.

- [1] S. Weinberg, Phys. Rev. Lett. 29, 1698 (1972).
- [2] J. E. Moody and F. Wilczek, Phys. Rev. D 30, 130 (1984).
- [3] A. Ringwald, arXiv:1407.0546v1 (2014).
- [4] B. R. Heckel et al., Phys. Rev. D 78, 092006 (2008).
- [5] B. R. Heckel, W. A. Terrano and E. G. Adelberger, Phys. Rev. Lett. 111, 151802 (2013).
- [6] C. D. Hoyle et al., Phys. Rev. D 70 042004 (2004).
- [7] D. J. Kapner et al., Phys. Rev. Lett. 98, 021101 (2007).
- [8] G. Vasilakis, J. M. Brown, T.W. Kornack, and M.V. Romalis, Phys. Rev. Lett. 103, 261801 (2009).
- [9] A.G. Glenday, C.E. Cramer, D.F. Phillips and R.L. Walsworth, Phys. Rev. Lett 101, 261801 (2008).
- [10] B. R. Heckel, E.G. Adelberger and W.A. Terrano, in preparation.
- [11] T. S. Cook, PhD thesis, University of Washington, 2013.
- [12] D.J. Wineland, J.J. Bollinger, D.J. Heinzen, W.M. Itano and M.G. Raizen, Phys. Rev. Lett. 67, 1735 (1991).
- [13] W.T. Ni et al., Physica B **194-196**, 153 (1994).
- [14] D. Hanneke, S. Fogwell and G. Gabrielse, Phys. Rev. Lett. 100, 120801 (2008).
- [15] A.S. Chou et al., Phys. Rev. Lett. 100, 080402 (2008).
- [16] K. Ehret et al., Phys. Lett. B 689, 149 (2010).

- [17] N. F. Ramsey, Physica (Amsterdam) 96A, 285 (1979).
- [18] A. N. Youdin, D. Krause, K. Jagannathan, L.R. Hunter and S.K. Lamoreaux, Phys. Rev. Lett. 77, 2170 (1996).
- [19] W.T. Ni, S.-s. Pan, H.-C. Yeh, L.-S. Hou and J. Wan, Phys. Rev. Lett. 82, 2439 (1999).
- [20] G.D. Hammond, C.C. Speake, C. Trenkel and A.P Patón, Phys. Rev. Lett. 98, 081101 (2007).
- [21] S. A. Hoedl, F. Fleischer, E. G. Adelberger and B. R.
- Heckel, Phys. Rev. Lett. 106, 041801 (2011).
- [22] K. Tullney et al., Phys. Rev. Lett. 111,100801 (2013).
- [23] G. Raffelt and A. Weiss, Phys. Rev. D **51**, 1495 (1995).
- [24] G. Raffelt, Phys. Rev. D 86, 015001 (2012).
- [25] P. Jain and S. Mandal, Int. J. Mod. Phys. D 15, 12, 2095(2006) http://arxiv.org/abs/astro-ph/0512155.
- [26] W.T. Ni, Rep. Prog. Phys. **73**, 5, 6901 (2010)