Discontinuous Shear Thickening in Brownian Suspensions by Dynamic Simulation

Romain Mari*

Benjamin Levich Institute, City College of New York, New York, NY 10031, USA

Ryohei Seto

Mathematical Soft Matter Unit, Okinawa Institute of Science and Technology, Onna-son, Okinawa, 904-0495, Japan and Benjamin Levich Institute, City College of New York, New York, NY 10031, USA

Jeffrey F. Morris and Morton M. Denn

Benjamin Levich Institute, City College of New York, New York, NY 10031, USA and Department of Chemical Engineering, City College of New York, New York, NY 10031, USA

(Dated: May 30, 2022)

Dynamic particle-scale numerical simulations are used to show that the shear thickening observed in dense colloidal, or Brownian, suspensions is of a similar nature to that observed in non-colloidal suspensions, i.e., a stress-induced transition from a flow of lubricated near-contacting particles to a flow of a frictionally contacting network of particles. Abrupt (or discontinuous) shear thickening is found to be a geometric rather than hydrodynamic phenomenon; it stems from the strong sensitivity of the jamming volume fraction to the nature of contact forces between suspended particles. The thickening obtained in a colloidal suspension of purely hard frictional spheres is qualitatively similar to experimental observations. However, the agreement cannot be made quantitative with only hydrodynamics, frictional contacts and Brownian forces. Therefore the role of a short-range repulsive potential mimicking the stabilization of actual suspensions on the thickening is studied. The effects of Brownian and repulsive forces on the onset stress can be combined in an additive manner. The simulations including Brownian and stabilizing forces show excellent agreement with experimental data for the viscosity η and the second normal stress difference N_2 .

Introduction The rheology of dense suspensions is of considerable theoretical and technological importance, yet the shear rheology of even the simplest case of a suspension of hard spheres in a Newtonian suspending fluid is incompletely understood [1]. Many of the features observed in these suspensions, including shear thinning [2] or thickening [3, 4] and the magnitudes and even the algebraic signs of normal stress differences [5], are at best understood at a qualitative level, and a general theoretical framework is lacking. Furthermore, there has been a tendency to treat the rheology of Brownian (colloidal) suspensions and non-Brownian suspensions as distinct.

Recently, a picture has emerged in which central aspects of the rheology of non-Brownian dense suspensions are interpreted as manifestations of proximity to jamming transitions in the parameter space. These transitions are singularities whose locations in the volume fraction ϕ and shear stress σ plane depend on the details of the microscopic interactions (shape of the particles, friction, interparticle forces). In turn, the locations of these singularities shape the large ϕ portion of the rheological landscape, i.e., the effective viscosity and the normal stresses as functions of ϕ and σ . In particular, in the "stress-induced friction" scenario [4, 6–13], shear thickening is a transition from a rheological response dominated by frictionless jamming to one controlled by frictional jamming upon increase of the shear stress. This transition is argued to be due to the creation of frictional contacts between particles at high stresses; the contacts are prevented at low stresses by a short-range stabilizing repulsive force, as would be expected to be present to stabilize a colloidal dispersion against aggregation by, for example, attractive van der Waals forces [14, 15]. This picture contrasts with previous models for Brownian suspensions [16–18], in which frictional contacts are neglected based on idealized lubrication hydrodynamics.

Suspensions are said to be colloidal, or Brownian, when the immersed particles are small enough: a commonly accepted upper bound for Brownian motion to be significant is a diameter of $1 \,\mu m$ [2]. For these systems, the Brownian forces have been seen to be an essential factor in non-Newtonian behavior [19]. Physically, for a system of strictly hard colloidal spheres under shear in the Stokes regime, there are only two independent time scales: the inverse shear rate $\dot{\gamma}^{-1}$ and the diffusion time a^2/D_0 ; here a is the sphere radius and D_0 is the single-particle diffusion coefficient, which is related to the suspending fluid viscosity η_0 and thermal energy $k_{\rm B}T$ through the Stokes-Einstein relation $D_0 = k_{\rm B}T/6\pi\eta_0 a$. The shear rate dependence of the rheology can be stated in terms of a competition between advection and diffusion described by the Péclet number $Pe \equiv 6\pi \eta_0 a^3 \dot{\gamma}/kT$. Smooth spheres with ideal lubrication resulting from hydrodynamic interactions would be non-contacting, and hence exhibit the following rheology: a shear rate independent regime close to thermal equilibrium (that is for $\dot{\gamma} \lesssim \tau_{\alpha}^{-1}$, where τ_{α} is the "caging" time, or the typical time for which the thermal motion leads to a structural reorganization [20]) where most forces are Brownian, followed by a shear thinning regime at intermediate values of Pe, over which the Brownian forces become progressively less important relative to the hydrodynamic ones, and finally a shear thickening regime at large Pe that is dominated by the hydrodynamic lubrication forces due to increasingly smaller inter-particle gaps [16–18]. τ_{α} diverges at the glass transition $\phi = \phi_{\rm G}$, the system develops a yield stress $\sigma_{\rm y}$ above $\phi_{\rm G}$, and the low Pe viscosity plateau yields to an asymptotic shear thinning regime $\eta \sim \sigma_{\rm y}/\dot{\gamma}$ for $\dot{\gamma} \rightarrow 0$ [21–23]. Although numerical simulations including only hydrodynamic interactions agree well with experimental data in the shear thinning regime, the simulated shear thickening regime is much weaker than is often experimentally observed, with the disagreement increasing as the volume fraction increases [18].

Most of the experimentally studied thickening suspensions are in the colloidal size range [4]. (Notable exceptions include cornstarch suspensions.) It is thus essential to address the validity of the stress-induced friction scenario for these systems. In this scenario, the number of frictional contacts directly depends on the ratio of the shear stress to the Brownian stress scale $\sigma a^3/k_{\rm B}T$. At small stresses, i.e., when $\sigma a^3/k_{\rm B}T \ll 1$, the thermal motion keeps particles separated and makes contacts unlikely. (In the equilibrium limit $Pe \rightarrow 0$, the average contact number per particle is zero at volume fractions below the jamming transition, otherwise the pressure would diverge as required by the virial equation for hard particles [24].) When $\sigma a^3/k_{\rm B}T \gg 1$, however, the Brownian forces are not strong enough to overcome the forces bringing particles together due to the shear, and contacts are created. For dense suspensions, this shear activated friction mechanism can be related to a jamming transition framework: at the largest shear stress for which shear thinning occurs, the rheology is dominated by the proximity to the frictionless jamming transition point at ϕ_1^0 , in the sense that rheological properties are (roughly) diverging functions of the form $(\phi - \phi_1^0)^{-\lambda_0}$, whereas at shear stresses above shear thickening, the frictional jamming transition at ϕ^{μ}_{J} dominates and rheological properties scale with $(\phi - \phi_J^{\mu})^{-\lambda_{\mu}}$, with λ_0 and λ_{μ} two positive exponents (whose exact values are still debated). Since $\phi^{\mu}_{\rm I}\,<\,\phi^0_{\rm J},$ this leads to shear thickening, which can be continuous or discontinuous depending on the proximity to $\phi_{\rm I}^{\mu}$ [11, 25].

In this work, we show that simulations of frictional colloidal suspensions can reproduce both continuous and discontinuous shear thickening, hence demonstrating that the stress-induced friction scenario extends to the Brownian case. Quantitative agreement with experiments cannot, however, be achieved with only frictional contacts and Brownian motion combined with hydrodynamic lubrication interactions. Instead, one must also consider the repulsive force that is induced between immersed colloids by the stabilization process. We study the qualitative influence of the range and amplitude of

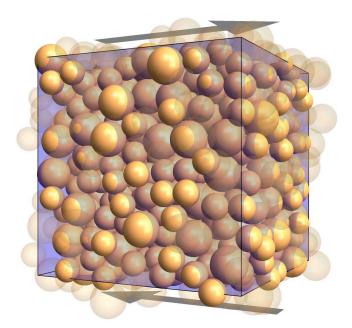


FIG. 1. The simulations consider a three-dimensional system of bidisperse spheres under simple shear with Lees-Edwards periodic boundary conditions.

the repulsive force on the shear thickening. In particular, we show that the effects of the Brownian and stabilizing forces on the onset stress are additive. For a suitable choice of amplitude and range of the repulsive force, the simulations of the relative viscosity and the second normal stress difference (which is large relative to the first) are in good agreement with recent experiments by Cwalina and Wagner [26].

Model description We study colloidal suspensions of hard spheres at positions X and velocities U in Stokes flow interacting through hydrodynamic ($F_{\rm H}$), contact ($F_{\rm C}$), stabilizing repulsive ($F_{\rm R}$), and Brownian ($F_{\rm B}$) forces. We use a bidisperse system, with spheres of radii a and 1.4a at equal volume fractions. All our results are obtained with N = 500 particles in a cubic box with Lees-Edwards boundary conditions, as depicted in Fig. 1. The equation of motion is given by the following overdamped Langevin equation:

$$\mathbf{0} = \mathbf{F}_{\mathrm{H}} + \mathbf{F}_{\mathrm{C}} + \mathbf{F}_{\mathrm{R}} + \mathbf{F}_{\mathrm{B}}.$$
 (1)

The hydrodynamic forces are the sum of a drag due to the motion relative to the surrounding fluid and a resistance to the deformation imposed by the flow: $\mathbf{F}_{\rm H} = -\mathbf{R}_{\rm FU}(\mathbf{X}) \cdot (\mathbf{U} - \mathbf{U}^{\infty}) + \mathbf{R}_{\rm FE}(\mathbf{X}) : \mathbf{E}^{\infty}$, where $U_i^{\infty} = \dot{\gamma}y_i \hat{\mathbf{e}}_x$ is the background imposed flow and $\mathbf{E}^{\infty} \equiv (\hat{\mathbf{e}}_x \hat{\mathbf{e}}_y + \hat{\mathbf{e}}_y \hat{\mathbf{e}}_x) \dot{\gamma}/2$ is the strain rate tensor. For the dense suspensions of interest in this work, it is assumed that the hydrodynamic interactions are dominated by nearcontact lubrication interactions [27] and the long-range interactions are neglected. For smooth hard spheres, $\mathbf{R}_{\rm FU}$ and $\mathbf{R}_{\rm FE}$ contain lubrication terms that diverge

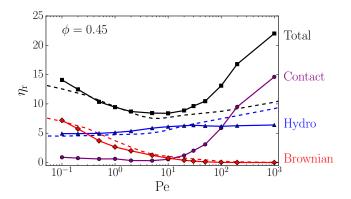


FIG. 2. Comparison of our simulation results (solid lines) for the viscosity as a function of Pe with results obtained with Stokesian Dynamics by Foss and Brady [18] (dashed lines) for a purely Brownian suspension at $\phi = 0.45$. We plot the total relative viscosity (black squares) as well as the individual hydrodynamic (blue triangles), Brownian (red diamonds) and contact (purple circles) contributions.

with vanishing interparticle gap h. We keep only the leading order of these divergences (these are terms in \tilde{h}^{-1} and log \tilde{h}^{-1} , with $\tilde{h} = h/a$, for, respectively, the normal and tangential relative motion), and we regularize these terms with a microscopic cutoff δ to mimic the particle roughness [9]. [That is, the included terms scale as $(\tilde{h} + \delta/a)^{-1}$ and log $(\tilde{h} + \delta/a)^{-1}$.] The results presented here are obtained with $\delta = 10^{-3}a$. The results depend only weakly on the value of δ . The listing of the individual matrix elements is given in [11].

Contacts are modeled by a linear spring consisting of both normal and tangential components, which is a simple model commonly used in granular physics [11]. Tangential and normal components of the contact force $\mathbf{F}_{\mathrm{C}}^{(i,j)}$ between two particles satisfy Coulomb's friction law $|\mathbf{F}_{\mathrm{C,tan}}^{(i,j)}| \leq \mu |\mathbf{F}_{\mathrm{C,nor}}^{(i,j)}|$. The spring constants are chosen for each Pe and ϕ so that the average minimal centerto-center distance d_{ij} between any two particles *i* and *j* is maintained as $1 - d_{ij}/(a_i + a_j) \approx 0.02$ (here a_i and a_j are the particle radii).

We take a stabilizing repulsive force that decays exponentially with the interparticle gap h as $|\mathbf{F}_{\rm R}| = F^* \exp(-h/\lambda)$, with a characteristic length λ . This provides a simple model of screened electrostatic interactions that can often be found in aqueous systems [28, 29], in which case λ is the Debye length. With one force scale and one length scale, this is the most basic parametrization of a generic stabilizing force.

The Brownian forces acting on different particles are correlated through the hydrodynamic interactions, and their second order cumulant is given by the fluctuationdissipation theorem [30]. In a simulation with discretized time t_n with intervals Δt , this becomes [31, 32]

$$\langle \mathbf{F}_{\mathrm{B}}(t_m)\mathbf{F}_{\mathrm{B}}(t_n)\rangle - \langle \mathbf{F}_{\mathrm{B}}(t_m)\rangle \langle \mathbf{F}_{\mathrm{B}}(t_n)\rangle = \frac{2k_{\mathrm{B}}T}{\Delta t}\mathbf{R}_{\mathrm{FU}}(\mathbf{X})\delta_{mn}$$
(2)

Owing to the dependence of the Brownian force term on the configuration as shown by Eq. (2), the Langevin equation (1) contains a multiplicative noise. As a consequence, we must specify by which convention we evaluate the Brownian force [33]. A natural choice for numerical simulation is the Itō convention, which we adopt here; that is, when m = n in Eq. (2), we evaluate $\mathbf{R}_{\rm FU}$ at the beginning of the time step as $\mathbf{R}_{\rm FU}(\mathbf{X}(t_n))$. In this convention, the Brownian forces have a non-zero average (called "drift")[34] [35]:

$$\langle \mathbf{F}_{\mathrm{B}}(t_n) \rangle = k_{\mathrm{B}} T \mathbf{R}_{\mathrm{FU}}(\mathbf{X}(t_n)) \cdot \nabla \cdot \mathbf{R}_{\mathrm{FU}}^{-1}(\mathbf{X}(t_n)).$$
 (3)

At each time step, we evaluate the contact and repulsive forces $F_{\rm C}$ and $F_{\rm R}$, generate Brownian forces $F_{\rm B}$ according to Eqs. (2) and (3) (through the algorithm of [27]), and we solve Eq. (1) for the velocities:

$$\boldsymbol{U} - \boldsymbol{U}^{\infty} = \boldsymbol{R}_{\mathrm{FU}}^{-1} \cdot (\boldsymbol{R}_{\mathrm{FE}} : \boldsymbol{E}^{\infty} + \boldsymbol{F}_{\mathrm{C}} + \boldsymbol{F}_{\mathrm{R}} + \boldsymbol{F}_{\mathrm{B}}). \quad (4)$$

Results We first show example results obtained for the "pure" Brownian case without repulsive forces, i.e., $F^* = 0$. We show in Fig. 2 that the frictional contacts significantly modify the high Pe dynamics. In this figure we compare the relative viscosity η_r at a volume fraction $\phi = 0.45$ obtained with our simulation using a friction coefficient $\mu = 1$ with the result obtained using Stokesian Dynamics (with particles not making contact) by Foss and Brady [18] as a function of Pe. There is very good agreement in the shear thinning regime at low Pe, where hydrodynamics and Brownian forces are dominant. At high Pe, however, where Stokesian Dynamics shows a very mild increase of the viscosity, our simulation shows a significant thickening that is due to contact stresses arising from the building up of a contact network. The hydrodynamic contribution in our simulation does not thicken at high Pe as predicted theoretically [36] for hydrodynamically-interacting hard spheres due to the lubrication cutoff, and instead becomes almost shear rate independent.

The volume fraction dependence of the thickening due to the frictional contacts is shown in Fig. 3. We are able to obtain both continuous shear thickening for $\phi \leq 0.55$ and discontinuous shear thickening for the highest volume fractions $\phi > 0.55$. The thickening is seen above an onset stress $\sigma_{\rm on} \approx 5k_{\rm B}T/a^3$. This shows that the shear-induced friction mechanism introduced to explain the thickening of non-colloidal suspensions [8–11, 13] extends to the colloidal case, giving the same qualitative rheology. The values of the onset stress obtained experimentally are typically of order $\sigma_{\rm on} \approx 100k_{\rm B}T/a^3$, however [26, 37, 38], which is substantially larger than the

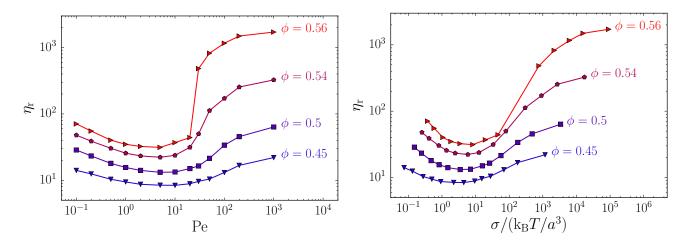


FIG. 3. Relative viscosity η_r as a function of the Péclet number Pe (left) and as a function of the reduced shear stress (right) for a Brownian suspension of hard frictional spheres at several volume fractions $0.45 \le \phi \le 0.56$.

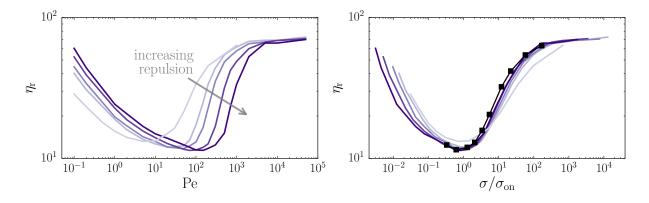


FIG. 4. Left: The effect of the repulsion amplitude F^* on the rheology of a colloidal suspension for $\phi = 0.5$, for several values $F^* = 0, 10^3 k_{\rm B} T/a, 2 \times 10^3 k_{\rm B} T/a, 5 \times 10^3 k_{\rm B} T/a$ and $10^4 k_{\rm B} T/a$ from light to dark color. The value of F^* essentially influences the onset stress of thickening: increasing F^* delays the thickening. As F^* increases, the shear thinning regime is extended and the minimum value of the viscosity decreases slightly. Right: The effect of both the Brownian forces and the repulsive force can be summed up by plotting the relative viscosity as a function of the stress rescaled by the onset stress $\sigma_{\rm on} = 5k_{\rm B}T/a^3 + 0.01F^*/a^2$. This collapse of the data extends to the non-Brownian purely repulsive case (in black squares), for which $\sigma_{\rm on} = 0.01F^*/a^2$.

value of about $5k_{\rm B}T/a^3$ found in our $F^* = 0$ simulation. This can be understood as our simulation missing a repulsive force that arises from the suspension "stabilization" in the experiments.

We first look at the effect of the repulsive force on the thickening of the colloidal suspension. The relative viscosity curves for different values of F^* are shown in the left panel of Fig. 4 for $\phi = 0.5$. The main effect of the repulsion is, as expected, to push the onset of thickening to higher stresses. The relative viscosity in the thickened state is unaffected by the value of F^* , as in this regime the repulsive force can be neglected relative to the hydrodynamic and contact forces. Note that the slope of the shear thinning is also the same for all of the simulated F^* . In the right panel of Fig. 4, we show that the onset stress is approximately $\sigma_{\rm on} \approx 5k_{\rm B}T/a^3 +$ $0.01F^*/a^2$. Thus, to a good approximation the effects of Brownian and repulsive forces on shear thickening can be combined in a simple additive manner. In this regard, the Brownian forces have an effect that is virtually identical to that of a potential repulsive force.

Besides F^* , our repulsive force contains another free parameter, the force decay length λ . As we show in Fig. 5, λ essentially controls (in conjunction with the Brownian motion) the strength of the shear thinning at low Pe. Increasing λ , i.e., increasing the distance over which the repulsive force decays, makes the shear thinning more pronounced. This can be qualitatively understood: when $\lambda \to 0$, the repulsive force disappears, and only the shear thinning due to the Brownian motion remains.

We use simulations to assess the appropriate repulsive force to capture the behavior seen in experiment. We fo-

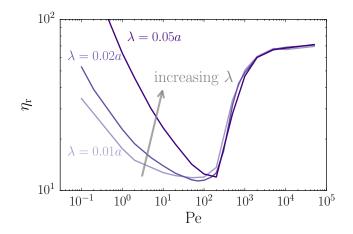


FIG. 5. The effect of the repulsion range λ on the rheology of a colloidal suspension for $\phi = 0.5$, from $\lambda/a = 0.01$ to $\lambda/a = 0.05$, from light to dark color. When λ increases, the low shear rate viscosity increases, and as a consequence the shear thinning regime becomes more pronounced. The high shear rate rheology is unaffected by a change of λ .

cus here on the recent data by Cwalina and Wagner [26], which include measurements of the shear stress and normal stress differences for a suspension of silica beads with radius a = 260 nm in a low molecular weight polyethylene glycol (PEG) Newtonian suspending fluid at T = 300 K. The particles are coated with octadecane chains to provide steric stabilization [39]. The short range van der Waals attraction is also reduced by index matching between particles and solvent.

We obtained the best comparison with the results of Cwalina and Wagner [26] by setting $\mu = 1, F^* =$ $5 \times 10^3 k_{\rm B} T/a$ and $\lambda = 0.02a$, as shown in Fig.6. The agreement with the experimental data for the relative viscosity is excellent. The second normal stress difference N_2 also shows a very good agreement with the experimental data, being negative for all volume fractions; $-N_2/\sigma$ is in the range 0.15–0.4 for all Pe, as shown in Fig. 7, consistent with the behavior for non-Brownian suspensions [11]. Rather surprisingly, given the agreement for both η_r and N_2 , N_1 disagrees substantively between our simulations and these experiments. In the experiments, $N_1 < 0$, as predicted based on hydrodynamic force dominance [40]. Our simulations find weaker negative N_1 for the lower volume fractions presented ($\phi = 0.50$ and 0.53), while for $\phi = 0.55$, $N_1 > 0$. We note that Lootens et al. [41] observed a similar change in sign of N_1 at the shear thickening transition. The parameters used in the simulations can be translated into SI units using the experimental parameters, with an inferred repulsive force at contact of $F^* \approx 79 \,\mathrm{pN}$ and a repulsion range of $\lambda \approx 5.2 \,\mathrm{nm}$, which is to be compared to the thickness of the stabilizing polymer comb estimated to be 15 nm to 20 nm from the structure factor measured by neutron scattering [39]. The volume fractions used in the simu-

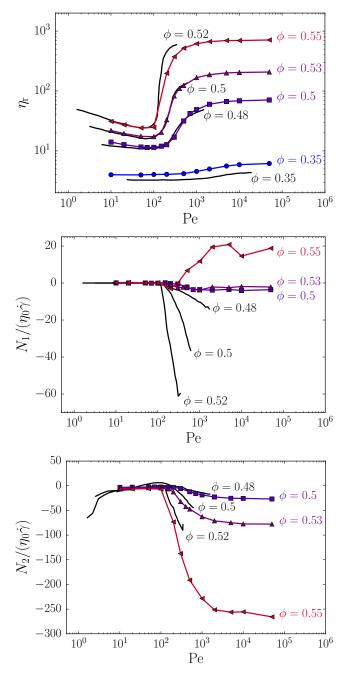


FIG. 6. Comparison with experimental data from Cwalina and Wagner [26] (black lines) for the relative shear viscosity (top), second (center) and first (bottom) normal stress difference viscosities as functions of the Péclet number. Simulation results (colored lines and symbols) are obtained with a repulsive force at contact $F^* = 5 \times 10^3 k_B T/a$ and a repulsion range $\lambda = 0.02a$.

lations to get the best agreement with experiments are always higher than the experimental ones. This might be attributed to the higher polydispersity used in the simulations, which lowers the viscosity at a given volume fraction.

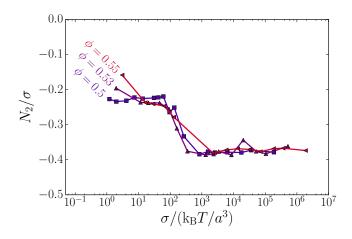


FIG. 7. Second normal stress difference N_2 normalized by the shear stress as a function of the shear stress for several volume fractions ϕ for the same conditions as in Fig. 6.

Discussion Our simulation results suggest that the shear thickening of a dense suspension is fundamentally the same phenomenon for particles from $\mathcal{O}(10\,\mathrm{nm})$ to $\mathcal{O}(100\,\mu\text{m})$. Abrupt or discontinuous shear thickening occurs in suspensions close to jamming; as such, it is a geometric rather than a hydrodynamic phenomenon. (Hydrodynamics has been shown to provide a basis for weak continuous shear thickening in dilute [36] as well as concentrated [17, 18] suspensions.) It depends crucially on the existence of a mechanism preventing contacts at small stresses, such as Brownian motion in a purely colloidal suspension. Interestingly, for understanding the qualitative rheological behavior, the Brownian force can be thought of as a potential repulsive force. A comparison between our numerical results and experimental data [26] shows that in actual suspensions the repulsive effect of the Brownian force adds to an actual potential repulsive force. This analogy between Brownian force and repulsive force is not restricted to the thickening regime and has been proposed for suspensions at equilibrium [42] and, recently, in the shear thinning regime [43]. Our work supports the view that a theoretical modeling of shear thickening should be centered on a framework common to Brownian and non-Brownian systems [44]. e.g., a geometric description [45, 46] including a stressinduced friction mechanism.

ACKNOWLEDGMENTS

Our code makes use of the CHOLMOD library by Tim Davis (https://www.cise.ufl.edu/research/sparse/ cholmod/) for direct Cholesky factorization of the sparse resistance matrix. This research was supported in part by a grant of computer time from the City University of New York High Performance Computing Center under NSF Grants CNS-0855217, CNS-0958379, and ACI-1126113. J. F. M. was supported in part by NSF PREM (DMR 0934206).

- * Current address: Department of Applied Mathematics and Theoretical Physics, Centre for Mathematical Sciences, University of Cambridge, Cambridge CB3 0WA, United Kingdom
- J. J. Stickel and R. L. Powell, Annu. Rev. Fluid Mech. 37, 129 (2005).
- [2] R. G. Larson, The structure and rheology of complex fluids (Oxford University Press, New York & Oxford, 1999).
- [3] H. A. Barnes, J. Rheol. **33**, 329 (1989).
- [4] E. Brown and H. M. Jaeger, Rep. Prog. Phys. 77, 046602 (2014).
- [5] T. Dbouk, L. Lobry, and E. Lemaire, J. Fluid Mech. 715, 239 (2013).
- [6] E. Brown and H. M. Jaeger, Phys. Rev. Lett. 103, 086001 (2009).
- [7] E. Brown and H. M. Jaeger, J. Rheol. 56, 875 (2012).
- [8] N. Fernandez, R. Mani, D. Rinaldi, D. Kadau, M. Mosquet, H. Lombois-Burger, J. Cayer-Barrioz, H. J. Herrmann, N. D. Spencer, and L. Isa, Phys. Rev. Lett. 111, 108301 (2013).
- [9] R. Seto, R. Mari, J. F. Morris, and M. M. Denn, Phys. Rev. Lett. **111**, 218301 (2013).
- [10] C. Heussinger, Phys. Rev. E 88, 050201(R) (2013).
- [11] R. Mari, R. Seto, J. F. Morris, and M. M. Denn, J. Rheol. 58, 1693 (2014).
- [12] R. Mari, R. Seto, J. F. Morris, and M. M. Denn, Physical Review E 91, 052302 (2015).
- [13] M. E. Cates and M. Wyart, Rheologica Acta, 1 (2014).
- [14] J. N. Israelachvili, *Intermolecular and surface forces* (Academic Press, 2011).
- [15] C. P. Royall, W. C. K. Poon, and E. R. Weeks, Soft Matter 9, 17 (2013).
- [16] J. F. Brady and G. Bossis, J. Fluid Mech. 155, 105 (1985).
- [17] T. N. Phung, J. F. Brady, and G. Bossis, J. Fluid Mech. 313, 181 (1996).
- [18] D. R. Foss and J. F. Brady, J. Fluid Mech. 407, 167 (2000).
- [19] W. B. Russel, D. A. Saville, and W. R. Schowalter, *Colloidal Dispersions* (Cambridge University Press, 1992).
- [20] A. Cavagna, Phys. Rep. **476**, 51 (2009).
- [21] P. N. Pusey and W. van Megen, Nature **320**, 340 (1986).
- [22] G. Brambilla, D. El Masri, M. Pierno, L. Berthier, L. Cipelletti, G. Petekidis, and A. B. Schofield, Phys. Rev. Lett. **102**, 085703 (2009).
- [23] W. B. Russel, N. J. Wagner, and J. Mewis, J. Rheol. 57, 1555 (2013).
- [24] J. Hansen and I. McDonald, *Theory of simple liquids* (Academic Press (New York), 2006).
- [25] M. Wyart and M. E. Cates, Phys. Rev. Lett. 112, 098302 (2014).
- [26] C. D. Cwalina and N. J. Wagner, J. Rheol. 58, 949 (2014).
- [27] R. C. Ball and J. R. Melrose, Phys. A 247, 444 (1997).
- [28] H. M. Laun, J. Non-Newtonian Fluid Mech. 54, 87 (1994).

- [29] G. V. Franks, Z. Zhou, N. J. Duin, and D. V. Boger, J. Rheol. 44, 759 (2000).
- [30] J. M. Deutch and I. Oppenheim, J. Chem. Phys. 54, 3547 (1971).
- [31] D. L. Ermak and J. A. McCammon, J. Chem. Phys. 69, 1352 (1978).
- [32] G. Bossis and J. F. Brady, J. Chem. Phys. 87, 5437 (1987).
- [33] N. G. V. Kampen, Stochastic Processes in Physics and Chemistry (Elsevier, 1992).
- [34] One can find the same result, starting from the underdamped Langevin equation, by integrating the equation over a time step Δt much larger than the inertial time scale $\tau_{\rm d} = m/(\eta_0 a)$ (where *m* is the characteristic mass of a colloid) but much smaller than a^2/D or $\dot{\gamma}^{-1}$ and then taking the $\tau_{\rm d} \to 0$ limit [31, 47, 48].
- [35] A. W. C. Lau and T. C. Lubensky, Phys. Rev. E 76, 011123 (2007).
- [36] J. F. Brady and J. F. Morris, J. Fluid Mech. 348, 103 (1997).
- [37] H. M. Laun, Angew. Makromol. Chem. 123, 335 (1984).
- [38] R. G. Egres, The effect of particle anisotropy on the rheology and microstructure of concentrated colloidal sus-

pensions through the shear thickening transition, Ph.D. thesis, University of Delaware (2005).

- [39] D. P. Kalman, Microstructure and rheology of concentrated suspensions of near hard-sphere colloids, Ph.D. thesis, University of Delaware (2010).
- [40] J. F. Morris and F. Boulay, J. Rheol. 43, 1213 (1999).
- [41] D. Lootens, H. van Damme, Y. Hémar, and P. Hébraud, Phys. Rev. Lett. 95, 268302 (2005).
- [42] C. Brito and M. Wyart, Europhys. Lett. 76, 149 (2006).
- [43] M. Trulsson, M. Bouzid, J. Kurchan, E. Clément, P. Claudin, and B. Andreotti, Europhys. Lett. 111, 18001 (2015).
- [44] B. M. Guy, M. Hermes, and W. C. K. Poon, Phys. Rev. Lett. 115, 088304 (2015).
- [45] E. Lerner, G. Düring, and M. Wyart, Proc. Natl. Acad. Sci. USA **109**, 4798 (2012).
- [46] E. DeGiuli, G. Düring, E. Lerner, and M. Wyart, Phys. Rev. E 91, 062206 (2015).
- [47] J. F. Brady and G. Bossis, Ann. Rev. Fluid Mech. 20, 111 (1988).
- [48] P. S. Grassia, E. J. Hinch, and L. C. Nitsche, J. Fluid Mech. 282, 373 (1995).