

Topical Review

Light sterile neutrinos¹

S Gariazzo^{1,2}, C Giunti², M Laveder^{3,4}, Y F Li⁵, E M Zavanin^{1,2,6}

¹ Department of Physics, University of Torino, Via P. Giuria 1, I-10125 Torino, Italy

² INFN, Sezione di Torino, Via P. Giuria 1, I-10125 Torino, Italy

³ Dipartimento di Fisica e Astronomia “G. Galilei”, Università di Padova, Italy

⁴ INFN, Sezione di Padova, Via F. Marzolo 8, I-35131 Padova, Italy

⁵ Institute of High Energy Physics, Chinese Academy of Sciences, Beijing 100049, China

⁶ Instituto de Física Gleb Wataghin, Universidade Estadual de Campinas - UNICAMP, Rua Sérgio Buarque de Holanda 777, 13083-859 Campinas SP Brazil

E-mail: gariazzo@to.infn.it, giunti@to.infn.it, laveder@pd.infn.it, liyufeng@ihep.ac.cn, zavanin@gmail.com

Abstract. The theory and phenomenology of light sterile neutrinos at the eV mass scale is reviewed. The reactor, Gallium and LSND anomalies are briefly described and interpreted as indications of the existence of short-baseline oscillations which require the existence of light sterile neutrinos. The global fits of short-baseline oscillation data in 3+1 and 3+2 schemes are discussed, together with the implications for β -decay and neutrinoless double- β decay. The cosmological effects of light sterile neutrinos are briefly reviewed and the implications of existing cosmological data are discussed. The review concludes with a summary of future perspectives.

PACS numbers: 14.60.Pq, 14.60.Lm, 14.60.St, 98.80.-k

1. Introduction

The possible existence of sterile neutrinos [1], which do not have the standard weak interactions of the three active neutrinos ν_e , ν_μ , and ν_τ , is currently a hot topic of theoretical and experimental research which could provide valuable information on the physics beyond the Standard Model (see Refs. [2–20]).

Sterile neutrinos are singlets of the Standard Model gauge symmetries which can couple to the active neutrinos through the Lagrangian mass term. In practice there are bounds on the active-sterile mixing, but there is no bound on the number of sterile neutrinos and on their mass scales. Therefore the existence of sterile neutrinos is investigated at different mass scales. This review is devoted to the discussion of

¹ This review is dedicated to the memory of Hai-Wei Long, our dear friend and collaborator, who passed away on 29 May 2015. He was an exceptionally kind person and an enthusiastic physicist. We deeply miss him.

sterile neutrinos at the eV scale, which can explain the anomalies found in some short-baseline neutrino oscillation experiments (discussed in details in Section 3). However, it is important to remind that there are other very interesting possibilities which are under study: very light sterile neutrinos at a mass scale smaller than 0.1 eV, which could affect the oscillations of solar [21–23] and reactor [24–28] neutrinos; sterile neutrinos at the keV scale, which could constitute warm dark matter according to the Neutrino Minimal Standard Model (ν MSM) [29–33] (see also the reviews in Refs. [8, 9, 18, 19]); sterile neutrinos at the electroweak scale [34, 35] or above it [35, 36], whose effects may be seen at LHC and other high-energy colliders. Let us also note that there are several interesting models with sterile neutrinos at different mass scales [37–52].

The plan of this review is as follows. In Section 2 we introduce the main theoretical aspects of neutrino mixing and oscillations in the extensions of standard three-neutrino (3ν) mixing with light sterile neutrinos. In Section 3 we summarize the three experimental indications in favor of short-baseline neutrino oscillations which require the existence of sterile neutrinos: the reactor, Gallium and LSND anomalies. In Section 4 we discuss the global fits of short-baseline neutrino oscillation data in the framework of the simplest mixing schemes with one or two sterile neutrinos at the eV scale. In Sections 5 and 6 we review the effects of eV-scale massive neutrinos in β decay and neutrinoless double- β decay and in cosmology. Finally, in Section 7 we present our conclusions and our view of the perspectives of the search for eV-scale sterile neutrinos.

2. Neutrino mixing and short-baseline oscillations

The Standard Model of electroweak interactions [53–55] based on the $SU(2)_L \times U(1)_Y$ gauge symmetry is a superb theory which can explain the majority of terrestrial experimental observations. However, it does not account for neutrino masses, whose existence have been proved without doubt by the measurement of neutrino oscillations in solar, atmospheric and long-baseline neutrino oscillation experiments (see Refs. [17, 56–60]). The simplest way to extend the Standard Model in order to take into account neutrino masses is through the introduction of $SU(2)_L \times U(1)_Y$ singlet fields which are traditionally called “right-handed neutrino” fields or “sterile neutrino” fields. The adjective “right-handed” indicates that they do not belong to $SU(2)_L$ left-handed multiplets. Therefore, they are “sterile”, because they do not have Standard Model weak interactions. Moreover, assuming that they have zero hypercharge², they are neutral and can be called “neutrino” fields. Many models which extend the Standard Model include these right-handed sterile neutrino fields (see Refs. [3, 8, 12, 18, 63, 64]). In the following we consider the general theory of neutrino mixing in which we have the three standard active left-handed flavor neutrino fields ν_{eL} , $\nu_{\mu L}$, $\nu_{\tau L}$ and N_s sterile right-handed flavor neutrino fields $\nu_{s_1 R}$, \dots , $\nu_{N_s R}$. The most general Lagrangian mass term which can be written with these fields is (the superscript “(F)” indicates the flavor

² We do not consider here the exotic possibility of a small nonzero hypercharge of the right-handed neutrino fields, which would imply that neutrinos are Dirac and millicharged particles (see Refs. [61, 62]).

basis)

$$\mathcal{L}_{\text{mass}} = \frac{1}{2} \nu_L^{(\text{F})T} \mathcal{C}^\dagger M \nu_L^{(\text{F})} + \text{H.c.}, \quad (1)$$

where (the superscripts “(a)” and “(s)” indicate, respectively, the column matrices of active and sterile neutrino fields)

$$\nu_L^{(\text{F})} = \begin{pmatrix} \nu_L^{(\text{a})} \\ \nu_R^{(\text{s})c} \end{pmatrix}, \quad \nu_L^{(\text{a})} = \begin{pmatrix} \nu_{eL} \\ \nu_{\mu L} \\ \nu_{\tau L} \end{pmatrix}, \quad \nu_R^{(\text{s})c} = \begin{pmatrix} \nu_{s_1 R}^c \\ \vdots \\ \nu_{s_{N_s} R}^c \end{pmatrix}, \quad (2)$$

and \mathcal{C} is the unitary charge-conjugation matrix³, such that $\mathcal{C} \gamma_\mu^T \mathcal{C}^{-1} = -\gamma_\mu$ and $\mathcal{C}^T = -\mathcal{C}$. For any field ψ the charge-conjugated field ψ^c is given by $\psi^c = \mathcal{C} \bar{\psi}^T$ and charge conjugation transforms the chirality of a field (e.g. ψ_R^c is left-handed). In general, M is a complex symmetric mass matrix, which can be diagonalized with the unitary transformation (the superscript “(M)” indicates the mass basis)

$$\nu_L^{(\text{F})} = \mathcal{U} \nu_L^{(\text{M})}, \quad \text{with} \quad \nu_L^{(\text{M})} = \begin{pmatrix} \nu_{1L} \\ \vdots \\ \nu_{NL} \end{pmatrix}, \quad (3)$$

where $N = 3 + N_s$ is the total number of neutrino fields. The matrix \mathcal{U} is a $N \times N$ unitary matrix such that

$$\mathcal{U}^T M \mathcal{U} = \text{diag}(m_1, \dots, m_N), \quad (4)$$

with real and positive masses m_1, \dots, m_N (see Refs. [56, 65]). The Lagrangian mass term (1) becomes

$$\mathcal{L}_{\text{mass}} = \frac{1}{2} \sum_{k=1}^N m_k \nu_{kL}^T \mathcal{C}^\dagger \nu_{kL} + \text{H.c.} = -\frac{1}{2} \sum_{k=1}^N m_k \overline{\nu_{kL}^c} \nu_{kL} + \text{H.c.} = -\frac{1}{2} \sum_{k=1}^N m_k \overline{\nu_k} \nu_k, \quad (5)$$

with the massive Majorana neutrino fields $\nu_k = \nu_{kL} + \nu_{kL}^c$ which satisfy the Majorana constraint $\nu_k = \nu_k^c$. Hence, in the general case of active-sterile neutrino mixing the massive neutrinos are Majorana particles⁴.

The physical effects of the unitary transformation (3) are due to the non-invariance of the weak interaction Lagrangian. Let us first consider the leptonic charged-current weak interaction Lagrangian. In the flavor basis where the mass matrix of the charged leptons $\ell_e \equiv e$, $\ell_\mu \equiv \mu$, $\ell_\tau \equiv \tau$, is diagonal, we have

$$\mathcal{L}_{\text{CC}} = -\frac{g}{\sqrt{2}} \sum_{\alpha=e,\mu,\tau} \overline{\ell_{\alpha L}} \gamma^\rho \nu_{\alpha L} W_\rho^\dagger + \text{H.c.} = -\frac{g}{\sqrt{2}} \sum_{k=1}^N \sum_{\alpha=e,\mu,\tau} \overline{\ell_{\alpha L}} \gamma^\rho \mathcal{U}_{\alpha k} \nu_{kL} W_\rho^\dagger + \text{H.c.} \quad (6)$$

³ We use the notations and conventions in Ref. [56].

⁴ However, it is not excluded that the mixing is such that there are pairs of Majorana neutrino fields with exactly the same mass which form Dirac neutrino fields.

It is convenient to write \mathcal{L}_{CC} in the following matrix form

$$\mathcal{L}_{\text{CC}} = -\frac{g}{\sqrt{2}}\bar{\ell}_L\gamma^\rho\nu_L^{(\text{a})}W_\rho^\dagger + \text{H.c.} = -\frac{g}{\sqrt{2}}\bar{\ell}_L\gamma^\rho U\nu_L^{(\text{M})}W_\rho^\dagger + \text{H.c.}, \quad (7)$$

with

$$\ell_L = \begin{pmatrix} e \\ \mu \\ \tau \end{pmatrix}, \quad \nu_L^{(\text{a})} = U\nu_L^{(\text{M})} \quad \text{and} \quad U = \mathcal{U}|_{3 \times N}. \quad (8)$$

The mixing matrix U is a $3 \times N$ rectangular matrix formed by the first three rows of \mathcal{U} . Therefore, the number of physical mixing parameters is smaller than the number necessary to parameterize the unitary matrix \mathcal{U} . This is due to the arbitrariness of the mixing in the sterile sector, which does not affect weak interactions. A careful analysis (see Ref. [56]) shows that the $3 \times N$ mixing matrix U can be parameterized in terms of $3 + 3N_s$ mixing angles and $3 + 3N_s$ physical phases, of which $1 + 2N_s$ are Dirac phases and $N - 1$ are Majorana phases. For such parameterization, it is convenient to use the scheme

$$U = \left[\left(\prod_{a=1}^3 \prod_{b=4}^N W^{ab} \right) R^{23} W^{13} R^{12} \right]_{3 \times N} \text{diag}(1, e^{i\lambda_{21}}, \dots, e^{i\lambda_{N1}}). \quad (9)$$

The unitary $N \times N$ matrix $W^{ab} = W^{ab}(\theta_{ab}, \eta_{ab})$ represents a complex rotation in the a - b plane by a mixing angle θ_{ab} and a Dirac phase η_{ab} . Its components are

$$[W^{ab}(\vartheta_{ab}, \eta_{ab})]_{rs} = \delta_{rs} + (c_{ab} - 1)(\delta_{ra}\delta_{sa} + \delta_{rb}\delta_{sb}) + s_{ab}(e^{i\eta_{ab}}\delta_{ra}\delta_{sb} - e^{-i\eta_{ab}}\delta_{rb}\delta_{sa}), \quad (10)$$

where $c_{ab} \equiv \cos \vartheta_{ab}$ and $s_{ab} \equiv \sin \vartheta_{ab}$. The order of the product of W^{ab} matrices in Eq. (9) is arbitrary. The orthogonal matrix $R^{ab} = W^{ab}(\theta_{ab}, 0)$ represents a real rotation in the a - b plane. The square brackets with subscript $3 \times N$ indicate that the enclosed $N \times N$ matrix is truncated to the first three rows. The Majorana phases $\lambda_{21}, \dots, \lambda_{N1}$, which are physical only if massive neutrinos are Majorana particles, are collected in a diagonal matrix on the right⁵. Moreover, not all the phases η_{ab} in the product of W^{ab} matrices in Eq. (9) are physical, but one can eliminate an unphysical phase for each value of the index $b = 4, \dots, N$ (see Ref. [56]).

The scheme (9) has the advantage that in the limit of vanishing active-sterile mixing the mixing matrix reduces to the three-neutrino (3ν) mixing matrix in the standard parameterization

$$\begin{aligned} U^{(3\nu)} &= [R^{23}W^{13}R^{12}]_{3 \times 3} \text{diag}(1, e^{i\lambda_{21}}, e^{i\lambda_{31}}) \\ &= \begin{pmatrix} c_{12}c_{13} & s_{12}c_{13} & s_{13}e^{-i\eta_{13}} \\ -s_{12}c_{23} - c_{12}s_{23}s_{13}e^{i\eta_{13}} & c_{12}c_{23} - s_{12}s_{23}s_{13}e^{i\eta_{13}} & s_{23}c_{13} \\ s_{12}s_{23} - c_{12}c_{23}s_{13}e^{i\eta_{13}} & -c_{12}s_{23} - s_{12}c_{23}s_{13}e^{i\eta_{13}} & c_{23}c_{13} \end{pmatrix} \begin{pmatrix} 1 & 0 & 0 \\ 0 & e^{i\lambda_{21}} & 0 \\ 0 & 0 & e^{i\lambda_{31}} \end{pmatrix}. \end{aligned} \quad (11)$$

⁵ It is possible to choose any other diagonal matrix with $N - 1$ phases, as for example $\text{diag}(e^{i\lambda_{12}}, 1, e^{i\lambda_{32}}, \dots, e^{i\lambda_{N2}})$, etc.

It is convenient to choose in Eq. (9) the order of the real or complex rotations for each index $b \geq 4$ such that the rotations in the 3- b , 2- b and 1- b planes are ordered from left to right. In this way, the first two lines, which are relevant for the study of the oscillations of the experimentally more accessible flavor neutrinos ν_e and ν_μ , are independent of the mixing angles and Dirac phases corresponding to the rotations in all the 3- b planes for $b \geq 4$. Moreover, the first line, which is relevant for the study of ν_e disappearance, is independent also of the mixing angles and Dirac phases corresponding to the rotations in the 2- b planes for $b \geq 3$. For example, one can choose

$$U = [W^{3N} R^{2N} W^{1N} \dots W^{34} R^{24} W^{14} R^{23} W^{13} R^{12}]_{3 \times N} \text{diag}(1, e^{i\lambda_{21}}, \dots, e^{i\lambda_{N1}}), \quad (12)$$

or

$$U = [W^{3N} \dots W^{34} W^{2N} \dots W^{24} R^{1N} \dots R^{14} R^{23} W^{13} R^{12}]_{3 \times N} \text{diag}(1, e^{i\lambda_{21}}, \dots, e^{i\lambda_{N1}}). \quad (13)$$

Let us now consider the neutrino neutral-current Lagrangian

$$\mathcal{L}_{\text{NC}} = -\frac{g}{2 \cos \vartheta_W} \overline{\nu_L^{(a)}} \gamma^\rho \nu_L^{(a)} Z_\rho = -\frac{g}{2 \cos \vartheta_W} \overline{\nu_L^{(M)}} \gamma^\rho U^\dagger U \nu_L^{(M)} Z_\rho. \quad (14)$$

Since the rectangular $3 \times N$ mixing matrix U is formed by the first three rows of the unitary matrix \mathcal{U} , we have

$$UU^\dagger = \mathbf{1}_{3 \times 3}, \quad \text{but} \quad U^\dagger U \neq \mathbf{1}_{N \times N}. \quad (15)$$

Therefore, the GIM mechanism [66] does not work in neutral-current weak interactions [67] and it is possible to have neutral-current transitions among different massive neutrinos⁶.

The introduction of sterile neutrinos is allowed by the fact that it has no effect or small effects⁷ on the effective number of active neutrinos which contributes to the decay of the Z -boson. This number has been determined with high precision to be close to three by the LEP experiments [72]:

$$N_\nu^{(Z)} = 2.9840 \pm 0.0082. \quad (16)$$

In this review we will consider sterile neutrinos at the eV scale, for which $N_\nu^{(Z)}$ is given by [70, 71]

$$N_\nu^{(Z)} = \sum_{j,k=1}^N \left| \sum_{\alpha=e,\mu,\tau} U_{\alpha j}^* U_{\alpha k} \right|^2 = 3. \quad (17)$$

Hence, there is no constraint on the number and mixing of these light sterile neutrinos from the high-precision LEP measurement of $N_\nu^{(Z)}$.

⁶ This is a special case of the general theorem that the weak leptonic neutral current is nondiagonal in the mass basis if the leptons of a given charge and chirality have different weak isospins [68].

⁷ Sterile neutrinos at mass scales larger than the muon mass affect the determination of the Fermi constant G_F through muon decay [69]. Those at mass scales larger than $m_Z/2$ can induce a kinematical suppression of $N_\nu^{(Z)}$ [70, 71].

parameter	mass order	best fit	1σ range	2σ range	3σ range
$\Delta m_{\text{SOL}}^2/10^{-5} \text{ eV}^2$		7.54	7.32 – 7.80	7.15 – 8.00	6.99 – 8.18
$\sin^2 \vartheta_{12}/10^{-1}$		3.08	2.91 – 3.25	2.75 – 3.42	2.59 – 3.59
$\Delta m_{\text{ATM}}^2/10^{-3} \text{ eV}^2$	NO	2.43	2.37 – 2.49	2.30 – 2.55	2.23 – 2.61
	IO	2.38	2.32 – 2.44	2.25 – 2.50	2.19 – 2.56
$\sin^2 \vartheta_{23}/10^{-1}$	NO	4.37	4.14 – 4.70	3.93 – 5.52	3.74 – 6.26
	IO	4.55	4.24 – 5.94	4.00 – 6.20	3.80 – 6.41
$\sin^2 \vartheta_{13}/10^{-2}$	NO	2.34	2.15 – 2.54	1.95 – 2.74	1.76 – 2.95
	IO	2.40	2.18 – 2.59	1.98 – 2.79	1.78 – 2.98

Table 1. Values of the neutrino mixing parameters obtained in Ref. [73] with a global analysis of neutrino oscillation data in the framework of three-neutrino mixing with the normal ordering (NO) and the inverted ordering (IO).

The measurements of neutrino oscillations in solar, reactor and accelerator experiments determined the existence of two squared-mass differences: the solar and atmospheric squared-mass differences

$$\Delta m_{\text{SOL}}^2 \simeq 7.5 \times 10^{-5} \text{ eV}^2, \quad \Delta m_{\text{ATM}}^2 \simeq 2.4 \times 10^{-3} \text{ eV}^2. \quad (18)$$

It is convenient to label the three light neutrino masses according to the convention

$$\Delta m_{\text{SOL}}^2 = \Delta m_{21}^2 \ll \Delta m_{\text{ATM}}^2 = \frac{1}{2} |\Delta m_{31}^2 + \Delta m_{32}^2|, \quad (19)$$

with $\Delta m_{jk}^2 = m_j^2 - m_k^2$. The absolute value in the definition of Δm_{ATM}^2 is necessary, because there are two possible orderings of the neutrino masses: the normal ordering (NO) with $m_1 < m_2 < m_3$ and $\Delta m_{31}^2, \Delta m_{32}^2 > 0$; the inverted ordering (IO) with $m_3 < m_1 < m_2$ and $\Delta m_{31}^2, \Delta m_{32}^2 < 0$.

Table 1 shows the results of the determination of the 3ν mixing parameters obtained in Ref. [73] from a global fit of neutrino oscillation data (see also Refs. [74, 75]). The largest uncertainty is that of ϑ_{23} , which is known to be close to maximal ($\pi/4$), but it is not known if it is smaller or larger than $\pi/4$. For the Dirac CP-violating phase η_{13} , there is an indication in favor of $\eta_{13} \approx 3\pi/2$, which would give maximal CP violation, but at 3σ all the values of η_{13} are allowed, including the CP-conserving values $\eta_{13} = 0, \pi$.

The standard framework of 3ν mixing can be extended with the introduction of non-standard massive neutrinos only if their mixing with the active neutrinos is sufficiently small in order not to spoil the successful 3ν mixing explanation of solar, atmospheric and long-baseline neutrino oscillation measurements discussed above. In other words, the non-standard massive neutrinos must be mostly sterile, i.e.

$$|U_{\alpha k}|^2 \ll 1 \quad (\alpha = e, \mu, \tau; k = 4, \dots, N). \quad (20)$$

In the following we will always assume this constraint.

In this review we consider mainly the so-called 3+1 scheme in which there is a non-standard massive neutrino (mostly sterile) at the eV scale which generates a new squared-mass difference

$$\Delta m_{\text{SBL}}^2 \sim 1 \text{ eV}^2, \quad (21)$$

in order to explain the anomalies found in some short-baseline (SBL) neutrino oscillation experiments (see Section 3). We assume that the three standard massive neutrinos are much lighter than the eV scale. We will consider also the so-called 3+2 scheme in which there are two non-standard massive neutrinos (mostly sterile) at the eV scale and the 3+1+1 scheme in which there is a non-standard massive neutrino at the eV scale and another at a larger scale. We do not consider schemes in which Δm_{SBL}^2 is obtained with one or more very light (or massless) non-standard massive neutrinos and the three standard massive neutrinos have almost degenerate masses at the eV scale (e.g., the 1+3, 1+3+1 and 2+3 schemes), because this possibility is strongly disfavored by cosmological measurements [76] and by the experimental bound on neutrinoless double- β decay (assuming that massive neutrinos are Majorana particles; see Ref. [77]). Figure 1 shows a schematic illustration of the 3+1, 3+2 and 3+1+1 neutrino mixing schemes taking into account for each scheme the two possible mass orderings of the three lightest standard neutrinos. Let us emphasize that these mixing schemes must be considered as effective, in the sense that the existence of more non-standard massive neutrinos is allowed, as long as their mixing with the three active neutrinos is sufficiently small to be negligible in the analysis of the data of current experiments.

For the study of neutrino oscillations in vacuum it is convenient to use the following general expression of the probability of $\nu_{\alpha}^{(-)} \rightarrow \nu_{\beta}^{(-)}$ oscillations [78, 79]:

$$\begin{aligned} P_{\nu_{\alpha}^{(-)} \rightarrow \nu_{\beta}^{(-)}}^{(-)} = & \delta_{\alpha\beta} - 4 \sum_{k \neq p} |U_{\alpha k}|^2 (\delta_{\alpha\beta} - |U_{\beta k}|^2) \sin^2 \Delta_{kp} \\ & + 8 \sum_{\substack{j > k \\ j, k \neq p}} |U_{\alpha j} U_{\beta j} U_{\alpha k} U_{\beta k}| \sin \Delta_{kp} \sin \Delta_{jp} \cos(\Delta_{jk}^{(+)} - \eta_{\alpha\beta jk}), \end{aligned} \quad (22)$$

where

$$\Delta_{kp} = \frac{\Delta m_{kp}^2 L}{4E}, \quad \eta_{\alpha\beta jk} = \arg[U_{\alpha j}^* U_{\beta j} U_{\alpha k} U_{\beta k}^*], \quad (23)$$

and p is an arbitrary fixed index, which can be chosen in the most convenient way depending on the case under consideration. In the case of three-neutrino mixing, there is only one interference term in Eq. (22), because for any choice of p there is only one possibility for j and k such that $j > k$.

We are interested in the effective oscillation probabilities in short-baseline experiments, for which $\Delta_{21} \ll \Delta_{31} \ll 1$. Let us consider the general 3+ N_s case in

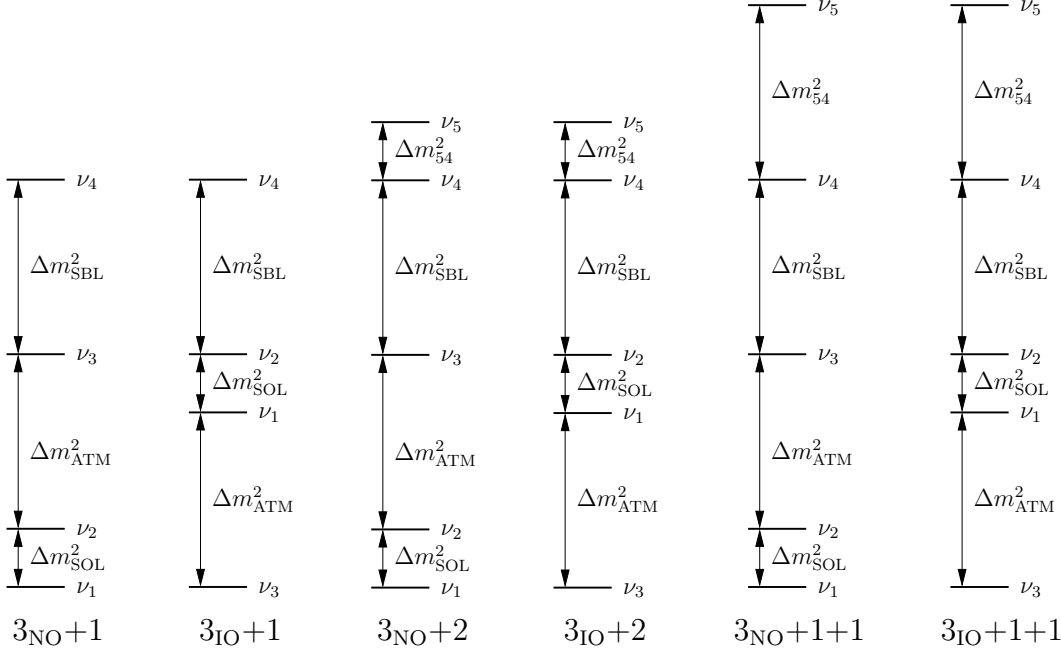


Figure 1. Schematic illustration of the 3+1, 3+2 and 3+1+1 neutrino mixing schemes taking into account for each scheme the two possible mass ordering, normal (NO) and inverted (IO), of the three lightest standard neutrinos. In the two 3+2 schemes $\Delta m_{54}^2 \approx \Delta m_{\text{SBL}}^2$, whereas in the two 3+1+1 schemes $\Delta m_{54}^2 \gg \Delta m_{\text{SBL}}^2$.

which $\Delta m_{k1}^2 \approx \Delta m_{\text{SBL}}^2$ and $\Delta_{k1} \approx 1$ for $k \geq 4$. Choosing $p = 1$ in Eq. (23), we obtain

$$P_{\nu_{\alpha}^{(-)} \rightarrow \nu_{\beta}^{(-)}}^{(\text{SBL})} \simeq \delta_{\alpha\beta} - 4 \sum_{k=4}^N |U_{\alpha k}|^2 (\delta_{\alpha\beta} - |U_{\beta k}|^2) \sin^2 \Delta_{k1} + 8 \sum_{k=4}^N \sum_{j=k+1}^N |U_{\alpha j} U_{\beta j} U_{\alpha k} U_{\beta k}| \sin \Delta_{k1} \sin \Delta_{j1} \cos(\Delta_{jk}^{(+)} - \eta_{\alpha\beta jk}). \quad (24)$$

Considering the survival probabilities of active neutrinos, let us define the effective amplitudes

$$\sin^2 2\vartheta_{\alpha\alpha}^{(k)} = 4|U_{\alpha k}|^2 (1 - |U_{\alpha k}|^2) \simeq 4|U_{\alpha k}|^2 \quad (\alpha = e, \mu, \tau; k \geq 4), \quad (25)$$

where we have taken into account the constraint in Eq. (20). Dropping the quadratically suppressed terms also in the survival probabilities, we obtain

$$P_{\nu_{\alpha}^{(-)} \rightarrow \nu_{\alpha}^{(-)}}^{(\text{SBL})} \simeq 1 - \sum_{k=4}^N \sin^2 2\vartheta_{\alpha\alpha}^{(k)} \sin^2 \Delta_{k1} \quad (\alpha = e, \mu, \tau). \quad (26)$$

Hence, each effective mixing angle $\vartheta_{\alpha\alpha}^{(k)}$ parameterizes the disappearance of $\nu_{\alpha}^{(-)}$ due to its mixing with $\nu_k^{(-)}$.

Let us now consider the probabilities of short-baseline $\nu_{\alpha}^{(-)} \rightarrow \nu_{\beta}^{(-)}$ transitions between two different active neutrinos or an active and a sterile neutrino. We define the transition

amplitudes

$$\sin^2 2\vartheta_{\alpha\beta}^{(k)} = 4|U_{\alpha k}|^2|U_{\beta k}|^2 \quad (\alpha \neq \beta; k \geq 4), \quad (27)$$

which allow us to write the transition probabilities as

$$\begin{aligned} P_{\nu_\alpha \rightarrow \nu_\beta}^{(\text{SBL})} &\simeq \sum_{k=4}^N \sin^2 2\vartheta_{\alpha\beta}^{(k)} \sin^2 \Delta_{k1} \\ &+ 2 \sum_{k=4}^N \sum_{j=k+1}^N \sin 2\vartheta_{\alpha\beta}^{(k)} \sin 2\vartheta_{\alpha\beta}^{(j)} \sin \Delta_{k1} \sin \Delta_{j1} \cos(\Delta_{jk}^{(+)} - \eta_{\alpha\beta jk}). \end{aligned} \quad (28)$$

From the first line one can see that each effective mixing angle $\vartheta_{\alpha\beta}^{(k)}$ parameterizes the amount of $\nu_\alpha^{(-)} \rightarrow \nu_\beta^{(-)}$ transitions due to the mixing of $\nu_\alpha^{(-)}$ and $\nu_\beta^{(-)}$ with $\nu_k^{(-)}$. The second line in Eq. (28) is the interference between the $\nu_k^{(-)}$ and $\nu_j^{(-)}$ contributions, which depends on the same effective mixing angles.

Considering now the transitions between two different active neutrinos, from Eqs. (25) and (27) one can see that for each value of $k \geq 4$ the transition amplitude $\sin 2\vartheta_{\alpha\beta}^{(k)}$ and the disappearance amplitudes $\sin 2\vartheta_{\alpha\alpha}^{(k)}$ and $\sin 2\vartheta_{\beta\beta}^{(k)}$ depend only on the elements in k^{th} column of the mixing matrix and are related by⁸ [82]

$$\sin^2 2\vartheta_{\alpha\beta}^{(k)} \simeq \frac{1}{4} \sin^2 2\vartheta_{\alpha\alpha}^{(k)} \sin^2 2\vartheta_{\beta\beta}^{(k)} \quad (\alpha = e, \mu, \tau). \quad (29)$$

This relation is very important, because it constrains the oscillation signals that can be observed in short-baseline appearance and disappearance experiments in any $3+N_s$ mixing scheme with sterile neutrinos. Its experimental test is crucial for the acceptance or rejection of these schemes. In particular, since both $\sin^2 2\vartheta_{\alpha\alpha}^{(k)}$ and $\sin^2 2\vartheta_{\beta\beta}^{(k)}$ are small for $\alpha, \beta = e, \mu, \tau$ the amplitudes of the short-baseline transition probabilities between active neutrinos are quadratically suppressed. We will see in Section 4 that the current short-baseline data have an appearance-disappearance tension due to the constraint in Eq. (29).

In the following part of this Section we discuss briefly the main peculiar characteristics of short-baseline oscillations in the cases of $3+1$, $3+2$ and $3+1+1$ neutrino mixing.

3+1 mixing. In the case of $3+1$ neutrino mixing [5,80,81,83], we have $\Delta m_{41}^2 = \Delta m_{\text{SBL}}^2$ and $\Delta_{41} \sim 1$ in short-baseline experiments. The transition and survival probabilities can be written as

$$P_{\nu_\alpha \rightarrow \nu_\beta}^{(\text{SBL})} \simeq \sin^2 2\vartheta_{\alpha\beta} \sin^2 \Delta_{41} \quad (\alpha \neq \beta), \quad P_{\nu_\alpha \rightarrow \nu_\alpha}^{(\text{SBL})} \simeq 1 - \sin^2 2\vartheta_{\alpha\alpha} \sin^2 \Delta_{41}, \quad (30)$$

with the transition and survival amplitudes

$$\sin^2 2\vartheta_{\alpha\beta} = 4|U_{\alpha 4}|^2|U_{\beta 4}|^2 \quad (\alpha \neq \beta), \quad \sin^2 2\vartheta_{\alpha\alpha} = 4|U_{\alpha 4}|^2 (1 - |U_{\alpha 4}|^2), \quad (31)$$

⁸ This relation was derived in the case of $3+1$ mixing (see Eq. (32)) in Refs. [80,81].

and with the appearance-disappearance constraint [80, 81]

$$\sin^2 2\vartheta_{\alpha\beta} \simeq \frac{1}{4} \sin^2 2\vartheta_{\alpha\alpha} \sin^2 2\vartheta_{\beta\beta} \quad (\alpha = e, \mu, \tau). \quad (32)$$

The transition and survival probabilities in Eq. (30) depend only on the largest squared-mass difference $\Delta m_{41}^2 = \Delta m_{\text{SBL}}^2$ and on the absolute values of the elements in the fourth column of the mixing matrix. The transition probabilities of neutrinos and antineutrinos are equal, because the absolute values of the elements in the fourth column of the mixing matrix do not depend on the CP-violating phases in the mixing matrix. Hence, even if there are CP-violating phases in the mixing matrix, CP violation cannot be measured in short-baseline experiments. In order to measure the effects of these phases it is necessary to perform experiments sensitive to the oscillations generated by the smaller squared-mass differences Δm_{ATM}^2 [84–86] or Δm_{SOL}^2 [87].

3+2 mixing. In the case of 3+2 neutrino mixing [88–92], we have $\Delta m_{51}^2 \approx \Delta m_{41}^2 = \Delta m_{\text{SBL}}^2$ and $\Delta_{51} \approx \Delta_{41} \sim 1$ in short-baseline experiments. From Eq. (26) we obtain the short-baseline survival probabilities of active neutrinos

$$P_{\nu_{\alpha} \rightarrow \nu_{\alpha}}^{(\text{SBL})} \simeq 1 - \sin^2 2\vartheta_{\alpha\alpha}^{(4)} \sin^2 \Delta_{41} - \sin^2 2\vartheta_{\alpha\alpha}^{(5)} \sin^2 \Delta_{51} \quad (\alpha = e, \mu, \tau), \quad (33)$$

and from Eq. (28) we obtain the short-baseline transition probabilities

$$P_{\nu_{\alpha} \rightarrow \nu_{\beta}}^{(\text{SBL})} \simeq \sin^2 2\vartheta_{\alpha\beta}^{(4)} \sin^2 \Delta_{41} + \sin^2 2\vartheta_{\alpha\beta}^{(5)} \sin^2 \Delta_{51} \\ + 2 \sin 2\vartheta_{\alpha\beta}^{(4)} \sin 2\vartheta_{\alpha\beta}^{(5)} \sin \Delta_{41} \sin \Delta_{51} \cos(\Delta_{54}^{(+)} - \eta_{\alpha\beta 54}) \quad (\alpha \neq \beta). \quad (34)$$

The appearance and disappearance amplitudes are related by the general constraint in Eq. (29). The 3+2 scheme has the important characteristic that CP violation is observable in short-baseline experiments through the asymmetries

$$A_{\alpha\beta}^{(\text{SBL})} = P_{\nu_{\alpha} \rightarrow \nu_{\beta}}^{(\text{SBL})} - P_{\bar{\nu}_{\alpha} \rightarrow \bar{\nu}_{\beta}}^{(\text{SBL})} \simeq 4 \sin 2\vartheta_{\alpha\beta}^{(4)} \sin 2\vartheta_{\alpha\beta}^{(5)} \sin \Delta_{41} \sin \Delta_{51} \sin \Delta_{54} \sin \eta_{\alpha\beta 54}, \quad (35)$$

for $\alpha \neq \beta$.

3+1+1 mixing. In the case of 3+1+1 mixing [93–96], we have $\Delta m_{51}^2 \gg \Delta m_{41}^2 = \Delta m_{\text{SBL}}^2$ and $\Delta_{51} \gg \Delta_{41} \sim 1$ in short-baseline experiments. The corresponding oscillation probabilities can be obtained from those in the case of 3+2 mixing by averaging the oscillations due to Δm_{51}^2 :

$$P_{\nu_{\alpha} \rightarrow \nu_{\alpha}}^{(\text{SBL})} \simeq 1 - \sin^2 2\vartheta_{\alpha\alpha}^{(4)} \sin^2 \Delta_{41} - \frac{1}{2} \sin^2 2\vartheta_{\alpha\alpha}^{(5)} \quad (\alpha = e, \mu, \tau), \quad (36)$$

and

$$P_{\nu_{\alpha} \rightarrow \nu_{\beta}}^{(\text{SBL})} \simeq \sin^2 2\vartheta_{\alpha\beta}^{(4)} \sin^2 \Delta_{41} + \frac{1}{2} \sin^2 2\vartheta_{\alpha\beta}^{(5)} \\ + \sin 2\vartheta_{\alpha\beta}^{(4)} \sin 2\vartheta_{\alpha\beta}^{(5)} \sin \Delta_{41} \sin(\Delta_{41}^{(-)} + \eta_{\alpha\beta 54}) \quad (\alpha \neq \beta). \quad (37)$$

Hence, in the analysis of short-baseline data in the 3+1+1 scheme there is one effective parameter less than in the 3+2 scheme (Δm_{51}^2), but CP violation effects generated by the phases $\eta_{\alpha\beta 54}$ are observable.

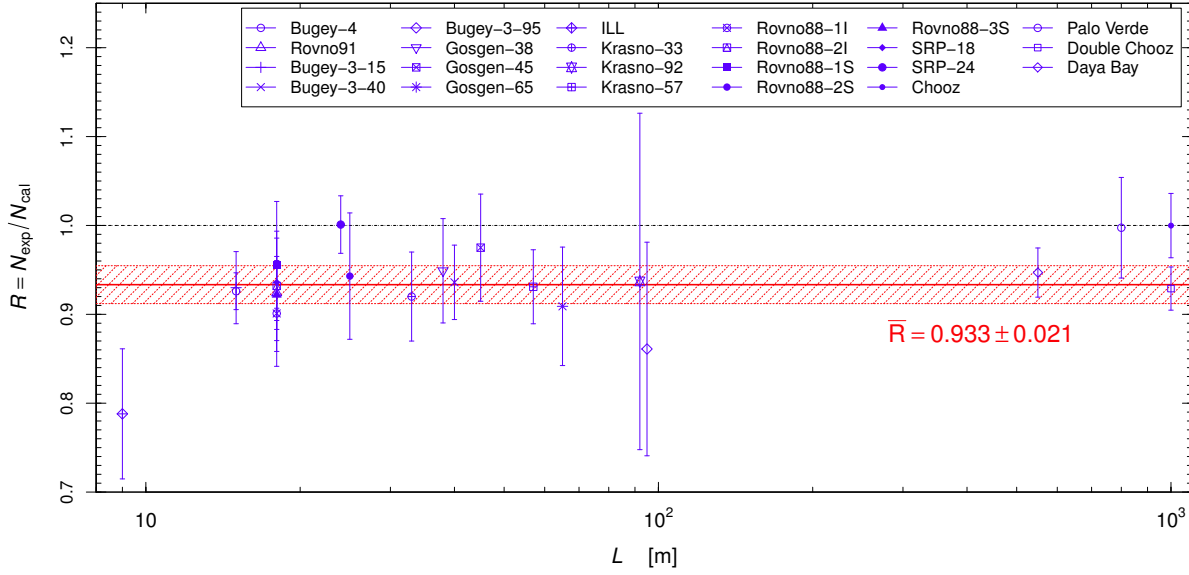


Figure 2. Ratios R of the measured (N_{exp}) and calculated (N_{cal}) number of electron antineutrino events in reactor experiments at different distances L . The horizontal shadowed red band shows the average ratio \bar{R} and its uncertainty. For each experiment the error bar shows the experimental uncertainty. The values of the ratios of the long-baseline experiments Daya Bay, Double Chooz, Chooz and Palo Verde have been obtained by subtracting the effect of ν_{13} -driven oscillations.

3. Short-baseline anomalies and constraints

In this Section we review the three experimental indications in favor of short-baseline neutrino oscillations, which require the existence of at least one additional squared-mass difference, Δm_{SBL}^2 , which is much larger than Δm_{SOL}^2 and Δm_{ATM}^2 : the reactor antineutrino anomaly in Subsection 3.1, the Gallium neutrino anomaly in Subsection 3.2, and the LSND anomaly in Subsection 3.3.

3.1. The reactor antineutrino anomaly

The reactor antineutrino anomaly [97], is a deficit of the rate of $\bar{\nu}_e$ observed in several short-baseline reactor neutrino experiments in comparison with that expected from the calculation of the reactor neutrino fluxes [12, 98, 99]. It has been analyzed by several authors [12, 27, 97, 100–111].

The statistical significance of the anomaly depends on the estimated uncertainties of the calculated reactor antineutrino fluxes, on which there have been some debate [112–119], especially after the discovery of an excess at about 5 MeV of the reactor antineutrino spectrum in the RENO [120], Double Chooz [121] and Daya Bay [122–124] experiments. However, since this problem is controversial and far from being solved, in the following we assume the values and uncertainties of the reactor antineutrino fluxes presented in Refs. [12, 98, 99], which have been obtained from the available database information on nuclear decays and from the electron spectra associated with the fission

	^{51}Cr				^{37}Ar	
E [keV]	747	752	427	432	811	813
branching ratio	0.8163	0.0849	0.0895	0.0093	0.902	0.098

Table 2. Energy (E) and branching ratio of the neutrino lines produced in the electron-capture decays of ^{51}Cr and ^{37}Ar .

of ^{235}U , ^{239}Pu , and ^{241}Pu measured at ILL in the 80's [125–128]. The electron spectra associated with the fission of ^{235}U and ^{238}U has been measured recently at the scientific neutron source FRM II in Garching [129]. In this experiment the ^{235}U electron spectrum has been normalized to that measured at ILL [126, 128] in order to reduce the systematic uncertainties. The ^{238}U antineutrino spectrum obtained from the conversion has only a spectral distortion of about 10% with respect to the standard ^{238}U antineutrino spectrum [12, 98, 99].

In reactor neutrino experiments electron antineutrinos are detected through the inverse neutron decay process

$$\bar{\nu}_e + p \rightarrow n + e^+ \quad (38)$$

in liquid-scintillator detectors. The cross section of the detection process is $\sigma_{\bar{\nu}_e p}(E_e) \propto E_e p_e$ (see Refs. [56, 130, 131]), where E_e and p_e are, respectively, the positron energy and momentum. Neglecting the small recoil energy of the neutron, the neutrino energy E can be calculated from the measurable kinetic energy T_e of the positron through the relation

$$E \simeq T_e + m_e + m_n - m_p \simeq T_e + 1.8 \text{ MeV}, \quad (39)$$

where m_p and m_n are, respectively, the proton and neutron masses. Hence, the neutrino energy threshold for the detection process is about 1.8 MeV.

Figure 2 shows the ratios R of the measured (N_{exp}) and calculated (N_{cal}) number of electron antineutrino events in the reactor experiments Bugey-4 [132], ROVNO91 [133], Bugey-3 [134], Gosgen [135], ILL [136], Krasnoyarsk [137], Rovno88 [138], SRP [139], Chooz [140], Palo Verde [141], Double Chooz [142], and Daya Bay [122–124] at different distances L . As shown in the figure, the average ratio is $\bar{R} = 0.933 \pm 0.021$, which indicates a deficit with a nominal⁹ statistical significance of about 3.1σ .

The reactor antineutrino anomaly can be explained by neutrino oscillations with an oscillation length which is shorter than about 20 m. Since the relation between a squared-mass difference Δm^2 and the corresponding oscillation length L^{osc} is

$$L^{\text{osc}} = \frac{4\pi E}{\Delta m^2} \simeq 2.5 \frac{E [\text{MeV}]}{\Delta m^2 [\text{eV}^2]} \text{ m}, \quad (40)$$

and the average energy of the antineutrinos detected in a reactor experiment is about 4

⁹ We call “nominal” the statistical significances of the indications in favor of short-baseline neutrino oscillations in order to emphasize that they depend on the estimated standard uncertainties.

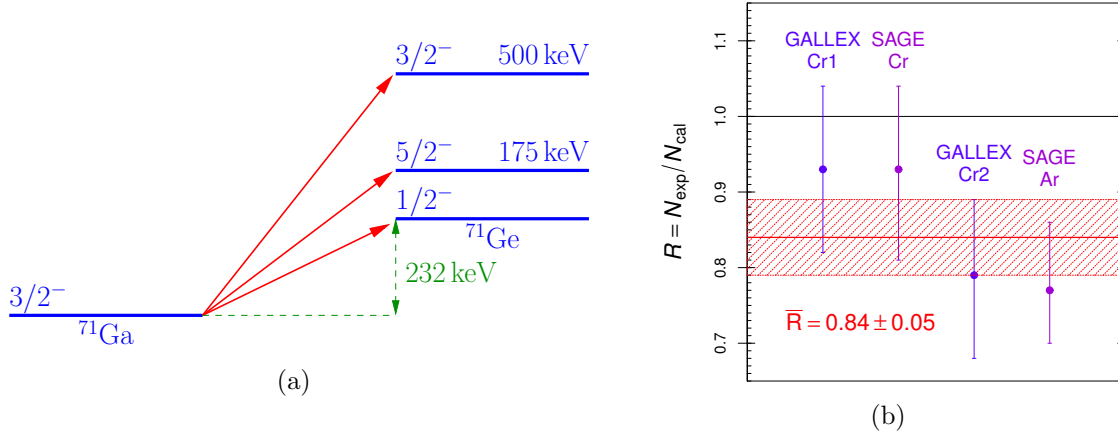


Figure 3. (a): $^{71}\text{Ga} \rightarrow ^{71}\text{Ge}$ transitions induced by ^{51}Cr and ^{37}Ar electron neutrinos. (b): Ratios R of the measured (N_{exp}) and calculated (N_{cal}) number of electron neutrino events in the GALLEX and SAGE radioactive source experiments. The horizontal shadowed red band shows the average ratio \bar{R} and its uncertainty. For each experiment the error bar shows the experimental uncertainty.

MeV, the required squared-mass differences is

$$\Delta m_{\text{SBL}}^2 \gtrsim 0.5 \text{ eV}^2. \quad (41)$$

3.2. The Gallium neutrino anomaly

The Gallium neutrino anomaly [106, 143–148], is a short-baseline disappearance of ν_e measured in the Gallium radioactive source experiments GALLEX [149–151] and SAGE [143, 152–154].

In these radioactive source experiments the detectors of the GALLEX and SAGE solar neutrino experiments have been tested with intense artificial ^{51}Cr and ^{37}Ar radioactive sources which produce electron neutrinos through the electron captures

$$e^- + ^{51}\text{Cr} \rightarrow ^{51}\text{V} + \nu_e, \quad e^- + ^{37}\text{Ar} \rightarrow ^{37}\text{Cl} + \nu_e. \quad (42)$$

The neutrino energies and branching ratios are given in Tab. 2. In each experiment the radioactive source was placed near the center of the detector and electron neutrinos have been detected with the reaction

$$\nu_e + ^{71}\text{Ga} \rightarrow ^{71}\text{Ge} + e^-. \quad (43)$$

Figure 3(a) shows the transitions from the ground state of ^{71}Ga to the ground state or one of two excited states of ^{71}Ge which are energetically allowed in the detection process. The total detection cross section is given by

$$\sigma = \sigma_{\text{gs}} \left(1 + \xi_{175} \frac{\text{BGT}_{175}}{\text{BGT}_{\text{gs}}} + \xi_{500} \frac{\text{BGT}_{500}}{\text{BGT}_{\text{gs}}} \right), \quad (44)$$

Reference	Method	BGT ₁₇₅	BGT ₅₀₀
Krofcheck et al. [157, 158]	$^{71}\text{Ga}(p, n)^{71}\text{Ge}$	< 0.005	0.011 ± 0.002
Frekers et al. [159]	$^{71}\text{Ga}(^3\text{He}, ^3\text{H})^{71}\text{Ge}$	0.0034 ± 0.0026	0.0176 ± 0.0014

Table 3. Values of the Gamow-Teller strengths of the transitions from the ground state of ^{71}Ga to the two excited states of ^{71}Ge at 175 keV and 500 keV.

where σ_{gs} is the cross sections of the transitions from the ground state of ^{71}Ga to the ground state of ^{71}Ge , BGT_{gs} is the corresponding Gamow-Teller strength, and BGT_{175} and BGT_{500} are the Gamow-Teller strengths of the transitions from the ground state of ^{71}Ga to the two excited states of ^{71}Ge at about 175 keV and 500 keV (see Fig. 3(a)). The coefficients of $\text{BGT}_{175}/\text{BGT}_{\text{gs}}$ and $\text{BGT}_{500}/\text{BGT}_{\text{gs}}$ are determined by phase space: $\xi_{175}(^{51}\text{Cr}) = 0.669$, $\xi_{500}(^{51}\text{Cr}) = 0.220$, $\xi_{175}(^{37}\text{Ar}) = 0.695$, $\xi_{500}(^{37}\text{Ar}) = 0.263$ [155].

The cross sections of the transitions from the ground state of ^{71}Ga to the ground state of ^{71}Ge have been calculated accurately by Bahcall [155]:

$$\sigma_{\text{gs}}(^{51}\text{Cr}) = 55.3 \times 10^{-46} \text{ cm}^2, \quad \sigma_{\text{gs}}(^{37}\text{Ar}) = 66.2 \times 10^{-46} \text{ cm}^2, \quad (45)$$

and [106, 156]

$$\text{BGT}_{\text{gs}} = 0.0871 \pm 0.0004. \quad (46)$$

The Gamow-Teller strengths BGT_{175} and BGT_{500} have been measured in 1985 in the (p, n) experiment of Krofcheck et al. [157, 158] (see Table I of Ref. [155]) and, more precisely, in 2011 in the $(^3\text{He}, ^3\text{H})$ experiment of Frekers et al. [159]. The results are listed in Tab. 3.

Figure 3(b) shows the ratios R of the number of electron neutrino events (N_{exp}) measured in the GALLEX and SAGE radioactive source experiments and that calculated (N_{cal}) with the Frekers et al. Gamow-Teller strengths. The average ratio shown in the figure is $\bar{R} = 0.84 \pm 0.05$, which indicates a deficit with a nominal statistical significance of about 2.9σ .

Since the average neutrino traveling distances in the GALLEX and SAGE radioactive source experiments are $\langle L \rangle_{\text{GALLEX}} = 1.9 \text{ m}$ and $\langle L \rangle_{\text{SAGE}} = 0.6 \text{ m}$, from Eq. (40) and Tab. 2 one can estimate that the Gallium neutrino anomaly can be explained by neutrino oscillations generated by a squared-mass difference

$$\Delta m_{\text{SBL}}^2 \gtrsim 1 \text{ eV}^2. \quad (47)$$

3.3. The LSND anomaly

The LSND experiment [160, 161] observed an excess of $\bar{\nu}_e$ events in a beam of $\bar{\nu}_\mu$ produced by μ^+ decay at rest,

$$\mu^+ \rightarrow e^+ + \nu_e + \bar{\nu}_\mu. \quad (48)$$

	3+1	3+1	3+1	3+1	3+2	3+2
	GLO	PrGLO	noMB	noLSND	GLO	PrGLO
χ^2_{\min}	306.0	276.3	251.2	291.3	299.6	271.1
NDF	268	262	230	264	264	258
GoF	5%	26%	16%	12%	7%	28%
$(\chi^2_{\min})_{\text{APP}}$	98.9	77.0	50.9	91.8	86.0	69.6
$(\chi^2_{\min})_{\text{DIS}}$	194.4	194.4	194.4	194.4	192.9	192.9
$\Delta\chi^2_{\text{PG}}$	13.0	5.3	6.2	5.3	20.7	8.6
NDF_{PG}	2	2	2	2	4	4
GoF_{PG}	0.1%	7%	5%	7%	0.04%	7%
$\Delta\chi^2_{\text{NO}}$	49.2	47.7	48.1	11.4	55.7	52.9
NDF_{NO}	3	3	3	3	7	7
$n\sigma_{\text{NO}}$	6.4σ	6.3σ	6.4σ	2.6σ	6.1σ	5.9σ

Table 4. Results of the fit of short-baseline data taking into account all MiniBooNE data (GLO), only the MiniBooNE data above 475 MeV (PrGLO), without MiniBooNE data (noMB) and without LSND data (noLSND) in the 3+1 and 3+2 schemes. The first three lines give the minimum χ^2 (χ^2_{\min}), the number of degrees of freedom (NDF) and the goodness-of-fit (GoF). The following five lines give the quantities relevant for the appearance-disappearance (APP-DIS) parameter goodness-of-fit (PG) [164]. The last three lines give the difference between the χ^2 without short-baseline oscillations and χ^2_{\min} ($\Delta\chi^2_{\text{NO}}$), the corresponding difference of number of degrees of freedom (NDF_{NO}) and the resulting number of σ 's ($n\sigma_{\text{NO}}$) for which the absence of oscillations is disfavored.

The energy spectrum of $\bar{\nu}_\mu$ is $\phi_{\bar{\nu}_\mu}(E) \propto E^2(3 - 4E/m_\mu)$ (see Ref. [131]) for neutrino energies E smaller than

$$E_{\max} = (m_\mu - m_e)/2 \simeq 52.6 \text{ MeV}. \quad (49)$$

The $\bar{\nu}_e$ events have been detected at a distance $L \simeq 30 \text{ m}$ through the inverse neutron decay process (38) in a detector filled with liquid scintillator in the range $20 \lesssim E_e \lesssim 60 \text{ MeV}$ for the energy E_e of the detected positron.

The nominal statistical significance of the LSND $\bar{\nu}_e$ appearance signal is of about 3.8σ . However, it must be noted that the similar KARMEN experiment [162, 163] did not measure any excess of $\bar{\nu}_e$ events over the background at a distance $L \simeq 18 \text{ m}$.

From Eq. (40) one can estimate that the LSND $\bar{\nu}_e$ appearance signal can be explained by $\bar{\nu}_\mu \rightarrow \bar{\nu}_e$ oscillations generated by a squared-mass difference

$$\Delta m_{\text{SBL}}^2 \gtrsim 0.1 \text{ eV}^2. \quad (50)$$

4. Global fits of short-baseline data

Many analyses of short-baseline neutrino oscillation data have been done since the discovery of the LSND anomaly in the middle 90's [80, 81, 83, 88, 90, 91, 93, 165–178]. The activity became more interesting after the discoveries of the Gallium neutrino anomaly [106, 145–148, 179–183] and the reactor antineutrino anomaly [14, 95, 97, 101–104, 106, 107, 184–188]. The last updated global fits of short-baseline neutrino oscillation data have been presented in Refs. [109, 111]. These analyses take into account the final results of the MiniBooNE experiment, which was made in order to check the LSND signal with about one order of magnitude larger distance (L) and energy (E), but the same order of magnitude for the ratio L/E from which neutrino oscillations depend. Unfortunately, the results of the MiniBooNE experiment are ambiguous, because the LSND signal was not seen in the neutrino mode ($\nu_\mu \rightarrow \nu_e$) [189] and the $\bar{\nu}_\mu \rightarrow \bar{\nu}_e$ signal observed in 2010 [190] with the first half of the antineutrino data was not observed in the second half of the antineutrino data [191]. Moreover, the MiniBooNE data in both neutrino and antineutrino modes show an excess in the low-energy bins which is widely considered to be anomalous because it is at odds with neutrino oscillations [103, 104]¹⁰.

In the following we discuss the results of an update¹¹ of the global fit of short-baseline neutrino oscillation data presented in Ref. [111] in which the data of the following three groups of experiments are considered:

- (A) The $\bar{\nu}_\mu \rightarrow \bar{\nu}_e$ appearance data of the LSND [161], MiniBooNE [191], BNL-E776 [194], KARMEN [163], NOMAD [195], ICARUS [196] and OPERA [197] experiments¹².
- (B) The following $\bar{\nu}_e$ disappearance data: 1) the data of the Bugey-4 [132], ROVNO91 [133], Bugey-3 [134], Gosgen [135], ILL [136], Krasnoyarsk [137], Rovno88 [138], SRP [139], Chooz [140], Palo Verde [141], Double Chooz [142], and Daya Bay [122–124] reactor antineutrino experiments, with the new theoretical fluxes [12, 97–99] (see Section 3.1); 2) the data of the GALLEX [149–151] and SAGE [143, 152–154] Gallium radioactive source experiments with the statistical method discussed in Ref. [148], considering the recent $^{71}\text{Ga}(^3\text{He}, ^3\text{H})^{71}\text{Ge}$ cross section measurement in Ref. [159] (see Section 3.2); 3) the solar neutrino constraint on $\sin^2 2\vartheta_{ee}$ [15, 106, 200–202]; 4) the KARMEN [203, 204] and LSND [205] $\nu_e + ^{12}\text{C} \rightarrow ^{12}\text{N}_{\text{g.s.}} + e^-$ scattering data [185], with the method discussed in Ref. [104].

¹⁰ The interesting possibility of reconciling the low-energy anomalous data with neutrino oscillations through energy reconstruction effects proposed in Ref. [192, 193] still needs a detailed study.

¹¹ We added the data of several reactor neutrino experiments: the old results of Rovno88 [138] and SRP [139], which were omitted in our previous analyses [106, 111] but have been considered in the fits of other authors [97, 109]; the old results of Chooz [140] and Palo Verde [141] as suggested in Ref. [108]; the new results of Double Chooz [142] and Daya Bay [122–124].

¹² For simplicity we do not take into account the correct analysis of the ICARUS and OPERA data presented in Ref. [198] (see also Ref. [199]) because it would not change significantly the results of the global fits.

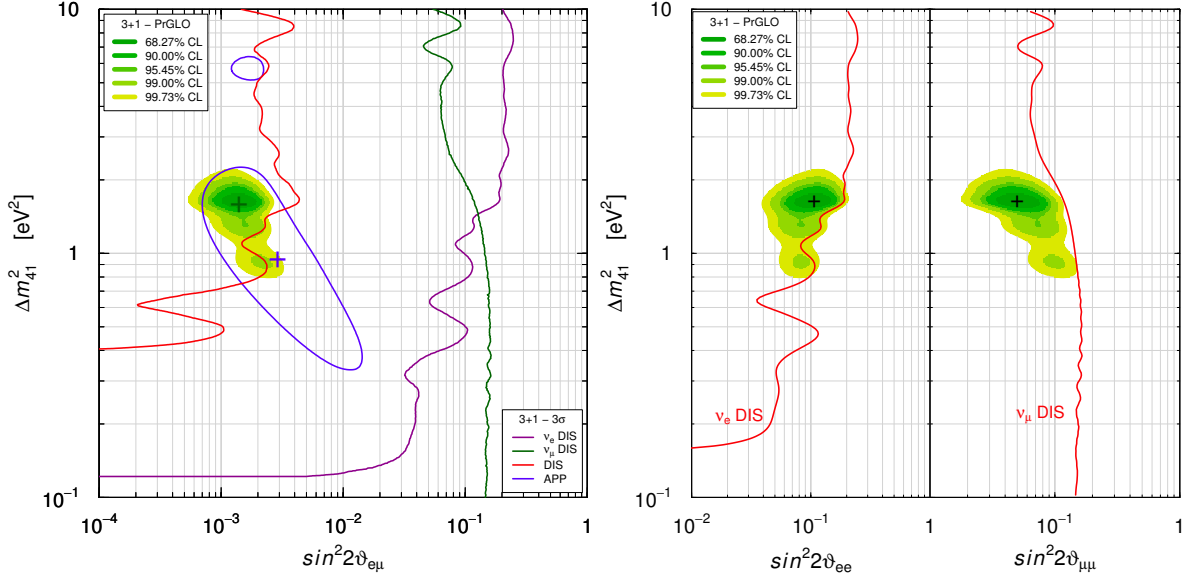


Figure 4. Allowed regions in the $\sin^2 2\vartheta_{e\mu}-\Delta m_{41}^2$, $\sin^2 2\vartheta_{ee}-\Delta m_{41}^2$ and $\sin^2 2\vartheta_{\mu\mu}-\Delta m_{41}^2$ planes obtained in the pragmatic 3+1-PrGLO global fit of short-baseline neutrino oscillation data compared with the 3σ allowed regions obtained from $(\bar{\nu}_\mu \rightarrow \bar{\nu}_e)$ short-baseline appearance data (APP) and the 3σ constraints obtained from $(\bar{\nu}_e)$ short-baseline disappearance data (ν_e DIS), $(\bar{\nu}_\mu)$ short-baseline disappearance data (ν_μ DIS) and the combined short-baseline disappearance data (DIS). The best-fit points of the PrGLO and APP fits are indicated by crosses.

(C) The constraints on $(\bar{\nu}_\mu)$ disappearance obtained from the data of the CDHSW experiment [206], from the analysis [90] of the data of atmospheric neutrino oscillation experiments¹³, from the analysis [103,211] of the MINOS neutral-current data [212] and from the analysis of the SciBooNE-MiniBooNE neutrino [213] and antineutrino [214] data.

Table 4 summarizes the statistical results obtained from global fits of the data above in the 3+1 and 3+2 schemes (see Section 2; for a global fit in the 3+1+1 scheme see Ref. [111]). In the global (GLO) fits all the MiniBooNE data are considered, including the anomalous low-energy bins, which are omitted in the pragmatic PrGLO global fits [111]. There is also a 3+1-noMB fit without MiniBooNE data and a 3+1-noLSND fit without LSND data.

From Tab.4, one can see that in all fits which include the LSND data the absence of short-baseline oscillations is nominally disfavored by about 6σ , because the improvement of the χ^2 with short-baseline oscillations is much larger than the number of oscillation parameters.

In all the 3+1 and 3+2 schemes the goodness-of-fit in the GLO analysis is significantly worse than that in the PrGLO analysis and the appearance-disappearance

¹³ The analysis of the IceCube data [207–210], which could give a marginal contribution, have not been considered because it is too complicated and subject to large uncertainties.

parameter goodness-of-fit is much worse. This result confirms the fact that the MiniBooNE low-energy anomaly is incompatible with neutrino oscillations, because it would require a small value of Δm_{41}^2 and a large value of $\sin^2 2\vartheta_{e\mu}$ [103, 104], which are excluded by the data of other experiments (see Ref. [111] for further details)¹⁴. Note that the appearance-disappearance tension in the 3+2-GLO fit is even worse than that in the 3+1-GLO fit, since the $\Delta\chi_{\text{PG}}^2$ is so much larger that it cannot be compensated by the additional degrees of freedom¹⁵. Therefore, we think that it is very likely that the MiniBooNE low-energy anomaly has an explanation which is different from neutrino oscillations. The cause of the MiniBooNE low-energy excess of ν_e -like events is going to be investigated in the MicroBooNE experiment at Fermilab [216, 217], which is a large Liquid Argon Time Projection Chamber (LArTPC) in which electrons and photons can be distinguished¹⁶ (see the review in Ref. [218]).

In the following we adopt the “pragmatic approach” advocated in Ref. [111] which considers the PrGLO fits, without the anomalous MiniBooNE low-energy bins, as more reliable than the GLO fits, which include the anomalous MiniBooNE low-energy bins.

The 3+2 mixing scheme was considered to be interesting in 2010 when the MiniBooNE neutrino [189] and antineutrino [190] data showed a CP-violating tension, but this tension almost disappeared in the final MiniBooNE data [191]. In fact, from Tab.4 one can see that there is little improvement of the 3+2-PrGLO fit with respect to the 3+1-PrGLO fit, in spite of the four additional parameters and the additional possibility of CP violation. Moreover, since the p-value obtained by restricting the 3+2 scheme to 3+1 disfavors the 3+1 scheme only at 1.1σ , we think that considering the larger complexity of the 3+2 scheme is not justified by the data¹⁷.

Figure 4 shows the allowed regions in the $\sin^2 2\vartheta_{e\mu}-\Delta m_{41}^2$, $\sin^2 2\vartheta_{ee}-\Delta m_{41}^2$ and $\sin^2 2\vartheta_{\mu\mu}-\Delta m_{41}^2$ planes obtained in the 3+1-PrGLO fit. These regions are relevant, respectively, for $\bar{\nu}_\mu \rightarrow \bar{\nu}_e$ appearance, $\bar{\nu}_e$ disappearance and $\bar{\nu}_\mu$ disappearance searches. The corresponding marginal allowed intervals of the oscillation parameters are given in Tab.5. Figure 4 shows also the region allowed by $\bar{\nu}_\mu \rightarrow \bar{\nu}_e$ appearance data and the constraints from $\bar{\nu}_e$ disappearance and $\bar{\nu}_\mu$ disappearance data. One can see that the combined disappearance constraint in the $\sin^2 2\vartheta_{e\mu}-\Delta m_{41}^2$ plane excludes a large part of the region allowed by $\bar{\nu}_\mu \rightarrow \bar{\nu}_e$ appearance data, leading to the well-known appearance-disappearance tension [14, 101–104, 109, 188, 215] quantified by the parameter goodness-of-fit in Tab.4.

It is interesting to investigate what is the impact of the MiniBooNE experiment on

¹⁴ One could fit the three anomalous MiniBooNE low-energy bins in a 3+2 scheme [14] by considering the appearance data without the ICARUS [196] and OPERA [197] constraints, but the required large transition probability is excluded by the disappearance data.

¹⁵ This behavior has been explained in Ref. [215]. It was found also in the analysis presented in Ref. [109].

¹⁶ In the MiniBooNE mineral-oil Cherenkov detector ν_e -induced events cannot be distinguished from ν_μ -induced events which produce only a visible photon (for example neutral-current π^0 production in which only one of the two decay photons is visible).

¹⁷ See however the alternative discussion in Ref. [109].

CL	$\Delta m_{41}^2 [\text{eV}^2]$	$\sin^2 2\vartheta_{e\mu}$	$\sin^2 2\vartheta_{ee}$	$\sin^2 2\vartheta_{\mu\mu}$
68.27%	1.57 – 1.72	0.0011 – 0.0018	0.085 – 0.13	0.039 – 0.066
90.00%	1.53 – 1.78	0.00098 – 0.0020	0.071 – 0.15	0.032 – 0.078
95.45%	1.50 – 1.84	0.00089 – 0.0021	0.063 – 0.16	0.030 – 0.085
99.00%	1.24 – 1.95	0.00074 – 0.0023	0.054 – 0.18	0.025 – 0.095
99.73%	0.87 – 2.04	0.00065 – 0.0026	0.046 – 0.19	0.021 – 0.12

Table 5. Marginal allowed intervals of the oscillation parameters obtained in the global 3+1-PrGLO fit of short-baseline neutrino oscillation data.

the global analysis of short-baseline neutrino oscillation data. With this aim, we consider two additional 3+1 fits: a 3+1-noMB fit without MiniBooNE data and a 3+1-noLSND fit without LSND data. From Tab.4 one can see that the results of the 3+1-noMB fit are similar to those of the 3+1-PrGLO fit and the nominal exclusion of the case of no-oscillations remains at the level of 6σ . On the other hand, in the 3+1-noLSND fit, without LSND data, the nominal exclusion of the case of no-oscillations drops dramatically to 2.6σ . In fact, in this case the main indication in favor of short-baseline oscillations is given by the reactor and Gallium anomalies which have a similar statistical significance [106]. Therefore, it is clear that the LSND experiment is still crucial for the indication in favor of short-baseline $\bar{\nu}_\mu \rightarrow \bar{\nu}_e$ transitions and the MiniBooNE experiment has been rather inconclusive.

5. β decay and neutrinoless double- β decay

The existence of massive neutrinos at the eV scale can be probed in β -decay experiments [219–225] and in neutrinoless double- β decay experiments [13, 106, 176, 226–234].

5.1. Tritium β decay

The most sensitive experiments on the search of the effects of neutrino masses in β decay use the Tritium decay process

$$^3\text{H} \rightarrow ^3\text{He} + e^- + \bar{\nu}_e. \quad (51)$$

Non-zero neutrino masses distort the measurable spectrum of the emitted electron. It is convenient to consider the Kurie function (see, for example, Ref. [56])

$$K^2(T) = (Q - T_e) \sum_k |U_{ek}|^2 \sqrt{(Q - T_e)^2 - m_k^2} \Theta(Q - T_e - m_k), \quad (52)$$

where T_e is the electron kinetic energy, $Q = M_{^3\text{H}} - M_{^3\text{He}} - m_e \simeq 18.574 \text{ keV}$ is the Q -value of the process, and Θ is the Heaviside step function. Considering an experiment in which the energy resolution is such that $m_k \ll Q - T_e$ for the three standard light

neutrino masses ($k = 1, 2, 3$), the Kurie function can be approximated by

$$K^2(T) \simeq (Q - T_e) \sqrt{(Q - T_e)^2 - m_\beta^2} \Theta(Q - T_e - m_\beta) \\ + (Q - T_e) \sum_{k \geq 4} |U_{ek}|^2 \sqrt{(Q - T_e)^2 - m_k^2} \Theta(Q - T_e - m_k), \quad (53)$$

with the effective light neutrino mass

$$m_\beta = \left(\sum_{k=1}^3 |U_{ek}|^2 m_k^2 \right)^{1/2}. \quad (54)$$

The most stringent 95% CL limits on m_β have been obtained in the Mainz [235] and Troitsk [236] experiments:

$$m_\beta \leq 2.3 \text{ eV} \quad (95\% \text{ C.L., Mainz}), \quad (55)$$

$$m_\beta \leq 2.1 \text{ eV} \quad (95\% \text{ C.L., Troitsk}). \quad (56)$$

The experiment KATRIN [237], which is under construction and is scheduled to start data taking in 2016, will aim to reach a sensitivity of 0.2 eV at 90% C.L. for m_β in five years of running¹⁸.

The expression (53) of the Kurie function shows that a heavy nonstandard neutrino mass m_k with $k \geq 4$ can be measured by observing a kink of the kinetic energy spectrum of the emitted electron at $Q - m_k$ below the end point [104, 222, 241–247]. Recently, the Mainz [219] and Troitsk [220, 221] collaborations reanalyzed the measured spectra which led to the limits (55) and (56) searching for the effect of a heavy neutrino mass m_4 . The negative results led to the upper bounds for the mixing factor $|U_{e4}|^2$ shown in Fig. 5. These bounds imply that the squared-mass difference that can explain the reactor and Gallium anomalies (see Sections 3.1 and 3.2) must be smaller than about 40 eV² at 90% C.L. [107]. This is encouraging for future radioactive source experiments which aim at a “smoking-gun” measurement of short-baseline oscillations as a function of distance and/or energy, because the predicted range for the oscillation length $L_{41}^{\text{osc}} = 4\pi E / \Delta m_{41}^2$ is [107]

$$6 \text{ cm} \lesssim \frac{L_{41}^{\text{osc}}}{E [\text{MeV}]} \lesssim 3 \text{ m} \quad (2\sigma). \quad (57)$$

Some studies were performed to analyze the sensitivity of the KATRIN experiment [237] to the effects of heavy sterile neutrinos with keV-scale masses [248–250] and light eV-scale sterile neutrinos [222–225]. According to Ref. [225], in three years of data taking the sensitivity of the KATRIN experiment will cover most of the region of the mixing parameters of the sterile neutrino allowed by the reactor and Gallium anomalies in the 3+1 framework.

¹⁸ Other future projects are described in the reviews [238–240]

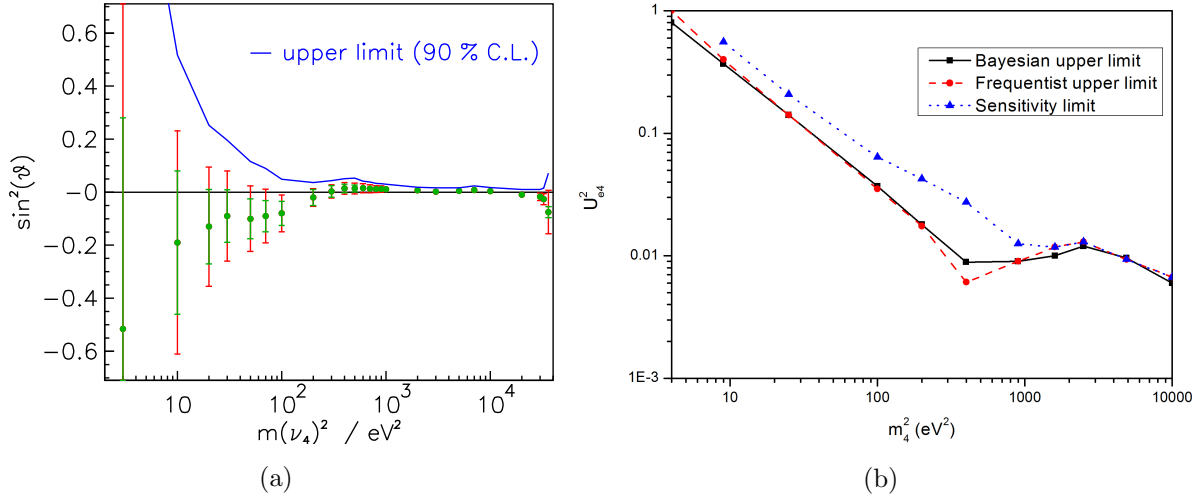


Figure 5. (a): Upper 90% C.L. limit on $\sin^2(\vartheta) = |U_{e4}|^2$ as a function of $m(\nu_4)^2 = m_4^2$ obtained in the Mainz experiment [219]. (b): Upper 95% C.L. limits on $U_{e4}^2 = |U_{e4}|^2$ as functions of m_4^2 obtained with different statistical methods in the Troitsk experiment [221].

5.2. Neutrinoless double- β decay

The implications of non-standard mainly sterile massive neutrinos at the eV scale for neutrinoless double- β decay experiments have been studied by several authors [13, 106, 176, 226–234].

If massive neutrinos are Majorana particles (see the recent reviews in Refs. [77, 234]), in the case of 3+1 mixing the rate of neutrinoless double- β decay is proportional to the square of the effective Majorana mass

$$|m_{\beta\beta}| = \left| |U_{e1}|^2 m_1 + |U_{e2}|^2 e^{i\alpha_2} m_2 + |U_{e3}|^2 e^{i\alpha_3} m_3 + |U_{e4}|^2 e^{i\alpha_4} m_4 \right|. \quad (58)$$

In this expression there are three completely unknown complex phases $\alpha_2, \alpha_3, \alpha_4$ which depend on the Majorana phases in the neutrino mixing matrix (see, for example, Refs. [56–58]). These unknown complex phases can generate cancellations between the different mass contributions. Figure 6 shows the range of allowed values of $|m_{\beta\beta}|$ as a function of the lightest neutrino mass in the cases of 3ν and 3+1 mixing with Normal and Inverted Ordering of the three lightest neutrinos [233]. The 3ν mixing parameters are those in Tab. 1 and the sterile neutrino mixing is that obtained in the pragmatic 3+1-PrGLO global fit of short-baseline neutrino oscillation data discussed in Section 4.

From Fig.6 one can see that the presence of an additional massive neutrinos at the eV scale can change dramatically the predictions for the possible range of values of $|m_{\beta\beta}|$ [13, 106, 176, 226–234].

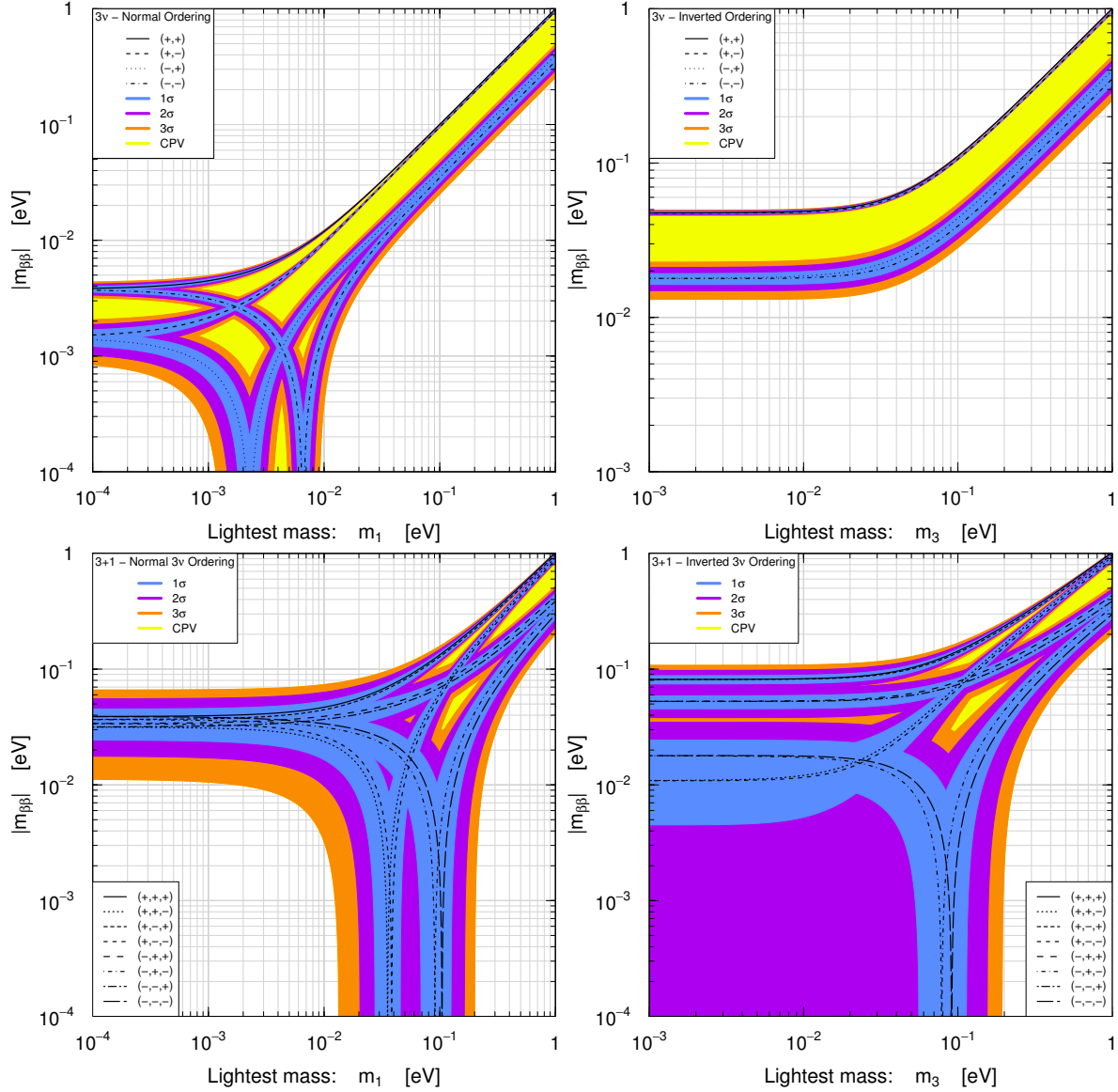


Figure 6. Value of the effective Majorana mass $|m_{\beta\beta}|$ as a function of the lightest neutrino mass in the cases of 3ν and $3+1$ mixing with Normal and Inverted Ordering of the three lightest neutrinos [233]. The signs in the legends indicate the signs of $e^{i\alpha_2}, e^{i\alpha_3}, e^{i\alpha_4} = \pm 1$ for the cases in which CP is conserved. The intermediate yellow regions are allowed only in the case of CP violation.

6. Cosmology

In this Section we review the cosmological effects of a massive neutrino at the eV scale in the standard Λ CDM cosmological framework (see also the recent reviews in Refs. [16, 251] and the book in Ref. [252]). Since such a massive neutrino is mostly sterile, as explained in Section 2, its mass is traditionally denoted by the symbol m_s in cosmological discussions. In this section we use this notation, keeping in mind that its real meaning in the $3+1$ mixing scheme is $m_s = m_4$. Moreover, in the discussion of the

combined analysis of cosmological data and short-baseline oscillation data we consider $m_1, m_2, m_3 \ll m_4$, so that $m_s = m_4 \simeq \sqrt{\Delta m_{41}^2} = \sqrt{\Delta m_{\text{SBL}}^2}$.

After introducing in Subsection 6.1 the parameterization of the neutrino density, in Subsection 6.2 we review the effects of light sterile neutrinos on the observables generated in the first part of the evolution of the Universe, when the sterile neutrinos were relativistic: the Cosmic Microwave Background (CMB) and the nuclear abundances produced by Big Bang Nucleosynthesis (BBN). In Subsection 6.3 we discuss the effects of light sterile neutrinos on the formation of Large Scale Structures (LSS), which occurred after the sterile neutrinos became non-relativistic. Finally, in Subsection 6.4 we review the current cosmological bounds on light sterile neutrinos.

6.1. Neutrino parameterization

It is convenient to parametrize the neutrino contribution to the radiation content in the early Universe in terms of an effective number of degrees of freedom N_{eff} , such that the total energy density of relativistic species ρ_r is given by

$$\rho_r = \left[1 + \frac{7}{8} \left(\frac{4}{11} \right)^{4/3} N_{\text{eff}} \right] \rho_\gamma = [1 + 0.2271 N_{\text{eff}}] \rho_\gamma, \quad (59)$$

where ρ_γ is the energy density of photons. One unit of N_{eff} corresponds to the contribution of one single family of active neutrinos which were in equilibrium in the early Universe and passed through an instantaneous decoupling at a temperature of about 1 MeV. The factor $7/8$ is for a fermionic degree of freedom, while the factor $T_\nu/T_\gamma = (4/11)^{4/3}$ comes from the fact that after neutrino decoupling there is a entropy transfer from electrons to photons due to e^\pm annihilations, which enhances the photon temperature, but not the neutrino temperature. Since in the real Universe the decoupling of neutrinos was not instantaneous and the neutrinos were not completely decoupled when the e^\pm annihilation occurred, the effective number of active neutrino is slightly larger than three: $N_{\text{eff}} = 3.046$ [253]. Assuming that all the additional contributions to the effective number of relativistic species come from sterile neutrinos, their contribution to the total radiation energy density is quantified by $\Delta N_{\text{eff}} = N_{\text{eff}} - 3.046$, which is given by

$$\Delta N_{\text{eff}} = \frac{\rho_s^{\text{rel}}}{\rho_\nu} = \left[\frac{7}{8} \frac{\pi^2}{15} T_\nu^4 \right]^{-1} \frac{1}{\pi^2} \int dp p^3 f_s(p), \quad (60)$$

where ρ_ν is the energy density for one active neutrino species, ρ_s^{rel} is the energy density of sterile neutrinos when relativistic, p is the neutrino momentum, $f_s(p)$ is the momentum distribution and $T_\nu = (4/11)^{1/3} T_\gamma$.

After they become non-relativistic, neutrinos contribute to the matter energy density of the Universe. The sterile neutrino contribution can be parameterized in terms of the dimensionless number (see, for example, Ref. [254])

$$\omega_s = \Omega_s h^2 = \frac{\rho_s}{\rho_c} h^2 = \frac{h^2 m_s}{\rho_c \pi^2} \int dp p^2 f_s(p), \quad (61)$$

where ρ_s is the energy density of non-relativistic sterile neutrinos, ρ_c is the critical density and h is the reduced Hubble parameter. Alternatively, ω_s can be converted in the effective neutrino mass [255]

$$m_s^{\text{eff}} = 94.1 \omega_s \text{ eV}. \quad (62)$$

All the quantities that we introduced depend on the neutrino momentum distribution $f_s(p)$. It is important that if the light sterile neutrinos decouple from the rest of the plasma when they are still relativistic, $f_s(p)$ does not depend on m_s . It depends only on the production mechanism. The simplest example is one species of light sterile neutrinos that are generated by active-sterile oscillations in the early Universe [256–261] with the same temperature of active neutrinos. In this case $\Delta N_{\text{eff}} = 1$ and $\omega_s \simeq m_s/(94.1 \text{ eV})$.

If the light sterile neutrino thermalizes at a temperature $T_s = \alpha T_\nu$, its momentum distribution is given by the standard Fermi-Dirac distribution

$$f_s(p) = \frac{1}{e^{p/T_s} + 1}. \quad (63)$$

In this case, called “thermal scenario” (TH), from Eqs. (60) and (61) we obtain

$$\Delta N_{\text{eff}} = \alpha^4, \quad \omega_s = \alpha^3 \frac{m_s}{94.1 \text{ eV}}, \quad m_s^{\text{eff}} = \alpha^3 m_s = \Delta N_{\text{eff}}^{3/4} m_s. \quad (64)$$

For a non-thermal sterile neutrino generation, there are several possible mechanisms. A popular one is the non-resonant production scenario, also called “Dodelson-Widrow scenario” (DW) [262], which is motivated by early active-sterile neutrino oscillations in the limit of zero lepton asymmetry and small mixing angle. In this scenario the sterile neutrino has a momentum distribution

$$f_s(p) = \frac{\beta}{e^{p/T_\nu} + 1}, \quad (65)$$

where β is a normalization factor, leading to

$$\Delta N_{\text{eff}} = \beta, \quad \omega_s = \beta \frac{m_s}{94.1 \text{ eV}}, \quad m_s^{\text{eff}} = \beta m_s = \Delta N_{\text{eff}} m_s. \quad (66)$$

The DW and the TH models have an exact degeneracy, since they are related by $\alpha = \beta^{1/4}$ and $m_s^{\text{TH}} = m_s^{\text{DW}} \beta^{1/4}$ [263, 264].

6.2. Physical effects as radiation in the early universe

As relativistic components, additional neutrino degrees of freedom change the time of matter-radiation equality, whose redshift z_{eq} is given by

$$1 + z_{\text{eq}} = \frac{\rho_m}{\rho_r} = \frac{\omega_m}{\omega_r} = \frac{\omega_m}{\omega_\gamma} \frac{1}{1 + 0.2271 N_{\text{eff}}}, \quad (67)$$

where ρ_m and ρ_r are the matter and radiation densities, $\omega_i = \Omega_i h^2$, with $\Omega_i = \rho_i / \rho_c$, and we used Eq. (59).

A shift in the matter-radiation equality affects the position and the shape of the acoustic peaks of the CMB (see Ref. [16]). At photon decoupling (also called “recombination”) the extra radiation component enhances the expansion rate $H = \dot{a}/a$, where $a(t)$ is the scale factor in the Friedmann-Robertson-Walker metric (see, for example, Ref. [252]). This increase of H generates a decrease of the comoving sound horizon $r_s \propto H^{-1}$ [265] and a reduction of the angular scale of the acoustic peaks $\theta_s = r_s/D_A$, where D_A is the angular diameter distance, leading to a shift of the CMB peaks towards higher multipoles (see Fig. 2(a) of Ref. [16]). In addition, if matter-radiation equality is delayed, the amplitude of the first CMB peak at $\ell \simeq 200$ is increased by the early Integrated Sachs Wolfe (ISW) effect, since decoupling occurs when matter domination is at an earlier stage and the subdominant radiation component causes a slow decrease of the gravitational potential (see Figs. 2(a) and 2(b) of Ref. [16]).

These effects of additional relativistic neutrinos can be partially compensated if other cosmological parameters are simultaneously varied. For example, if the total matter density ω_m is also increased without altering the baryon density ω_b , so that the ratio between odd and even CMB peaks is not altered, according to Eq. (67) z_{eq} can be kept fixed and the two effects discussed above do not appear. However, one cannot obtain exactly the same CMB spectrum as in the standard case, because additional relativistic neutrinos increase the Silk damping effect at high multipoles [265–267].

Silk damping is a diffusion damping of the oscillations in the plasma which occurs at high-multipoles because the decoupling of the baryon-photon interactions is not an instantaneous process. During the time when the decoupling occurs, radiation free-streams and the temperature fluctuations at scales smaller than the radiation free-streaming scale are damped, because on such scales photons can move freely from underdensities to overdensities and vice versa. The damping depends on the ratio r_d/r_s , where $r_d \propto H^{-1/2}$ is the photon diffusion length at recombination [265]. Since at fixed z_{eq} we have $H^2 \propto \rho_r = (1 + 0.2271 N_{\text{eff}}) \rho_\gamma$, an increase of N_{eff} corresponds to an increase of H and an increase of $r_d/r_s \propto H^{1/2}$, which enhances the Silk damping at high-multipoles [265].

Another important effect is related to BBN: the number of relativistic degrees of freedom fixes the expansion rate during BBN, that in turn fixes the abundances of light elements. BBN can thus give strong constraints on N_{eff} from the observations of the primordial abundances of light elements [268–271]. According to Ref. [272], BBN limits the effective number of additional relativistic species to $\Delta N_{\text{eff}} < 1$ at 95% C.L., regardless of the inclusion of CMB constraints on the baryon density $\Omega_b h^2$. More recently, the authors of Ref. [273] obtained $\Delta N_{\text{eff}} < 0.2$ at 95% C.L. considering the BBN and CMB data.

6.3. Physical effects as massive component

Massive neutrinos have an effect in the early Universe due to their velocity. Until they are relativistic they free-stream over distances of the order of the Hubble radius H^{-1} . After they become non-relativistic their comoving free-streaming length diminishes together with their velocity. As a consequence, there is a maximum comoving free-streaming length at the time of the non-relativistic transition, which corresponds today to the length $\lambda_{\text{nr}} = 2\pi/k_{\text{nr}}$, with the wavenumber k_{nr} given by [252]

$$k_{\text{nr}} \simeq 0.0178 \Omega_m^{1/2} \left(\frac{T_\nu}{T_s} \right)^{1/2} \left(\frac{m_s}{1 \text{ eV}} \right)^{1/2} h \text{ Mpc}^{-1}. \quad (68)$$

The neutrino free-streaming produces a suppression in the matter power spectrum at scales smaller than λ_{nr} which has two causes: the absence of the contribution of neutrino perturbations and a suppression of the growth of Cold Dark Matter (CDM) perturbations (see, for example, Refs. [56, 251, 252]).

6.4. Current bounds from cosmology

The best measurements of the CMB anisotropies come from the second data release of the Planck satellite experiment (Planck 2015) [76, 274], which improve the results of the first data release (Planck 2013) [255, 275]. Concerning neutrinos, in Ref. [76] the Planck collaboration presented constraints on the sum of the active neutrino masses $\sum m_\nu$, on the effective number of relativistic species N_{eff} , plus joint constraints on $(\sum m_\nu, N_{\text{eff}})$ and on $(m_s^{\text{eff}}, \Delta N_{\text{eff}})$.

In the analysis of the Planck collaboration [76] the constraints on N_{eff} alone have been obtained considering massless neutrinos in the $\Lambda\text{CDM} + N_{\text{eff}}$ model. However, it is interesting to present them in order to understand how the constraints on N_{eff} change when different experimental results are taken into account. Considering the temperature (Planck TT) and the low- ℓ polarization (lowP) data, $N_{\text{eff}} = 3.13 \pm 0.32$ [76], which is consistent with the standard three-neutrino value $N_{\text{eff}} = 3.046$. The inclusion of BAO observations [276–278] tightens slightly the constraint to $N_{\text{eff}} = 3.15 \pm 0.23$, leading to the upper bound $\Delta N_{\text{eff}} < 1$ at more than 3σ [76].

Considering both m_s^{eff} and ΔN_{eff} as free parameters in the fit of cosmological data in a $\Lambda\text{CDM} + N_{\text{eff}} + m_s^{\text{eff}}$ model, the Planck collaboration obtained [76]

$$\left. \begin{array}{l} N_{\text{eff}} < 3.7 \\ m_s^{\text{eff}} < 0.52 \text{ eV} \end{array} \right\} 95\%, \text{ Planck TT+lowP+lensing+BAO}. \quad (69)$$

In this case, the constraint on N_{eff} is not significantly changed with respect to the $\Lambda\text{CDM} + N_{\text{eff}}$ model, and $\Delta N_{\text{eff}} = 1$ is still excluded at more than 3σ . High values for ΔN_{eff} are allowed preferably for sterile neutrinos with small effective masses, corresponding to high values of the rms amplitude σ_8 of linear fluctuations today at a scale of $8h^{-1}$ Mpc. On the contrary, for $m_s^{\text{eff}} \simeq 1 \text{ eV}$ one obtains small values of σ_8 , because neutrino free-streaming

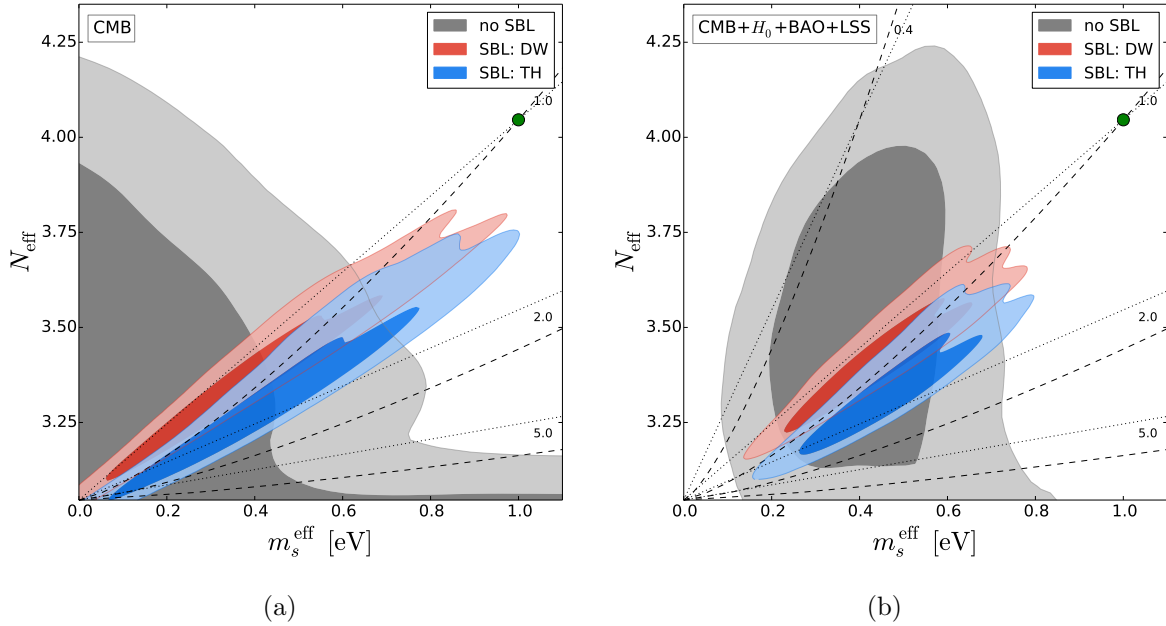


Figure 7. Allowed 1σ and 2σ regions in the m_s^{eff} - N_{eff} plane for the $\Lambda\text{CDM} + N_{\text{eff}} + m_s^{\text{eff}}$ model with three different combinations for the SBL prior on m_s : no SBL prior (gray), with SBL prior in the DW scenario (red) and in the TH scenario (blue). The dotted (dashed) lines correspond to constant values, indicated in eV, for m_s in the DW (TH) scenario. The green circle represents a fully thermalized sterile neutrino with $m_s = 1$ eV. The two figures, adapted from Ref. [291], have been obtained with different cosmological data sets. (a): CMB data only (Planck 2013 TT at $\ell < 2500$, WMAP E -mode polarization at $\ell < 23$, ACT and SPT data at high ℓ). (b): CMB data, the prior $H_0 = 73.8 \pm 2.4 \text{ Km s}^{-1} \text{ Mpc}^{-1}$ from HST [292], the BAO measurements of the 6dFGRS [278], SDSS-II [293], and BOSS DR9 [294] surveys, and the cluster mass distribution at low and high redshift calculated from the data of the Chandra Cluster Cosmology Project [286] with the likelihood implementation of Ref. [287].

suppresses the amplitude of fluctuations at small scales. In fact, as we will discuss in the following, a massive sterile neutrino can help solving the current tension between CMB measurements and astrophysical determinations of σ_8 (the values obtained for σ_8 from weak lensing [279–283], cluster counts [284, 285], cluster mass functions [286, 287] and redshift space distortions [288–290] are lower than CMB estimates [76]).

Remember that we are dealing with the effective mass m_s^{eff} , which is related to m_s by Eqs. (61) and (62) in the general case, by Eq. (64) in the TH scenario, and by Eq. (66) in the DW scenario. Therefore, in spite of the stringent upper bound (69) on m_s^{eff} , it is still possible to have a neutrino with $m_s \approx 1$ eV if ΔN_{eff} is small. However, if the sterile neutrinos are generated by active-sterile oscillations in the early Universe [256–261], they are fully thermalized well before CMB decoupling, resulting in $\Delta N_{\text{eff}} \simeq 1$, which is disfavored by the bound (69)¹⁹. This problem led several authors to propose new

¹⁹ Previous bounds on ΔN_{eff} for sterile neutrinos at the eV mass scale have been discussed in Refs. [270, 295–299].

mechanisms that can relieve the tension: a large lepton asymmetry [259, 300–310], new neutrino interactions [311–321], entropy production after neutrino decoupling [322], neutrino decay [323], very low reheating temperature [324, 325], time varying dark energy components [298], a larger cosmic expansion rate at the time of sterile neutrino production [326], inflationary freedom [327].

The authors of Refs. [188, 215, 291, 328, 329] performed combined fits of cosmological data and short-baseline (SBL) oscillation data in the framework of light sterile neutrino models. The general result is that the sterile neutrino mass is constrained at the scale of 1 eV by short-baseline oscillation data and the full thermalization of the sterile neutrinos in the early Universe is disfavored by cosmological data. As an example, in Fig. 7(a), adapted from Ref. [291], we show how the addition of the SBL prior on m_s in the DW (red) and in the TH (blue) scenarios changes the allowed regions in the $m_s^{\text{eff}}-N_{\text{eff}}$ plane when the CMB data from Planck 2013 (TT, $\ell < 2500$), WMAP (E -mode polarization at $\ell < 23$) and ACT/SPT (high- ℓ temperature spectrum) are considered. The dotted (dashed) lines correspond to constant values of m_s in the DW (TH) scenario, with the values in eV written near the lines. One can note that since CMB data force the allowed regions to be as plotted in gray in Fig. 7(a) N_{eff} and m_s^{eff} cannot be both large at the same time. Since the SBL prior requires $m_s \approx 1$ eV, in the combined analysis N_{eff} is constrained below about 3.75 at 2σ .

While CMB data disfavor eV-scale neutrino masses and the presence of additional light sterile neutrino in cosmology, LSS probes give some hints in favor of massive neutrinos. Results in this direction were obtained, for example, in Ref. [284], suggesting a preference for $\sum m_\nu = 0.22 \pm 0.09$ eV for the active neutrinos if the Planck 2013 cluster counts through the Sunyaev-Zel’dovich (SZ) effect are considered together with CMB and BAO data. Some of the analyses in the 2015 update of Planck SZ cluster counts continue to indicate a preference for nonzero neutrino masses (see, for example, Fig. 12 in Ref. [285]). These results arise from the fact that the free-streaming of massive neutrinos can reduce the tension between the values of σ_8 obtained with CMB and LSS data [279–290]. For the light sterile neutrinos, similar analyses were performed in the $\Lambda\text{CDM} + N_{\text{eff}} + m_s^{\text{eff}}$ model by several authors [291, 328–333], in spite of some tension between different datasets [334].

Figure 7(b), adapted from Ref. [291], shows the allowed regions in the $m_s^{\text{eff}}-N_{\text{eff}}$ plane corresponding to those in Fig. 7(a) with the addition to the cosmological data set of the prior on $H_0 = 73.8 \pm 2.4 \text{ Km s}^{-1} \text{ Mpc}^{-1}$ from HST [292], the BAO measurements of the 6dFGRS [278], SDSS-II [293], and BOSS DR9 [294] surveys, and the cluster mass distribution at low and high redshift calculated from the data of the Chandra Cluster Cosmology Project [286] with the likelihood implementation of Ref. [287]. Comparing the gray allowed regions in Figs. 7(a) and 7(b) one can see that the inclusion of LSS data favor values of m_s^{eff} around 0.2 – 0.6 eV. The inclusion of the SBL prior (which restricts m_s around 1 eV) conserves this indication by restricting the allowed value of N_{eff} well below $N_{\text{eff}} = 4$, disfavoring a full thermalization of the sterile neutrino.

The preference for $m_s^{\text{eff}} \approx 0.2 - 0.6$ eV is driven mainly by the inclusion of the

Project	neutrino	source	E (MeV)	L (m)	status
SAGE [335, 336]	ν_e	^{51}Cr	0.75	$\lesssim 1$	in preparation
LENS [337]	$\nu_e, \bar{\nu}_e$	$^{51}\text{Cr}, ^6\text{He}$	$0.75, \lesssim 3.5$	$\lesssim 3$	abandoned
CeLAND [338, 339]	$\bar{\nu}_e$	^{144}Ce	$1.8 - 3$	$\lesssim 6$	abandoned
Daya Bay [340]	$\bar{\nu}_e$	^{144}Ce	$1.8 - 3$	$1.5 - 8$	proposal
LENA [341]	ν_e	$^{51}\text{Cr}, ^{37}\text{Ar}$	0.75, 0.81	$\lesssim 90$	abandoned
CeSOX [342–344]	$\bar{\nu}_e$	^{144}Ce	$1.8 - 3$	$5 - 12$	in preparation
CrSOX [342, 344]	ν_e	^{51}Cr	0.75	$5 - 12$	proposal
JUNO [345]	$\bar{\nu}_e$	^{144}Ce	$1.8 - 3$	$\lesssim 32$	proposal

Table 6. Main features of proposed source experiments.

SZ cluster counts from Planck 2013, but similar results are obtained with different datasets [291, 332]. In all these cases, the presence of the light sterile neutrino has two effects: its free-streaming reduces the fluctuations at small scales, and hence σ_8 is decreased, while the presence of additional radiation in the primordial Universe leads to a slight increase of H_0 . The results obtained from the LSS measurements, however, can suffer from unaccounted systematics or some bias in the determination of the cluster masses. Therefore, a definite confirmation or rejection of the LSS preference for a massive sterile neutrino must await future observations and analyses.

7. Conclusions and perspectives

The reactor, Gallium and LSND anomalies can be explained by neutrino oscillations if the standard three-neutrino mixing paradigm is extended with the addition of light sterile neutrinos which can give us important information on the new physics beyond the Standard Model.

As discussed in Section 4, the global fits of neutrino oscillation data in the framework of mixing schemes with one or more sterile neutrinos suffer from a tension between the results of appearance and disappearance short-baseline neutrino oscillation experiments. Moreover, as discussed in Section 6, the cosmological data indicate a tension between the necessity to have a sterile neutrino mass at the eV scale and the expected full thermalization of the sterile neutrinos through active-sterile oscillations in the early Universe. Hence, the possible existence of light sterile neutrinos at the eV scale is a hot topic of current research and discussions.

The severe appearance-disappearance tension found in the global analyses of short-baseline neutrino oscillation data [109, 111] can be alleviated adopting the “pragmatic approach” advocated in Ref. [111], in which the anomalous MiniBooNE low-energy excess of ν_e -like events is neglected. The cause of this excess is going to be investigated in the MicroBooNE experiment at Fermilab [216–218].

There is an impressive program of many experimental projects aiming at testing

Project	P_{th} (MW)	M_{target} (tons)	L (m)	Depth (m.w.e.)
Nucifer (FRA) [357]	70	0.8	7	13
Stereo (FRA) [12]	57	1.75	9 – 12	18
Neutrino-4 (RUS) [358]	100	1.5	6 – 11	10
Poseidon (RUS) [359]	100	3	5 – 8	15
DANSS (RUS) [360]	3000	0.9	10 – 12	50
SoLid (BEL) [361]	45 – 80	3	6 – 8	10
Hanbit (KOR) [362]	2800	1	27	10 – 23
Hanaro (KOR) [362]	30	0.5	6	few
Prospect (USA) [363]	85	1, 10	7, 18	few
CARR (CHN) [364]	60	~ 1	7, 11	few

Table 7. Main features of proposed reactor experiments.

the short-baseline oscillations due to sterile neutrinos (see also the reviews in Refs. [346–351]). It is convenient to divide them in the following three categories (see, however, also the proposals in Refs. [352–354] out of these categories):

Source experiments. These experiments use radioactive sources of ν_e or $\bar{\nu}_e$ placed near or inside a large detector. Table 6 presents a list of the projects which have been proposed (see also Ref. [349]). To our knowledge, only the SAGE [335, 336] and CeSOX [342–344] experiments are in preparation.

Reactor experiments. These experiments use a reactor $\bar{\nu}_e$ source with a detector placed at a distance of the order of 10 m. There are several experiments in preparation, as shown by the list in Tab. 7 (see also Ref. [350]).

Accelerator experiments. These experiments, listed in Tab. 8 (see also Ref. [351]), aim at checking the short-baseline $\bar{\nu}_\mu \rightarrow \bar{\nu}_e$ LSND signal (see Section 3.3) in both neutrino ($\nu_\mu \rightarrow \nu_e$) and antineutrino ($\bar{\nu}_\mu \rightarrow \bar{\nu}_e$) mode (see also the nuSTORM proposal in Ref. [355]). They will also look for the associated ν_μ and $\bar{\nu}_\mu$ disappearance (see also the NESSiE proposal in Ref. [356]).

The aim of most of these experiments is to reveal short-baseline oscillations in a robust way by measuring distortions in the neutrino spectrum or variations of the flavor neutrino detection probability as a function of distance. In source experiments with monochromatic ν_e ’s generated by nuclear electron capture (for example SAGE [335, 336] and CrSOX [342, 344]), ν_e disappearance can be measured as a function of distance inside a sufficiently large detector. In source experiments with a continuous $\bar{\nu}_e$ spectrum generated by nuclear β decay (for example CeSOX [342–344]) and in reactor experiments (for example Stereo [12]) both effects can be measured inside a sufficiently large detector with a sufficient energy resolution. Some reactor experiments use two detectors at different distances (for example Prospect [363] and CARR [364]) or a movable detector (for example DANSS [360]).

Project	P (MW)	M_{target} (tons)	E (MeV)	L (m)
SBN (USA) [365]	> 0.09	112, 89, 476	~ 800	110, 470, 600
J-PARC MLF (JPN) [387, 388]	~ 1	50	~ 40	20
KPipe (JPN) [389]	~ 1	684	~ 236	32 – 152
nuPRISM (JPN) [390]	~ 1	4000 – 8000	200 – 1000	1000 – 2000
IsoDAR-KamLAND (JPN) [354, 391, 392]	0.6	1000	~ 6.5	10 – 40
IsoDAR-JUNO (CHN) [345, 392]	0.6	20000	~ 6.5	20 – 100
OscSNS (USA) [393]	1.4	450	~ 40	50 – 70

Table 8. Main features of proposed accelerator experiments.

For accelerator experiments a crucial ingredient for reaching a robust result is the presence of “near” and “far” detectors (as, for example, in the SBN [365] experiment). The near detector provides a normalization of the neutrino flux and cross section which allows to measure the oscillations between the two detectors with small systematic uncertainty.

Since several of the experiments listed in Tabs. 6–8 will be performed in the next years, there are optimistic hopes that the important open problem of the existence of light sterile neutrinos will be solved soon. Let us emphasize that a positive result would be a major discovery which would have a profound impact not only on neutrino physics, but on our whole view of fundamental physics, because sterile neutrinos are elementary particles beyond the Standard Model. Hence, their existence would prove that there is new physics beyond the Standard Model at low-energies and their properties can give important information on this new physics.

For neutrino physics, a discovery of the existence of light sterile neutrinos would open a rich field of experimental and theoretical research on the properties of the sterile neutrinos, their mixing with the active neutrinos and their role in neutrino experiments (e.g. in solar [15, 87, 106, 109, 167, 200–202, 366, 367], long-baseline [84–86, 368, 369], and atmospheric [83, 166, 208–210, 370–375] neutrino experiments) in astrophysics (e.g. in supernova neutrino experiments [169, 376–383] and indirect dark matter detection [384]), high-energy cosmic neutrinos [257, 385, 386], and in cosmology (see Section 6). We think that this is a great opportunity which stimulates the great interest in the search for light sterile neutrinos.

Acknowledgments

The work of S. Gariazzo, C. Giunti and M. Laveder is supported by the research grant *Theoretical Astroparticle Physics* number 2012CPPYP7 under the program PRIN 2012 funded by the Ministero dell’Istruzione, Università e della Ricerca (MIUR). The work of YFL is supported in part by the National Natural Science Foundation of China under

Grant Nos. 11135009 and 11305193, by the Tianjin Science Technology Research Funds of China under Grant No. 12JCYBJC3200, and by the joint project of RFBR (Russia, 15-52-53112) and NSFC (China, 11511130016). E.M. Zavanin thanks the support of funding grants 2013/02518-7 and 2014/23980-3, São Paulo Research Foundation (FAPESP).

References

- [1] Pontecorvo B 1968 *Sov. Phys. JETP* **26** 984–988
- [2] Bilenky S M, Giunti C and Grimus W 1999 *Prog. Part. Nucl. Phys.* **43** 1 (*Preprint hep-ph/9812360*)
- [3] Volkas R R 2002 *Prog. Part. Nucl. Phys.* **48** 161–174 (*Preprint hep-ph/0111326*)
- [4] Gonzalez-Garcia M and Nir Y 2003 *Rev. Mod. Phys.* **75** 345–402 (*Preprint hep-ph/0202058*)
- [5] Maltoni M, Schwetz T, Tortola M and Valle J 2004 *New J. Phys.* **6** 122 (*Preprint hep-ph/0405172*)
- [6] Strumia A and Vissani F (*Preprint hep-ph/0606054*)
- [7] Gonzalez-Garcia M C and Maltoni M 2008 *Phys. Rept.* **460** 1–129 (*Preprint arXiv:0704.1800*)
- [8] Boyarsky A, Ruchayskiy O and Shaposhnikov M 2009 *Ann. Rev. Nucl. Part. Sci.* **59** 191–214 (*Preprint arXiv:0901.0011*)
- [9] Kusenko A 2009 *Phys. Rept.* **481** 1–28 (*Preprint arXiv:0906.2968*)
- [10] Hannestad S 2010 *Prog. Part. Nucl. Phys.* **65** 2010 185–208 (*Preprint arXiv:1007.0658*)
- [11] Rodejohann W 2011 *Int. J. Mod. Phys. E* **20** 1833–1930 (*Preprint arXiv:1106.1334*)
- [12] Abazajian K N *et al.* (*Preprint arXiv:1204.5379*)
- [13] Rodejohann W 2012 *J. Phys. G* **39** 124008 (*Preprint arXiv:1206.2560*)
- [14] Conrad J, Ignarra C, Karagiorgi G, Shaevitz M and Spitz J 2013 *Adv.High Energy Phys.* **2013** 163897 (*Preprint arXiv:1207.4765*)
- [15] Palazzo A 2013 *Mod.Phys.Lett. A* **28** 1330004 (*Preprint arXiv:1302.1102*)
- [16] Archidiacono M, Giusarma E, Hannestad S and Mena O 2013 *Adv.High Energy Phys.* **2013** 191047 (*Preprint arXiv:1307.0637*)
- [17] Bellini G, Ludhova L, Ranucci G and Villante F 2014 *Adv.High Energy Phys.* **2014** 191960 (*Preprint arXiv:1310.7858*)
- [18] Drewes M 2013 *International Journal of Modern Physics E, Vol.* **22** 1330019 (*Preprint arXiv:1303.6912*)
- [19] Boyarsky A, Iakubovskiy D and Ruchayskiy O 2012 *Phys.Dark Univ.* **1** 136–154 (*Preprint arXiv:1306.4954*)
- [20] Vogel P, Wen L and Zhang C 2015 *Nature Communications* **6** 6935 (*Preprint arXiv:1503.01059*)
- [21] de Holanda P C and Smirnov A Y 2004 *Phys. Rev. D* **69** 113002 (*Preprint hep-ph/0307266*)
- [22] de Holanda P C and Smirnov A Y 2011 *Phys. Rev. D* **83** 113011 (*Preprint arXiv:1012.5627*)
- [23] Das C, Pulido J and Picariello M 2009 *Phys. Rev. D* **79** 073010 (*Preprint arXiv:0902.1310*)
- [24] Kang S K, Kim Y D, Ko Y J and Siyeon K 2013 *Adv.High Energy Phys.* **2013** 138109 (*Preprint arXiv:1408.3211*)
- [25] Bakhti P and Farzan Y 2013 *JHEP* **1310** 200 (*Preprint arXiv:1308.2823*)
- [26] Palazzo A 2013 *JHEP* **1310** 172 (*Preprint arXiv:1308.5880*)
- [27] Girardi I, Meloni D, Ohlsson T, Zhang H and Zhou S 2014 *JHEP* **08** 057 (*Preprint arXiv:1405.6540*)
- [28] An F P *et al.* (DAYA-BAY) 2014 *Phys.Rev.Lett.* **113** 141802 (*Preprint arXiv:1407.7259*)
- [29] Asaka T, Blanchet S and Shaposhnikov M 2005 *Phys. Lett. B* **631** 151 (*Preprint hep-ph/0503065*)
- [30] Asaka T and Shaposhnikov M 2005 *Phys. Lett. B* **620** 17 (*Preprint hep-ph/0505013*)
- [31] Asaka T, Kusenko A and Shaposhnikov M 2006 *Phys. Lett. B* **638** 401–406 (*Preprint hep-ph/0602150*)

- [32] Asaka T, Laine M and Shaposhnikov M 2006 *JHEP* **06** 053 (*Preprint hep-ph/0605209*)
- [33] Asaka T, Laine M and Shaposhnikov M 2007 *JHEP* **01** 091 (*Preprint hep-ph/0612182*)
- [34] Antusch S and Fischer O 2015 *JHEP* **1505** 053 (*Preprint arXiv:1502.05915*)
- [35] Deppisch F F, Dev P S B and Pilaftsis A 2015 *New J. Phys.* **17** 075019 (*Preprint arXiv:1502.06541*)
- [36] Antusch S and Fischer O 2014 *JHEP* **1410** 94 (*Preprint arXiv:1407.6607*)
- [37] Ghosh D K, Senjanovic G and Zhang Y 2011 *Phys. Lett.* **B698** 420–424 (*Preprint arXiv:1010.3968*)
- [38] Barger V, Perez P F and Spinner S 2011 *Phys. Lett.* **B696** 509–512 (*Preprint arXiv:1010.4023*)
- [39] Grossman Y and Robinson D J 2011 *JHEP* **01** 132 (*Preprint arXiv:1009.2781*)
- [40] de Gouvea A and Huang W C 2012 *Phys. Rev.* **D85** 053006 (*Preprint arXiv:1110.6122*)
- [41] Chen C S and Takahashi R 2012 *Eur. Phys. J.* **C72** 2089 (*Preprint arXiv:1112.2102*)
- [42] Barry J, Rodejohann W and Zhang H 2012 *JCAP* **1201** 052 (*Preprint arXiv:1110.6382*)
- [43] Fong C S, Mohapatra R N and Sung I 2011 *Phys. Lett.* **B704** 171–178 (*Preprint arXiv:1107.4086*)
- [44] Zhang H 2012 *Phys. Lett.* **B714** 262–266 (*Preprint arXiv:1110.6838*)
- [45] Gu P H 2013 *Phys. Rev.* **D81** 095002 (*Preprint arXiv:1001.1341*)
- [46] Nemevsek M, Senjanovic G and Tello V 2013 *Phys.Rev.Lett.* **110** 151802 (*Preprint arXiv:1211.2837*)
- [47] Dev P S B and Pilaftsis A 2013 *Phys. Rev.* **D87** 053007 (*Preprint arXiv:1212.3808*)
- [48] Duerr M, Perez P F and Lindner M 2013 *Phys.Rev.* **D88** 051701 (*Preprint arXiv:1306.0568*)
- [49] Rodejohann W and Zhang H 2014 *Phys.Lett.* **B737** 81 (*Preprint arXiv:1407.2739*)
- [50] Rosner J L 2014 *Phys.Rev.* **D90** 035005 (*Preprint arXiv:1404.5198*)
- [51] Adhikari R, Borah D and Ma E (*Preprint arXiv:1411.4602*)
- [52] de Gouvea A and Hernandez D 2015 *JHEP* **10** 046 (*Preprint arXiv:1507.00916*)
- [53] Glashow S L 1961 *Nucl. Phys.* **22** 579–588
- [54] Weinberg S 1967 *Phys. Rev. Lett.* **19** 1264–1266
- [55] Salam A 1969 Proc. of the 8th Nobel Symposium on ‘Elementary particle theory, relativistic groups and analyticity’, Stockholm, Sweden, 1968, edited by N. Svartholm, p.367–377
- [56] Giunti C and Kim C W 2007 *Fundamentals of Neutrino Physics and Astrophysics* (Oxford, UK: Oxford University Press)
- [57] Bilenky S 2010 *Introduction to the physics of massive and mixed neutrinos* (Springer-Verlag Berlin Heidelberg)
- [58] Xing Z z and Zhou S 2011 *Neutrinos in particle physics, astronomy and cosmology* (Zhejiang University Press, Hangzhou)
- [59] Gonzalez-Garcia M, Maltoni M, Salvado J and Schwetz T 2012 *JHEP* **12** 123 (*Preprint arXiv:1209.3023*)
- [60] Beringer J *et al.* (Particle Data Group) 2012 *Phys. Rev.* **D86** 010001 URL <http://pdg.lbl.gov>
- [61] Foot R, Lew H and Volkas R R 1993 *J. Phys.* **G19** 361–372 (*Preprint hep-ph/9209259*)
- [62] Giunti C and Studenikin A 2015 *Rev.Mod.Phys.* **87** 531 (*Preprint arXiv:1403.6344*)
- [63] Mohapatra R N and Pal P B 2004 *Massive neutrinos in physics and astrophysics* (World Scientific)
- [64] Mohapatra R N and Smirnov A Y 2006 *Ann. Rev. Nucl. Part. Sci.* **56** 569–628 (*Preprint hep-ph/0603118*)
- [65] Bilenky S M and Petcov S T 1987 *Rev. Mod. Phys.* **59** 671
- [66] Glashow S L, Iliopoulos J and Maiani L 1970 *Phys. Rev.* **D2** 1285–1292
- [67] Schechter J and Valle J W F 1980 *Phys. Rev.* **D22** 2227
- [68] Lee B W and Shrock R E 1977 *Phys. Rev.* **D16** 1444
- [69] Antusch S *et al.* 2006 *JHEP* **10** 084 (*Preprint hep-ph/0607020*)
- [70] Jarlskog C 1990 *Phys.Lett.* **B241** 579
- [71] Bilenky S M, Grimus W and Neufeld H 1990 *Phys. Lett.* **B252** 119–122
- [72] Schael S *et al.* (ALEPH, DELPHI, L3, OPAL, SLD, LEP Electroweak Working Group, SLD

- Electroweak Group, SLD Heavy Flavour Group) 2006 *Phys. Rept.* **427** 257 (*Preprint hep-ex/0509008*)
- [73] Capozzi F, Fogli G, Lisi E, Marrone A, Montanino D and Palazzo A 2014 *Phys.Rev.* **D89** 093018 (*Preprint arXiv:1312.2878*)
 - [74] Forero D V, Tortola M and Valle J W F 2014 *Phys.Rev.* **D90** 093006 (*Preprint arXiv:1405.7540*)
 - [75] Gonzalez-Garcia M, Maltoni M and Schwetz T 2014 *JHEP* **1411** 052 (*Preprint arXiv:1409.5439*)
 - [76] Ade P A R *et al.* (Planck) (*Preprint arXiv:1502.01589*)
 - [77] Bilenky S and Giunti C 2015 *Int.J.Mod.Phys.* **A30** 0001 (*Preprint arXiv:1411.4791*)
 - [78] Bilenky S (*Preprint arXiv:1208.2497*)
 - [79] Bilenky S 2015 *Phys. Part. Nucl. Lett.* **12** 453–461 (*Preprint arXiv:1502.06158*)
 - [80] Okada N and Yasuda O 1997 *Int. J. Mod. Phys.* **A12** 3669–3694 (*Preprint hep-ph/9606411*)
 - [81] Bilenky S M, Giunti C and Grimus W 1998 *Eur. Phys. J.* **C1** 247–253 (*Preprint hep-ph/9607372*)
 - [82] Giunti C and Zavanin E M (*Preprint arXiv:1508.03172*)
 - [83] Bilenky S M, Giunti C, Grimus W and Schwetz T 1999 *Phys. Rev.* **D60** 073007 (*Preprint hep-ph/9903454*)
 - [84] de Gouvea A, Kelly K J and Kobach A 2015 *Phys.Rev.* **D91** 053005 (*Preprint arXiv:1412.1479*)
 - [85] Klop N and Palazzo A 2015 *Phys.Rev.* **D91** 073017 (*Preprint arXiv:1412.7524*)
 - [86] Berryman J M, de Gouvea A, Kelly K J and Kobach A 2015 *Phys. Rev.* **D92** 073012 (*Preprint arXiv:1507.03986*)
 - [87] Long H, Li Y and Giunti C 2013 *Phys. Rev. D* **87**, **113004** 113004 (*Preprint arXiv:1304.2207*)
 - [88] Sorel M, Conrad J and Shaevitz M 2004 *Phys. Rev.* **D70** 073004 (*Preprint hep-ph/0305255*)
 - [89] Karagiorgi G *et al.* 2007 *Phys. Rev.* **D75** 013011 (*Preprint hep-ph/0609177*)
 - [90] Maltoni M and Schwetz T 2007 *Phys. Rev.* **D76** 093005 (*Preprint arXiv:0705.0107*)
 - [91] Karagiorgi G, Djurcic Z, Conrad J, Shaevitz M H and Sorel M 2009 *Phys. Rev.* **D80** 073001 (*Preprint arXiv:0906.1997*)
 - [92] Blennow M and Fernandez-Martinez E 2011 *Phys. Lett.* **B704** 223–229 (*Preprint arXiv:1107.3992*)
 - [93] Nelson A E 2011 *Phys. Rev.* **D84** 053001 (*Preprint arXiv:1010.3970*)
 - [94] Fan J and Langacker P 2012 *JHEP* **04** 083 (*Preprint arXiv:1201.6662*)
 - [95] Kuflik E, McDermott S D and Zurek K M 2012 *Phys. Rev.* **D86** 033015 (*Preprint arXiv:1205.1791*)
 - [96] Huang J and Nelson A E 2013 *Phys.Rev.* **D88** 033016 (*Preprint arXiv:1306.6079*)
 - [97] Mention G *et al.* 2011 *Phys. Rev.* **D83** 073006 (*Preprint arXiv:1101.2755*)
 - [98] Mueller T A *et al.* 2011 *Phys. Rev.* **C83** 054615 (*Preprint arXiv:1101.2663*)
 - [99] Huber P 2011 *Phys. Rev.* **C84** 024617 (*Preprint arXiv:1106.0687*)
 - [100] Sinev V (*Preprint arXiv:1103.2452*)
 - [101] Kopp J, Maltoni M and Schwetz T 2011 *Phys. Rev. Lett.* **107** 091801 (*Preprint arXiv:1103.4570*)
 - [102] Giunti C and Laveder M 2011 *Phys.Rev.* **D84** 073008 (*Preprint arXiv:1107.1452*)
 - [103] Giunti C and Laveder M 2011 *Phys.Rev.* **D84** 093006 (*Preprint arXiv:1109.4033*)
 - [104] Giunti C and Laveder M 2011 *Phys. Lett.* **B706** 200–207 (*Preprint arXiv:1111.1069*)
 - [105] Ciuffoli E, Evslin J and Li H 2012 *JHEP* **12** 110 (*Preprint arXiv:1205.5499*)
 - [106] Giunti C, Laveder M, Li Y, Liu Q and Long H 2012 *Phys. Rev.* **D86** 113014 (*Preprint arXiv:1210.5715*)
 - [107] Giunti C, Laveder M, Li Y and Long H 2013 *Phys. Rev.* **D87** 013004 (*Preprint arXiv:1212.3805*)
 - [108] Zhang C, Qian X and Vogel P 2013 *Phys.Rev.* **D87** 073018 (*Preprint arXiv:1303.0900*)
 - [109] Kopp J, Machado P A N, Maltoni M and Schwetz T 2013 *JHEP* **1305** 050 (*Preprint arXiv:1303.3011*)
 - [110] Ivanov A N *et al.* 2013 *Phys. Rev. C* **88**, **055501** 055501 (*Preprint arXiv:1306.1995*)
 - [111] Giunti C, Laveder M, Li Y and Long H 2013 *Phys.Rev.* **D88** 073008 (*Preprint arXiv:1308.5288*)
 - [112] Fallot M, Cormon S, Estienne M, Algora A, Bui V *et al.* 2012 *Phys. Rev. Lett.* **109** 202504

- (Preprint arXiv:1208.3877)
- [113] Hayes A, Friar J, Garvey G and Jonkmans G 2014 *Phys.Rev.Lett.* **112** 202501 (Preprint arXiv:1309.4146)
 - [114] Dwyer D and Langford T 2015 *Phys.Rev.Lett.* **114** 012502 (Preprint arXiv:1407.1281)
 - [115] Ma X, Wang L, Chen Y, Zhong W and An F (Preprint arXiv:1405.6807)
 - [116] Sonzogni A, Johnson T and McCutchan E 2015 *Phys.Rev.* **C91** 011301
 - [117] Fang D L and Brown B A 2015 *Phys.Rev.* **C91** 025503 (Preprint arXiv:1502.02246)
 - [118] Zakari-Issoufou A A *et al.* (IGISOL) 2015 *Phys. Rev. Lett.* **115** 102503 (Preprint arXiv:1504.05812)
 - [119] Hayes A *et al.* 2015 *Phys. Rev.* **D92** 033015 (Preprint arXiv:1506.00583)
 - [120] Seo S H (RENO) 2015 *AIP Conf. Proc.* **1666** 080002 (Preprint arXiv:1410.7987)
 - [121] Crespo-Anadon J I (Double Chooz) 2015 *Nucl. Part. Phys. Proc.* **265-266** 99–104 (Preprint arXiv:1412.3698)
 - [122] Zhang C (Daya Bay) 2015 *AIP Conf. Proc.* **1666** 080003 (Preprint arXiv:1501.04991)
 - [123] Zhan L (Daya Bay) (Preprint arXiv:1506.01149)
 - [124] An F P *et al.* (Daya Bay) (Preprint arXiv:1508.04233)
 - [125] Von Feilitzsch F, Hahn A A and Schreckenbach K 1982 *Phys. Lett.* **B118** 162–166
 - [126] Schreckenbach K, Colvin G, Gelletly W and Von Feilitzsch F 1985 *Phys. Lett.* **B160** 325–330
 - [127] Hahn A A *et al.* 1989 *Phys. Lett.* **B218** 365–368
 - [128] Haag N, von Feilitzsch F, Oberauer L, Potzel W, Schreckenbach K *et al.* (Preprint arXiv:1405.3501)
 - [129] Haag N, Gtlein A, Hofmann M, Oberauer L, Potzel W *et al.* 2014 *Phys.Rev.Lett.* **112** 122501 (Preprint arXiv:1312.5601)
 - [130] Bemporad C, Gratta G and Vogel P 2002 *Rev. Mod. Phys.* **74** 297 (Preprint hep-ph/0107277)
 - [131] Fukugita M and Yanagida T 2003 *Physics of neutrinos and applications to astrophysics* (Springer)
 - [132] Declais Y *et al.* (Bugey) 1994 *Phys. Lett.* **B338** 383–389
 - [133] Kuvshinnikov A, Mikaelyan L, Nikolaev S, Skorokhvatov M and Etenko A 1991 *JETP Lett.* **54** 253–257
 - [134] Achkar B *et al.* (Bugey) 1995 *Nucl. Phys.* **B434** 503–534
 - [135] Zacek G *et al.* (CalTech-SIN-TUM) 1986 *Phys. Rev.* **D34** 2621–2636
 - [136] Hoummada A, Lazrak Mikou S, Bagieu G, Cavaignac J and Holm Koang D 1995 *Applied Radiation and Isotopes* **46** 449–450
 - [137] Vidyakin G S *et al.* (Krasnoyarsk) 1990 *Sov. Phys. JETP* **71** 424–426
 - [138] Afonin A I *et al.* 1988 *Sov. Phys. JETP* **67** 213–221
 - [139] Greenwood Z D *et al.* 1996 *Phys. Rev.* **D53** 6054–6064
 - [140] Apollonio M *et al.* (CHOOZ) 2003 *Eur. Phys. J.* **C27** 331 (Preprint hep-ex/0301017)
 - [141] Boehm F *et al.* (Palo Verde) 2001 *Phys. Rev.* **D64** 112001 (Preprint hep-ex/0107009)
 - [142] Abe Y *et al.* (Double Chooz) 2014 *JHEP* **1410** 86 (Preprint arXiv:1406.7763)
 - [143] Abdurashitov J N *et al.* (SAGE) 2006 *Phys. Rev.* **C73** 045805 (Preprint nucl-ex/0512041)
 - [144] Laveder M 2007 *Nucl. Phys. Proc. Suppl.* **168** 344–346
 - [145] Giunti C and Laveder M 2007 *Mod. Phys. Lett.* **A22** 2499–2509 (Preprint hep-ph/0610352)
 - [146] Acero M A, Giunti C and Laveder M 2008 *Phys. Rev.* **D78** 073009 (Preprint arXiv:0711.4222)
 - [147] Giunti C and Laveder M 2009 *Phys.Rev.* **D80** 013005 (Preprint arXiv:0902.1992)
 - [148] Giunti C and Laveder M 2011 *Phys. Rev.* **C83** 065504 (Preprint arXiv:1006.3244)
 - [149] Anselmann P *et al.* (GALLEX) 1995 *Phys. Lett.* **B342** 440–450
 - [150] Hampel W *et al.* (GALLEX) 1998 *Phys. Lett.* **B420** 114–126
 - [151] Kaether F, Hampel W, Heusser G, Kiko J and Kirsten T 2010 *Phys. Lett.* **B685** 47–54 (Preprint arXiv:1001.2731)
 - [152] Abdurashitov J N *et al.* (SAGE) 1996 *Phys. Rev. Lett.* **77** 4708–4711
 - [153] Abdurashitov J N *et al.* (SAGE) 1999 *Phys. Rev.* **C59** 2246–2263 (Preprint hep-ph/9803418)
 - [154] Abdurashitov J N *et al.* (SAGE) 2009 *Phys. Rev.* **C80** 015807 (Preprint arXiv:0901.2200)

- [155] Bahcall J N 1997 *Phys. Rev.* **C56** 3391 (*Preprint hep-ph/9710491*)
- [156] Haxton W C 1998 *Phys. Lett.* **B431** 110–118 (*Preprint nucl-th/9804011*)
- [157] Krofcheck D *et al.* 1985 *Phys. Rev. Lett.* **55** 1051–1054
- [158] Krofcheck D 1987 PhD Thesis, Ohio State University
- [159] Frekers D, Ejiri H, Akimune H, Adachi T, Bilgier B *et al.* 2011 *Phys. Lett.* **B706** 134–138
- [160] Athanassopoulos C *et al.* (LSND) 1995 *Phys. Rev. Lett.* **75** 2650–2653 (*Preprint nucl-ex/9504002*)
- [161] Aguilar A *et al.* (LSND) 2001 *Phys. Rev.* **D64** 112007 (*Preprint hep-ex/0104049*)
- [162] Armbruster B *et al.* 2000 *Nucl. Phys.* **A663** 803–806
- [163] Armbruster B *et al.* (KARMEN) 2002 *Phys. Rev.* **D65** 112001 (*Preprint hep-ex/0203021*)
- [164] Maltoni M and Schwetz T 2003 *Phys. Rev.* **D68** 033020 (*Preprint hep-ph/0304176*)
- [165] Gomez-Cadenas J and Gonzalez-Garcia M 1996 *Z.Phys.* **C71** 443–454 (*Preprint hep-ph/9504246*)
- [166] Goswami S 1997 *Phys. Rev.* **D55** 2931–2949 (*Preprint hep-ph/9507212*)
- [167] Giunti C, Gonzalez-Garcia M C and Pena-Garay C 2000 *Phys. Rev.* **D62** 013005 (*Preprint hep-ph/0001101*)
- [168] Barger V D, Kayser B, Learned J, Weiler T and Whisnant K 2000 *Phys. Lett.* **B489** 345–352 (*Preprint hep-ph/0008019*)
- [169] Peres O and Smirnov A 2001 *Nucl.Phys.* **B599** 3 (*Preprint hep-ph/0011054*)
- [170] Grimus W and Schwetz T 2001 *Eur. Phys. J.* **C20** 1–11 (*Preprint hep-ph/0102252*)
- [171] Strumia A 2002 *Phys. Lett.* **B539** 91–101 (*Preprint hep-ph/0201134*)
- [172] Maltoni M, Schwetz T, Tortola M A and Valle J W F 2002 *Nucl. Phys.* **B643** 321–338 (*Preprint hep-ph/0207157*)
- [173] Foot R 2003 *Mod. Phys. Lett.* **A18** 2079 (*Preprint hep-ph/0210393*)
- [174] Giunti C 2003 *Mod. Phys. Lett.* **A18** 1179–1186 (*Preprint hep-ph/0302173*)
- [175] Barger V, Marfatia D and Whisnant K 2003 *Phys. Lett.* **B576** 303 (*Preprint hep-ph/0308299*)
- [176] Goswami S and Rodejohann W 2007 *JHEP* **10** 073 (*Preprint arXiv:0706.1462*)
- [177] Schwetz T 2008 *JHEP* **02** 011 (*Preprint arXiv:0710.2985*)
- [178] Akhmedov E and Schwetz T 2010 *JHEP* **10** 115 (*Preprint arXiv:1007.4171*)
- [179] Giunti C and Laveder M 2008 *Phys. Rev.* **D77** 093002 (*Preprint arXiv:0707.4593*)
- [180] Giunti C and Laveder M 2010 *Phys.Rev.* **D82** 053005 (*Preprint arXiv:1005.4599*)
- [181] Giunti C and Laveder M 2010 *Phys.Rev.* **D82** 113009 (*Preprint arXiv:1008.4750*)
- [182] Giunti C and Laveder M 2010 *Phys.Rev.* **D82** 093016 (*Preprint arXiv:1010.1395*)
- [183] Giunti C and Laveder M 2011 *Phys. Rev.* **D83** 053006 (*Preprint arXiv:1012.0267*)
- [184] Donini A, Hernandez P, Lopez-Pavon J and Maltoni M 2011 *JHEP* **07** 105 (*Preprint arXiv:1106.0064*)
- [185] Conrad J and Shaevitz M 2012 *Phys. Rev.* **D85** 013017 (*Preprint arXiv:1106.5552*)
- [186] Karagiorgi G, Shaevitz M H and Conrad J M (*Preprint arXiv:1202.1024*)
- [187] Donini A, Hernandez P, Lopez-Pavon J, Maltoni M and Schwetz T 2012 *JHEP* **07** 161 (*Preprint arXiv:1205.5230*)
- [188] Archidiacono M, Fornengo N, Giunti C and Melchiorri A 2012 *Phys. Rev.* **D86** 065028 (*Preprint arXiv:1207.6515*)
- [189] Aguilar-Arevalo A A *et al.* (MiniBooNE) 2009 *Phys. Rev. Lett.* **102** 101802 (*Preprint arXiv:0812.2243*)
- [190] Aguilar-Arevalo A A *et al.* (MiniBooNE) 2010 *Phys. Rev. Lett.* **105** 181801 (*Preprint arXiv:1007.1150*)
- [191] Aguilar-Arevalo A *et al.* (MiniBooNE) 2013 *Phys.Rev.Lett.* **110** 161801 (*Preprint arXiv:1303.2588*)
- [192] Martini M, Ericson M and Chanfray G 2012 *Phys. Rev.* **D85** 093012 (*Preprint arXiv:1202.4745*)
- [193] Martini M, Ericson M and Chanfray G 2013 *Phys. Rev.* **D87** 013009 (*Preprint arXiv:1211.1523*)
- [194] Borodovsky L *et al.* (BNL-E776) 1992 *Phys. Rev. Lett.* **68** 274–277

- [195] Astier P *et al.* (NOMAD) 2003 *Phys. Lett.* **B570** 19–31 (*Preprint hep-ex/0306037*)
- [196] Antonello M *et al.* (ICARUS) 2013 *Eur.Phys.J.* **C73** 2599 (*Preprint arXiv:1307.4699*)
- [197] Agafonova N *et al.* (OPERA) 2013 *JHEP* **1307** 004 (*Preprint arXiv:1303.3953*)
- [198] Palazzo A 2015 *Phys.Rev.* **D91** 091301 (*Preprint arXiv:1503.03966*)
- [199] Donini A *et al.* 2007 *JHEP* **12** 013 (*Preprint arXiv:0704.0388*)
- [200] Giunti C and Li Y 2009 *Phys.Rev.* **D80** 113007 (*Preprint arXiv:0910.5856*)
- [201] Palazzo A 2011 *Phys. Rev.* **D83** 113013 (*Preprint arXiv:1105.1705*)
- [202] Palazzo A 2012 *Phys. Rev.* **D85** 077301 (*Preprint arXiv:1201.4280*)
- [203] Bodmann B E *et al.* (KARMEN.) 1994 *Phys. Lett.* **B332** 251–257
- [204] Armbruster B *et al.* (KARMEN) 1998 *Phys. Rev.* **C57** 3414–3424 (*Preprint hep-ex/9801007*)
- [205] Auerbach L B *et al.* (LSND) 2001 *Phys. Rev.* **C64** 065501 (*Preprint hep-ex/0105068*)
- [206] Dydak F *et al.* (CDHSW) 1984 *Phys. Lett.* **B134** 281
- [207] Barger V, Gao Y and Marfatia D 2012 *Phys. Rev.* **D85** 011302 (*Preprint arXiv:1109.5748*)
- [208] Razzaque S and Smirnov A Y 2012 *Phys. Rev.* **D85** 093010 (*Preprint arXiv:1203.5406*)
- [209] Esmaili A, Halzen F and Peres O L G 2012 *JCAP* **1211** 041 (*Preprint arXiv:1206.6903*)
- [210] Esmaili A and Smirnov A Y 2013 *JHEP* **1312** 014 (*Preprint arXiv:1307.6824*)
- [211] Hernandez D and Smirnov A Y 2012 *Phys. Lett.* **B706** 360–366 (*Preprint arXiv:1105.5946*)
- [212] Adamson P *et al.* (MINOS) 2011 *Phys. Rev. Lett.* **107** 011802 (*Preprint arXiv:1104.3922*)
- [213] Mahn K B M *et al.* (SciBooNE-MiniBooNE) 2012 *Phys. Rev.* **D85** 032007 (*Preprint arXiv:1106.5685*)
- [214] Cheng G *et al.* (SciBooNE-MiniBooNE) 2012 *Phys. Rev.* **D86** 052009 (*Preprint arXiv:1208.0322*)
- [215] Archidiacono M, Fornengo N, Giunti C, Hannestad S and Melchiorri A 2013 *Phys.Rev.* **D87** 125034 (*Preprint arXiv:1302.6720*)
- [216] Chen H *et al.* (MicroBooNE) 2007 FERMILAB-PROPOSAL-0974
- [217] Szelc A M (ArgoNeuT, MicroBooNE) 2015 *AIP Conf. Proc.* **1666** 180001
- [218] Katori T and Conrad J 2015 *Adv.High Energy Phys.* **2015** 362971 (*Preprint arXiv:1404.7759*)
- [219] Kraus C, Singer A, Valerius K and Weinheimer C 2013 *Eur.Phys.J.* **C73** 2323 (*Preprint arXiv:1210.4194*)
- [220] Belev A, Berlev A, Geraskin E, Golubev A, Likhovid N *et al.* 2013 *JETP Lett.* **97** 67–69 (*Preprint arXiv:1211.7193*)
- [221] Belev A *et al.* 2014 *J.Phys.* **G41** 015001 (*Preprint arXiv:1307.5687*)
- [222] Riis A S and Hannestad S 2011 *JCAP* **1102** 011 (*Preprint arXiv:1008.1495*)
- [223] Formaggio J A and Barrett J 2011 *Phys. Lett.* **B706** 68–71 (*Preprint arXiv:1105.1326*)
- [224] Riis A S, Hannestad S and Weinheimer C 2011 *Phys. Rev.* **C84** 045503 (*Preprint arXiv:1105.6005*)
- [225] Esmaili A and Peres O L G 2012 *Phys. Rev.* **D85** 117301 (*Preprint arXiv:1203.2632*)
- [226] Goswami S and Rodejohann W 2006 *Phys. Rev.* **D73** 113003 (*Preprint hep-ph/0512234*)
- [227] Barry J, Rodejohann W and Zhang H 2011 *JHEP* **07** 091 (*Preprint arXiv:1105.3911*)
- [228] Li Y and Liu S 2012 *Phys. Lett.* **B706** 406–411 (*Preprint arXiv:1110.5795*)
- [229] Girardi I, Meroni A and Petcov S T 2013 *JHEP* **1311** 146 (*Preprint arXiv:1308.5802*)
- [230] Pascoli S, Mitra M and Wong S 2014 *Phys.Rev.* **D90** 093005 (*Preprint arXiv:1310.6218*)
- [231] Meroni A and Peinado E 2014 *Phys.Rev.* **D90** 053002 (*Preprint arXiv:1406.3990*)
- [232] Abada A, Romeri V D and Teixeira A 2014 *JHEP* **1409** 074 (*Preprint arXiv:1406.6978*)
- [233] Giunti C and Zavanin E M 2015 *JHEP* **07** 171 (*Preprint arXiv:1505.00978*)
- [234] Pas H and Rodejohann W 2015 *New J. Phys.* **17** 115010 (*Preprint arXiv:1507.00170*)
- [235] Kraus C *et al.* 2005 *Eur. Phys. J.* **C40** 447–468 (*Preprint hep-ex/0412056*)
- [236] Aseev V *et al.* (Troitsk) 2011 *Phys. Rev.* **D84** 112003 (*Preprint arXiv:1108.5034*)
- [237] Mertens S (KATRIN) 2015 *Phys.Procedia* **61** 267–273
- [238] Dragoun O and Venos D (*Preprint arXiv:1504.07496*)
- [239] Drexlin G, Hannen V, Mertens S and Weinheimer C 2013 *Adv. High Energy Phys.* **2013** 293986

- (Preprint [arXiv:1307.0101](#))
- [240] Formaggio J 2014 *Phys.Dark Univ.* **4** 75–80
 - [241] Shrock R E 1980 *Phys. Lett.* **B96** 159
 - [242] Schreckenbach K, Colvin G and Von Feilitzsch F 1983 *Phys. Lett.* **B129** 265–268
 - [243] Ohshima T *et al.* 1993 *Phys. Rev.* **D47** 4840–4856
 - [244] Mortara J L *et al.* 1993 *Phys. Rev. Lett.* **70** 394–397
 - [245] Farzan Y, Peres O L G and Smirnov A Y 2001 *Nucl. Phys.* **B612** 59–97 (Preprint [hep-ph/0105105](#))
 - [246] Farzan Y and Smirnov A Y 2003 *Phys. Lett.* **B557** 224 (Preprint [hep-ph/0211341](#))
 - [247] de Gouvea A, Jenkins J and Vasudevan N 2007 *Phys. Rev.* **D75** 013003 (Preprint [hep-ph/0608147](#))
 - [248] Abdurashitov D, Berlev A, Likhovid N, Lokhov A, Tkachev I *et al.* 2015 *Phys.Atom.Nucl.* **78** 268–280
 - [249] Mertens S *et al.* 2015 *JCAP* **1502** 020 (Preprint [arXiv:1409.0920](#))
 - [250] Barry J, Heeck J and Rodejohann W 2014 *JHEP* **1407** 081 (Preprint [arXiv:1404.5955](#))
 - [251] Lesgourgues J and Pastor S 2014 *New J.Phys.* **16** 065002 (Preprint [arXiv:1404.1740](#))
 - [252] Lesgourgues J, Mangano G, Miele G and Pastor S 2013 *Neutrino Cosmology* (Cambridge University Press)
 - [253] Mangano G *et al.* 2005 *Nucl. Phys.* **B729** 221 (Preprint [hep-ph/0506164](#))
 - [254] Acero M A and Lesgourgues J 2009 *Phys. Rev.* **D79** 045026 (Preprint [arXiv:0812.2249](#))
 - [255] Ade P *et al.* (Planck Collaboration) 2014 *Astron.Astrophys.* **571** A16 (Preprint [arXiv:1303.5076](#))
 - [256] Dolgov A and Villante F 2004 *Nucl. Phys.* **B679** 261 (Preprint [hep-ph/0308083](#))
 - [257] Cirelli M, Marandella G, Strumia A and Vissani F 2005 *Nucl. Phys.* **B708** 215 (Preprint [hep-ph/0403158](#))
 - [258] Melchiorri A *et al.* 2009 *JCAP* **0901** 036 (Preprint [arXiv:0810.5133](#))
 - [259] Hannestad S, Tamborra I and Tram T 2012 *JCAP* **1207** 025 (Preprint [arXiv:1204.5861](#))
 - [260] Mirizzi A, Mangano G, Saviano N, Borriello E, Giunti C, Miele G and Pisanti O 2013 *Phys. Lett.* **B726** 8–14 (Preprint [arXiv:1303.5368](#))
 - [261] Hannestad S, Hansen R S, Tram T and Wong Y Y Y 2015 *JCAP* **1508** 019 (Preprint [arXiv:1506.05266](#))
 - [262] Dodelson S and Widrow L M 1994 *Phys. Rev. Lett.* **72** 17–20 (Preprint [hep-ph/9303287](#))
 - [263] Colombi S, Dodelson S and Widrow L M 1996 *Astrophys.J.* **458** 1 (Preprint [astro-ph/9505029](#))
 - [264] Cuoco A, Lesgourgues J, Mangano G and Pastor S 2005 *Phys. Rev.* **D71** 123501 (Preprint [astro-ph/0502465](#))
 - [265] Hou Z, Keisler R, Knox L, Millea M and Reichardt C 2013 *Phys.Rev.* **D87** 083008 (Preprint [arXiv:1104.2333](#))
 - [266] Bowen R, Hansen S H, Melchiorri A, Silk J and Trotta R 2002 *Mon.Not.Roy.Astron.Soc.* **334** 760 (Preprint [astro-ph/0110636](#))
 - [267] Bashinsky S and Seljak U 2004 *Phys. Rev.* **D69** 083002 (Preprint [astro-ph/0310198](#))
 - [268] Steigman G 2012 *Adv. High Energy Phys.* **2012** 268321 (Preprint [arXiv:1208.0032](#))
 - [269] Iocco F, Mangano G, Miele G, Pisanti O and Serpico P D 2009 *Phys.Rept.* **472** 1–76 (Preprint [arXiv:0809.0631](#))
 - [270] Jacques T D, Krauss L M and Lunardini C 2013 *Phys.Rev.* **D87** 083515 (Preprint [arXiv:1301.3119](#))
 - [271] Fields B D, Molaro P and Sarkar S 2014 *Chin.Phys.* **C38** (Preprint [arXiv:1412.1408](#))
 - [272] Mangano G and Serpico P D 2011 *Phys. Lett.* **B701** 296–299 (Preprint [arXiv:1103.1261](#))
 - [273] Cyburt R H, Fields B D, Olive K A and Yeh T H (Preprint [arXiv:1505.01076](#))
 - [274] Adam R *et al.* (Planck) (Preprint [arXiv:1502.01582](#))
 - [275] Ade P *et al.* (Planck) 2014 *Astron.Astrophys.* **571** A1 (Preprint [arXiv:1303.5062](#))
 - [276] Anderson L *et al.* (BOSS) 2014 *Mon.Not.Roy.Astron.Soc.* **441** 24–62 (Preprint [arXiv:1312.4877](#))

- [277] Ross A J, Samushia L, Howlett C, Percival W J, Burden A *et al.* 2015 *Mon.Not.Roy.Astron.Soc.* **449** 835–847 (*Preprint arXiv:1409.3242*)
- [278] Beutler F, Blake C, Colless M, Jones D H, Staveley-Smith L *et al.* 2011 *Mon.Not.Roy.Astron.Soc.* **416** 3017–3032 (*Preprint arXiv:1106.3366*)
- [279] Heymans C, Van Waerbeke L, Miller L, Erben T, Hildebrandt H *et al.* 2012 *Mon.Not.Roy.Astron.Soc.* **427** 146 (*Preprint arXiv:1210.0032*)
- [280] Kilbinger M, Fu L, Heymans C, Simpson F, Benjamin J *et al.* 2013 *Monthly Notices of the Royal Astronomical Society* **430** 2200–2220 (*Preprint arXiv:1212.3338*)
- [281] Kitching T *et al.* (CFHTLenS) 2014 *Mon.Not.Roy.Astron.Soc.* **442** 1326–1349 (*Preprint arXiv:1401.6842*)
- [282] Fu L, Kilbinger M, Erben T, Heymans C, Hildebrandt H *et al.* 2014 *Mon.Not.Roy.Astron.Soc.* **441** 2725–2743 (*Preprint arXiv:1404.5469*)
- [283] MacCrann N, Zuntz J, Bridle S, Jain B and Becker M R 2015 *Mon.Not.Roy.Astron.Soc.* **451** 2877 (*Preprint arXiv:1408.4742*)
- [284] Ade P A R *et al.* (Planck) 2014 *Astron.Astrophys.* **571** A20 (*Preprint arXiv:1303.5080*)
- [285] Ade P A R *et al.* (Planck) (*Preprint arXiv:1502.01597*)
- [286] Vikhlinin A *et al.* 2009 *Astrophys. J.* **692** 1060–1074 (*Preprint arXiv:0812.2720*)
- [287] Burenin R and Vikhlinin A 2012 *Astron.Lett.* **38** 347 (*Preprint arXiv:1202.2889*)
- [288] Beutler F *et al.* (BOSS) 2014 *Mon.Not.Roy.Astron.Soc.* **443** 1065 (*Preprint arXiv:1312.4611*)
- [289] Chuang C H *et al.* (*Preprint arXiv:1312.4889*)
- [290] Samushia L *et al.* 2014 *Mon.Not.Roy.Astron.Soc.* **439** 3504–3519 (*Preprint arXiv:1312.4899*)
- [291] Gariazzo S, Giunti C and Laveder M 2013 *JHEP* **1311** 211 (*Preprint arXiv:1309.3192*)
- [292] Riess A G, Macri L, Casertano S, Lampeitl H, Ferguson H C *et al.* 2011 *Astrophys.J.* **730** 119 (*Preprint arXiv:1103.2976*)
- [293] Padmanabhan N, Xu X, Eisenstein D J, Scalzo R, Cuesta A J *et al.* 2012 *Mon.Not.Roy.Astron.Soc.* **427** 2132–2145 (*Preprint arXiv:1202.0090*)
- [294] Anderson L, Aubourg E, Bailey S, Bizyaev D, Blanton M *et al.* 2013 *Mon.Not.Roy.Astron.Soc.* **428** 1036–1054 (*Preprint arXiv:1203.6594*)
- [295] Dodelson S, Melchiorri A and Slosar A 2006 *Phys. Rev. Lett.* **97** 04301 (*Preprint astro-ph/0511500*)
- [296] Hamann J, Hannestad S, Raffelt G G, Tamborra I and Wong Y Y 2010 *Phys. Rev. Lett.* **105** 181301 (*Preprint arXiv:1006.5276*)
- [297] Hamann J, Hannestad S, Raffelt G G and Wong Y Y 2011 *JCAP* **1109** 034 (*Preprint arXiv:1108.4136*)
- [298] Giusarma E, Archidiacono M, de Putter R, Melchiorri A and Mena O 2012 *Phys. Rev.* **D85** 083522 (*Preprint arXiv:1112.4661*)
- [299] Joudaki S, Abazajian K N and Kaplinghat M 2013 *Phys. Rev.* **D87** 065003 (*Preprint arXiv:1208.4354*)
- [300] Foot R and Volkas R R 1995 *Phys. Rev. Lett.* **75** 4350 (*Preprint hep-ph/9508275*)
- [301] Foot R and Volkas R R 1997 *Phys. Rev.* **D55** 5147–5176 (*Preprint hep-ph/9610229*)
- [302] Bell N F, Foot R and Volkas R R 1998 *Phys. Rev.* **D58** 105010 (*Preprint hep-ph/9805259*)
- [303] Bell N F, Volkas R R and Wong Y Y 1999 *Phys.Rev.* **D59** 113001 (*Preprint hep-ph/9809363*)
- [304] Shi X, Fuller G M and Abazajian K 1999 *Phys. Rev.* **D60** 063002 (*Preprint astro-ph/9905259*)
- [305] Di Bari P and Foot R 2000 *Phys. Rev.* **D61** 105012 (*Preprint hep-ph/9912215*)
- [306] Di Bari P and Foot R 2002 *Phys. Rev.* **D65** 045003 (*Preprint hep-ph/0103192*)
- [307] Chu Y Z and Cirelli M 2006 *Phys. Rev.* **D74** 085015 (*Preprint astro-ph/0608206*)
- [308] Mirizzi A, Saviano N, Miele G and Serpico P D 2012 *Phys.Rev.* **D86** 053009 (*Preprint arXiv:1206.1046*)
- [309] Saviano N *et al.* 2013 *Phys.Rev.* **D87** 073006 (*Preprint arXiv:1302.1200*)
- [310] Hannestad S, Hansen R S and Tram T 2013 *JCAP* **1304** 032 (*Preprint arXiv:1302.7279*)
- [311] Bento L and Berezhiani Z 2001 *Phys. Rev.* **D64** 115015 (*Preprint hep-ph/0108064*)

- [312] Dasgupta B and Kopp J 2014 *Phys.Rev.Lett.* **112** 031803 (*Preprint arXiv:1310.6337*)
- [313] Hannestad S, Hansen R S and Tram T 2014 *Phys.Rev.Lett.* **112** 031802 (*Preprint arXiv:1310.5926*)
- [314] Bringmann T, Hasenkamp J and Kersten J 2014 *JCAP* **1407** 042 (*Preprint arXiv:1312.4947*)
- [315] Cherry J F, Friedland A and Shoemaker I M (*Preprint arXiv:1411.1071*)
- [316] Ko P and Tang Y 2014 *Phys.Lett.* **B739** 62–67 (*Preprint arXiv:1404.0236*)
- [317] Archidiacono M, Hannestad S, Hansen R S and Tram T 2015 *Phys.Rev.* **D91** 065021 (*Preprint arXiv:1404.5915*)
- [318] Saviano N, Pisanti O, Mangano G and Mirizzi A 2014 *Phys.Rev.* **D90** 113009 (*Preprint arXiv:1409.1680*)
- [319] Mirizzi A, Mangano G, Pisanti O and Saviano N 2015 *Phys.Rev.* **D91** 025019 (*Preprint arXiv:1410.1385*)
- [320] Tang Y 2015 *Phys. Lett.* **B750** 201–208 (*Preprint arXiv:1501.00059*)
- [321] Chu X, Dasgupta B and Kopp J 2015 *JCAP* **1510** 011 (*Preprint arXiv:1505.02795*)
- [322] Ho C M and Scherrer R J 2013 *Phys.Rev.* **D87** 065016 (*Preprint arXiv:1212.1689*)
- [323] Gariazzo S, Giunti C and Laveder M (*Preprint arXiv:1404.6160*)
- [324] Gelmini G, Palomares-Ruiz S and Pascoli S 2004 *Phys. Rev. Lett.* **93** 081302 (*Preprint astro-ph/0403323*)
- [325] Smirnov A Y and Funchal R Z 2006 *Phys. Rev.* **D74** 013001 (*Preprint hep-ph/0603009*)
- [326] Rehagen T and Gelmini G B 2014 *JCAP* **1406** 044 (*Preprint arXiv:1402.0607*)
- [327] Gariazzo S, Giunti C and Laveder M 2015 *JCAP* **1504** 023 (*Preprint arXiv:1412.7405*)
- [328] Archidiacono M, Fornengo N, Gariazzo S, Giunti C, Hannestad S and Laveder M 2014 *JCAP* **1406** 031 (*Preprint arXiv:1404.1794*)
- [329] Bergstrom J, Gonzalez-Garcia M C, Niro V and Salvado J 2014 *JHEP* **1410** 104 (*Preprint arXiv:1407.3806*)
- [330] Wyman M, Rudd D H, Vanderveld R A and Hu W 2014 *Phys.Rev.Lett.* **112** 051302 (*Preprint arXiv:1307.7715*)
- [331] Hamann J and Hasenkamp J 2013 *JCAP* **1310** 044 (*Preprint arXiv:1308.3255*)
- [332] Battye R A and Moss A 2014 *Phys.Rev.Lett.* **112** 051303 (*Preprint arXiv:1308.5870*)
- [333] Giusarma E, Valentino E D, Lattanzi M, Melchiorri A and Mena O 2014 *Phys.Rev.* **D90** 043507 (*Preprint arXiv:1403.4852*)
- [334] Leistedt B, Peiris H V and Verde L 2014 *Phys.Rev.Lett.* **113** 041301 (*Preprint arXiv:1404.5950*)
- [335] Gavrin V N, Gorbachev V V, Veretenkin E P and Cleveland B T (*Preprint arXiv:1006.2103*)
- [336] Gavrin V *et al.* 2015 *Phys. Part. Nucl.* **46** 131–137
- [337] Agarwalla S K and Raghavan R S (*Preprint arXiv:1011.4509*)
- [338] Cribier M *et al.* 2011 *Phys. Rev. Lett.* **107** 201801 (*Preprint arXiv:1107.2335*)
- [339] Gando A *et al.* (*Preprint arXiv:1312.0896*)
- [340] Dwyer D, Heeger K, Littlejohn B and Vogel P 2013 *Phys.Rev.* **D87** 093002 (*Preprint arXiv:1109.6036*)
- [341] Novikov Y *et al.* (*Preprint arXiv:1110.2983*)
- [342] Bellini G *et al.* (Borexino) 2013 *JHEP* **1308** 038 (*Preprint arXiv:1304.7721*)
- [343] Gaffiot J *et al.* 2015 *Phys.Rev.* **D91** 072005 (*Preprint arXiv:1411.6694*)
- [344] Gaffiot J 2012 Talk presented at NOW 2014, Neutrino Oscillation Workshop, 7-14 September 2014, Conca Specchiulla, Otranto, Italy
- [345] An F *et al.* (JUNO) (*Preprint arXiv:1507.05613*)
- [346] Lhuillier D 2014 *PoS EPS-HEP2013* 522
- [347] Katori T 2015 *J.Phys.Conf.Ser.* **598** 012006 (*Preprint arXiv:1404.6882*)
- [348] Lasserre T 2014 *Phys.Dark Univ.* **4** 81–85 (*Preprint arXiv:1404.7352*)
- [349] Caccianiga B 2015 *AIP Conf. Proc.* **1666** 180002
- [350] Lhuillier D 2015 *AIP Conf. Proc.* **1666** 180003
- [351] Spitz J 2015 *AIP Conf. Proc.* **1666** 180004

- [352] Espinoza C, Lazauskas R and Volpe C 2013 *J.Phys.Conf.Ser.* **447** 012063
- [353] Agarwalla S K, Huber P and Link J M 2010 *JHEP* **01** 071 (*Preprint arXiv:0907.3145*)
- [354] Bungau A *et al.* 2012 *Phys.Rev.Lett.* **109** 141802 (*Preprint arXiv:1205.4419*)
- [355] Adey D *et al.* (nuSTORM) 2014 *Phys.Rev.D* (*Preprint arXiv:1402.5250*)
- [356] Stanco L, Dusini S, Longhin A, Bertolin A and Laveder M 2013 *Adv.High Energy Phys.* **2013** 948626 (*Preprint arXiv:1306.3455*)
- [357] Cucoanes A S (Nucifer) 2012 *J.Phys.Conf.Ser.* **375** 042063
- [358] Serebrov A P *et al.* (*Preprint arXiv:1310.5521*)
- [359] Derbin A V, Kayunov A S and Muratova V N (*Preprint arXiv:1204.2449*)
- [360] Danilov M (DANSS) (*Preprint arXiv:1412.0817*)
- [361] Vacheret A 2013 Talk presented at AAP 2013 Workshop, Seoul, 2013
- [362] Yeo I S, Joo K K, So S H, Song S H, Kim H J *et al.* 2014 *J.Korean Phys.Soc.* **64** 377–381
- [363] Ashenfelter J *et al.* (PROSPECT) (*Preprint arXiv:1309.7647*)
- [364] Guo G *et al.* (*Preprint arXiv:1303.0607*)
- [365] Acciarri R *et al.* (MicroBooNE, LAr1-ND, ICARUS-WA104) (*Preprint arXiv:1503.01520*)
- [366] Dooling D, Giunti C, Kang K and Kim C W 2000 *Phys. Rev.* **D61** 073011 (*Preprint hep-ph/9908513*)
- [367] Long H, Li Y and Giunti C 2013 *JHEP* **1308** 056 (*Preprint arXiv:1306.4051*)
- [368] Gandhi R, Kayser B, Masud M and Prakash S 2015 *JHEP* **11** 039 (*Preprint arXiv:1508.06275*)
- [369] Palazzo A (*Preprint arXiv:1509.03148*)
- [370] Maltoni M, Schwetz T, Tortola M A and Valle J W F 2003 *Phys. Rev.* **D67** 013011 (*Preprint hep-ph/0207227*)
- [371] Choubey S 2007 *JHEP* **12** 014 (*Preprint arXiv:0709.1937*)
- [372] Razzaque S and Smirnov A Y 2011 *JHEP* **07** 084 (*Preprint arXiv:1104.1390*)
- [373] Gandhi R and Ghoshal P 2012 *Phys. Rev.* **D86** 037301 (*Preprint arXiv:1108.4360*)
- [374] Esmaili A, Halzen F and Peres O L G 2013 *JCAP* **1307** 048 (*Preprint arXiv:1303.3294*)
- [375] Rajpoot S, Sahu S and Wang H C 2014 *Eur.Phys.J.* **C74** 2936 (*Preprint arXiv:1310.7075*)
- [376] Caldwell D O, Fuller G M and Qian Y Z 2000 *Phys. Rev.* **D61** 123005 (*Preprint astro-ph/9910175*)
- [377] Sorel M and Conrad J 2002 *Phys. Rev.* **D66** 033009 (*Preprint hep-ph/0112214*)
- [378] Choubey S, Harries N P and Ross G 2006 *Phys. Rev.* **D74** 053010 (*Preprint hep-ph/0605255*)
- [379] Choubey S, Harries N P and Ross G G 2007 *Phys. Rev.* **D76** 073013 (*Preprint hep-ph/0703092*)
- [380] Tamborra I, Raffelt G G, Huedepohl L and Janka H T 2012 *JCAP* **1201** 013 (*Preprint arXiv:1110.2104*)
- [381] Wu M R, Fischer T, Martinez-Pinedo G and Qian Y Z 2014 *Phys.Rev.* **D89** 061303 (*Preprint arXiv:1305.2382*)
- [382] Esmaili A, Peres O L G and Serpico P D 2014 *Phys.Rev.* **D90** 033013 (*Preprint arXiv:1402.1453*)
- [383] Warren M L, Meixner M, Mathews G, Hidaka J and Kajino T 2014 *Phys.Rev.* **D90** 103007 (*Preprint arXiv:1405.6101*)
- [384] Esmaili A and Peres O L 2012 *JCAP* **1205** 002 (*Preprint arXiv:1202.2869*)
- [385] Donini A and Yasuda O (*Preprint arXiv:0806.3029*)
- [386] Barry J, Mohapatra R N and Rodejohann W 2011 *Phys. Rev.* **D83** 113012 (*Preprint arXiv:1012.1761*)
- [387] Harada M *et al.* (JSNS2) (*Preprint arXiv:1310.1437*)
- [388] Ajimura S *et al.* 2015 *PTEP* **2015** 063C01 (*Preprint arXiv:1502.06324*)
- [389] Axani S *et al.* 2015 *Phys. Rev.* **D92** 092010 (*Preprint arXiv:1506.05811*)
- [390] Bhadra S *et al.* (nuPRISM Collaboration) (*Preprint arXiv:1412.3086*)
- [391] Aberle C *et al.* (*Preprint arXiv:1307.2949*)
- [392] Conrad J and Shaevitz M 2014 *Phys.Rev.* **D89** 057301 (*Preprint arXiv:1310.3857*)
- [393] Elnimr M *et al.* (OscSNS) (*Preprint arXiv:1307.7097*)