Data-driven spectral decomposition and forecasting of ergodic dynamical systems

Dimitrios Giannakis*

Courant Institute of Mathematical Sciences, New York University, New York, NY 10012, USA

Abstract

We develop a framework for dimension reduction, mode decomposition, and nonparametric forecasting of data generated by ergodic dynamical systems. This framework is based on a representation of the Koopman and Perron-Frobenius groups of unitary operators in a smooth orthonormal basis of the L^2 space of the dynamical system, acquired from time-ordered data through the diffusion maps algorithm. Using this representation, we compute Koopman eigenfunctions through a regularized advection-diffusion operator, and employ these eigenfunctions in dimension reduction maps with projectible dynamics and high smoothness for the given observation modality. In systems with pure point spectra, we construct a decomposition of the generator of the Koopman group into mutually commuting vector fields that transform naturally under changes of observation modality, which we reconstruct in data space through a representation of the pushforward map in the Koopman eigenfunction basis. We also establish a correspondence between Koopman operators and Laplace-Beltrami operators constructed from data in Takens delay-coordinate space, and use this correspondence to provide an interpretation of diffusion-mapped delay coordinates for this class of systems. Moreover, we take advantage of a special property of the Koopman eigenfunction basis, namely that the basis elements evolve as simple harmonic oscillators, to build nonparametric forecast models for probability densities and observables. In systems with more complex spectral behavior, including mixing systems, we develop a method inspired from time change in dynamical systems to transform the generator to a new operator with potentially improved spectral properties, and use that operator for vector field decomposition and nonparametric forecasting.

Keywords: Koopman operators, Perron-Frobenius operators, dynamic mode decomposition, ergodic dynamical systems, time change, nonparametric forecasting, kernel methods, diffusion maps

1. Introduction

1.1. Background and motivation

In many branches of science and engineering, one is faced with the problems of dimension reduction and forecasting of high-dimensional time series. When these time series are generated by ergodic dynamical systems (or by ergodic components of non-ergodic systems), they posses an important special property, namely that long-time averages are equivalent to expectation values with respect to an invariant measure of the dynamics. This property enables sampling of the full phase space from long time series and sufficiently high-dimensional observables, and data analysis algorithms can be employed to perform dimension reduction and forecasting of these systems with no a priori knowledge of the equations of motion. This nonparametric approach is useful in a variety of contexts, such as when the equations of motion are unknown or partially known, when the system cannot be feasibly simulated, or when the solutions of the equations of motion are complicated and a decomposition into simpler components (modes) is desired.

^{*}Corresponding author

Email address: dimitris@cims.nyu.edu (Dimitrios Giannakis)

Preprint submitted to Applied and Computational Harmonic Analysis

The vast array of methods developed to address these goals can be broadly categorized as state-space or operator-theoretic methods [1]. A popular state-space approach is to approximate a nonlinear dynamical system by a collection of local linear models on the tangent planes of the attractor [2-4]; other approaches construct global nonlinear models for the dynamical evolution map [5], or nonlinearly project the attractor to lower-dimensional Euclidean spaces and construct reduced models operating in those spaces [6–8]. A common element of these techniques is that the forward operators of the reduced models are defined in state space; i.e., they map the state at a given time to another state in the future. On the other hand, operator-theoretic techniques [1, 9–37, and others] shift attention away from the state-space perspective, and focus instead on the action of dynamical systems on spaces of observables or measures.

Remarkably, the action of a nonlinear dynamical system on appropriately constructed linear spaces of observables and measures can be characterized without approximation by groups (or semigroups) of *linear* operators, known as Koopman [38] or Perron-Frobenius operators, respectively. In particular, Koopman operators (also known as composition operators) act on observables by composition with the dynamical flow map, while Perron-Frobenius operators (also known as Ruelle [39] or transfer operators) act on measures by pullbacks. Typically, the spaces of observables and measures in question are infinite-dimensional, so one can think of a tradeoff between a finite-dimensional nonlinear system and a group of linear operators acting on an infinite-dimensional space. Nevertheless, the intrinsically linear structure of these spaces makes Koopman and Perron-Frobenius operators amenable to treatment through the full machinery of linear operator theory and the associated finite-dimensional approximation schemes (e.g., Galerkin methods). Data-driven operator-theoretic techniques exploit this structure to perform tasks such as spectral analysis of complex systems [9–11], identification of coherent sets (e.g., invariant, almost-invariant, periodic, and almost-periodic sets) [25–34], identification of dynamic modes [12–22], computation of ergodic and harmonic quotients [1, 24], nonparametric prediction [37], modeling of metastable [35] and slow-fast systems [36], control [23], and other applications. In particular, [1, 24] developed a method for analyzing ergodic and harmonic quotients based on the diffusion maps algorithm [40]; in what follows, we will use diffusion maps to learn smooth orthonormal basis sets of functions from the data, and employ these bases in various Galerkin and spectral methods for dimension reduction, mode decomposition, and nonparametric forecasting based on Koopman and Perron-Frobenius operators.

For appropriately chosen spaces of observables and measures, the Koopman and Perron-Frobenius operators are dual pairs, and therefore provide theoretically equivalent information. For instance, in the setting of an ergodic dynamical system, natural spaces of observables are L^2 spaces of complex-valued scalar functions associated with invariant probability measures, and natural spaces of measures are complex measures with L^2 densities. Yet, at an applied level, the fact that Koopman and Perron-Frobenius operators act on fundamentally different entities appears to have led to the development of two fairly distinct families of approximation techniques (though the dichotomy is not rigid, and there are references in the literature utilizing results from both the Koopman and Perron-Frobenius perspectives; e.g., [19]).

Historically, data-driven techniques based on Perron-Frobenius operators [25–36] began with the work of Dellnitz and Junge [25] in 1999. A common approach in these techniques is to approximate the spectrum of the Perron-Frobenius operator through a scheme known as Ulam's method [41]. Essentially, this involves partitioning the state space into a finite collection of disjoint subsets, and estimating the transition probabilities between these subsets by counting the corresponding transitions in a large ensemble of simulations or experiments. The resulting transition probability matrix can be interpreted as a Galerkin projection of a smoothed (compact) transfer operator for the system perturbed by a small amount of noise, and the eigenvectors of that matrix at eigenvalues on or near the unit circle are used to identify coherent sets. In subsequent work, Dellnitz, Froyland, et al. [26–30] studied certain classes of systems possessing quasi-compact Perron-Frobenius operators, where it was rigorously established that Ulam's method is able to provide accurate approximations of isolated Perron-Frobenius eigenvalues and their corresponding eigenfunctions.

Data-driven techniques based on Koopman operators were first developed by Mezić and Banaszuk [9] and Mezić [10] in 2004 and 2005, respectively. In particular, [10] established the Koopman mode expansion for measure-preserving systems and L^2 observables. In this setting, the Koopman and Perron-Frobenius operators are unitary and adjoint to one another, and have a well-defined spectral expansion consisting in general of both discrete (pure point) and continuous parts. In [9, 10], a method for estimating the

point spectrum of Koopman operators was developed using generalized Laplace analysis. This approach involves computing harmonic averages (Fourier transforms) of time series of observables for different initial conditions, and identifying the frequencies leading to non-vanishing averages. For those frequencies, the harmonic average corresponds to a projection of the observable onto an eigenspace of the Koopman operator, allowing one to identify Koopman eigenvalues and their corresponding periodic eigenfunctions, as well as spatial patterns called Koopman modes.

In later work, Rowley et al. [13] established that the Koopman mode expansion has close connections with the dynamic mode decomposition (DMD) technique of Schmid and Sesterhenn [12] and Schmid [15] for decomposing time-ordered spatiotemporal datasets into so-called dynamic modes. Similarly to the proper orthogonal decomposition (POD) [42, 43], DMD extracts modes by solving an eigenvalue problem for a matrix A constructed from experimental snapshots, but instead of the covariance matrix used in POD, DMD employs a time-shifted cross-correlation matrix A capturing the linear dependence of the snapshots at the next time step on the snapshots at the current time step. To address the computational cost associated with the high dimensionality of typical spatiotemporal data, the DMD algorithm in [13] employs an Arnolditype iterative method which does not require explicit formation of A. In particular, it was shown that the eigenvalues and eigenvectors obtained via this algorithm approximate the eigenvalues and modes in the Koopman mode expansion in [10]. Tu et al. [17] subsequently developed an alternative formulation of DMD based on matrix pseudoinverses (or truncated pseudoinverses) that does not require the data to be in the form of a single time series, and moreover returns estimates of the Koopman eigenfunctions in addition to the eigenvalues and Koopman modes.

The connections between the Koopman mode expansion and DMD were further studied by Williams et al. [19], who developed an extended DMD (EDMD) framework. In EDMD, the eigenvalue problem for the Koopman operator is projected to a finite-dimensional matrix eigenvalue problem associated with the action of the Koopman operator on a general dictionary of observables. In particular, standard DMD can be viewed as a particular instance of EDMD for the dictionary formed by the components of the state vector, but the general approach advocated in EDMD is to employ richer dictionaries in order to improve the accuracy of the computed eigenvalues and Koopman modes. The dictionaries proposed in [19] include Hermite polynomials in ambient data space, radial basis functions, and discontinuous spectral elements analogous to the bases used in Ulam approximations of Perron-Frobenius operators. When these dictionaries are sufficiently rich, EDMD converges to a Galerkin method for the Koopman eigenvalue problem, although issues related to non-compactness and potentially continuous spectrum of the Koopman operator were not addressed in [19]. More recently, Brunton et al. [21] and Arbabi and Mezić [22] have developed Hankel matrix techniques for Koopman eigenfunction approximation using dictionaries of delay-coordinate mapped observables.

Irrespective of the method employed to compute them, the triplets of eigenvalues, eigenfunctions, and Koopman modes produce a decomposition a complex spatiotemporal signal into simpler "building blocks", which are intrinsic to the dynamical system generating the data. In particular, the Koopman eigenvalues and eigenfunctions are independent of observation modality, meaning that data acquired from different sensors would yield the same results for the eigenvalues and eigenfunctions, so long as the data contain sufficiently rich information. In contrast, the results of POD-type techniques and many nonlinear dimension reduction techniques depend on the observation modality. The issue of invariance under changes of observation modality has been at the focus of several recent data analysis techniques [7, 44–49]. Of course, the efficacy of the Koopman and Perron-Frobenius methods in real-world applications depends strongly on a number of factors, including the properties of the underlying dynamical system, the discretization scheme, and the measurement and data acquisition apparatus. To motivate our work, we end this section by summarizing some of the challenges encountered in data-driven operator-theoretic techniques for dynamical systems.

First, at a fundamental level, for systems of high complexity the spectra of the Koopman and Perron-Frobenius operators are not amenable to eigendecomposition. For instance, a necessary and sufficient condition for a dynamical system to be weak-mixing (a weak form of chaos, which implies ergodicity) is that its Koopman operators have no L^1 eigenfunctions other than the constant function [50, 51]. While such cases with continuous spectra can be theoretically handled through the Koopman mode expansion [10], in numerical implementations involving matrix algebra one always obtains eigenvectors, whose properties become difficult to analyze. These observations suggests that numerical methods for Koopman eigenfunctions must involve, either implicitly or explicitly, some form of regularization or annealing. For instance, in dictionary or Galerkin discretizations regularization is implicitly provided through projection on a finite-dimensional solution space. In fact, regularization is warranted even in simple cases involving systems with pure point spectra and complete bases of Koopman eigenfunctions. For example, in irrational flows on tori (arguably, among the simplest ergodic dynamical systems) and at dimension greater than 1, the frequencies associated with the Koopman eigenvalues are dense on the real line, and this can lead to poorly conditioned numerical schemes unless care is taken to filter out highly oscillatory solutions.

A second important issue concerns the choice of dictionary or basis employed for operator approximation. This issue becomes especially pertinent in situations where the ambient space dimension is high, and/or the data lies on an a priori unknown subset of ambient data space of small or zero measure. As a concrete example, consider again an irrational flow on an *m*-torus embedded in \mathbb{R}^n . In this case, computing Koopman eigenfunctions in a smooth function basis for \mathbb{R}^n (e.g., Hermite polynomials) can be problematic due to computational cost (which increases exponentially with *n* independently of the intrinsic dimension *m*), but more importantly due to the fact that the eigenfunctions are supported on a set of Lebesgue measure zero, and therefore cannot be well represented in a smooth basis for functions on \mathbb{R}^n . In such situations, which are quite prevalent in real-world applications, it is preferable to work in a basis which is adapted to the intrinsic geometry of the data.

A third issue concerns the identification of spatial modes. Since the Koopman and Perron-Frobenius eigenfunctions are intrinsic to the dynamical system generating the data, one would like that the associated modes are also intrinsic; i.e., that they transform naturally as vector-valued functions under changes of observation modality. However, in the standard DMD and EDMD construction, the Koopman modes are given by global averages of the data weighted by the corresponding Koopman eigenfunctions, and such averages do not transform naturally under general nonlinear transformations of the data.

1.2. Contributions of this work

In this paper, we develop operator-theoretic techniques for dimension reduction and mode decomposition of data generated by ergodic dynamical systems. Building on these methods, we also develop nonparametric techniques for forecasting observables and probability measures. A key ingredient of our approach is a datadriven orthonormal basis for the L^2 space of the dynamical system constructed using the diffusion maps algorithm [40] in conjunction with variable-bandwidth kernels [52]. The construction of this basis follows the approach of Berry et al. [37] for approximating Kolmogorov and Fokker-Planck operators (the stochastic analogs of the Koopman and Perron-Frobenius operators, respectively) of stochastic dynamical systems on manifolds. Here, we employ this basis in a family of spectral and Galerkin methods for the eigenvalue problem for the generator of the Koopman group, reconstruction of vector fields (which can be thought of as a generalization of the notion of Koopman modes), and nonparametric forecasting. Ergodicity enables the implementation of these techniques from a single time series of measurements of the state vector without requiring (potentially costly or infeasible) ensembles of experiments with different initial conditions. The techniques are also applicable in the case of partial observations, so long as the observation map is such that one of the variants of Takens' delay embedding theorem applies [53–57]. We demonstrate our approach through analytical and numerical applications to ergodic dynamical systems on the 2- and 3-torus, including systems with mixing [58] and fixed points [59].

The data-driven basis from diffusion maps has several attractive properties that help address the challenges in operator-theoretic techniques outlined in Section 1.1:

- 1. The basis functions are naturally supported on the subset of ambient data space on which the system evolves (e.g., a low-dimensional attractor), and their computation requires no a priori knowledge of that subset. In particular, under relatively mild assumptions, the diffusion maps basis converges in the limit of large data to a complete orthonormal basis of the L^2 space of the dynamical system. By orthonormality of the basis, passing from a Koopman to a Perron-Frobenius operator and vice versa can be accomplished by a standard matrix transpose.
- 2. The cost of computing the basis functions scales linearly with the ambient space dimension d, and after the basis has been computed, the cost of operator approximation is independent of d. This property is

particularly important in high-dimensional applications such as analysis of engineering and geophysical fluid flows (e.g., [60, 61]).

- 3. Associated with the diffusion eigenfunctions is a Dirichlet energy (given by the corresponding eigenvalues), which measures the roughness of the eigenfunctions in a Riemannian geometry that depends on the diffusion maps kernel. Here, the kernel is constructed explicitly so that the Riemannian metric, h, has compatible volume form with the invariant measure of the dynamics. As a result, our Galerkin approximation spaces for the Koopman eigenvalue problem are spanned by orthonormal functions with minimal expected roughness (with respect to the invariant measure).
- 4. Through an eigenvalue-dependent normalization, the diffusion eigenfunctions form a natural basis for the H_1 Sobolev space associated with h. In this basis, the Dirichlet form associated with his represented by an identity matrix, and therefore diffusion regularization can be carried out in a computationally efficient and well-conditioned manner.
- 5. Through the use of kernels in operating in Takens delay-coordinate space [45, 62], the basis functions from diffusion maps can be made to converge to Koopman eigenfunctions in pure point spectrum systems, leading to efficient and noise-robust Galerkin schemes.
- 6. The variable-bandwidth family of kernels provides a flexible framework to perform a change of measure which is equivalent to a time change [63] in the dynamical system—we use such a change of measure as a regularization tool in certain classes of systems with continuous Koopman spectra.

In what follows, we first develop our approach in the case of systems with pure point spectra, where the Koopman eigenfunctions form a complete orthonormal basis of the L^2 space associated with the invariant measure. We formulate a Galerkin method for the Koopman eigenvalue problem in the appropriate H_1 space on the phase space manifold—this is particularly important in systems with non-isolated eigenfrequencies (including pure point spectrum systems), as it eliminates highly oscillatory eigenfunctions from the spectrum through Tikhonov regularization. Using the Dirichlet energy functional available from diffusion maps, we select the least rough set of Koopman eigenfunctions with corresponding rationally independent eigenvalues, and take advantage of a group structure of the Koopman eigenfunctions to generate a complete basis of the L^2 space on the manifold recursively from the group generators. This basis is employed to decompose the vector field of the dynamics into a set of linearly-independent, nowhere-vanishing, mutually commuting vector fields (i.e., a set of dynamically independent components), and to represent the pushforward map carrying along these vector fields in data space. Associated with the reconstructed vector fields are spatiotemporal patterns that can be thought of as analogs of Koopman modes, but transforming naturally (as tensors) under changes of observation modality. The generating eigenfunctions are also used to construct factor maps [9, 10] from the phase space manifold to the complex plane, under which the dynamical vector field is projectible, and the dynamics in the image spaces are simple harmonic oscillations with frequencies given by the corresponding eigenvalues. In addition, we show that through the use of delay-coordinate maps, the Laplace-Beltrami operator approximated by diffusion maps in the limit of infinitely many delays commutes with the dynamical vector field (which is equivalent to the generator of the Koopman group restricted to smooth functions); as a result, the two operators have common eigenfunctions. This result bridges these two important families of dimension reduction and mode decomposition techniques, and naturally leads to efficient Galerkin schemes for the Koopman eigenvalue problem with high robustness to i.i.d. measurement noise.

Besides dimension reduction and mode decomposition, we utilize the Koopman eigenvalues and eigenfunctions in nonparametric forecasting schemes for probability measures and observables. This approach is closely related to the nonparametric forecasting method for stochastic systems developed in [37], with the difference that we advance probability densities using the simple harmonic oscillator structure of the Koopman eigenfunctions, as opposed to taking powers of a finite-dimensional Fokker-Planck operator approximation. In particular, Koopman eigenfunctions of pure point spectrum systems evolve as uncoupled oscillators with frequencies given by the corresponding eigenvalues, and by completeness, these eigenfunctions can be used to predict the time evolution of arbitrary observables in L^2 and probability measures with L^2 densities.

Next, we consider systems whose Koopman operators do not have pure point spectra, including a class

of weak mixing systems with no nonconstant eigenfunctions. There, a regularization technique inspired from the theory of time change in dynamical systems [63] is developed which attempts to construct a new dynamical system having the same orbits as the original one, but with improved spectral properties for eigendecomposition and forecasting. In particular, we perform a time-change transformation using the norm of the dynamical vector field in the ambient data space as the time-change function. This technique can be applied to arbitrary dynamical systems as it requires no a priori knowledge of the governing equations, and in special cases it recovers a pure point spectrum system with the same orbits as the mixing system generating the data. We generalize our vector field decomposition and nonparametric forecasting techniques to the time-changed framework, where the recovered vector field components become non-commuting, and the simple harmonic oscillators acquire couplings and time-dependent frequencies.

This paper is organized as follows. In Section 2, we lay out our notation and summarize basic results from ergodic theory. In Section 3, we formulate our dimension reduction, mode decomposition, and forecasting techniques for systems with pure point spectra. We discuss the numerical implementation of these techniques, including the Galerkin method with diffusion regularization for the Koopman eigenvalue problem, in Section 4, where we also present numerical applications to variable-speed flows on the 2-torus. In Section 5, we extend this scheme to delay-coordinate mapped data, and establish the correspondence between the Laplace-Beltrami and Koopman operators arising in the limit of infinitely many delays along with methods for removing i.i.d. observational noise. In Section 6, we formulate our time-change approach for improving the spectral properties of the Koopman group, and present applications to mixing dynamical systems on the 3-torus and fixed-point ergodic flows on the 2-torus. We conclude in Section 7. Appendices A–C contain auxiliary material and technical results, including high-level listings of the algorithms developed in the main text, and an asymptotic analysis of denoising using diffusion maps in conjunction with delay-coordinate maps. Videos showing the temporal evolution of probability densities in the applications of Section 4 and 6 are included as supporting online material (SOM). Also included as SOM is a comparison of our Koopman eigenfunction results to Koopman eigenfunctions computed via EDMD. An application of the techniques developed here to atmospheric dynamics can be found in [60, 61].

2. Notation and basic results from ergodic theory

Let M be a closed, connected, compact, orientable, smooth (of class C^{∞}), m-dimensional manifold with a Borel σ -algebra \mathcal{B} . In what follows, M will be the phase space of a continuous-time dynamical system with a smooth, invertible evolution map $\Phi_t : M \mapsto M$, $t \in \mathbb{R}$. The evolution map induces a map Φ_{t*} on measures on \mathcal{B} such that for a measure μ and $A \in \mathcal{B}$, $\Phi_{t*}\mu(A) = \mu(\Phi_t^{-1}(A)) = \mu(\Phi_{-t}(A))$. We will take μ to be a Φ_t -invariant probability measure (i.e., $\mu(M) = 1$ and $\Phi_{t*}\mu = \mu$), characterized by a smooth, positive density relative to local coordinates. We consider that the dynamical system is observed at a fixed sampling interval T through a smooth, vector-valued observation function $F : M \mapsto \mathbb{R}^d$. That is, we have a dataset consisting of time-ordered samples $\{x_0, x_1, \ldots, x_{N-1}\}$ in the d-dimensional data space, with

$$x_i = F(a_i), \quad a_i = \Phi_{t_i}(a_0), \quad t_i = T(i-1).$$
 (1)

Without loss of generality, we assume that F is an embedding of M into \mathbb{R}^d , i.e., it is one-to-one and its derivative, $F_*|_a : T_a M \mapsto T_{F(a)} \mathbb{R}^d$, has full rank at every $a \in M$. If F is not an embedding, then with high probability an embedding can be constructed from F using delay-coordinate maps [53–57], and the methods described below can be applied in that space (e.g., [45, 62]). The embedding of M into data space induces a smooth Riemannian metric tensor g on M given by pulling back the canonical inner product of \mathbb{R}^d , i.e., $g(u_1, u_2) = F_* u_1 \cdot F_* u_2$ for any two tangent vectors $u_1, u_2 \in T_a M$. We denote the Riemannian volume form associated with g and the corresponding Riemannian measure by $dvol_g$ and vol_g , respectively. From our point of view, F, g, and vol_g are extrinsic objects to the dynamical system and we would like the results of our dimension reduction and mode decomposition methods to not depend on them.

Next, we introduce the Koopman and Perron-Frobenius groups of operators and their generator which will play a central role in our study. We refer the reader to one of the many books and reviews on ergodic theory (e.g., [51, 64–66]) for more detailed expositions on these and other related topics. Let $L^2(M,\mu)$ be the Hilbert space of square-integrable, complex valued functions on M with inner product $\langle f_1, f_2 \rangle = \int_M f_1^* f_2 d\mu$ and the corresponding norm $||f|| = \langle f, f \rangle^{1/2}$. In general, $L^2(M, \mu)$ is different from the Hilbert space $L^2(M, \operatorname{vol}_g)$ associated with the Riemannian inner product $\langle f_1, f_2 \rangle_g = \int_M f_1^* f_2 \operatorname{dvol}_g$, but because M is compact the two spaces are isomorphic. The Koopman operator $U_t : L^2(M, \mu) \mapsto L^2(M, \mu)$ for time $t \in \mathbb{R}$ is defined via $U_t f = f \circ \Phi_t$; that is, for μ -a.e. $a \in M$, the L^2 function $f_t = U_t f$ is equal to f evaluated at the shifted point $a_t = \Phi_t(a)$ along the dynamics, $f_t(a) = f(a_t)$. The set of Koopman operators $\{U_t\}_{t\in\mathbb{R}}$ forms an Abelian group under composition of operators, $U_{t_1}U_{t_2} = U_{t_1+t_2}$, with $U_0 = I$ acting as the identity element of the group. These operators are unitary on $L^2(M, \mu)$ with $U_t^* = U_t^{-1} = U_{-t}$, and therefore they induce an isometry, $||U_t f|| = ||f||$, for all $t \in \mathbb{R}$. Moreover, the map $t \mapsto U_t$ is continuous in the strong operator topology. Besides $U_t : L^2(M, \mu) \mapsto L^2(M, \mu)$ analogous isometric Koopman operators can be defined on other L^p spaces with $p \in [1, \infty]$, and all Koopman operators on $L^p(M, \mu)$ extend to the Koopman operator on $L^1(M, \mu)$. Unless otherwise stated, in what follows we will work in the L^2 setting.

By Stone's theorem, the generator of the Koopman group on $L^2(M,\mu)$, defined as $\tilde{v} : f \mapsto \tilde{v}(f) = \lim_{t\to 0} (U_t f - f)/t$ whenever that limit exists, is an unbounded, skew-adjoint operator, $\tilde{v}^* = -\tilde{v}$, with a dense domain $D(\tilde{v}) \subset L^2(M,\mu)$. This operator is the maximal skew-adjoint extension of the smooth vector field $v : C^{\infty}(M) \mapsto L^2(M,\mu)$ with $v(f) = \lim_{t\to 0} (f \circ \Phi_t - f)/t$, giving the directional derivative of functions along the dynamical flow. For every observable $f \in D(\tilde{v})$ the map $t \mapsto U_t f$ is differentiable at all $t \in \mathbb{R}$, and $U_t f$ is governed by the evolution equation

$$\frac{d}{dt}U_t f = \tilde{v}U_t f = U_t \tilde{v}f.$$
(2)

Moreover, by the spectral theorem for skew-adjoint operators, for any $t \in \mathbb{R}$, we have $U_t = e^{t\tilde{v}}$.

An important property of the dynamical vector field v is the Leibniz rule,

$$v(f_1 f_2) = v(f_1) f_2 + f_1 v(f_2), \quad \forall f_1, f_2 \in C^{\infty}(M).$$
(3)

Moreover, because Φ_t preserves μ , v has the Liouville property, $\operatorname{div}_{\mu} v = 0$, i.e., it generates an incompressible flow on M with respect to the invariant measure. In data space, v corresponds to a vector field $V = F_* v \in T\mathbb{R}^d$, and because of the canonical isomorphism $T\mathbb{R}^d \simeq \mathbb{R}^d$, we can intuitively think of V as a collection of Euclidean vectors ("arrows") tangent to the data manifold F(M) along the direction of the dynamical flow. Note that V can be approximated at $O(T^p)$ accuracy by taking finite differences of the time-ordered snapshots $\{x_i\}$ [46]; e.g., $(x_{i+1} - x_{i-1})/(2T)$ is an $O(T^2)$ approximation of V at x_i . In Section 3.2, we will represent the pushforward map F_* in a smooth orthonormal basis of $L^2(M,\mu)$, allowing us to reconstruct arbitrary vector fields on M, and in particular, a vector field decomposition of v. Recently, it was shown that an analogous property to the Leibniz rule in (3) also holds for the generator. In particular, it follows from [67], Theorem 1.1, that \tilde{v} acts as a derivation on $\mathcal{A} := D(\tilde{v}) \cap L^{\infty}(M,\mu)$ (which is a dense, invariant subalgebra of $L^2(M,\mu)$); i.e., $\tilde{v}(f_1f_2) = \tilde{v}(f_1)f_2 + f_1\tilde{v}(f_2)$ holds for any $f_1, f_2 \in \mathcal{A}$. A related property of Koopman operators is that $U_t(f_1f_2) = U_t(f_1)U_t(f_2)$ for any $f_1, f_2 \in L^2(M,\mu)$, where U_t on the left-hand side is understood as an operator on $L^1(M,\mu)$. Thus, U_t acts distributively on products of L^2 functions.

Let now \mathcal{M} be the space of complex-valued measures on \mathcal{B} with densities in $L^2(M,\mu)$. The Perron-Frobenius operator, $\tilde{U}_t : L^2(M,\mu) \mapsto L^2(M,\mu)$, characterizes the action of the flow on the densities of measures in \mathcal{M} ; that is, given $\nu \in \mathcal{M}$ with $d\nu/d\mu = \rho$, then $\rho_t = \tilde{U}_t \rho$ is equal to the density $d(\Phi_{t*\nu})/d\mu$. In the L^2 setting of interest here, the Koopman and Perron-Frobenius operators form an adjoint pair, $\tilde{U}_t = U_t^* = e^{-t\tilde{v}}$, so we can characterize both through the generator \tilde{v} .

Next, consider the eigenvalue equation for the generator,

$$\tilde{v}(z) = \lambda z, \quad \lambda \in \mathbb{C}, \quad z \in D(\tilde{v}).$$
(4)

Because \tilde{v} is skew-adjoint on $L^2(M,\mu)$, for any solution to (4) we have $\lambda = i\omega$, where ω is a real number that corresponds to an intrinsic (i.e., independent of observation modality) frequency of the dynamical system. Thus, the set of eigenvalues of \tilde{v} lies on the imaginary line, and if λ is the eigenvalue corresponding to the eigenfunction z then $\lambda^* = -\lambda$ is also an eigenvalue corresponding to the eigenfunction z^* . Because \tilde{v}

annihilates constant functions, (4) always has the solution $\lambda = 0$, z = 1, where 1 denotes here a constant function equal to one μ -a.e. It also follows from the skew-adjointness of \tilde{v} that eigenfunctions corresponding to distinct eigenvalues are orthogonal on $L^2(M, \mu)$. Another important property of (λ, z) , which is a consequence of $U_t = e^{t\tilde{v}}$, is that z is an eigenfunction of U_t at eigenvalue $e^{\lambda t} = e^{i\omega t}$; that is, for μ -a.e. $a \in M$,

$$z(\Phi_t(a)) = e^{i\omega t} z(a) \tag{5}$$

In other words, along a typical orbit of the dynamics passing through a, the values $z(\Phi_t(a))$ of the observable z evolve like the state of simple harmonic oscillator of frequency ω subject to the initial condition z(a).

In practical applications, the data is acquired at the finite sampling interval T, and we can consider the discrete-time system $(M, \mathcal{B}, \mu, \hat{\Phi}_n)$, where $\hat{\Phi}_n = \Phi_{nT}$ and $n \in \mathbb{Z}$. In the discrete case, the Koopman group $\{\hat{U}_n\}_{n\in\mathbb{Z}}$ is generated by U_T so that $\hat{U}_n = U_T^n$. Hereafter, we will assume that this discrete-time system is ergodic. It then follows by Birkhoff's pointwise ergodic theorem that for μ -a.e. $a \in M$ and for every $f \in L^1(M, \mu)$ the temporal means, $\bar{f}_t(a) = \int_0^t f(\Phi_\tau a) d\tau/t$ and $\bar{f}_N(a) = \sum_{i=0}^{N-1} f(\hat{\Phi}_i a)/N$ in the continuous- and discrete-time cases, respectively, both converge to the ergodic average $\int_M f d\mu$. Under these assumptions, inner products on $L^2(M, \mu)$ and other related Sobolev spaces can be approximated by Monte Carlo sums of sampled time series; i.e., given the time series $\{f_{1i}\}_{i=0}^{N-1}$ and $\{f_{2i}\}_{i=0}^{n-1}$ with $f_{ji} = f_j(\hat{\Phi}_i a)$ and $f_j \in L^2(M, \mu)$, then for μ -a.e. $a \in M$ we have

$$\lim_{N \to \infty} \frac{1}{N} \sum_{i=0}^{N-1} f_{1i}^* f_{2i} = \int_M f_1^* f_2 \, d\mu = \langle f_1, f_2 \rangle. \tag{6}$$

This property makes the data-driven techniques in Sections 4 and 6 ahead and in [37] feasible. Note that if the dynamical system is not ergodic but preserves μ , the Monte Carlo sum in (6) will converge to the L^2 inner product over the ergodic component associated with the point a, and the techniques developed below can be applied for that component provided that the assumptions laid out in the beginning of Section 2 are satisfied.

An important spectral implication of ergodicity (which is, in fact, equivalent to the usual measuretheoretic definition), is that the unit eigenvalue of $U_t : L^1(M, \mu) \mapsto L^1(M, \mu)$ is simple, and the corresponding eigenspace is spanned by the function equal μ -a.e. to 1. As a result, given any eigenfunction z of U_t acting on $L^2(M, \mu)$, we have $|z|^2 \in L^1(M, \mu)$, and $U_t(|z^2|) = U_t(z)U_t(z^*) = |z|^2$, which implies that $|z|^2$ is an eigenfunction at eigenvalue 1 and therefore μ -a.e. constant. Thus, in the presence of ergodicity, every eigenfunction z of the Koopman operator on L^2 lies in L^{∞} , and therefore in the invariant subalgebra \mathcal{A} . In particular, z can be normalized to take values on the unit circle on the complex plane, and because of (5), for μ -a.e. $a \in M$,

$$z \circ \Phi_t(a) = \Xi_t \circ z(a),\tag{7}$$

where $\Xi_t : S^1 \mapsto S^1$ is the circle rotation with frequency ω . In other words, the flow Φ_t is metrically semiconjugate to the rotation on the unit circle with frequency ω , with z acting as a semiconjugacy map. If, in addition, z is continuous, the semiconjugacy is also topological. The use of such factor maps in data-driven techniques was originally proposed in [9, 10].

These results can also be stated in terms of the generator. In particular, ergodicity implies that \tilde{v} has a simple eigenvalue $\lambda = 0$ corresponding to the constant eigenfunction. Moreover, since in this case all Koopman eigenfunctions lie in \mathcal{A} , it follows from the Leibniz property that if z_1 and z_2 are eigenfunctions corresponding to the eigenvalues λ_1 and λ_2 , respectively, then $z_1 z_2$ is also an eigenfunction corresponding to the eigenvalue $\lambda_1 + \lambda_2$. Thus, the eigenfunctions and eigenvalues of \tilde{v} have a group structure under multiplication and addition, respectively. Let now \mathcal{D} be the closed subspace of $L^2(\mathcal{M}, \mu)$ spanned by Koopman eigenfunctions, and note that \mathcal{D} is U_t -invariant and necessarily infinite-dimensional if it contains nonconstant functions. As we will see below, the group structure of Koopman eigenfunctions is highly beneficial, for it allows one to generate an orthonormal basis of \mathcal{D} from a finite number of eigenfunctions corresponding to rationally independent eigenvalues. In contrast, the spectra of the diffusion operators used traditionally for geometrical analysis of data do not have this group structure, though on compact manifolds these operators have pure point spectra with the associated complete orthonormal eigenfunctions (which, as stated in Section 1.1, is not necessarily the case for Koopman operators). Remark 1 (Continuous vs. discrete time). While some of the constructions discussed below can also be be made using the discrete-time generator U_T instead of \tilde{v} (replacing the eigenvalue λ in (4) by $e^{\lambda T}$), the skew-adjointness of \tilde{v} , which is a consequence of the continuity structure of the Koopman group $\{U_t\}_{t\in\mathbb{R}}$, provides additional properties such as a the Leibniz rule, the ability to reconstruct in data space via the pushforward map F_* , and a coercivity property of an associated regularized generator (see (30) ahead). Thus, in what follows we carry out our analysis in the continuous-time setting, and use finite differences for numerical approximation. Similarly, the time-change techniques of Section 6 are also more naturally formulated in the continuous-time setting and implemented with finite-difference approximations.

It follows from the spectral theorem for skew-adjoint operators that in mixing systems the spectrum of \tilde{v} consists of an eigenvalue at zero and a nonempty continuous spectrum (but empty residual spectrum) [63]. This observation, as well as the existence of many known ergodic dynamical systems with exotic spectral behavior (e.g., [50, 63]) raises concerns about the suitability of data-driven eigendecomposition techniques involving the generator in systems of high complexity. In Section 6, we will present a regularization scheme based on the theory of time change in dynamical systems that attempts to transform \tilde{v} to a generator of a dynamical system which is more amenable to eigendecomposition via numerical methods. For now, however, we restrict attention to systems with pure point spectra where the spectral properties of \tilde{v} are "optimal" for both dimension reduction and nonparametric forecasting.

Definition 2 (Pure point spectrum). A dynamical system $(M, \mathcal{B}, \mu, \Phi_t)$ is said to have pure point spectrum if there exists an orthonormal basis of $L^2(M, \mu)$ consisting of eigenfunctions of its generator \tilde{v} . We say that the spectrum is generated by l basic frequencies if there exist l rationally independent real numbers $\{\Omega_i\}_{i=1}^l$ such that the eigenvalues in (4) can be expressed as $\lambda_k = i \sum_{i=1}^l k_i \Omega_i$, with $k = (k_1, k_2, \ldots, k_l) \in \mathbb{Z}^l$. Denoting the eigenfunction corresponding to the eigenvalue $i\Omega_i$ by ζ_i , where we take $\|\zeta_i\| = 1$ by convention, the eigenfunction corresponding to eigenvalue λ_k is given by $z_k = \prod_{j=1}^l \zeta_i^{k_j}$.

Remark 3 (Non-isolated eigenvalues). The set of frequencies $\{\sum_{i=1}^{l} k_i \Omega_i \mid k_1, \ldots, k_l \in \mathbb{Z}\}$ is countable and therefore has zero Lebesgue measure on \mathbb{R} . However, for $l \geq 2$, and by rational independence of the Ω_i , the set of frequencies is dense in \mathbb{R} ; i.e., \tilde{v} has no isolated eigenvalues. Moreover, the basic frequencies $\{\Omega_i\}_{i=1}^m$ are non-unique as there exist linear combinations of the Ω_i with nonzero integer coefficients that are also rationally independent. This fact raises the questions of how to select appropriate generators of the spectrum, and how to ensure the good conditioning of approximate generators obtained via finite-dimensional numerical algorithms. We will address these issues in Sections 3.1 and 4.3, respectively.

An important property of systems with pure point spectra is the existence of a unitary Fourier operator $\mathcal{U}: L^2(M,\mu) \mapsto \ell^2$, defined as $\mathcal{U}f = \hat{f} = (\hat{f}_k)_k$, where $\hat{f}_k = \langle z_k, f \rangle$. That is, \mathcal{U} maps f to its corresponding sequence of expansion coefficients in the Koopman eigenfunction basis. Applying this operator pointwise to the vector-valued observation map F leads to the decomposition

$$F = \mathcal{U}^{-1}\hat{F}, \quad \hat{F} = \mathcal{U}F = (\hat{F}_k)_k, \quad F_k = \langle z_k, F \rangle, \tag{8}$$

where the Fourier coefficients \hat{F}_k are now spatial patterns in \mathbb{R}^d . In particular, these patterns are the Koopman modes introduced in [9, 10]. In Section 3.2, we will see that Koopman modes also arise naturally in the spectral representation of the pushforward map F_* for vector fields.

A key property of the Fourier operator is that it transforms the Koopman group and its generator into multiplication operators. Specifically, we have $\mathcal{U}U_t\mathcal{U}^{-1} = T_{e^{i\omega t}}$ and and $\mathcal{U}\tilde{v}\mathcal{U}^{-1} = T_{i\omega}$, where $T_{e^{i\omega t}}: \ell^2 \mapsto \ell^2$ is the bounded, unitary multiplication operator by $e^{i\omega t} = (e^{i\omega_k t})_k$, and $T_{i\omega}: D(T_{i\omega}) \mapsto \ell^2$ is the skew-adjoint, unbounded multiplication operator by $i\omega = (i\omega_k)_k$ with the (dense) domain $D(T_{i\omega}) = \{(\hat{f}_k)_k \in \ell^2 \mid (\omega_k \hat{f}_k)_k \in \ell^2\}$. In the Fourier representation, the evolution equation (2) becomes

$$\frac{d}{dt}\hat{f}_t = T_{i\omega}\hat{f}_t, \quad \hat{f}_t = \mathcal{U}U_t f = (\hat{f}_k(t))_k.$$
(9)

That is, the Fourier coefficients evolve as uncoupled simple harmonic oscillators, $\frac{d\hat{f}_k(t)}{dt} = i\omega_k \hat{f}_k(t)$, whose solutions $\hat{f}_k(t) = \hat{e}^{i\omega_k t} f_k(0)$ express the fact that $\hat{f}_t = T_{e^{i\omega_t}} \hat{f}_0$. Note that by virtue of the group structure of Koopman eigenfunctions, one needs to have access to only l generating eigenfunctions and the corresponding basic frequencies in order to evaluate the action of $\mathcal{U}, T_{i\omega}$, and $T_{e^{i\omega_t}}$. The group structure of the eigenfunctions also leads to a useful convolution relationship giving the Fourier coefficients of products of functions (which we do not quote here in the interest of brevity).

A classical result in ergodic theory [51] states that ergodic dynamical systems with pure point spectra are metrically isomorphic (though not necessarily homeomorphic) to translations on compact Abelian groups equipped with the Haar measure. In particular, for pure point systems realized through diffeomorphisms of a smooth *m*-dimensional manifold *M* (which is the case studied here) with C^{∞} Koopman eigenfunctions, the number *l* of basic frequencies is necessarily equal to *m*, and *M* is diffeomorphic to the *m*-torus. In that case, there exist canonical angle coordinates $\theta = (\theta^1, \ldots, \theta^m)$ on *M* with $\theta_i \in [0, 2\pi)$ such that $\zeta_i(\theta) = e^{i\theta^i}$. Purepoint spectrum systems with arbitrarily many basic frequencies can be constructed from smooth, ergodic diffeomorphisms of any manifold supporting a periodic flow [68], but these systems have discontinuous Koopman eigenfunctions. To our knowledge, no such diffeomorphism has been realized through a continuoustime flow.

Throughout this paper, the case with $M \simeq \mathbb{T}^m$ and l = m smooth Koopman eigenfunctions will be the canonical setting where we develop our dimension reduction and forecasting techniques for pure point spectrum systems, as well as for systems with more general spectral properties. Note that our smoothness assumption on Koopman eigenfunctions is no stronger than assuming that they are all continuous, for every eigenfunction z_k lies in the domain of \tilde{v}^n for every $n \in \mathbb{N}$, which implies that if it is continuous it has continuous derivatives at every order. Nevertheless, some of our methods, in particular, the nonparametric prediction scheme in Section 3.3 and the Galerkin method for Koopman eigenvalues and eigenfunctions in Section 4.3, are also applicable in systems with eigenfunctions of weaker, H_1 , regularity.

3. Dimension reduction and forecasting in systems with pure point spectra

3.1. Intrinsic dimension reduction coordinates

Our approach for systems with pure point spectra and smooth Koopman eigenfunctions is to construct a family of nonlinear projection maps $\{\pi_i\}_{i=1}^m$ of the phase space manifold M (or, equivalently, its diffeomorphic copy F(M) in data space) to the complex plane, using the generating eigenfunctions $\{\zeta_i\}_{i=1}^m$ from Definition 2 as dimension-reduction coordinates. Specifically, we set $\pi_i : M \mapsto \mathbb{C}$ with

$$\pi_i = \zeta_i, \ \mu\text{-a.e.}, \quad \text{and} \quad \pi_i(M) = S^1.$$

$$(10)$$

We also consider the composite map $\pi: M \mapsto \mathbb{C}^m$ with $\pi(a) = (\pi_1(a), \ldots, \pi_m(a))$. Note that we can choose the image of M under π_i to lie in the unit circle by ergodicity. Moreover, since the eigenfrequencies Ω_i are rationally independent, $\pi(M) = \mathbb{T}^m$. It is straightforward to verify that $M \mapsto \pi_i(M)$ is a C^∞ manifold submersion of M onto the unit circle, and $M \mapsto \pi(M)$ a diffeomorphism of the *m*-torus.

The projection maps in (10) follow the widely adopted paradigm of applied harmonic analysis and machine learning, which is to perform dimension reduction of data on nonlinear manifolds using eigenfunctions of linear operators on function spaces on these manifolds [7, 40, 45–49, 52, 62, 69–77]. While these methods are typically based on eigenfunctions of diffusion operators or heat kernels, in this case we use eigenfunctions of a skew-adjoint operator intrinsic to the dynamical system generating the data, namely the generator of the Koopman group. We will formulate algorithms for approximating these eigenfunctions from data in Section 4.3. For now, we discuss the main features of dimension reduction with Koopman eigenfunctions, which follow from basic results of ergodic theory and maps of manifolds. In what follows, we use the notation $\{\theta^1, \ldots, \theta^m\}$ for general local coordinates defined in a neighborhood of $a \in M$. Moreover, we denote the corresponding coordinate basis vectors of $T_a M$ and their duals by $\{\frac{\partial}{\partial \theta^1}, \ldots, \frac{\partial}{\partial \theta^m}\}$ and $\{d\theta^1, \ldots, d\theta^m\}$, respectively, where $d\theta^i(\frac{\partial}{\partial \theta^j}) = \delta_{ij}$.

First, the sets of eigenfrequencies and eigenfunctions of \tilde{v} do not depend on the observation map F and its associated Riemannian metric, but as stated in Remark 3, these sets can be generated by non-unique choices of basic frequencies and their corresponding eigenfunctions. Nevertheless, given any two observation maps, it is possible to find generating eigenfunctions such that the corresponding projection maps from (10) are consistent. This means that the π_i provide a unified space to parameterize data acquired from different sensors (different choices of F), but generated by the same dynamical system. This property has several data analysis applications (which we do not study here), such as fusion and inference of data acquired from different sensors and from potentially distinct states in M.

In the setting of a single observation modality, our basic criterion used throughout the paper will be to choose the generating eigenfunctions with the least oscillatory behavior in the Riemannian metric gassociated with the observation map. A natural measure to quantify this behavior for a function f is the Dirichlet energy, $E_q(f) = \| \operatorname{grad}_a f \|^2$, where grad_a is the gradient operator associated with g and $\| \cdot \|$ the L^2 norm for vector fields. We will provide more precise definitions for the gradient operator and related Hilbert space notions in Section 4.1, but for now it suffices to note that the set of Dirichlet energies $\{E_q(z_k)\}$ of the eigenfunctions is discrete in \mathbb{R} , and therefore the set of eigenfunctions can be stably ordered in order of increasing $E_q(z_k)$. (Actually, in Section 4 we will work with a conformally transformed metric, h, with stronger invariance properties under changes of observation modality than g, but for now we work with q to illustrate ideas.) Intuitively, we expect that functions with small Dirichlet energy can be more accurately approximated from finite datasets than highly oscillatory functions, so our selection criterion for the generating eigenfunctions is to set $\{\zeta_i\}_{i=1}^m$ to the first *m* eigenfunctions in that ordering corresponding to rationally independent frequencies. We will discuss the numerical implementation of this approach in Section 4.3. In general, the generating eigenfunctions selected in this way will not always agree among different observation modalities, but our selection criterion exhibits some rigidity in the sense that there exist equivalence classes of observation modalities for which the selected generating eigenfunctions and generating frequencies are the same.

Further useful properties of the Koopman eigenfunctions pertain to the dynamics in the image space from (10). In particular, it follows directly from (7) that the projected dynamics under π_i are simple harmonic oscillations (rotations) with frequencies Ω_i . That is, the time evolution of the data in the image spaces $\pi_i(M)$ can be described by means of autonomous, integrable dynamical systems, avoiding closure issues—a non-trivial property which is not satisfied by general dimension reduction maps. Similarly, the dynamics under the composite map π is an ergodic rotation on the *m*-torus, i.e., it is quasiperiodic. If ζ_i is C^{∞} , then that π_i is a factor map can be expressed as a projectibility property of v:

Proposition 4. The dynamical vector field v is projectible under π_i in the sense that for any $a, b \in M$ such that $\pi_i(a) = \pi_i(b)$, the equality $\pi_{i*}v|_{T_{\pi_i(a)}\mathbb{C}} = \pi_{i*}v|_{T_{\pi_i(b)}\mathbb{C}}$ holds, where $\pi_{i*}: TM \mapsto T\mathbb{C}$ is the derivative map of π_i , mapping tangent vectors on M to tangent vectors on \mathbb{C} .

Proof. Let $\{\hat{e}_1, \hat{e}_2\} = \{1, i\}$ be the canonical basis of \mathbb{C} . This basis can be canonically identified with a basis of $T_{\pi_i(a)}\mathbb{C}$ so that $v_* = \pi_{i*}v|_{\pi_i(a)} = \sum_{j=1}^2 v_*^j \hat{e}_j$, where $v_*^j = \sum_{k=1}^m v^k \frac{\partial \chi^j}{\partial \theta^k} = v(\chi^j)$, with $\chi^1 = \operatorname{Re}\zeta_i$ and $\chi^2 = \operatorname{Im}\zeta_i$. Because $v(\zeta_i) = i\Omega_i\zeta_i$, we have $v_*^{\nu}|_{T_{\pi_i(a)}\mathbb{C}} = v_*^{\nu}|_{T_{\pi_i(b)}\mathbb{C}}$ whenever $\pi_i(a) = \pi_i(b)$. In particular, note that $v(\chi^1) = -\Omega_i\chi^2$ and $v(\chi^2) = \Omega_i\chi^1$.

3.2. Vector field decomposition

In this Section, we describe a decomposition of the dynamical vector field v into a sum of vector fields which are mutually commuting, and describe "simpler" (but non-ergodic) dynamics than v in that they have non-trivial nullspaces. We also discuss how these vector fields can be realized in data space through a spectral representation of the pushforward map, leading to spatiotemporal patterns that can be thought of as generalizations of Koopman modes [10]. Throughout this section, we assume that the generating Koopman eigenfunctions $\{\zeta_i\}_{i=1}^m$ are all smooth, so that M is diffeomorphic to the m-torus, with the map π from Section 3.1 providing a C^{∞} diffeomorphism between M and $\pi(M) = \mathbb{T}^m$. Due to this relation, we can choose $\theta = (\theta^1, \ldots, \theta^m)$ to be canonical angle coordinates for \mathbb{T}^m such that $\zeta_i(\theta) = e^{i\theta^i}$. With this choice, the $\frac{\partial}{\partial \theta^i}$ and $d\theta^i$ become the corresponding globally defined basis vector fields and dual vector fields, respectively. The following Theorem summarizes our vector field decomposition. **Theorem 5.** Assume that the generating Koopman eigenfunctions ζ_1, \ldots, ζ_m are smooth, and let v_i be the smooth vector fields on M defined as $v_i = \Omega_i \frac{\partial}{\partial \theta^i}$, where Ω_i and θ^i are the eigenfrequency and canonical

angle coordinate associated with ζ_i , respectively. (i) Every Koopman eigenfunction $z_k = \prod_{i=1}^m \zeta_i^{k_i}$, $k = (k_1, \ldots, k_m) \in \mathbb{Z}^m$, is also an eigenfunction of v_i at eigenvalue $\omega_k^{(i)} = ik_i\Omega_i$. As a result, v_i has the nullspace ker $v_i = \bigotimes_{j \neq i} \mathcal{Z}_j$, where $\{\mathcal{Z}_j\}_{j=1}^m$ are the orthogonal subrings of $L^2(M,\mu)$ generated by ζ_i .

(ii) The v_i are nowhere-vanishing, linearly independent, and have vanishing commutator, $[v_i, v_j] = v_i v_j - v_j v_j$ $v_i v_i = 0.$

(iii) The flows $\Phi_{i,t} : M \mapsto M, t \in \mathbb{R}$, generated by v_i preserve the invariant measure μ of the full dynamics.

(iv) The $\Phi_{j,t}$ act on the v_i by translations, in the sense that the tangent vector $u \in T_bM$ with u = $\Phi_{j,t*}(v_i|_a)$ and $b = \Phi_{j,t}(a)$ acts on $f \in C^{\infty}(M)$ according to $u(f) = v_i|_b(f)$ for every $a \in M$, where $\Phi_{j,t*}: TM \mapsto TM$ is the derivative map associated with $\Phi_{j,t}$. (v

v) The decomposition
$$v = \sum_{i=1}^{m} v_i$$
 hold

Proof. (i) By definition of the θ^i coordinates, we have $d\zeta_i = i\zeta_i d\theta^i$. Therefore, $v_i(\zeta_j) = d\zeta_j(v_i) = d\zeta_j(v_i)$ $i\Omega_j\zeta_j d\theta^j(\frac{\partial}{\partial\theta^i}) = i\Omega_j\zeta_j\delta_{ji}$. This relation in conjunction with the Leibniz rule in (3) proves the claim.

(ii) The claim follows immediately from the fact that the $\frac{\partial}{\partial \theta^i}$ are nowhere-vanishing, linearly independent, and mutually commuting vector fields.

(iii) A necessary and sufficient condition that the $\Phi_{i,t}$ are measure preserving is that $\operatorname{div}_{\mu} v_i$ vanishes everywhere on M. This follows from the definition of these vector fields and the fact that $\operatorname{div}_{\mu} \frac{\partial}{\partial \theta^{i}} = 0$.

(iv) Since $\{z_k\}$ is a smooth, orthonormal basis of $L^2(M,\mu)$, it suffices to show that $u(z_k) = v_i|_b(z_k)$. Indeed, according to (5),

$$u(z_k) = (\Phi_{j,t*}(v_i|_a))(z_k) = v_i|_a(z_k \circ \Phi_{j,t}) = e^{i\Omega_j t k_j} v_i|_a(z_k) = e^{i\Omega_j t k_j} i\Omega_i k_i z_k(a) = i\Omega_i k_i z_k(b) = v_i|_b(z_k).$$

(v) Since $\{\frac{\partial}{\partial \theta^i}|_a\}_{i=1}^m$ is a basis of $T_a M$ at every $a \in M$, there exist smooth functions C_1, \ldots, C_m such that $v = \sum_{i=1}^m C_i v_i$. These functions are given by $C_i = d\theta^i(v) = d\zeta_i(v)/(i\zeta_i) = v(\zeta_i)/(i\zeta_i) = \Omega_i$, leading to the desired result. \square

The vanishing commutator of the v_i in (ii) is an intrinsic (observation map independent) dynamical independence property; that is, in (v) the dynamical vector field is decomposed into independent components. This decomposition has connections with the nonlinear independent component analysis technique of Singer and Coifman [44], which recovers independent components of stochastic differential equations on manifolds using kernel methods. Globally on M, the v_i generate measure-preserving, but non-ergodic, transformations $\Phi_{i,t}$, giving the full evolution map through the composition $\Phi_t = \Phi_{1,t} \circ \cdots \circ \Phi_{m,t}$, where the order of the components does not matter. As is the case with Φ_t , the projection maps π_i in (10) are factor maps mapping the dynamics on M associated with $\Phi_{i,t}$ to the corresponding circle rotation $\Xi_{i,t}$ with frequency Ω_i as in (7); i.e., $\pi_i \circ \Phi_{i,t} = \Xi_{i,t} \circ \pi_i$. Moreover, associated with $\Phi_{i,t}$ are are C^0 unitary Koopman groups $U_{i,t}: L^2(M,\mu) \mapsto L^2(M,\mu)$ generated by skew-adjoint operators $\tilde{v}_i: D(\tilde{v}_i) \mapsto L^2(M,\mu)$ that extend v_i . Note that the domains $D(\tilde{v}_1), \ldots, D(\tilde{v}_m)$ and $D(\tilde{v})$ are in general different. As with \tilde{v} , the generators \tilde{v}_i are transformed into skew-adjoint multiplication operators $T_{i\omega^{(i)}} = \mathcal{U}\tilde{v}_i\mathcal{U}^{-1}$ by the Fourier operator \mathcal{U} introduced in Section 2, where $T_{i\omega^{(i)}}$ denotes multiplication by $i\omega^{(i)} = (i\omega_k^{(i)})_k$.

The vector fields v_i are intrinsically defined as differential operators on M, and to reconstruct them in data space \mathbb{R}^d we apply the pushforward map for tangent vectors introduced in Section 2.

Proposition 6. Let u be a smooth vector field on M, and F a smooth embedding of M into \mathbb{R}^d . Then, the image $u_* = F_*(u)$ under the pushforward map $F_* : TM \mapsto T\mathbb{R}^d$ is given by $u_* = u(F)$, where u acts on F componentwise in a basis of \mathbb{R}^d .

Proof. Let $\{e_1, \ldots, e_d\}$ be a basis of \mathbb{R}^d . This basis induces a basis of the tangent space $T_x \mathbb{R}^d$ at every $x \in \mathbb{R}^d$ through the canonical isomorphism $T_x \mathbb{R}^d \simeq \mathbb{R}^d$, and we have $u_* = \sum_{j=1}^d u_*^j e_j$. Denoting the components of u in local coordinates $\{\theta^1, \ldots, \theta^m\}$ on M by $\{u^1, \ldots, u^m\}$, for $f \in C^{\infty}(M)$ we have $u(f) = \sum_{i=1}^m u^i \frac{\partial f}{\partial \theta^i}$. In particular, expanding the observation map as $F = \sum_{j=1}^{d} F^{j} e_{j}$, and using the transformation law for tangent vectors, we obtain $u_{*}^{j} = \sum_{i=1}^{m} \frac{\partial F^{j}}{\partial \theta^{i}} u^{i} = u(F^{j})$ and therefore $u_{*} = u(F)$.

Using Proposition 6 and the fact that $v_i(F) = \tilde{v}_i(F) = \mathcal{U}^{-1}T_{i\omega^{(i)}}\hat{F}$, where \hat{F} is the Fourier representation of the observation map from (8), we can compute the reconstructed vector fields $V_i = F_*v_i$ in \mathbb{R}^d through the expression

$$V_i = \tilde{v}_i(F) = \sum_k i k_i \Omega_i \hat{F}_k z_k, \tag{11}$$

which holds μ -a.e. Moreover, it follows from Theorem 5(iv) that $V = F_* v = \sum_{i=1}^m V_i$. Note that V can also be approximated from finite differences of time-ordered data as described in Section 2 and [46], but the components V_i in general cannot. In applications, the V_i can be visualized as spatiotemporal patterns (movies), or if d is sufficiently small, as arrow plots on the data manifold F(M). In particular, because F_* is the pushforward map for vector fields, the vector $V_i|_a = \sum_k ik_i \Omega_i \hat{F}_k z_k(a)$ is guaranteed (modulo numerical errors) to be tangent to F(M) at the point F(a); see Figs. 1, 5, 14, and 18 for examples. The following is a direct consequence of Proposition 6 and the definition of the V_i through (11).

Corollary 7. The reconstructed vector fields V_i transform naturally as type (1,0) tensors. That is, given a map $G : \mathbb{R}^d \to \mathbb{R}^{\tilde{d}}$ such that $\tilde{F} = G \circ F$ is an embedding of M into $\mathbb{R}^{\tilde{d}}$, the reconstructed vector fields $\tilde{V}_i = \tilde{F}_* v_i$ in $\mathbb{R}^{\tilde{d}}$ are related to the V_i via $\tilde{V}_i = G_* V_i$.

Note that the individual Koopman modes \hat{F}_k do not obey an analogous transformation law. That is, if $\hat{F}_k = \langle z_k, \tilde{F} \rangle = \langle z_k, G \circ F \rangle$, then in general \hat{F}_k is not equal to $G(\hat{F}_k)$.

3.3. Nonparametric forecasting

In systems with pure point spectra, the facts that Koopman eigenfunctions form a complete basis of $L^2(M,\mu)$ in which Koopman operators are represented by multiplication operators with an available closed-form expression for the multiplication function, $e^{i\omega t}$, makes these eigenfunctions well suited for data-driven nonparametric forecasting. In this section, we formulate a technique for forecasting probability densities and expectation values of observables with initial data specified as a probability measure. Our approach follows closely the nonparametric framework developed in [37], with the difference that here we use the additional structure in the temporal evolution of the eigenfunctions.

Consider the initial data given as a probability measure μ_0 on (M, \mathcal{B}) with a smooth probability density ρ_0 relative to the invariant measure μ . The measure μ_0 evolves at time t according to $\mu_t = \Phi_{t*}\mu_0$, and the corresponding density is given through the Perron-Frobenius operator by $\rho_t = U_t^*\rho_0$. In the Fourier representation introduced in Section 2, we have $\rho_t = \mathcal{U}^{-1}\hat{\rho}_t$ for all $t \in \mathbb{R}$, with $\rho_t \in \ell^2$ given by $\hat{\rho}_t = T_{e^{-i\omega t}}\hat{\rho}_0$. Explicitly, the forecast density ρ_t expanded in the Koopman eigenfunction basis becomes

$$\rho_t = \sum_k \hat{\rho}_k(t) z_k, \quad \text{with} \quad \hat{\rho}_k(t) = e^{-i\omega_k t} \hat{\rho}_k(0), \quad \hat{\rho}_t = (\hat{\rho}_k(t))_k.$$
(12)

Next, to compute the expectation value $\bar{f}_t = \mathbb{E}_{\mu_t} f$ of an observable $f \in L^2(M, \mu)$ with respect to μ_t , we make use of the fact that

$$\mathbb{E}_{\mu_t} f = \int_M f \rho_t \, d\mu = \langle \rho_t, f \rangle = \langle \hat{\rho}_t, \hat{f} \rangle_{\ell^2}, \quad \hat{f} = \mathcal{U} f = (\hat{f}_k)_k, \tag{13}$$

where the last equality in the expression for $\mathbb{E}_{\mu_t} f$ is a consequence of the unitarity of \mathcal{U} . We thus obtain

$$\bar{f}_t = \sum_k e^{\mathrm{i}\omega_k t} \hat{\rho}_k^*(0) \hat{f}_k.$$
(14)

Assuming, further, that $f \in L^4(M,\mu)$, we can evaluate the mean square forecast $\mathbb{E}_{\mu_t} f^2$ using a similar approach (or the convolution identity mentioned in Section 2), leading to the variance forecast $\sigma_t^2 = \mathbb{E}_{\mu_t} f^2 - \overline{f_t^2}$ which is useful for uncertainty quantification.

Remark 8. Forecasting with Koopman eigenfunctions can also be performed with initial data given as a single observation y in the ambient data space \mathbb{R}^d . In this case, we first compute values $\{\hat{\zeta}_i\}_{i=1}^m$ for the m generating eigenfunctions at the point $a \in M$ with F(a) = y using out-of-sample extension techniques for functions (e.g., [78, 79]), and then evolve the initial values $\{\hat{\zeta}_i\}$ via (5). We then determine the values of other eigenfunctions using their group structure, and reconstruct the observable through its expansion coefficients and the eigenfunction values at the desired lead time. Note that if F(M) is the data manifold from an imperfect model with model error, then y may not lie on F(M), but extended function values can also be computed in this case. This approach is closely related to a kernel analog forecasting framework developed in [80]. In numerical experiments not reported here, we have observed comparable skill with this method and the results of Section 4.5.

3.4. Irrational flow on the 2-torus

We demonstrate the techniques presented in Sections 3.1–3.3 in an analytically solvable example involving an irrational flow on the 2-torus. Denoting the azimuthal and polar angles on the 2-torus by (θ^1, θ^2) , respectively, we consider the dynamical vector field on $M = \mathbb{T}^2$ given by

$$v = \sum_{i=1}^{2} v^{i} \frac{\partial}{\partial \theta^{i}}, \quad \text{with} \quad v^{1} = 1, \quad v^{2} = \alpha, \tag{15}$$

where α is a positive angular frequency parameter which is set to an irrational number to produce an ergodic flow. This dynamical system is observed through the observation map $F: M \mapsto \mathbb{R}^3$ corresponding to the standard embedding of the 2-torus into three-dimensional Euclidean space, i.e., for the point $a \in M$ with coordinates (θ^1, θ^2) , we have $F(a) = (F^1(a), F^2(a), F^3(a)) = (x^1, x^2, x^3)$, where

$$x^{1} = (1 + R\cos\theta^{2})\cos\theta^{1}, \quad x^{2} = (1 + R\cos\theta^{2})\sin\theta^{1}, \quad x^{3} = \sin\theta^{2}, \quad R \in (0, 1).$$
(16)

The volume form $d\mu = d\theta^1 \wedge d\theta^2/(2\pi)^2$ associated with the invariant measure of this system has uniform density relative to the Haar measure. Moreover, the eigenvalue problem for \tilde{v} in (4) has solutions $\lambda_k = i(k_1 + k_2\alpha)$ and $z_k(\theta^1, \theta^2) = e^{i(k_1\theta^1 + k_2\theta^2)}$, with $k = (k_1, k_2), k_i \in \mathbb{Z}$.

To select generating eigenfunctions $\{\zeta_1, \zeta_2\}$ with low roughness on the torus and their corresponding basic frequencies $\{\Omega_1, \Omega_2\}$, we compute the Dirichlet energy of the eigenfunctions in the induced Riemannian geometry from the observation map as described in Section 3.1. For the embedding in (16), the induced Riemannian metric has components $g_{11} = (1 + R \cos \theta^2)^2$, $g_{22} = R^2$, and $g_{12} = g_{21} = 0$ in the $\{\theta^i\}$ coordinates, leading to the Dirichlet energy values $E_g(z_k) = C_1k_1^2 + C_2k_2^2$, where $C_1 = 1/(1 - R^2)^{3/2}$ and $C_2 = \alpha^2/R^2$. Thus, in this geometry, the least-rough eigenfunctions corresponding to rationally independent frequencies are those with k = (0, 1) and k = (0, 2), i.e., we have $\Omega_1 = 1$, $\Omega_2 = \alpha$, $\zeta_1(\theta^1, \theta^2) = e^{i\theta^1}$, and $\zeta_2(\theta^1, \theta^2) = e^{i\theta^2}$. Clearly, the image of the torus under each of the projection maps from (10) is the unit circle, $\pi_i(a) = e^{i\Omega_i\theta^i}$, and the system evolves in these coordinates as a simple harmonic oscillator in accordance with (5).

Remark 9 (Highly oscillatory eigenfunctions and slow observables). In this torus rotation, for every eigenfunction z_k corresponding to the eigenvalue λ_k there exist eigenfunctions with eigenvalues arbitrarily close to λ_k and with arbitrarily large Dirichlet energy. This is a consequence of the density of the spectrum of \tilde{v} on the real line (see Remark 3). In particular, the eigenvalue and Dirichlet energy of the constant eigenfunction are both zero, but for any $\epsilon, \bar{E} > 0$ one can find integers i and j such that for k = (i, j), $|\lambda_k| < \epsilon$ and $E_g(z_k) > \bar{E}$. In other words, there exist observables z_k with arbitrarily small frequency $|\lambda_k|$ but arbitrarily large roughness $E_g(z_k)$. This behavior is generic in systems possessing two or more rationally independent Koopman eigenvalues, and can adversely affect the conditioning of numerical schemes for Koopman eigenvalues and eigenfunctions. More generally, the identification of slow observables is an important task in reduced dynamical modeling (e.g., [6, 36, 48]), and the simple example discussed here suggests that care may be needed to ensure that the identified slow observables are also smooth. In Section 4.3, we will suppress the pathological Koopman eigenfunctions with large Dirichlet energy by adding a small amount of diffusion to v.




Figure 1: Decomposition of the vector field of an irrational flow on the torus into mutually commuting components. (a) Full vector field v; (b,c) the components $v_i = \Omega_i \frac{\partial}{\partial \theta^i}$ from Theorem 5, reconstructed in \mathbb{R}^3 using the pushforward map from (11).

Next, we reconstruct the vector fields v_i from Theorem 5 associated with the generating eigenfunctions $\{\zeta_1, \zeta_2\}$ using the spectral expansion of F in the $\{z_k\}$ basis in accordance with (11). Setting $k = (i, j) \in \mathbb{Z}^2$, the expansion coefficients are

$$\hat{F}_{ij}^{1} = \langle z_{ij}, F^{1} \rangle = \frac{1}{2} (\delta_{i1} \delta_{j0} - \delta_{i,-1} \delta_{j0}) + \frac{R}{4} (\delta_{i1} \delta_{j1} + \delta_{i,-1} \delta_{j1} + \delta_{i1} \delta_{j,-1} + \delta_{i,-1} \delta_{j1}),$$

$$\hat{F}_{ij}^{2} = \langle z_{ij}, F^{2} \rangle = \frac{1}{2i} (\delta_{i0} \delta_{j1} - \delta_{i0} \delta_{j,-1}) + \frac{R}{4i} (\delta_{i1} \delta_{j1} - \delta_{i,-1} \delta_{j1} + \delta_{i1} \delta_{j,-1} - \delta_{i,-1} \delta_{j,-1}),$$

$$\hat{F}_{ij}^{3} = \langle z_{ij}, F^{3} \rangle = \frac{R}{2i} (\delta_{i0} \delta_{j1} - \delta_{i0} \delta_{j,-1}),$$

giving $V_i = (V_i^1, V_i^2, V_i^3)$ with

$$V_1^1 = -\sin\theta^1 - \frac{R}{2}(\sin(\theta^1 + \theta^2) + \sin(\theta^1 - \theta^2)), \quad V_2^1 = \cos\theta^1 + \frac{R}{2}(\cos(\theta^1 + \theta^2) + \cos(\theta^1 - \theta^2)), \quad V_3^1 = 0,$$

and

$$V_2^1 = -\frac{R}{2}(\sin(\theta^1 + \theta^2) + \sin(\theta^1 - \theta^2)), \quad V_2^2 = \frac{R}{2}(\cos(\theta^1 + \theta^2) - \cos(\theta^1 - \theta^2)), \quad V_2^3 = R\cos\theta^2.$$

This decomposition is depicted in Fig. 1.

Consider now statistical forecasting of the irrational-flow system using the nonparametric approach of Section 3.3. In this example, we set the initial probability measure μ_0 to a von Mises (circular Gaussian) distribution on the torus with the density function

$$\rho_0(\theta^1, \theta^2) = e^{\kappa(\cos(\theta^1 - \bar{\theta}^1) + \cos(\theta^2 - \bar{\theta}^2))} / (I_0(\kappa))^2$$
(17)

relative to the invariant measure. In (17), I_n is the modified Bessel function of order n, and we use the values $(\bar{\theta}^1, \bar{\theta}^2) = (0, 0)$ and $\kappa = 30$ for the location and concentration parameters, respectively. We take the component F^1 of the observation map as the forecast observable f, and compute the time-dependent expectation value and standard deviation of f using (14). The latter equation can be evaluated analytically using properties of Bessel functions and the expansion of F^1 in the eigenfunction basis. In particular, using the result $\int_0^{2\pi} e^{in\theta + \kappa \cos \theta} d\theta = 2\pi I_{|n|}(\kappa)/I_0(\kappa)$, we find

$$\bar{f}_t = \frac{I_1(\kappa)}{I_0(\kappa)}\cos t + \frac{RI_1^2(\kappa)}{I_0^2(\kappa)}(\cos((1+\alpha)t) + \cos((1-\alpha)t)),$$
$$\overline{f^2}_t = \left(1 + \frac{I_2(\kappa)}{I_0(\kappa)}\cos(2t)\right) \left[\frac{1}{2} + \frac{RI_1(\kappa)}{I_0(\kappa)}\cos(\alpha t) + \frac{R^2}{4}\left(1 + \frac{I_2(\kappa)}{I_0(\kappa)}\cos(2\alpha t)\right)\right].$$

The time evolution of \bar{f}_t and the standard deviation $\sigma_t = (\overline{f_t^2} - \bar{f}_t^2)^{1/2}$ are shown in Fig 2.

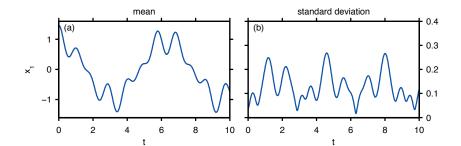


Figure 2: Statistical forecast of the component x^1 of the torus embedding in \mathbb{R}^3 for the irrational flow with frequencies $(1, 30^{1/2})$. The initial probability measure has the circular Gaussian density from (17) relative to the Haar measure with location and concentration parameters (0, 0) and 30, respectively. (a) Mean forecast; (b) standard deviation.

4. Galerkin approximation in a data-driven orthonormal basis

In this section, we present a Galerkin method with regularization for the eigenvalue problem of the generator in an orthonormal basis acquired through the diffusion maps algorithm [40]. We also discuss the spectral properties of the regularized generator, including its asymptotic behavior in the weak-diffusion limit—this discussion will also motivate the time-change techniques of Section 6. We then describe the implementation of the techniques of Section 3 in the eigenfunction basis of the regularized generator, and present numerical applications to a variable-speed ergodic flow on the 2-torus.

4.1. Choice of Galerkin approximation space

Let g be the Riemannian metric on M inherited from the observation map, and σ the C^{∞} density of the invariant measure of the dynamics relative to the Riemannian measure of g; i.e., $\sigma = d\mu/\operatorname{dvol}_g$, where σ is bounded away from zero by compactness of M. For data generated by ergodic dynamical systems, σ is also the sampling density relative to the Riemannian measure, though the samples collected from a single time series (as is the case in (1)) are not independent. In general, σ will be a nonconstant function, and in what follows we work with the conformally transformed metric $h = g\sigma^{2/m}$. In particular, we will use Laplace-Beltrami eigenfunctions associated with h as a basis of our approximation space for the Koopman generator. Note that h contracts (expands) local distances with respect to the original metric g in regions of small (high) sampling density σ . As we will see below, due to this property the Laplace-Beltrami eigenfunctions associated with h acquire increased "resolution" in high- σ regions, i.e., in regions where high resolution can be robustly attained using finite datasets. In Section 4.2, we will discuss how to approximate the Laplace-Beltrami eigenfunctions associated with h via diffusion maps.

Lemma 10. Let $F: M \mapsto \mathbb{R}^d$ and $\tilde{F}: M \mapsto \mathbb{R}^{\tilde{d}}$ be smooth embeddings of M with the corresponding induced Riemannian metrics g and \tilde{g} , respectively. Assume that g and \tilde{g} are conformally equivalent, i.e., that there exists a positive function $r \in C^{\infty}(M)$ such that $\tilde{g} = rg$ and $1/r \in C^{\infty}(M)$. Then, $g\sigma^{2/m} = \tilde{g}\tilde{\sigma}^{2/m}$, where $\sigma = d\mu/\operatorname{dvol}_g$ and $\tilde{\sigma} = d\mu/\operatorname{dvol}_{\tilde{g}}$ are the sampling densities associated with g and \tilde{g} , respectively.

Proof. The claim follows immediately from the fact that $\tilde{\sigma} = d\mu/\operatorname{dvol}_{\tilde{q}} = r^{-m/2}d\mu/\operatorname{dvol}_{q} = r^{-m/2}\sigma$. \Box

Corollary 11. The metric h is unique for each equivalence class of observation maps associated with conformally equivalent induced metrics. Moreover, h has uniform volume form relative to the invariant measure of the dynamics since $d\mu/dvol_h = (1/\sigma) d\mu/dvol_q = 1$.

Consider now the vector space of smooth vector fields on M, equipped with the Hodge inner product $\langle u_1, u_2 \rangle = \int_M h(u_1, u_2) \operatorname{dvol}_h = \int_M h(u_1, u_2) d\mu$ associated with h and the norm $||u|| = \langle u, u \rangle^{1/2}$. We denote the gradient of a function $f \in C^{\infty}(M)$ with respect to h by $\operatorname{grad}_h f = h^{-1}(df, \cdot)$, where h^{-1} is the "inverse metric". Note that $\operatorname{grad}_h f = \sigma^{-2/m} \operatorname{grad}_g f$, and because $d\mu/\operatorname{dvol}_h = 1$, $\langle u, \operatorname{grad}_h f \rangle = -\langle \operatorname{div}_\mu u, f \rangle$ for

any smooth function f and vector field u. In local coordinates, we have $dvol_h = \sqrt{\det h} d\theta^1 \wedge \cdots \wedge d\theta^m$, $\operatorname{grad}_h = \sum_{i=1}^m (\operatorname{grad}_h)^i \frac{\partial}{\partial \theta^i}$, and

$$(\operatorname{grad}_h f)^i = \sum_{j=1}^m h^{-1,ij} \frac{\partial f}{\partial \theta^j}, \quad \operatorname{div}_\mu u = \frac{1}{\sqrt{\det h}} \sum_{i=1}^m \frac{\partial}{\partial \theta^i} \left(\sqrt{\det h} u^i\right).$$
 (18)

We also introduce the order-1 Sobolev space $H_1(M, h, \mu)$ associated with h and μ (henceforth abbreviated as $H_1(M,h)$ since $\mu = \operatorname{vol}_h)$, which is equipped with the inner product $\langle f_1, f_2 \rangle_{H_1} = \langle f_1, f_2 \rangle + \langle \operatorname{grad}_h f_1, \operatorname{grad}_h f_2 \rangle$ and the induced norm $||f||_{H_1} = \langle f, f \rangle_{H_1}^{1/2}$. The Dirichlet energy of functions in $H_1(M, h)$ is given by the functional

$$E_h(f) = \langle \operatorname{grad}_h f, \operatorname{grad}_h f \rangle = \int_M \|\operatorname{grad}_h f\|_h^2 \, d\mu = \int_M \|\operatorname{grad}_g f\|_g^2 \sigma^{-2/m} \, d\mu, \tag{19}$$

where $\|\operatorname{grad}_h f\|_h^2 = h(\operatorname{grad}_h f, \operatorname{grad}_h f)$ and $\|\operatorname{grad}_g f\|_g^2 = g(\operatorname{grad}_g f, \operatorname{grad}_g f)$. This functional provides a metric-dependent measure of roughness of functions which can be used to select generators for the spectrum of the Koopman group as described in Section 3.1. Note that due to the presence of the $\sigma^{-2/m}$ term in the last integral in (19), functions with large gradient with respect to the ambient space metric g in regions of small sampling density will generally acquire large Dirichlet energy with respect to h.

Next, consider the Laplace-Beltrami operator $\Delta_h = -\operatorname{div}_\mu \operatorname{grad}_h$ associated with the Riemannian metric h, and a corresponding orthonormal basis $\{\phi_i\}_{i=0}^{\infty}$ of $L^2(M,\mu)$ consisting of eigenfunctions

$$\Delta_h \phi_i = \eta_i \phi_i, \quad \phi_i \in C^{\infty}(M), \quad 0 = \eta_0 < \eta_1 \le \eta_2 \le \cdots \nearrow \infty, \tag{20}$$

corresponding to the eigenvalues $\{\eta_i\}_{i=0}^{\infty}$. Note that while the inner product of $L^2(M,\mu)$ is metric-tensorindependent, the gradient operator, and hence Δ_h , ϕ_i , and η_i , all depend on h (which depends in turn on the observation map F). It is a standard result that the eigenvalues are extrema of the Rayleigh quotient $R_h(f) = E_h(f)/||f||^2$, and the corresponding eigenfunctions are the extremizers; i.e., $\eta_i = R_h(\phi_i)$, and $R_h(\phi_i) = E_h(\phi_i)$ for normalized eigenfunctions. Since the integrals in the evaluation of R_h are with respect to the invariant measure of the dynamics, we interpret R_h as a measure of "expected roughness" with respect to the Riemannian metric h. In particular, due to the σ -dependent term in (19), the leading extrema of R_h will generally correspond to eigenfunctions with weaker oscillatory behavior (as measured with respect to the ambient space metric) in regions of small sampling density and stronger oscillatory behavior (thus, higher resolution) in regions of large sampling density. Thus, we can interpret the finite collection $\{\phi_0, \phi_1, \ldots, \phi_{l-1}\}$ as the *l*-element orthonormal set on $L^2(M,\mu)$ with the least expected roughness for the equivalence class of observation maps associated with h, in the sense that $\sum_{i=0}^{l-1} R_h(\phi_i) \leq \sum_{i=0}^{l-1} R_h(f_i)$, where $\{f_0, f_1, \ldots, f_{l-1}\}$ is any *l*-element orthonormal set on $L^2(M, \mu)$.

Intuitively, functions with small expected roughness can be robustly approximated from finite datasets in M, and in the case of i.i.d. samples this intuition can be rigorously verified through pointwise and spectral convergence results established for graph Laplacians [40, 52, 70–74]. In particular, it has recently been shown [74] that a spectrum of the Laplacian-Beltrami operator for a Riemannian metric analogous to h can be consistently estimated by normalized graph Laplacians for a variable-bandwidth kernel of the same class as (23). In [74], they also show that for the class of conformally invariant metrics h the variance of the approximated eigenvalues has the leading-order behavior var $\eta_i = \frac{\epsilon^{-(m/2+1)}}{N(N-1)} C \eta_i \langle \phi_i^2, \phi_i^2 \rangle / \langle \phi_i, \phi_i \rangle^2$, where C is a constant independent of η_i , ϕ_i , and, importantly, the sampling density σ . In other words, the effect of the conformal change of metric $g \mapsto h$ is to "undo" the effect of sampling density fluctuations and increase the robustness of the approximated spectrum of Δ_h . While we are not aware of analogous error estimates in the case of correlated samples generated by ergodic dynamical systems, the favorable properties of h for robust data analysis should hold in that case too.

Notice now that the Laplace-Beltrami eigenfunctions in (20) are orthogonal on $H_1(M, h)$ with $\langle \phi_i, \phi_j \rangle_{H_1} = (1 + \eta_i)\delta_{ij}$, but because $\|\phi_i\|_{H_1} = (1 + \eta_i)^{1/2}$ exhibits unbounded growth as $i \to \infty$, functions of the form

 $f = \sum_{i=0}^{\infty} c_i \phi_i$ with $(c_0, c_1, \ldots) \in \ell^2$ are not necessarily in $H_1(M, h)$. On the other hand, the rescaled eigenfunctions

$$\varphi_0 = \phi_0, \quad \varphi_{i>0} = \eta_i^{-1/2} \phi_i,$$
(21)

with $\langle \varphi_i, \varphi_j \rangle_{H_1} = (1+\eta_i^{-1})\delta_{ij}$ for i > 0 and $(\varphi_0, \varphi_i) = \delta_{0i}$, are orthogonal (but not orthonormal) on $H_1(M, h)$ and have bounded H_1 norm, $\|\varphi_i\|_{H_1} = (1+\eta_i^{-1})^{1/2}$. Therefore, $\{\varphi_i\}_{i=0}^{\infty}$ is an orthogonal basis of $H_1(M, h)$ with the property that every sequence $(c_0, c_1, \ldots) \in \ell^2$ corresponds to a function $f = \sum_{i=0}^{\infty} c_i \varphi_i \in H_1(M, h)$. Moreover, the Dirichlet energies $E_h(\varphi_i)$ of the basis elements are all equal to one for i > 0. Due to this property and the fact that the approximated eigenvalues and eigenfunctions of Δ_h are robust against variations in the sampling density, $\{\varphi_i\}$ will be our basis of choice for a well-conditioned Galerkin method for the eigenvalue problem of the Koopman generator. We also note that because $E_h(\varphi_0) = 0$ and $E_h(\varphi_i) = 1$ for i > 1, the Dirichlet energy from (19) can be conveniently computed from the ℓ^2 norm of the expansion coefficients with $i \ge 1$, i.e.,

$$E_h(f) = \sum_{i=1}^{\infty} |c_i|^2.$$
 (22)

Remark 12 (Weighted Laplacian). An alternative elliptic operator to Δ_h , whose eigenfunctions also provide an orthonormal basis of $L^2(M,\mu)$ is the weighted Laplacian $\Delta_{g,\mu} = -\operatorname{div}_{\mu} \operatorname{grad}_g$ associated with the invariant measure of the dynamics and the ambient-space metric g. This operator is the generator of a gradient flow on (M,g) with potential $-\log \sigma$, and its eigenvalues and eigenfunctions can be obtained by extremizing the Rayleigh quotient $R_{g,\mu}(f) = E_{g,\mu}(f)/||f||^2$, where $E_{g,\mu}(f) = \int_M ||\operatorname{grad}_g f||_g^2 d\mu$. Note that unlike E_h from (19), the Dirichlet energy $E_{g,\mu}$ does not feature a σ -dependent term in the integral with respect to the invariant measure. Numerically, eigenfunctions of $\Delta_{g,\mu}$ can be computed using variablebandwidth kernels [52], or the canonical formulation of diffusion maps with radial Gaussian kernels and the " $\alpha = 1/2$ " normalization [40]. In [37], eigenfunctions of $\Delta_{g,\mu}$ approximated via a variable bandwidth kernel were used to approximate the evolution semigroup operators (the stochastic analogs of the Koopman and Perron-Frobenius operators) of stochastic dynamical systems on manifolds. The Galerkin scheme for the Koopman generator developed here can be implemented using eigenfunctions of either Δ_h or $\Delta_{g,\mu}$ (computed via either standard diffusion maps, or variable-bandwidth kernels), though in practice we find that Δ_h behaves more stably in applications with large variations of the sampling density σ (including the applications discussed in this paper).

4.2. Data-driven orthonormal basis

To approximate the basis in (21) from data, we start from the variable-bandwidth kernel $K_{\epsilon} : \mathbb{R}^d \times \mathbb{R}^d \mapsto \mathbb{R}$ given by [52]

$$K_{\epsilon}(x,y) = \exp\left(-\frac{\|x-y\|^2}{\epsilon \hat{\sigma}_{\epsilon}^{-1/m}(x)\hat{\sigma}_{\epsilon}^{-1/m}(y)}\right),\tag{23}$$

where ϵ is a positive bandwidth parameter, $\hat{\sigma}_{\epsilon}$ is a function approximating $\sigma = d\mu/\operatorname{dvol}_g$ at $O(\epsilon)$ accuracy, and m is the dimension of M. The function $\hat{\sigma}_{\epsilon}$ can be computed using any suitable density-estimation technique, and in what follows we employ the kernel method described in [37, 52]. This method uses an automatic bandwidth-selection procedure based on the method originally developed in [81], and also provides an estimate of m. Alternatively, m can be estimated using one of the dimension estimation techniques available in the literature (e.g., [82, 83]). In the numerical experiments that follow we use a priori known values for m, though the estimates from the bandwidth selection algorithm are in good agreement with the true values.

We assume that data $x_i = F(a_i)$ is collected from an orbit $a_0, a_1, \ldots, a_{N-1}$ on M of a discrete-time dynamical system with flow map $\hat{\Psi}_n : M \mapsto M$, $n \in \mathbb{Z}$, possessing an ergodic invariant measure ν with a smooth density $q = d\nu/d\mu$, bounded away from zero. Throughout this section, the sampling system $(M, \mathcal{B}, \hat{\Psi}_n, \nu)$ will be the same as the discrete-time system $(M, \mathcal{B}, \hat{\Phi}_n, \mu)$ under study; i.e., q = 1 and the dataset $\{x_i\}_{i=0}^{N-1}$ is as in (1). However, we carry out our analysis in the more general setting with nonuniform q in anticipation of the time-change techniques of Section 6. Using the same method to tune the kernel bandwidth parameter as in the density-estimation step, we perform the normalizations originally introduced in diffusion maps [40] and further developed in [47] to construct from the kernel in (23) a compact, ergodic, Markov operator $\mathcal{P}_{\epsilon} : L^2(M,\mu) \mapsto L^2(M,\mu)$ approximating the heat operator on the Riemannian manifold (M,h). Specifically, we compute the action of \mathcal{P}_{ϵ} on a function $f \in L^2(M,\mu)$ through the operations,

$$\mathcal{G}_{\epsilon}f = \frac{1}{\epsilon^{m/2}} \int_{M} K_{\epsilon}(F(\cdot), F(a))f(a) \, d\mu(a), \quad q_{\epsilon} = \mathcal{G}_{\epsilon}q, \quad \mathcal{H}_{\epsilon}f = \mathcal{G}_{\epsilon}(fq/q_{\epsilon}), \quad \mathcal{P}_{\epsilon}f = \frac{\mathcal{H}_{\epsilon}f}{d_{\epsilon}}, \quad d_{\epsilon} = \mathcal{H}_{\epsilon}1. \tag{24}$$

The operator \mathcal{P}_{ϵ} preserves constant functions (i.e., it is an averaging operator with $\mathcal{P}_{\epsilon}1 = 1$), and we have $\mathcal{P}_{\epsilon}f = \int_{M} p_{\epsilon}(\cdot, a)f(a) d\mu(a)$ for the Markov kernel

$$p_{\epsilon}(a,b) = \frac{K_{\epsilon}(F(a),F(b))q(b)}{d_{\epsilon}(a)q_{\epsilon}(b)}, \quad \int_{M} p_{\epsilon}(a,b) \, d\mu(b) = 1, \quad a,b \in M.$$

The ergodicity of \mathcal{P}_{ϵ} follows from the fact that p_{ϵ} is bounded away from zero; the latter is due to M being compact and q being bounded away from zero.

The role of the normalizations in (24) is to remove biases due to curvature in h and the potentially nonuniform sampling density q. In particular, taking Taylor expansions of \mathcal{P}_{ϵ} about $\epsilon = 0$ [52], one can show that uniformly on M, and independently of q,

$$\mathcal{P}_{\epsilon}f(a) = f(a) - \epsilon c \Delta_h f(a) + O(\epsilon^2), \quad \forall f \in C^{\infty}(M),$$
(25)

for an f-independent constant c, so that $(I - \mathcal{P}_{\epsilon})f(a)/(c\epsilon)$ converges uniformly to $\Delta_h f(a)$. Equation (25) together with the results in [40, 73] imply that for any $\tau > 0$, $\mathcal{P}_{\epsilon}^{\tau/\epsilon}$ converges in operator norm (and hence in spectrum) to the heat operator $e^{-\tau\Delta_h}$ associated with h. As a result, we can approximate eigenvalues and eigenfunctions of Δ_h by eigenvalues and eigenfunctions of \mathcal{P}_{ϵ} . In particular, one can verify that the eigenvalues κ_i of \mathcal{P}_{ϵ} are real, and (because \mathcal{P}_{ϵ} is compact, Markov, and ergodic) have finite multiplicities and admit the ordering $1 = \kappa_0 > \kappa_1 \ge \kappa_2 \ge \cdots$, accumulating only at 0. Moreover, $-\log \kappa_i/\epsilon$ converges as $\epsilon \to 0$ to the Laplace-Beltrami eigenvalue η_i .

Turning to the discrete setting, we represent functions on the dataset by N-dimensional vectors $\vec{f} = (f_0, \ldots, f_{N-1})$ with components $f_i = f(a_i)$, and the integral operator \mathcal{P}_{ϵ} by an $N \times N$ Markov matrix P such that $\sum_{j=0}^{N-1} P_{ij}f_j$ converges to $\mathcal{P}_{\epsilon}f(a_i)$ for every $f \in L^2(M,\mu)$ and μ -a.e. starting state a_0 in the training data. In particular, by the pointwise ergodic theorem, time averages of the form $\sum_{i=0}^{N-1} f_i/N$ converge μ -a.s. to the integrals $\int_M fq \, d\mu$. Therefore, up to proportionality constants, we approximate $q_{\epsilon}(a_i)$ and $d_{\epsilon}(a_i)$ by $\hat{q}_i = \sum_{j=0}^{N-1} K_{ij}$ and $\hat{d}_i = \sum_{j=0}^{N-1} H_{ij}$, respectively, where $K_{ij} = K_{\epsilon}(F(a_i), F(a_j))$, and $H_{ij} = K_{ij}/\hat{q}_j$. The matrix elements of P are then given by $P_{ij} = H_{ij}/\hat{d}_i$. With these ingredients, we approximate the eigenvalues and eigenfunctions of \mathcal{P}_{ϵ} using the corresponding eigenvalues and eigenvectors of P,

$$P\vec{\phi}_{i} = \hat{\kappa}_{i}\vec{\phi}_{i}, \quad i \in \{0, 1, \dots, N-1\}, \quad 1 = \hat{\kappa}_{0} > \hat{\kappa}_{1} \ge \hat{\kappa}_{2} \ge \dots \ge \hat{\kappa}_{N-1}, \quad \vec{\phi}_{i} = (\phi_{0i}, \dots, \phi_{N-1,i}) \in \mathbb{R}^{N}.$$
(26)

As $N \to \infty$, and for a suitable scaling $\epsilon(N) \to 0$, we have $\phi_{ji} \to \phi_j(a_i)$, $\hat{\kappa}_i \to \kappa_i$, and $-\log \hat{\kappa}_i/\epsilon \to \eta_i$, μ -a.s. and up to proportionality constants. By convention, we will work with the normalized eigenvalues $\hat{\eta}_i = \log \hat{\kappa}_i / \log \hat{\kappa}_1$. Geometrically, this scaling is equivalent to a uniform scaling of the Riemannian metric h, which has no influence on the techniques presented in Section 4.3 ahead as it can be absorbed by a rescaling of the diffusion regularization parameter ε .

The eigenvectors from (26) form an orthonormal basis for functions sampled on the dataset with respect to the weighted inner product (cf. (6))

$$\langle \vec{f}_1, \vec{f}_2 \rangle_w = \frac{1}{N} \sum_{i=0}^{N-1} f_1^*(a_i) f_2(a_i) w_i, \quad \vec{f}_j = (f_j(a_0), \dots, f_j(a_N)), \quad f_j \in L^2(M, \mu),$$
(27)

where w_i are the elements of the stationary density $\vec{w} = (w_0, \dots, w_{N-1})$ of P, satisfying $\vec{w}P = \vec{w}$ and $\sum_{i=0}^{N-1} w_i = 1$. For P constructed as described above one can verify that $w_i = (\hat{d}_i/\hat{q}_i)/(\sum_{j=0}^{N-1} \hat{d}_j/\hat{q}_j)$.

Using small- ϵ Taylor expansions as in (25) and the pointwise ergodic theorem, it can also be shown that $\lim_{\epsilon \to 0} \lim_{N \to \infty} (Nw_i) = 1/q(a_i)$ for ν -a.e. starting state a_0 in the training data. Thus, the inner product in (27) is asymptotically equivalent to the L^2 inner product with respect to μ ; explicitly, $\lim_{\epsilon \to 0} \lim_{N \to \infty} \langle \vec{f_1}, \vec{f_2} \rangle_w = \int f_1^* f_2 d\mu$, μ -a.s.

The analog of the Dirichlet energy in (19) for the discrete eigenfunctions is $E(\vec{\phi}_i) = \hat{\eta}_i$ (whenever $\hat{\kappa}_i > 0$), and for the function \vec{f} above we have $E(\vec{f}) = \sum_{i=1}^{N-1} \hat{\eta}_i |c_i|^2$. This quantity converges up to a proportionality constant to $E_h(f)$. Hereafter, whenever there is no risk of confusion with the continuous case, we will omit hats and overarrows in our notation for quantities computed for the discrete dataset, such as $\vec{\phi}_i$, $\hat{\eta}_i$, and $\hat{\kappa}_i$. The construction of our data-driven basis of is summarized in Algorithm 1 in Appendix A.

4.3. Spectral Galerkin method

We solve the eigenvalue problem for the Koopman generator in weak form in the basis of $H_1(M, \mu)$ in (21). Because the set of eigenvalues may be dense on the imaginary line (see Remark 3), we first regularize the problem by adding a small amount of diffusion to the dynamical vector field v to form the operator $L_{\varepsilon}: C^{\infty}(M) \mapsto C^{\infty}(M)$, where

$$L_{\varepsilon} = v - \varepsilon \Delta_h, \quad \varepsilon > 0. \tag{28}$$

We solve the eigenvalue problem for this operator using spectral Galerkin methods for elliptic eigenvalue problems. We begin from the strong form of the problem,

$$L_{\varepsilon}u = \gamma u, \quad \gamma \in \mathbb{C}, \quad u \in C^{\infty}(M), \tag{29}$$

where Re γ and Im γ measure the growth rate and oscillatory frequency associated with eigenfunction u. Note that L_{ε} is dissipative, $\langle u, L_{\varepsilon}u \rangle \leq 0$, so Re γ is necessarily non-negative. Intuitively, for small ε , Im γ and u should approximate a Koopman eigenfrequency ω and an eigenfunction z from (4), respectively, and Re γ should be large and negative if the Dirichlet energy $E_h(z)$ is large. In other words, the role of the diffusion term $\varepsilon \Delta_h$ is to suppress highly oscillatory Koopman eigenfunctions, which, as stated in Remark 9, can have arbitrarily small frequencies. With these pathological eigenfunctions eliminated, we can identify approximate generating Koopman eigenfunctions $\{\zeta_i\}$ of minimal roughness and the corresponding frequencies $\{\Omega_i\}$ by ordering the eigenfunctions u in order of increasing Dirichlet energy. Note that in general L_{ε} is non-normal, and as a result its eigenfunctions will generally be non-orthogonal. We will return to a discussion of the non-normality of L_{ε} and the effects of diffusion in its spectral properties in Section 4.4.

To pass to a weak form of the problem, we multiply both sides of (29) by a test function $\psi \in C^{\infty}(M)$, integrate by parts with respect to the invariant measure, and require that the resulting integral equation is satisfied for all elements of appropriate trial and test spaces, which we both take to be $H_1(M, \mu)$.

Definition 13 (Eigenvalue problem for L_{ε} , weak form). Find $\gamma \in \mathbb{C}$ and $u \in H_1(M, \mu)$ such that for any $\psi \in H_1(M, \mu)$,

$$\mathcal{A}(\psi, u) = \gamma \mathcal{B}(\psi, u),$$

where \mathcal{A} and \mathcal{B} are sesquilinear forms on $H_1(M,\mu) \times H_1(M,\mu)$ given by

$$\mathcal{A}(\psi, u) = \mathcal{V}(\psi, u) - \varepsilon \mathcal{D}(\psi, u), \quad \mathcal{V}(\psi, u) = \langle \psi, v(u) \rangle, \quad \mathcal{D}(\psi, u) = \langle \operatorname{grad}_h \psi, \operatorname{grad}_h u \rangle, \quad \mathcal{B}(\psi, u) = \langle \psi, u \rangle.$$

One can verify that \mathcal{A} has the boundedness and coercivity properties

$$|\mathcal{A}(\psi, z)| \le C_1 \|\psi\|_{H_1} \|z\|_{H_1}, \quad \mathcal{A}(z, z) \le -\varepsilon C_2 \|z\|_{H_1}^2, \tag{30}$$

respectively, where C_1, C_2 are positive constants, and ψ, z arbitrary functions in $H_1(M, h)$ orthogonal to constant functions. Together, these conditions ensure that the variational eigenvalue problem in Definition 13 is well posed [84]. Note that the skew-symmetry of v (and therefore \mathcal{V}) is important for establishing the coercivity of \mathcal{A} , and thus for us to be able to take advantage of the theory and spectral approximation techniques for variational eigenvalue problems. As stated in Remark 1, meeting such well-posedness conditions would have been more challenging had we worked with the unitary Koopman operator U_t instead of v. Another useful property due to the skew-symmetry of v is that the Dirichlet energies of the solutions can be determined from the real part of the eigenvalues, i.e.,

$$E_h(z) = -\mathcal{D}(z, z)/\varepsilon = -\operatorname{Re}(\gamma)/\varepsilon.$$
(31)

In the Galerkin approximation of the problem, we formally restrict the trial and test spaces to the *n*-dimensional subspaces $H_{1,n} = \operatorname{span}\{\varphi_0, \ldots, \varphi_{n-1}\} \subset H_1(M, \mu)$ spanned by the basis functions in (21); i.e., we have $\psi = \sum_{i=0}^{n-1} d_i \varphi_i$ and $u = \sum_{i=0}^{n-1} c_i \varphi_i$, where $c = (c_0, \ldots, c_{n-1})$ and $d = (d_0, \ldots, d_{n-1})$ are complex-valued expansion coefficients. However, because instead of the true Laplace-Beltrami eigenfunctions we only have access to the approximate eigenfunctions from Algorithm 1, and furthermore we do not have access to the exact vector field v, we additionally make the following approximations for the evaluation of the sesquilinear forms in the continuous problem.

- 1. We approximate the basis function values on the dataset by the vectors $\vec{\varphi}_i = (\varphi_{0i}, \dots, \varphi_{N-1,i}) \in \mathbb{R}^N$ with $\varphi_{ji} = \phi_{ji}/\hat{\eta}_i \approx \varphi_i(a_j)$, where $\{\vec{\phi}_i\}$ and $\{\hat{\eta}_i\}$ are the eigenvectors and eigenvalues from Algorithm 1.
- 2. In the case of \mathcal{D} , we put

$$\mathcal{D}(\psi, u) = \sum_{i,j=0}^{n-1} \int_{M} d_{i}^{*} c_{j} \operatorname{grad}_{h} \varphi_{i} \cdot \operatorname{grad}_{h} \varphi_{j} d\mu = d^{\dagger} D c, \qquad (32a)$$

where D is the $n \times n$ identity matrix with $D_{ij} = \langle \operatorname{grad}_h \varphi_i, \operatorname{grad}_h \varphi_j \rangle = \delta_{ij}$.

3. In the case of \mathcal{B} , we put

$$\mathcal{B}(\psi, u) = \sum_{i,j=0}^{n-1} \int_M d_i^* c_j \varphi_i \varphi_j \, d\mu \approx \sum_{i,j=0}^{n-1} d_i^* c_j \langle \vec{\varphi}_i, \vec{\varphi}_j \rangle_w = d^{\dagger} B c, \tag{32b}$$

where B is the $n \times n$ diagonal matrix with the diagonal entries $B_{00} = 1$ and $B_{ii} = \eta_i^{-1}$ for i > 1.

4. In the case of \mathcal{V} , we proceed similarly as with \mathcal{D} and \mathcal{B} , but we also approximate the action of the vector field $v(\varphi_j)$ on the basis elements using finite differences in time as stated in Remark 1. Hereafter, we will use a second-order central scheme for the sampling interval T, viz., $v(\varphi_j(a_k)) \approx (\varphi_{j,k+1} - \varphi_{j,k-1})/(2T)$. We therefore set

$$\mathcal{V}(\psi, u) = \sum_{i,j=0}^{n-1} \int_M d_i^* c_j \varphi_i v(\varphi_j) \, d\mu \approx d^{\dagger} V c, \tag{32c}$$

where V is the $n \times n$ matrix with elements $V_{ij} = \sum_{k=1}^{N-2} \varphi_{ik} w_k (\varphi_{j,k+1} - \varphi_{j,k-1})/(2T).$

With these approximations, we define:

Definition 14 (Eigenvalue problem for L_{ε} , discrete approximation). Find $\gamma \in \mathbb{C}$ and $c \in \mathbb{C}^n$ such that for any $d \in \mathbb{C}^n$,

$$\hat{\mathcal{A}}(d,c) = \gamma \hat{\mathcal{B}}(d,c),$$

where $\hat{\mathcal{A}}$ and $\hat{\mathcal{B}}$ are sesquilinear forms on $\mathbb{C}^n \times \mathbb{C}^n$ given by

$$\hat{\mathcal{A}}(d,c) = d^{\dagger}Ac, \quad A = V - \varepsilon D, \quad \hat{\mathcal{B}}(d,c) = d^{\dagger}Bc$$

The solution to the discrete problem is given by the matrix generalized eigenvalue problem

$$Ac = \gamma Bc. \tag{33}$$

Remark 15. The $\{\varphi_i\}$ basis from (21) and its discrete counterpart $\{\vec{\varphi}_i\}$ are adapted to the H_1 regularity of the weak eigenvalue problem for L_{ε} in the sense that the highest-order sesquilinear form \mathcal{D} appearing in the weak formulation of the problem is represented by the identity matrix, D = I. This property ensures that the scheme remains well-conditioned at large spectral orders of approximation n. In contrast, the condition number of the D matrix would exhibit unbounded growth with n if we were to work in the unscaled eigenfunction basis. This approach of tailoring the approximation basis to the Sobolev regularity of the continuous problem is sometimes used in spectral Galerkin methods with polynomial basis functions (e.g., [85, 86]).

The solution of the generalized eigenvalue problem in (33) yields $n' \leq n$ (depending on the numerical algorithm used) eigenvalue-eigenvector pairs $\{(\gamma_k, c_k)\}_{k=0}^{n'-1}$ with $c_k = (c_{0k}, \ldots, c_{n-1,k}) \in \mathbb{C}^n$ and the corresponding discretely sampled eigenfunctions $u_k = \sum_{i=0}^{n-1} \varphi_i c_{ik}$ with $u_k = (u_{0k}, \ldots, u_{N-1,k}) \in \mathbb{C}^N$. Throughout, we work with the normalization $||u_k||_w = 1$ from (27), which approximates the normalization $||u_k|| = 1$ on $L^2(M, \mu)$. The errors of approximating the exact eigenvalues and eigenfunctions of the generator in (4) via the eigenvalue problem in Definition 14 can be summarized as (1) sampling errors (i.e., errors that vanish as $N \to \infty$), (2) approximation errors in the Laplace-Beltrami eigenvalues and eigenfunctions computed through the operator \mathcal{P}_{ϵ} in diffusion maps (i.e., errors that vanish as $\epsilon \to 0$), (3) finite-difference errors in approximating the action of v on functions (i.e., errors that vanish as $T \to 0$), (4) Galerkin approximation errors (i.e., errors that vanish as $n \to \infty$), and (5) diffusion regularization errors from the use of the regularized generator L_{ε} with $\varepsilon > 0$. Among these, errors of type (1)–(4) vanish unconditionally in the respective limits stated above. However, as with many other-data driven techniques for Koopman and Perron-Frobenius operators (see Section 1.1), our method's behavior with respect to diffusion regularization is more complicated to analyze, particularly if the system has Koopman eigenfunctions not lying in H_1 and/or continuous spectrum. We will return to these points in Section 4.4.

To identify a generating set $\{\zeta_i\}_{i=1}^m$ for the eigenfunctions and the corresponding basic frequencies $\{\Omega_i\}_{i=1}^m$ using the approach of Section 3.1, we first order the eigenfunctions u_k in order of increasing Dirichlet energy, which we compute from the discrete analog of (22), $E(u_k) = \sum_{i=1}^n |c_{ik}|^2 = ||c_k||^2$. Due to (31), we can expect that $E(u_k) \approx -\operatorname{Re} \gamma_k / \varepsilon$ (where the equality is approximate due to errors of type (1)–(4) discussed above), so it generally suffices to compute a subset of the eigenvalues with the largest real parts; this is particularly convenient when solving (33) with iterative solvers. Then, we select $\{\zeta_i\}_{i=1}^m$ and $\{\Omega_i\}_{i=1}^m$ from the first mnonconstant eigenfunctions in this set with "numerically rationally independent" eigenvalues up to some precision. Operationally, we declare Ω_i and Ω_j to be rationally independent at precision (δ, \bar{q}) if there exist no integers q_i and q_j with absolute value smaller than \bar{q} such that $|q_j\Omega_i - q_i\Omega_j| \leq \delta$. In practice, it is usually easy to identify rationally independent frequencies from the first few numerical eigenvalues manually. The numerical procedure to compute the generating frequencies and eigenfunctions is summarized in Algorithm 2 in Appendix A.

Using the identified generating sets, we form the product bases $\{z_k\}$ and associated frequencies $\{\omega_k\}$ as described in Definition 2. Note that due to the errors described above, the numerical generators $\zeta_i = (\zeta_{0i}, \ldots, \zeta_{N-1,i}) \in \mathbb{C}^N$ will not lie exactly on the unit circle. We therefore rescale the generators pointwise to ensure that $|\zeta_{ij}| = 1$ before taking powers. Specifically, fixing a positive spectral order parameter l, we compute the approximate eigenfunctions $z_k = \prod_{k=1}^m \zeta_i^{k_i}$ (with products and powers taken elementwise on vectors in \mathbb{C}^N) and the corresponding eigenfrequencies $\omega_k = \sum_{i=1}^m k_i \Omega_i$ for all integers k_i in the range [-l, l]. This leads to a tensor product dictionary of data-driven observables, consisting of $(2l+1)^m$ approximate Koopman eigenfunctions. Experimentally, we find that computing the z_k recursively from the generators produces more accurate results than the raw solutions of (33), presumably because the accuracy of the datadriven basis $\{\phi_i\}$ degrades more rapidly at large *i* than the loss of accuracy resulting from the unit-circle normalization of the ζ_i and subsequent products and powers to form higher-order Koopman eigenfunctions.

With the availability of the dictionary $\{z_k\}$ and the corresponding eigenfrequencies $\{\omega_k\}$, algorithms for dimension reduction, vector field decomposition, and forecasting of densities in systems with pure point spectra can be constructed following closely the continuous formulation in Sections 3.1 and 3.3, replacing inner products on $L^2(M,\mu)$ with the weighted inner products from (27), and representing the action of the dynamical vector field through finite differences of the diffusion maps basis as described above. An additional issue that needs to be taken into account is the non-orthogonality of the eigenfunctions of L_{ε} discussed in Section 4.4. In particular, the lack of orthogonality of the eigenfunctions leads to a modification of the inverse transforms to reconstruct observables and vector fields. For an observable f with expansion coefficients $\hat{f}_k = \langle f, z_k \rangle_w$, where the z_k are computed recursively from the generating eigenfunctions as described in Section 4.3, we now have $f = \sum_k \tilde{f}_k z_k$ (as opposed to $f = \sum_k \hat{f}_k z_k$ in the case of exact Koopman eigenfunctions), where $\tilde{f}_k = \sum_i G_{ki}^{-1} \hat{f}_i$, and G^{-1} is the inverse of the Gramm matrix $G_{ij} = \langle z_i, z_j \rangle_w$. This matrix will generally fail to be an identity matrix due to both sampling and bias errors, but in applications we find that it is a well conditioned, sparse matrix. Our algorithms for vector field decomposition and nonparametric forecasting are listed in Algorithms 3 and 4 in Appendix A, respectively.

4.4. Spectral properties of the regularized generator

The spectral properties of the regularized generator L_{ε} from (28) are compounded by the facts that (1) the limit $\varepsilon \to 0$ is a singular limit of the corresponding eigenvalue equation; (2) apart from special cases (e.g., irrational flows on flat tori), the operators v and Δ_h do not commute, and as result L_{ε} is nonnormal with

$$[L_{\varepsilon}^*, L_{\varepsilon}] = 2\varepsilon[v, \Delta_h]. \tag{34}$$

If the generator has a complete set of smooth eigenfunctions, heuristic asymptotic expansions suggest that the influence of the diffusion term on these eigenfunctions should be benign. In particular, writing $u_k = z_k + \varepsilon u'_k + O(\varepsilon^2)$ and $\gamma_k = \lambda_k + \varepsilon \gamma'_k + O(\varepsilon^2)$ with $v(z_k) = \lambda_k z_k$, and inserting these asymptotic series in the eigenvalue equation (29), we obtain the $O(\varepsilon)$ equation

$$(v - \lambda_k)u'_k = (\gamma'_k - \Delta_h)z_k.$$

This equation can be solved by requiring that u'_k is orthogonal to z_k as a solvability condition, i.e., $u'_k = \sum_{i \neq k} c_{ik} z_i$, giving

$$c_{ik} = \frac{\langle \operatorname{grad}_h z_i, \operatorname{grad}_h z_k \rangle}{\lambda_i - \lambda_k}, \quad \gamma'_k = \langle \operatorname{grad}_h z_k, \operatorname{grad}_h z_k \rangle = E_h(z_k)$$

We therefore see that, at $O(\varepsilon)$, the diffusion term perturbs the eigenvalues of v corresponding to smooth eigenfunctions by a purely real term equal to the Dirichlet energy of the unperturbed eigenfunctions. This provides a more quantitative estimate of the suppression of highly-oscillatory eigenfunctions of v from the spectrum of L_{ε} claimed in Section 4.3. Note that the imaginary part of the perturbation to λ_k , which is important for nonparametric forecasting, occurs at $O(\varepsilon^2)$. It also follows from these results that the nonorthogonality of the eigenfunctions of L_{ε} can be estimated by $\langle u_i, u_k \rangle = \varepsilon c_{ik} + O(\varepsilon^2)$, and the coefficients c_{ik} vanish if z_i and z_k are eigenfunctions of both v and Δ_h .

In general, orthogonality and completeness of the eigenfunctions of L_{ε} is guaranteed at all orders in ε if v and Δ_h are commuting operators. One situation that this occurs is when the dynamical flow Φ_t preserves the Riemannian metric h, i.e., v generates h-isometries. A necessary and sufficient condition for v to generate isometries is that v is a Killing vector field satisfying the equation $\mathcal{L}_v h = 0$, where \mathcal{L}_v is the Lie derivative on type (0, 2) tensors with respect to v. One can check that if this equation is satisfied then $[v, \Delta_h] = 0$. Moreover, when v generates isometries of a smooth Riemannian metric, then the generator \tilde{v} must necessarily have a pure point spectrum [51, §7.1.c]. This is because the group of diffeomorphisms of a Riemannian manifold is a compact Lie group containing $\{\Phi_t\}$ as an Abelian subgroup, and translations on compact Abelian groups have pure point spectra (see Section 2).

A particularly important property that holds if $[v, \Delta_h] = 0$ is that v and Δ_h have joint smooth eigenfunctions. This means that (1) the eigenvalue problem for L_{ε} yields exact eigenfunctions of v; (2) the Galerkin method for approximating these eigenfunctions becomes highly efficient in the eigenbasis of Δ_h ; (3) the eigenfunctions of v are extrema of the Rayleigh quotient R_h for the metric h. In particular, (3) implies that the leading generating eigenfunction ζ_1 identified with respect to the Dirichlet energy $E_h(\zeta_1)$ lies entirely in the subspace of $L^2(M, \mu)$ spanned by eigenfunctions of Δ_h corresponding to its smallest nonzero eigenvalue. These facts suggest that for a system with pure point spectrum it would be preferable to regularize the generator with diffusion in a Riemannian metric h preserved by the dynamics. In Section 5, we will present an approach for approximating such a metric using delay-coordinate maps, but for the rest of this Section we will continue to work with h as defined in Section 4.1. As expected from the asymptotics (and verified in the experiments in Section 4.5 ahead), the effects of noncommutativity of v and Δ_h should have minimal impact on the quality of the numerical eigenfunctions in this case. Moreover, it is important to establish that accurate Koopman eigenfunctions can be computed without having to perform delay-coordinate maps.

What about the behavior of L_{ε} in more general ergodic systems where \tilde{v} has non-smooth eigenfunctions and/or continuous spectrum, and in particular in weak-mixing systems where it has no nonconstant eigenfunctions? Mathematically, L_{ε} has the same structure as a class of advection-diffusion operators arising in viscous, incompressible fluid dynamics on compact manifolds (recall that v generates an incompressible flow with respect to the invariant measure), for which theoretical results are available in the literature [87–89]. The latter references study the dynamical and spectral properties of operators of the form $\tilde{L}_{\alpha} = \alpha v + \Delta$ in the advection dominated regime, $\alpha \to \infty$, and these operators are equivalent to $\varepsilon^{-1}L_{\varepsilon}$ with $\varepsilon = 1/\alpha$. Franke et al. [89] show that (a closed extension of) \tilde{L}_{α} , and hence L_{ε} , has only point spectrum irrespective of the mixing properties of \tilde{v} . For our purposes, this is a positive result as it eliminates an important source of numerical instability in the discrete problem. However, the physical significance of the eigenfunctions of L_{ε} (and their utility in the dimension reduction and forecasting schemes of Sections 3 and 4) becomes questionable, especially in weak-mixing systems where \tilde{v} has no nonconstant eigenfunctions.

In [88], Constantin et al. establish necessary and sufficient conditions for \tilde{L}_{α} to have the so-called relaxation-enhancing property as $\alpha \to \infty$, i.e., the property that the associated Kolmogorov semigroup (the advection-diffusion analog of the Koopman group) will produce relaxation of any function in $L^2(M, \mu)$ to its mean value in arbitrarily small time. They show that \tilde{L}_{α} is relaxation enhancing if and only if vhas no eigenfunctions in $H_1(M, \mu)$; a condition that includes but is not necessarily limited to weak-mixing systems. The spectral manifestation of the relaxation-enhancing property is that the spectral gap of \tilde{L}_{α} diverges as $\alpha \to \infty$ [89], meaning that $L_{\varepsilon} = \varepsilon \tilde{L}_{1/\varepsilon}$ will generally exhibit complicated spectral behavior, including the possibility of no eigenvalues with negligible real parts at arbitrarily small ε . On the other hand, if \tilde{v} has eigenfunctions in $H_1(M, \mu)$, then L_{ε} must necessarily have a vanishing spectral gap, and the asymptotic behavior described earlier applies. Due to these considerations, rather than attempting to regularize weak-mixing systems by diffusion alone, in Section 6 we will put forward an alternative approach which also involves a time change [63], implemented with variable bandwidth kernels of the same class as (23), attempting to reduce the mixing properties of the system while preserving its orbits.

4.5. Applications to variable-speed flows on the 2-torus

We apply the dimension reduction, vector field decomposition, and nonparametric forecasting techniques described above to the dynamical system on \mathbb{T}^2 with the vector field (cf. (15))

$$v = \sum_{i=1}^{2} v^{i} \frac{\partial}{\partial \theta^{i}}, \quad v^{1} = 1 + (1 - \beta)^{1/2} \cos \theta^{1}, \quad v^{2} = \alpha (1 - (1 - \beta)^{1/2} \sin \theta^{2}), \tag{35}$$

where $\theta^1, \theta^2 \in [0, 2\pi)$ are canonical angles on the torus, α is a frequency parameter set to an irrational number, and $\beta \in (0, 1]$ is a parameter controlling the speed of the flow. This system, which was also studied in [46], is ergodic and has pure point spectrum as it can be transformed to an irrational linear flow with appropriate changes of coordinates. Its unique Borel invariant measure has density

$$\sigma(\theta^1, \theta^2) \propto 1/[(1 + (1 - \beta)^{1/2} \cos(\theta^1))(1 - (1 - \beta)^{1/2} \sin^2\theta)]$$
(36)

relative to the Haar measure on \mathbb{T}^2 , and the orbit $(\theta^1(t), \theta^2(t))$ passing through (0, 0) at time t = 0 is given by

$$\tan(\theta^{1}(t)/2) = [1 + (1 - \beta)^{1/2}]\beta^{-1/2}\tan(\beta t/2), \quad \cot(\theta^{2}(t)/2) = (1 - \beta)^{1/2} + \beta^{1/2}\cot(\beta^{1/2}\alpha t/2).$$
(37)

Here, we use the same frequency parameter, $\alpha = 30^{1/2}$, as in the irrational flow example of Section 3.4, and set the parameter β to 1/2. We also use the same observation map F as in Section 3.4, i.e., the standard

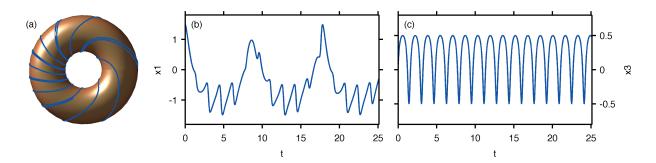


Figure 3: Observed time series for the variable-speed dynamical system on the 2-torus. (a) Embedding in \mathbb{R}^3 via F; (b, c) components x^1 and x^3 of the embedding, respectively.

embedding of the 2-torus into \mathbb{R}^3 from (16) with radius parameter R = 1/2. As illustrated in Fig. 3, with this choice of parameters the system "slows down" at $(\theta^1, \theta^2) \sim (\pi, \pi/2)$ and "speeds up" at $(\theta^1, \theta^2) \sim (0, -\pi/2)$, resulting in a large density contrast $\sigma(\pi, \pi/2)/\sigma(0, -\pi/2) \simeq 34$ relative to the Haar measure. Moreover, the system exhibits two timescales which are mixed together in the components of the observation map. Despite the apparent complexity of these time series, the underlying dynamical system is completely integrable and our method is able to detect this structure using no information other than time-ordered data.

In our experiments, we used as training data a time series consisting of N = 64,000 samples $\{x_i\}_{i=0}^{N-1}$, $x_i = F(\theta(t_i))$, $t_i = (i-1)T$, taken from the orbit in (37) at a timestep $T = 2\pi/500$. Using this data, we computed n = 1000 diffusion eigenvalues and eigenfunctions $\{(\eta_i, \phi_i)\}_{i=0}^{n-1}$ through Algorithm 1, and constructed the generating set $\{\zeta_1, \zeta_2\}$ of Koopman eigenfunctions and the corresponding basic frequencies $\{\Omega_1, \Omega_2\}$ using Algorithm 2 with $\varepsilon = 3 \times 10^{-4}$. We used the true manifold dimension, m = 2, as an input to these algorithms, but in this case an accurate dimension estimate can also be obtained from the kernel density estimation procedure in Algorithm 1. The eigenvalues of the approximate generator L_{ε} corresponding to the basic frequencies are $\gamma_1 = 0.0005 + 0.707$ and $\gamma_3 = 0.0016 + 3.871$ (γ_2 is the complex conjugate of γ_1), and $\Omega_i = \text{Im} \gamma_i$. According to our convention, these eigenvalues are ordered in order of increasing Dirichlet energy; in this case, $E_1 = 1.52$ and $E_3 = 5.34$. Moreover, the computed eigenvalues have $\text{Re} \gamma_1/\varepsilon = 1.51 \approx E_1$ and $\text{Re} \gamma_3/\varepsilon = 5.34 \approx E_2$, which is in good agreement with (31).

The generating eigenfunctions from these calculations are displayed in Fig. 4. There, it is evident that the projection maps from (10) based on the eigenfunctions send the dataset to a near-exact circle in the complex plane, and the time series $t_j \mapsto \zeta_i(\theta_j)$ describe simple harmonic oscillations as expected from (5). The frequencies of these oscillations (measured, e.g., through FFT) are in very good agreement with Ω_i . As illustrated by the scatterplots in Fig. 4(a, b), eigenfunctions ζ_1 and ζ_2 vary purely along angles θ^1 and θ^2 , respectively. This is an outcome of the fact that in the induced Riemannian geometry from Fthese eigenfunctions have the smallest Dirichlet energies, but in other geometries we could have mixtures of the form $\zeta_1^{q_1}\zeta_2^{q_2}$ appearing as the least oscillatory eigenfunctions. Compared to their counterparts for the irrational flow in Section 3.4 (which are pure sinusoids in the θ^1 and θ^2 angles), the generating eigenfunctions for the variable-speed flow exhibit "compressed" ("expanded") waveforms in the regions of anomalously high (low) phase-space speed. As discussed in the SOM, the results in Fig. 4 are in good agreement with results obtained via EDMD using a dictionary of functions consisting of time-lagged components of the observation vector in \mathbb{R}^3 .

With these results for the generating eigenfunctions and basic frequencies, we use Algorithm 3 to decompose v into the mutually commuting vector fields $\{v_i\}_{i=1}^2$ from Theorem 5, and reconstruct these vector fields in data space. Figure 5 shows the reconstructions obtained with the spectral order parameter l = 30, corresponding to $n = (2l + 1)^2 = 3721$ eigenfunctions. The vector fields exhibit the qualitative features expected from the corresponding generating eigenfunctions in Fig. 4; that is, the reconstructed vector fields, V_1 and V_2 , describe flows purely along the θ^1 and θ^2 directions, respectively. As discussed in Section 3.2, these flows preserve the equilibrium measure of the dynamics (but not the Riemannian measure of the torus embedded in \mathbb{R}^3), and are clearly not ergodic as v_1 (v_2) has a non-trivial nullspace spanned by functions with

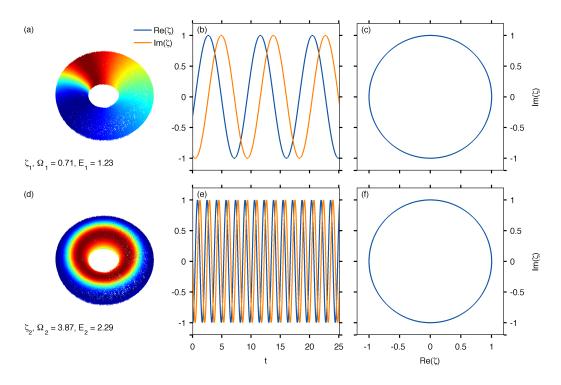


Figure 4: The generating Koopman eigenfunctions ζ_1 (a-c) and ζ_2 (d-f) for the variable-speed dynamical system on the 2torus. (a, d) Scatterplots of $\operatorname{Re}(\zeta_i)$ on the torus; (b, e) time series of $\operatorname{Re} \zeta_i$ and $\operatorname{Im} \zeta_i$; (c, f) scatterplots of $(\operatorname{Re} \zeta_i, \operatorname{Im} \zeta_i)$. The eigenfunctions shown here have not been rescaled to the unit circle—they are the result of Step 5 of Algorithm 2.

no θ^2 (θ^1) dependence. With this large number of basis functions, the time-averaged (root mean square) reconstruction error in $V_1 + V_2$ is 0.2% of the time-averaged norm of the full vector field V in \mathbb{R}^3 . Note that high-quality reconstructions are possible with substantially fewer basis functions (e.g., l = 5, $(2l+1)^2 = 121$ yields a 5.9% error). Moreover, the expansion coefficients of the V_i in the $\{z_k\}$ basis exhibit strong sparsity, suggesting that the reconstructed patterns can be efficiently compressed using subsets of the $\{z_k\}$ basis as dictionaries.

Next, we consider statistical forecasting of the components $F^1(\theta) = x^1$ and $F^3(\theta) = x^3$ of the observation map using the nonparametric technique in Algorithm 4. As with the irrational-flow example in Section 3.4, we assign an initial probability measure μ_0 with a von Mises density relative to the Haar measure. In this case, we set the location and concentration parameters $(\bar{\theta}^1, \bar{\theta}^2) = (\pi, \pi)$ and $\kappa = 30$, respectively. Note that the equilibrium measure μ of the variable-speed system differs from the Haar measure on the torus, so the initial density $\rho_0 = d\mu_0/d\mu$ is given by the density in (17) divided by σ from (36). We normalize the initial



Figure 5: Vector field decomposition for the variable-speed dynamical system on the 2-torus. (a) Full vector field v embedded in \mathbb{R}^3 ; (b, c) mutually commuting components v_i from Theorem 5 corresponding to the generating eigenfunctions ζ_i in Fig. 4, reconstructed in \mathbb{R}^3 via the pushforward map in (11).

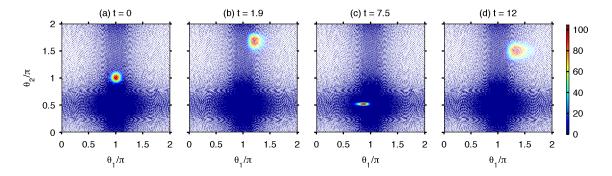


Figure 6: Time-dependent density ρ_t for the variable-speed dynamical system on the 2-torus relative to its equilibrium measure computed via the nonparametric method in Algorithm 4. (a) Initial von Mises density with location and concentration parameters (π, π) and 30, respectively; (b–d) snapshots of ρ_t illustrating phases of high uncertainty (b, d) and a phase of low uncertainty (c). The dynamic evolution of ρ_t is also shown in Movie 1.

density on the dataset so that $\sum_{i=0}^{N-1} \rho_{0i}/N = 1$, where $\rho_{0,i} = \rho_0(a_i)$. A scatterplot of the initial density on the torus is shown in Fig. 6(a). We advance this density and the corresponding expectation values and standard deviations for x^1 and x^3 for the lead times $\{t_i\}_{i=1}^{1000}$ with $t_i = iT$ using Algorithm 4. Figure 6 shows representative snapshots of the time-dependent density for these lead times, which is also visualized as a video in Movie 1. Figure 7 displays the means and standard deviations of x^1 and x^3 obtained via Algorithm 4 and an ensemble forecast with the perfect model using 10,000 samples drawn independently from μ_0 .

Following an initial transient stage, the probability density in Fig. 6 relaxes to an aperiodic pattern characterized by alternating phases of high (Fig. 6(b, d)) and low (Fig. 6(b)) uncertainty, corresponding to the regions with high speed (low density relative to the Haar measure) and low speed (high density relative to the Haar measure), respectively. Qualitatively, the time-dependent measure will eventually explore the full phase space on the torus by ergodicity, but because the system is not mixing, the density ρ_t retains its coherence and its Dirichlet energy is bounded in time. The results in Fig. 7(a, c) indicate that the mean forecast with the nonparametric model is in very good agreement with the ensemble forecast. The standard deviation forecast in Fig. 7(b, d) is also in good agreement with the ensemble, but in this case the nonparametric model overestimates the standard deviation in the low-uncertainty periods (especially for x^3). A factor that may be contributing to this discrepancy is that during those periods the density ρ_t exhibits small-scale behavior and correspondingly large bandwidth in the $\{z_k\}$ basis, limiting the accuracy of our finite-*l* truncation.

5. Galerkin method with delay-coordinate maps for systems with pure point spectra

Despite the attractive numerical results in Section 4.5, in Section 4.4 we saw that due to non-commutativity of v and Δ_h , the advection-diffusion operator L_{ε} constructed via (28) may not be optimal for approximating Koopman eigenfunctions. In this Section, we present an approach for spectral decomposition of systems with pure point spectra that uses delay-coordinate maps to construct a diffusion operator that commutes with the Koopman group. This approach leads to a highly efficient Galerkin scheme for solving the Koopman eigenvalue problem, and provides a natural way of denoising data corrupted by i.i.d. observational noise.

5.1. Relationship between Koopman and Laplace-Beltrami operators in delay-coordinate space

Delay-coordinate maps [53–57] were originally developed as a state-space reconstruction technique that maps a time-ordered signal into a higher-dimensional space of sequences where, under mild assumptions, the attractor of the dynamical system generating the data is recovered. Fixing an integer parameter s (the number of delays), we replace the observed time series $\{x_i\}_{i=0}^{N-1}$ in \mathbb{R}^d by the time series $\{X_i\}_{i=s-1}^{N-1}$, where

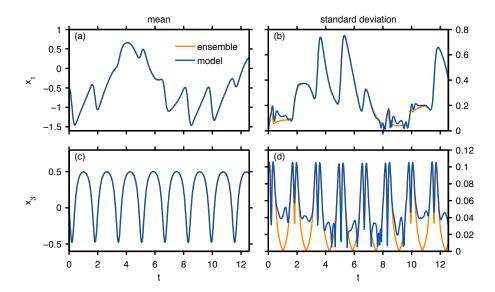


Figure 7: Statistical forecasts via the nonparametric method in Algorithm 4 and a 10,000-member ensemble from the perfect model for the variable-speed system on the 2-torus. The forecast observables are the components x^1 (a, b) and x^3 (c, d) of the embedding of \mathbb{T}^2 into \mathbb{R}^3 from (16) with radius parameter R = 1/2. The initial probability measure has the density in Fig. 6(a).

 $X_i = (x_i, x_{i-1}, \dots, x_{i-s+1}) \in \mathbb{R}^{sd}$. This procedure implicitly defines a new observation map, $F_s : M \mapsto \mathbb{R}^{sd}$, with

$$F_s(a_i) = (F(a_i), F(\hat{\Phi}_{i-1}(a_i)), \dots, F(\hat{\Phi}_{i-s+1}(a_i))),$$
(38)

where F and $\hat{\Phi}_i$ are the observation map and discrete-time flow map introduced in Section 2, respectively. (Recall that the dynamical system is assumed to be invertible so we can evaluate $\hat{\Phi}_k$ for both positive and negative k.) Here, we are interested in the behavior of diffusion maps for this class of observation maps at large numbers of delays s.

First, we examine the Riemannian metric g_s induced on M via the embedding in (38) when R^{sd} is equipped with the "time-average" inner product $\langle X_i, X_j \rangle_s = \sum_{k=0}^{s-1} \langle x_{i-k}, x_{j-k} \rangle / s$, where $\langle \cdot, \cdot \rangle$ denotes the canonical inner product on \mathbb{R}^d . The Riemannian inner product of two tangent vectors $u_1, u_2 \in T_a M$ with respect to this metric becomes

$$g_s(u_1, u_2) = \frac{1}{s} \sum_{k=0}^{s-1} g(\hat{\varPhi}_{-k*} u_1, \hat{\varPhi}_{-k*} u_2) = \frac{1}{s} \sum_{k=0}^{s-1} \langle F_* \varPhi_{-k*} u_1, F_* \varPhi_{-k*} u_2 \rangle,$$
(39)

where g is the induced Riemannian metric associated with F, and $\hat{\Phi}_{k*}: TM \mapsto TM$ and $F_*: TM \mapsto T\mathbb{R}^d$ are the pushforward maps on tangent vectors associated $\hat{\Phi}_k$ and F, respectively. The limiting behavior of the sequence of smooth Riemannian metrics g_1, g_2, \ldots is controlled by the spectrum of Lyapunov exponents of the system. For systems with nonzero Lyapunov exponents, g_s will generally fail to converge to a smooth tensor. In particular, according to Oseledets' multiplicative ergodic theorem [90, 91], there exists a splitting of the tangent bundle into the direct sum $TM = \bigoplus_{i=1}^{m} E_i$ where the subspaces E_i are invariant under $\hat{\Phi}_{k*}$, and for μ -a.e. $a \in M$ and $u \in E_i|_a \setminus 0$,

$$\lim_{k \to \infty} \frac{1}{2k} \log \left(g(\Phi_{-k*}u, \Phi_{-k*}u) \right) = -\Lambda_i,$$

where Λ_i is the Lyapunov exponent corresponding to E_i . This means that if $\Lambda_i < 0$, the inner product $g_s(u, u)$ from (39) will exhibit exponential growth with s, and similarly if $\Lambda_i > 0$ $g_s(u, u)$ will converge to

zero. Thus, in systems with nonzero Lyapunov exponents the limit metric $\lim_{s\to\infty} g_s$ will be non-smooth. Note that had we used forward-looking instead of backward-looking delays, g_s would expand (contract) the unstable (stable) subspaces. However, as shown below, in the case of systems with pure point spectra and smooth Koopman eigenfunctions, $\bar{g} = \lim_{s \to \infty}$ is a smooth, flow-invariant metric tensor.

Theorem 16. In systems with pure point spectra, C^{∞} Koopman eigenfunctions, and m basic frequencies,

$$\bar{g} = \sum_{i=1}^m B_{ij}\beta_i \otimes \beta_j,$$

where β_i are smooth dual vector fields to the vector fields v_i from Theorem 5, defined uniquely through the relations $\beta_i(v_j) = \delta_{ij}$, and $B_{ij} = \int_M g(v_i, v_j) d\mu$ are the Hodge inner products of the v_i on $L^2(TM, g, \mu)$. Moreover, \bar{g} has the following properties:

(i) It is invariant under each of the flows $\Phi_{i,t}$ generated by v_i ; i.e., $\Phi_{i,t*}\bar{g} = \bar{g}$, where $\Phi_{i,t*}$ is the pullback map on (0,2) tensors associated with $\Phi_{i,t*}$.

(*ii*) It is flat.

(iii) Its associated volume form has uniform density relative to the invariant measure; i.e., $dvol_{\bar{a}}/d\mu = \Gamma$, where Γ is a positive constant.

A proof of Theorem 16 can be found in Appendix B.

Corollary 17. The inverse metric associated with \bar{g} is given by $\bar{g}^{-1} = \sum_{i=1}^{m} B_{ij}^{-1} v_i \otimes v_j$, where B_{ij}^{-1} are the elements of the $m \times m$ inverse Gramm matrix $[B_{ij}]_{ij}^{-1}$.

According to Theorem 16, the v_i are Killing vector fields of \bar{g} , which in turn implies that v_i (and hence v) commute with the Laplace-Beltrami operator $\Delta_{\bar{q}}: C^{\infty}(M) \mapsto C^{\infty}(M)$ associated with \bar{g} ; a result which can be also verified by explicit calculation of $\Delta_{\bar{q}}$.

Lemma 18. The Laplace-Beltrami operator $\Delta_{\bar{q}}$ associated with the metric \bar{q} from Theorem 16 is

$$\Delta_{\bar{g}} = -\sum_{i,j=1}^{m} B_{ij}^{-1} v_i \circ v_j.$$

Proof. It follows from Corollary 17 that the gradient of a function $f \in C^{\infty}(M)$ with respect to \bar{g} is given by $\operatorname{grad}_{\bar{g}} f = \bar{g}^{-1}(\cdot, df) = \sum_{i=1}^{m} B_{ij}^{-1} v_i(f) v_j$. Moreover, according to Theorem 5, the v_i have vanishing μ -divergence, and since $\operatorname{vol}_{\bar{g}} = \Gamma \mu$ by Theorem 16(iii), the v_i have vanishing divergence with respect to $\operatorname{vol}_{\bar{g}}$ too (in fact, $\operatorname{div}_{\mu} = \operatorname{div}_{\bar{g}}$ as can be seen from the expression for the divergence in local coordinates in (18)). Using the Leibniz rule for the divergence, $\operatorname{div}_{\bar{g}}(uf) = f \operatorname{div}_{\bar{g}} u + u(f)$ where u is an arbitrary smooth vector field, we obtain

$$\Delta_{\bar{g}}f = -\operatorname{div}_{\bar{g}}\operatorname{grad}_{\bar{g}}f = -\sum_{i,j=1}^{m} B_{ij}^{-1}\operatorname{div}_{\bar{g}}(v_i(f)v_j) = -\sum_{i,j=1}^{m} B_{ij}^{-1}(v_i \circ v_j)(f).$$

The expression for $\Delta_{\bar{q}}$ in Lemma 18 in conjunction with the fact that $[v_i, v] = 0$ manifestly shows that v and $\Delta_{\bar{g}}$ are commuting operators. Thus, a Koopman eigenfunction z_k with corresponding eigenvalue $\lambda_k = i \sum_{i=1}^{m} k_i \Omega_i$ is also an eigenfunction of $\Delta_{\bar{g}}$. In particular, $\{z_k, z_k^*\}$, or, equivalently {Re z_k , Im z_k }, are orthogonal eigenfunctions of $\Delta_{\bar{g}}$ at the corresponding eigenvalue $\sum_{i=1}^{m} B_{ij}^{-1} \Omega_i \Omega_j k_i k_j$. As stated in Section 4.4, the leading generating eigenfunction ζ_1 selected on the basis of the Dirichlet energy $E_{\bar{g}}(\zeta_1)$ lies entirely in the eigenspace of $\Delta_{\bar{g}}$ corresponding to its smallest nonzero eigenvalue, $B_{11}^{-1}\Omega_1^2$. Moreover, the Galerkin approximation space associated with the eigenfunctions of $\Delta_{\bar{g}}$ is efficient for approximating the eigenfunctions of v since each z_k is expressible as a finite linear combination of eigenfunctions of $\Delta_{\bar{q}}$.

To approximate eigenfunctions of $\Delta_{\bar{g}}$ using a finite number of delays, we apply diffusion maps with a variable-bandwidth kernel on $\mathbb{R}^{sd} \times \mathbb{R}^{sd}$ analogous to (23), viz.

$$K_{\epsilon}(X_i, X_j) = \exp\left(-\frac{\|X_i - X_j\|^2}{\epsilon \hat{\sigma}_{s,\epsilon}^{-1/m}(X_i) \hat{\sigma}_{s,\epsilon}^{-1/m}(X_j)}\right),\tag{40}$$

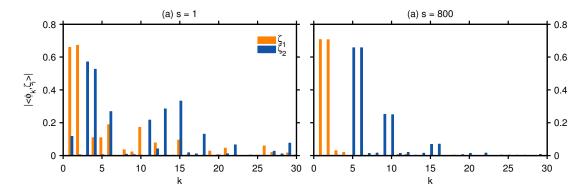


Figure 8: Moduli $|\langle \phi_k, \zeta_i \rangle|$ of the expansion coefficients of the generating Koopman eigenfunctions ζ_1 and ζ_2 in the Laplace-Beltrami eigenfunction basis $\{\phi_k\}$ from diffusion maps for the variable-speed flow on the 2-torus. (a) No delay coordinate maps, s = 1; (b) delay-coordinate maps with s = 800 delays.

where $\hat{\sigma}_{s,\epsilon}$ are estimates of the sampling density $\sigma_s = d\mu/\operatorname{dvol}_{g_s}$, accurate at $O(\epsilon)$. Note that as $s \to \infty$, σ_s tends to a constant $\bar{\sigma} = 1/\Gamma$ in accordance with Theorem 16(iii), but at finite *s* it will exhibit fluctuations, and the variable-bandwidth kernel ensures that the numerical eigenfunctions are orthogonal with respect to the invariant measure despite fluctuations in the sampling density. In particular, at finite *s*, diffusion maps approximates the Laplace-Beltrami operator Δ_{h_s} associated with the conformally transformed metric $h_s = g_s \sigma_s^{2/m}$, which has analogous invariance properties and stable behavior as the metric *h* introduced in Section 4.1.

The procedure for tuning the kernel bandwidth and computing $\hat{\sigma}_{s,\epsilon}$ and the Laplace-Beltrami eigenfunctions follows Algorithm 1 with the kernel in (23) replaced by (40). The computational cost of pairwise-kernel evaluations associated with delay-coordinate maps scales linearly with s. In applications, we sometimes found that the automatic tuning procedure somewhat underestimates appropriate values for ϵ at large s, and a modest bandwidth inflation was necessary to produce stable solutions to the diffusion maps eigenvalue problem. However, the results of the Galerkin method in Algorithm 2 were not too sensitive after ϵ exceeded a threshold. We have checked that the numerical results presented in this Section and in Section 5.2 are robust for different values of bandwidth inflation in the range $4 \times$ to $10 \times$. In practice, there are obvious limitations on how large s can be since delay embedding reduces the N samples originally available for analysis to N-s(the first s samples are "used up" to create \tilde{X}_1), and N-s must be large to ensure convergence.

To illustrate the behavior of the diffusion maps basis obtained via this approach, in Fig. 8 we compare the moduli $|\langle \phi_k, \zeta_i \rangle|$ of the expansion coefficients of the Koopman eigenfunctions computed via Algorithm 2 in the diffusion maps basis $\{\phi_k\}$ for s = 1 (i.e., the case studied in Section 4.5) and s = 800. In the latter case, the ambient space dimension is sd = 2400, but the dataset lies in a set $F_s(M)$ of intrinsic dimension m = 2 which has the manifold structure of a 2-torus equipped (according to Theorem 16) with an approximately flat metric. To compute Koopman eigenvalues and eigenfunctions, we used the same dataset (prior to delay-coordinate mapping) as in Section 4.5, and executed Algorithm 2 using the same parameters as in that Section. While the spectra of the ζ_i in Fig. 8 are concentrated in the leading (≤ 30) diffusion eigenfunctions in both cases, it is evident that in the s = 800 case the spectra are significantly sparser, especially for ζ_1 which projects almost entirely onto the diffusion eigenfunctions in the leading two-dimensional eigenspace with corresponding eigenvalue η_1 , as expected theoretically. Eigenfunction ζ_2 also exhibits a tight spectral expansion for s = 800 but includes significant contributions from three pairs of diffusion eigenfunctions.

Remark 19 (Diffusion maps and timescale separation). Delay-coordinate maps have previously been employed in conjunction with diffusion maps in methods for extraction of spatiotemporal patterns in complex systems [45, 62]. In these works and related applications (e.g., [92]), a behavior that has typically been observed is that as the number of delays increases, the time series formed by the diffusion eigenfunctions ϕ_k become increasingly monochromatic, and are able to isolate distinct frequencies from broadband input signals. In [45] this behavior was justified under the assumption that, for a suitable normalization, the diffusion operator approximated by diffusion maps approximates the long-time relaxation to equilibrium of the true (deterministic) system. Under that assumption, the time series of the leading ϕ_k should evolve independently at the characteristic timescales determined by the corresponding diffusion eigenvalues, and the fact that the diffusion eigenvalues have finite spacings leads to timescale separation. Here, we have shown that in the case of systems with pure point spectra and smooth Koopman eigenfunctions, the timescale separation in diffusion maps can be explained from the connection between the generator of the Koopman group and the Laplace-Beltrami operator established in Lemma 18. That is, in such systems and in the limit of infinitely many delays the diffusion eigenfunctions converge to Koopman eigenfunctions, which provide "maximal" timescale separation due to the fact that they evolve at a single frequency. Of course, the analysis presented here applies only in a rather restrictive setting, but our results should nevertheless provide a useful reference point to study connections between diffusion maps and Koopman operators in more complex systems.

As stated below (39), in systems with nonzero Lyapunov exponents the induced metric g_s becomes illbehaved as $s \to \infty$ since it exponentially expands the stable Oseledets subspaces while shrinking the stable subspaces (in a manner that preserves the invariant measure). The consequence of this behavior in the context of diffusion maps is that in the limit $s \to \infty$ and $\epsilon \to 0$ the operator $(I - \mathcal{P}_{\epsilon})/\epsilon$ (see Section 4.2) fails to converge to a Laplace-Beltrami operator associated with a smooth metric. Operationally, this means that as s increases the eigenfunctions from diffusion maps become increasingly biased towards the subspace of $L^2(M,\mu)$ consisting of functions with vanishing directional derivatives along all but the most stable subspace (in other words, eigenfunctions with appreciable directional derivatives along the unstable subspaces become increasingly rough in the kernel induced geometry). This effect was first identified in [45], who used a weighted version of the delay-coordinate map in (38) to regularize the induced metric and establish connections with Lyapunov metrics of dynamical systems [91]. While biasing the eigenfunctions towards stable subspaces may actually be desirable in certain cases (e.g., by providing an effective means for intrinsic dimension reduction in systems with many positive Lyapunov exponents), in other cases, delaycoordinate maps with many delays may hinder the performance of approximation methods for Koopman eigenfunctions (e.g., if approximate eigenfunctions associated with unstable directions are desired). For these reasons, the availability of schemes such as those presented in Section 4 and Section 6 ahead which are able to accurately approximate Koopman eigenfunctions without performing delay-coordinate maps is important.

5.2. Koopman eigenfunctions from noisy data

In this section, we demonstrate that besides being useful for improving the efficiency of spectral Galerkin schemes for the Koopman eigenvalue problem, delay-coordinate maps are also effective when dealing with data generated by dynamical systems with pure point spectra which are corrupted by i.i.d. observational noise. Specifically, we consider that instead of the noise-free time series $\{x_i\}$ we observe a noisy time series $\{\tilde{x}_i\}$, where $\tilde{x}_i = x_i + \xi_i$, and the ξ_i are i.i.d. random variables in \mathbb{R}^d such that $\mathbb{E}(\xi_i) = 0$, $\mathbb{E}(||\xi_i||^2) = R^2 < \infty$, and the third and fourth moments of ξ_i are finite (note that the ξ_i should not to be confused with the time change function ξ introduced in Section 6 ahead). Here, the assumption that the ξ_i have vanishing expectation leads to no loss of generality since a nonzero constant expectation can be absorbed by a shift of the data, which leaves the pairwise distances in the diffusion maps kernel unchanged. Besides the above requirements, we do not make specific assumptions about the distribution of the ξ_i , but in the numerical experiments below we use Gaussian noise.

Following the approach presented in Section 5.1, we fix an integer parameter s and replace the observed time series $\{\tilde{x}_i\}_{i=0}^{N-1}$ by the time series $\{\tilde{X}_i\}_{i=s-1}^{N-1}$, where $\tilde{X}_i = (\tilde{x}_i, \tilde{x}_{i-1}, \dots, \tilde{x}_{i-s+1}) \in \mathbb{R}^{sd}$. Note that we can also write $\tilde{X}_i = X_i + \Xi_i$, where $X_i = F_s(a_i) = (x_i, x_{i-1}, \dots, x_{i-s+1})$ are the noise-free samples in delay-coordinate space, and $\Xi_i = (\xi_i, \xi_{i-1}, \dots, \xi_{i-s+1})$. To compute diffusion eigenfunctions from noisy data, we replace the kernel in (40) by

$$K_{\epsilon}(\tilde{X}_{i}, \tilde{X}_{j}) = \exp\left(-\frac{\|\tilde{X}_{i} - \tilde{X}_{j}\|^{2}}{\epsilon \tau_{s, \epsilon}^{-1/m}(\tilde{X}_{i}) \tau_{s, \epsilon}^{-1/m}(\tilde{X}_{j})}\right),\tag{41}$$

where the functions $\tau_{s,\epsilon}(\tilde{X}_i)$ are modified bandwidth functions which estimate the sampling density up to a proportionality constant in the presence of noise. Details on these functions and the asymptotic properties of diffusion maps with the kernel in (41) are included in Appendix C.

Kernels in delay-embedding space have previously been used in conjunction with diffusion maps for correction of timing uncertainties in time-ordered data [93]. As shown in Theorem 22 in Appendix C, such kernels are also useful for denoising data corrupted by i.i.d. noise. In particular, the effect of i.i.d. noise is to introduce a random bias with positive expectation to the pairwise squared distances $\|\dot{X}_i - \dot{X}_i\|^2$. By the law of large numbers, as the number of delays s increases with a suitable scaling s(N) = o(N), the effect of that bias cancels in the diffusion maps normalization. As a result, the diffusion maps matrix, \tilde{P} , constructed from the noisy data provides a consistent approximation of the integral operator \mathcal{P}_{ϵ} (see Section 4.2) up to an $O(\epsilon^2)$ correction which does not affect the pointwise consistency of the Laplace-Beltrami operator approximated through $(I - P_{\epsilon})/\epsilon$. Note that the flatness of the metric \bar{g} established in Theorem 16 is important in deriving this result. In summary, for sufficiently large s we can employ our Galerkin scheme for the Koopman eigenvalue problem in Algorithm 2 using clean basis functions determined through the eigenfunctions of P. Theoretically, this approach allows for the removal of i.i.d. noise of arbitrarily large variance provided that arbitrarily many delays s can be used. In practice, the amount of variance that can be feasibly handled is limited by the total number of samples N (as we must have $s \ll N$). Furthermore, if the system has nonzero Lyapunov exponents (a case that we are not treating here) adding delays leads to the eigenfunction bias issues discussed in Section 5.1.

Figures 9 and 10 show the generating Koopman eigenfunctions computed via the approach described above and in Appendix C for the same variable-speed torus system as in Section 4.5, but with Gaussian noise added to the observed data in \mathbb{R}^3 . We consider two cases; one with moderate noise of standard deviation 0.1 added to each component of the observation vector (Fig. 9), and one with strong noise of standard deviation 1 (Fig. 9). In the moderate-noise case, we used a dataset of 64,000 samples sampled at the same time interval as in Section 4.5. In the strong-noise case the number of samples was 128,000 though reasonably good results can also be obtained using 64,000 samples. For ease of comparison, we used s = 800delays in both cases, though in the moderate-noise the case as few as 20 delays are sufficient for denoising. Using the diffusion eigenfunctions from each case, we computed the generating Koopman eigenfunctions using Algorithm 2 with the same parameters as in Section 4.5 except that in the strong-noise case we used n = 401 (as opposed to 1001) diffusion eigenfunctions to build the Galerkin approximation space.

As is evident from Figs. 9 and 10, with the modifications for noisy data described above, Algorithms 1 and 2 successfully recover the generating Koopman eigenfunctions shown for the noise-free data in Fig. 4, in both the moderate- and strong-noise cases. In both cases, the Koopman frequencies Ω_i agree to their counterparts computed from the noise-free data to within 3 significant figures. As expected from its small Dirichlet energy, eigenfunction ζ_1 is particularly well recovered in both cases. Eigenfunction ζ_2 exhibits a moderate amount of amplitude modulation in the strong-noise case, but it retains a nearly-monochromatic oscillation at the correct theoretical frequency. Koopman eigenfunction results analogous to Figs. 9 and 10 obtained via EDMD are shown in Figs. 2 and 3 in the SOM, respectively. There, it can be seen that while our approach and EDMD perform comparably in the moderate-noise case, in the strong-noise case the quality of the numerical Koopman eigenfunctions obtained via our approach is higher.

6. Regularization by time change

6.1. Time change in dynamical systems

Time change (e.g., [63]) is a technique in continuous-time dynamical systems which involves multiplying the vector field of a dynamical system by a positive function to create a new, orbit-equivalent system. For our purposes, we consider a smooth ergodic dynamical system $(M, \mathcal{B}, \nu, \Psi_t)$ with vector field w and invariant probability measure ν satisfying the assumptions stated in section 2, and a smooth, positive time-change function ψ , bounded away from zero, yielding the smooth vector field $v = \psi w$. The vector field v generates a flow Φ_t on M having the same orbits as the original flow Ψ_t (since v and w are parallel), but time flows differently with respect to Φ_t than it does with respect to Ψ_t . In particular, for $\Psi_{\tau}a = \Phi_t a$ we have

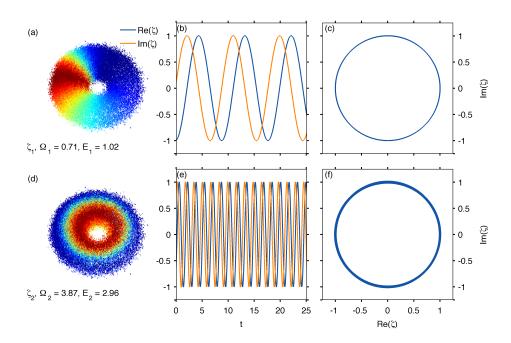


Figure 9: The generating Koopman eigenfunctions ζ_1 (a–c) and ζ_2 (d–f) for the variable-speed dynamical system on the 2-torus computed using data corrupted by i.i.d. Gaussian noise with standard deviation 0.1 in each component of the observation vector in \mathbb{R}^3 . (a, d) Scatterplots of $\operatorname{Re}(\zeta_i)$ on the noisy torus; (b, e) time series of $\operatorname{Re} \zeta_i$ and $\operatorname{Im} \zeta_i$; (c, f) scatterplots of $(\operatorname{Re} \zeta_i, \operatorname{Im} \zeta_i)$. The eigenfunctions shown here have not been rescaled to the unit circle—they are the result of Step 5 of Algorithm 2 executed with the modified kernel in (41) for s = 800 lags. The number of samples in this dataset is 64,000.

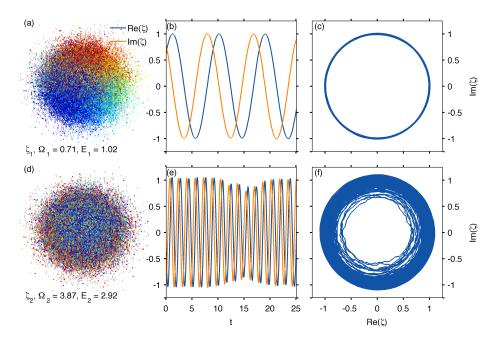


Figure 10: As in Fig. 9, but for noise standard deviation equal to 1 and number of observed samples equal to 128,000.

 $\tau = \int_0^t \psi(\Phi_{t'}a) dt'$. Moreover, $(M, \mathcal{B}, \mu, \Phi_t)$ is ergodic for the invariant probability measure μ , absolutely continuous with respect to ν , with C^{∞} density

$$\varrho = \frac{d\mu}{d\nu} = \frac{1/\psi}{\int_M d\nu/\psi}.$$
(42)

While time change preserves ergodicity, the same is not true for mixing—a theorem due to Kočergin [94] states that for any ergodic flow there exists a time change by a smooth function which renders it mixing. Heuristically, we can think of mixing by time change in the following way. Suppose that Ψ_t is non-mixing, and $A \subset M$ is a measurable set that we picture as a coherent globular object. In the original system, $\Psi_t(A)$ maintains its coherence in the course of dynamical evolution, but in the time-changed system parts of A will lag behind others. For a suitable time-change function, $\Phi_t(A)$ will become increasingly stretched and twisted, and its volume will become asymptotically equidistributed in M in accordance with the condition for mixing in Section 2. As a concrete example, which we will study with numerical experiments in Section 6.4.1 ahead, Fayad [58] shows that an irrational flow on the 3-torus becomes mixing through the analytic time-change function

$$\psi(\theta^1, \theta^2, \theta^3) = 1 + \operatorname{Re} \sum_{k=1}^{\infty} \sum_{|l| \le k} \frac{e^{-k}}{k} \left(e^{ik\theta^1} + e^{ik\theta^2} \right) e^{il\theta^3},$$
(43)

where $\theta^{\mu} \in [0, 2\pi)$ are canonical angle coordinates on \mathbb{T}^3 . Figure 11 shows ψ as a time series for the underlying irrational flow $w = \sum_{i=1}^3 w^i \frac{\partial^i}{\partial \theta^i}$ with frequencies $(\alpha_1, \alpha_2, \alpha_3) = (w^1, w^2, w^3) = (1, 5^{1/2}, 10^{1/2})$.

6.2. Dimension reduction and nonparametric forecasting with time change

Traditionally, time change is used as a technique to improve mixing and stochasticity of dynamical systems. Here, our approach is to use time change as a regularization tool to reduce mixing and improve the spectral properties of the Koopman operators for dimension reduction and nonparametric forecasting. In essence, we will use the eigenfunctions of the time-changed system to decompose the original dynamical system into a collection of non-autonomous oscillators with variable frequency (as opposed to simple harmonic oscillators in pure point spectrum systems). We will also use these eigenfunctions to perform a vector field decomposition analogous to Theorem 5, but the vector field components in this case will be non-commuting. Finally, we will generalize the forecasting methods of Section 3.3 to the time-changed framework.

In what follows, $(M, \mathcal{B}, \mu, \Phi_t)$ will be an ergodic dynamical system with vector field v generating the observed data, and related to the system $(M, \mathcal{B}, \nu, \Psi_t)$ with vector field $w = \frac{1}{\psi}v$ via the smooth time-change function ψ , bounded away from zero. As previously, we denote the Koopman operator and skew-adjoint generator of the first system by U_t and \tilde{v} , respectively, and we also introduce the skew-adjoint generator $\tilde{w} : D(\tilde{w}) \mapsto L^2(M, \nu), D(\tilde{w}) \subset L^2(M, \nu)$, associated with the second system. We use the notations $\langle \cdot, \cdot \rangle_{\nu}$ and $\|\cdot\|_{\nu}$ to distinguish the inner product and corresponding norm on $L^2(M, \mu)$. Note that by the properties of ψ , $L^2(M, \mu)$ and $L^2(M, \nu)$ (resp. $D(\tilde{v})$ and $D(\tilde{w})$) are canonically isomorphic. As a result, we can identify \tilde{v} with $T_{\psi} \circ \tilde{w}$, where T_{ψ} is the bounded multiplication operator on $L^2(M, \mu)$ by ψ .

In what follows, our interest is in the case that \tilde{w} has pure point spectrum with basic frequencies $\{\Omega_i\}_{i=1}^m$ and the associated smooth orthonormal eigenfunctions $\{\zeta_i\}_{i=1}^m$ on $L^2(M,\nu)$. We denote the eigenvalues and eigenfunctions of \tilde{w} by $\omega_k = \sum_{i=1}^m k_i \Omega_i$ and $z_k = \prod_{i=1}^m \zeta_i^{k_i}$ with $k = (k_1, \ldots, k_m) \in \mathbb{Z}^m$. Because $L^2(M, \mu) \simeq L^2(M, \nu)$, we can expand any $f \in L^2(M, \mu)$ as $f = \sum_k \hat{f}_k z_k$, where $\hat{f}_k = \langle z_k, f \rangle_{\nu} = \langle z_k, f/\varrho \rangle$. Equivalently, we have a Fourier operator $S : L^2(M, \mu) \mapsto \ell^2$ such that $Sf = \hat{f} := (\hat{f}_k)_k$. This operator is bounded, invertible, and with a bounded inverse, but unlike \mathcal{U} from Section 2, it is not unitary. In particular, given f as above and $g \in L^2(M, \mu)$ with $\hat{g} = Sg$, we have $\langle f, g \rangle = \langle \hat{f}, \mathcal{G} \hat{g} \rangle_{\ell^2}$, where $\mathcal{G} = (SS^*)^{-1}$. In the canonical orthonormal basis of ℓ^2 , denoted here by $\{e_k\}$, the matrix elements of \mathcal{G} are $\langle e_k, \mathcal{G} e_l \rangle_{\ell^2} = \langle z_k, \varrho_l \rangle_{\nu}$.

Under S, \tilde{w} becomes the skew-adjoint unbounded multiplication operator $T_{i\omega} = S\tilde{w}S^{-1}$ with $T_{i\omega}(\hat{f}_k)_k = i(\omega_k \hat{f}_k)_k$, defined on the dense domain $D(T_{i\omega}) \subset \ell^2$ such that $D(T_{i\omega}) = \{(\hat{f}_k)_k \in \ell^2 \mid (\omega_k f_k)_k \in \ell^2\}$. However, \tilde{v} is no longer transformed into a multiplication operator; instead, we have $\hat{v} = S\tilde{v}S^{-1} = \mathcal{H}T_{i\omega}$, where $\mathcal{H}: \ell^2 \mapsto \ell^2$ is the bounded operator $\mathcal{H} = ST_{\psi}S^{-1}$. This result in conjunction with (2) implies that the Fourier representation $\hat{f}_t = SU_t f$ of an observable $f \in D(\tilde{v})$ is governed by the equation

$$\frac{d}{dt}\hat{f}_t = \hat{v}\hat{f}_t. \tag{44}$$

The following Proposition characterizes the evolution of the z_k under the dynamical system $(M, \mathcal{B}, \mu, \Phi_t)$.

Proposition 20. Assume that \tilde{w} has pure point spectrum with eigenfrequencies $\{\omega_k\}$ and corresponding orthonormal eigenfunctions $\{z_k\}$ on $L^2(M,\nu)$. Then, under evolution by the Koopman group $\{U_t\}_{t\in\mathbb{R}}$ on $L^2(M,\mu)$, the following hold:

(i) The z_k evolve according to the equation

$$\frac{d}{dt}U_t z_k = \mathrm{i}\omega_k T_{\psi_t} U_t z_k,$$

where T_{ψ_t} is the bounded multiplication operator on $L^2(M,\mu)$ by $\psi_t = \psi \circ \Phi_t$.

(ii) For μ -a.e. $a \in M$, the time series $t \mapsto \tilde{z}_k(t) = z_k(\Phi_t(a))$ evolves as a nonautonomous, variablefrequency harmonic oscillator,

$$\frac{d\tilde{z}_k(t)}{dt} = i\omega_k\tilde{\psi}(t)\tilde{z}_k(t), \quad \tilde{\psi}(t) = \psi_t(a), \quad \tilde{z}_k(t) = e^{i\omega_k\int_0^t \tilde{\psi}(t')\,dt'}\tilde{z}_k(0). \tag{45}$$

Proof. (i) Since $z_k \in D(\tilde{w}) \simeq D(\tilde{v})$, it follows from (2) that

$$\frac{d}{dt}U_t z_k = U_t v z_k = U_t(\psi w z_k) = U_t(\psi)U_t(\mathrm{i}\omega_k z_k),$$

leading to the claim.

(ii) The result follows directly from (i).

Proposition 20 indicates that if the dynamical system generating the data is related to a system with pure point spectrum by a time change, we can still use the Koopman eigenfunctions of the pure point spectrum system for dimension reduction and forecasting, retaining a number of the desirable features of the techniques of Section 3. In particular, we can still define projection maps $\pi_i : M \to \mathbb{C}$ as in (10) using a generating set of eigenfunctions $\{\zeta_i\}_{i=1}^m$ of \tilde{w} with minimal Dirichlet energy. Under these maps, the image of the state in M still evolves as as an oscillator with constant amplitude, but now the frequency is nonconstant; compare, in particular, (5) with (45). Due to the time-dependence of the oscillatory frequency, the vector field v will in general not be projectible under π_{i*} . However, the composite map $\pi = (\pi_1, \ldots, \pi_m)$ provides an embedding of M into \mathbb{C}^m , and v is projectible under π_* . The following Lemma, which we state without proof, describes the analog of the vector field decomposition in Theorem 5 for time-changed systems.

Lemma 21. Let \tilde{w} be as in Proposition 20, and let $w = \sum_{i=1}^{m} w_i$ be the associated vector field decomposition from Theorem 5. Then, v admits the decomposition $v = \sum_{i=1}^{m} v_i$ into the nowhere-vanishing, linearly independent, μ -preserving vector fields $v_i = \psi w_i$.

Unlike the w_i , the vector fields v_i are non-commuting due to the presence of ψ , which means that in general we cannot view them as generators of independent dynamical processes. Nevertheless, the v_i can still be reconstructed in data space using a pushforward operation analogous to (11), with the difference that the observation map F is now expressed using the Fourier operator S instead of \mathcal{U} ; that is,

$$V_{i} := F_{*}v_{i} = v_{i}(F) = \psi \mathcal{S}^{-1}T_{i\omega^{(i)}}\hat{F} = \sum_{k} ik_{i}\Omega_{i}\psi\hat{F}_{k}z_{k}, \quad V = F_{*}v = \sum_{i=1}^{m}V_{i},$$
(46)

where $\hat{F} = (\hat{F}_k)_k = \mathcal{S}F$, and $T_{i\omega^{(i)}} : D(T_{i\omega^{(i)}}) \mapsto \ell^2$ is the unbounded multiplication operator by $(ik_i\Omega_i)_k$.

We proceed similarly to modify the forecasting scheme of Section 3.3. As in that Section, we are interested in the density $\rho_t = d\mu_t/d\mu$ of the time-dependent measure $\mu_t = \Phi_{t*}\mu$ relative to μ given the initial data ρ_0 . The evolution of this density is still governed by the Perron-Frobenius operator, i.e., we have $\rho_t = U_t^* \rho_0 = U_{-t} \rho_0$, but in this case we compute the non-unitary transform $\hat{\rho}_t = S \rho_t$, and seek the solution of

$$\frac{d\hat{\rho}_t}{dt} = -\hat{v}\hat{\rho}_t.$$
(47)

This equation is the analog of (44) for the Peron-Frobenius operator. Given a solution $\hat{\rho}_t$, the time-dependent expectation value of an observable $f = S^{-1}\hat{f}$ can be computed from an analogous expression to (13), with some modification due to the lack of unitarity of S, viz.

$$\bar{f}_t = \mathbb{E}_{\mu_t} f = \int_M f \rho_t d\mu = \langle \rho_t, f \rangle = \langle \hat{\rho}_t, \mathcal{G}\hat{f} \rangle_{\ell^2}.$$
(48)

Unlike Section 3.3, a closed-form solution of (47) is generally not available due to the presence of the non-multiplicative operator \mathcal{H} in \hat{v} . Nevertheless, we can obtain a sequence $\rho_{0,t}, \rho_{1,t}, \ldots$ of approximate solutions by forming the sequence of bounded operators $\hat{v}_l = \Pi_l \hat{v} \Pi_l$, where Π_l are orthogonal projectors to the (2l+1)-dimensional subspaces of ℓ^2 spanned by $Sz_{k_1}, \ldots, S_{k_l}$, where the z_{k_i} are ordered in order of increasing Dirichlet energy as in the schemes of Section 4 (note that we use 2l + 1 eigenfunctions since the Dirichlet energies of z_k and $z_k^* = z_{-k}$ are equal). We then compute

$$\hat{\rho}_{l,t} = e^{-t\hat{v}_l}\hat{\rho}_{l,0}, \quad e^{-t\hat{v}_l} = \sum_{k=0}^{\infty} \frac{t^k}{k!}\hat{v}_l^k, \tag{49}$$

where the series expansion for the exponential is well-defined since \hat{v}_l is bounded. Note that (49) describes the evolution of l linearly coupled harmonic oscillators. If the vector field -v is replaced by the advection diffusion operator $L'_{\varepsilon} = -v - \varepsilon \Delta_h$ (i.e., the dual to L_{ε} in (28)) for some $\varepsilon > 0$, then it follows from classical results in semidiscrete approximation schemes for linear parabolic partial differential equations [95] that the corresponding solutions $\rho_{l,t} = S^{-1}\hat{\rho}_{l,t}$ converge as $l \to \infty$ to the contraction semigroup solution $e^{tL'_{\varepsilon}}\rho_0$ associated with L'_{ε} . A study on prediction with L'_{ε} , including issues related to the choice of diffusion operator Δ_h and/or regularization parameter ε , is beyond the scope of this work. In Section 6.4, we will see that predictions with the raw $\rho_{l,t}$ from (49) perform well at least over short to medium lead times, though there are biases on longer lead times which may be related to the absence of diffusion in our scheme.

6.3. Data-driven implementation

The analysis in Section 6.2 shows that time-change transformations can extend the applicability of Koopman eigenfunction techniques to certain systems that do not posses nonconstant eigenfunctions. Of course, the systems in question have special structure, namely they are related to pure point spectrum systems via time change. However, even in such cases, taking advantage of this special structure from data is challenging without prior information about the time-change function ψ . In this section, we present a time-change scheme that employs an empirically accessible time-change function. This method can recover ψ in special cases, and thus can transform the system into a new system which is more amenable to Koopman eigendecomposition.

Let $\xi = \|v\|_g = \sqrt{g(v, v)}$ be the norm of the dynamical vector field with respect to the ambient space Riemannian metric g. By the assumptions stated in section 2, this quantity is smooth and non-negative, and here we also assume that it is bounded away from zero so that it can be used as a time change function to obtain the smooth vector field $\hat{w} = \xi^{-1}v$. In the special case that v is indeed related to a system with pure point spectrum by a time change with function ψ , then it follows from Lipschitz equivalence of Riemannian metrics on compact manifolds that there exists a constant $0 < C < \infty$ such that $\xi/C \le \psi \le C\xi$. Moreover, there exists a metric g (e.g., the flat metric on the torus) such that $\xi = \psi$.

A key property of ξ is that it can be approximated from time-ordered data using finite differences. In particular, we have $\xi^2 = V \cdot V$, where $V = F_* v$ is the pushforward of v in data space, and we can approximate

V via finite differences as described in Section 2. Our approach is to use ξ as an empirically accessible timechange function, and consider \hat{w} as a candidate vector field with well-behaved eigenfunctions on the Hilbert space $L^2(M, \hat{\nu})$ with $d\hat{\nu}/d\mu = \xi/(\int_M \xi d\mu)$. In what follows, we will carry out the vector field decomposition in Theorem 5 and the statistical forecasts in (48) and (49) using ξ as the time-change function instead of ψ .

Proceeding in direct analogy with the methods of Section 4.3, we compute approximate eigenfunctions of \hat{w} by approximating this operator in a basis of eigenfunctions of a Laplace-Beltrami operator for a suitable Riemannian metric \hat{h} . In this case, the metric should have volume measure equivalent to $\hat{\nu}$, so we consider the conformal transformation $\hat{h} = (\xi \sigma)^{2/m} g$, where, as before, σ is the density of the invariant measure μ relative to the Riemannian measure vol_g of the ambient space metric. We approximate the Laplace-Beltrami operator for this geometry using diffusion maps with the modified kernel (cf. (23))

$$\hat{K}_{\epsilon}(x,y) = \exp\left(-\frac{\|x-y\|^2}{\epsilon(\xi(x)\hat{\sigma}_{\epsilon}(x))^{-1/m}(\xi(y)\hat{\sigma}_{\epsilon}(y))^{-1/m}(y)}\right)$$
(50)

and the same normalization as Algorithm 1. Note that in this case the sampling density $q = d\mu/d\hat{\nu}$ (i.e., the density of the measure μ from which data are sampled relative to the measure $\hat{\nu}$ with respect to which we seek to build an orthonormal basis) is nonuniform, but the effects of q are removed as $\epsilon \to 0$ via normalization as described in Section 4.2. Applying Algorithm 1 with the kernel in (50), we obtain an orthonormal basis of $L^2(M,\hat{\nu})$ from the Laplace-Beltrami eigenfunctions $\{\hat{\phi}_i\}$ associated with \hat{h} . We then construct the associated basis $\{\hat{\varphi}_i\}$ of $H_1(M,\hat{\nu})$ following (21), and compute approximate eigenvalues and eigenfunctions of \hat{w} from the eigenvalue problem for the advection-diffusion operator

$$\hat{L}_{\varepsilon} = \hat{w} - \varepsilon \Delta_{\hat{h}} \tag{51}$$

with an analogous algorithm to Algorithm 2.

Our vector field decomposition and statistical forecasting techniques with time change can then be carried out using Algorithms 3 and 4 with appropriate modifications to take into account the nonunitarity of the Fourier operator S. Instead of giving full listings for these modified algorithms, we indicate below the required changes.

- The eigenfunctions $\{u_i\}$ and eigenvalues $\{\gamma_i\}$ are for the time-changed operator \hat{L}_{ε} . Similarly, the discrete inner product weights w_i are for the diffusion eigenfunction basis $\{\hat{\phi}_i\}$.
- In Step 3 of Algorithm 3, the vector field components V_i are now given by $V_i = i\hat{F}G^{-1}\bar{\Omega}_i z^{\top} \operatorname{diag} \xi$ in accordance with (46), where $\operatorname{diag} \xi$ is an $N \times N$ diagonal matrix whose *i*-th diagonal entry is set to the value of the time-change function at the *i*-th data sample, $\xi(x_i)$.
- In Algorithm 4, we also compute the $n \times n$ matrices $G' = z^{\dagger} z/N$ and $H = z^{\dagger} \operatorname{diag} w \operatorname{diag} \xi z$ approximating the bounded operators \mathcal{G} and \mathcal{H} , respectively, in the $\{e_k\}$ basis of ℓ^2 .
- In Step 3(a) of Algorithm 4, the expansion coefficients for the density are now given by $\tilde{\rho}(t_i) = \exp(-iG^{-1}H \operatorname{diag} \omega t_i)\tilde{\rho}_0$. Similarly, in Step 3(c), the expectation value of the prediction observable now becomes $\bar{f}(t_i) = \hat{f}(G^{-1}G'\tilde{\rho}(t_i))^{\dagger}$.

6.4. Applications

6.4.1. Mixing flow on the 3-torus

As a first application of our dimension reduction and nonparametric forecasting techniques with time change, we study the mixing system on $M = \mathbb{T}^3$ in [58] with the time-change function ψ in (43), using the underlying irrational flow with angular frequencies $(\alpha_1, \alpha_2, \alpha_3) = (1, 5^{1/2}, 10^{1/2})$. For this set of experiments, we generated a time series consisting of N = 512,000 samples in \mathbb{R}^6 taken at a timestep T = 0.01 with the canonical embedding $F(a) = (x^1, \ldots, x^6) = (\cos \theta^1, \sin \theta^1, \cos \theta^2, \sin \theta^2, \cos \theta^3, \sin \theta^3)$. With this embedding, the torus inherits the flat metric g, and we have $\|v\|_g = \psi(\alpha_1^2 + \alpha_2^2 + \alpha_3^2)^{1/2}$. Therefore, in this case, $\|v\|_g = \xi$ is proportional to the true time-change function ψ , and the method described in Section 6.3 is guaranteed

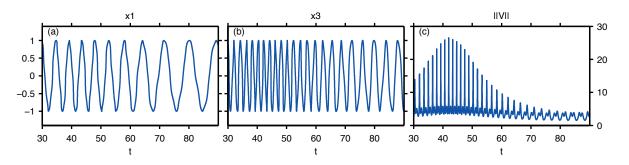


Figure 11: Time series from the mixing system on the 3-torus. (a, b) Observation map components x^1 and x^3 , respectively, in the flat embedding of the 3-torus in \mathbb{R}^6 ; (c) magnitude $||V|| = ||v||_g$ of the dynamical vector field with respect to the ambient-space metric. In this case, ||V|| is proportional to the time-change function ψ producing mixing.

to recover an irrational flow on \mathbb{T}^3 . This application is therefore a "best-case scenario" for the techniques of Section 6.3 to perform well, but nevertheless it remains challenging for data-driven eigendecomposition and forecasting techniques due to mixing dynamics.

Figure 11 shows representative time series from this system together with the vector field norm $||v||_g = \xi \propto \psi$. Qualitatively, ξ exhibits a series of intermittent spikes whose amplitude is modulated by a low-frequency envelope. These variations in the speed of the flow, whose maxima and minima differ by more than a factor of 10, produce phase-modulated wavetrains in the observed time series (see Fig. 11(a, b)). As a result, the invariant measure μ has highly nonuniform density relative to the Haar measure on the 3-torus.

For comparison, we begin by solving the eigenvalue problem for the generator using the method in Section 4.3 which does not involve time change. Because the system is mixing and \tilde{v} has no eigenfunctions, the behavior of the eigenfunctions of the regularized operator L_{ε} is expected to deviate significantly from the simple harmonic oscillator patterns arising in systems with pure point spectra, and as shown in Fig. 11 this is indeed the case. The eigenfunctions in Fig. 11, which were computed for the diffusion regularization parameter $\varepsilon = 3 \times 10^{-4}$, include one with a near-periodic time series (Fig. 12(a)) that appears to capture the low-frequency modulating envelope of the time change function (Fig. 11(c)). However, other eigenfunctions (Fig. 12(b, c)) exhibit strong amplitude modulation—a manifestation of the fact that advection and diffusion interact non-trivially in L_{ε} in the presence of mixing, even for small ε . Note that applying no regularization ($\varepsilon = 0$) results in significantly less coherent patterns than those in Fig. 12.

Next, we discuss the results obtained via the time-change technique of Section 6.3. As shown in Fig. 13, the generating eigenfunctions $\{\zeta_1, \zeta_2, \zeta_3\}$ from this method lie on the unit circle to a good approximation (though with somewhat less fidelity than the eigenfunctions for the 2-torus system in Fig. 4), and, as expected from Proposition 20, the corresponding time series have the structure of phase-modulated wavetrains. The basic frequencies associated with the generating eigenfunctions are $\{\Omega_1, \Omega_2, \Omega_3\} = \{0.5587, 0.2498, 0.7902\}$; these values agree to within three significant figures with the frequencies $(\hat{\alpha}_1, \hat{\alpha}_2, \hat{\alpha}_3) = (1, 5^{1/2}, 10^{1/2})/4 \approx (0.2500, 0.5590, 0.7906)$, of the irrational flow $\hat{w} = \|v\|_g^{-1}v = \sum_{i=1}^3 \hat{\alpha}_i \frac{\partial}{\partial \theta^i}$. Based on this identification, we expect the eigenfunctions corresponding to the Ω_i to have the structure $\zeta_i = e^{i\theta_i}$ and to have equal Dirichlet energies $E(\zeta_i)$ in the flat metric. Indeed, the numerical Dirichlet energies for the eigenfunctions in Fig. 6.3 are $E(\zeta_1) = 1.264$, $E(\zeta_2) = 1.266$, and $E(\zeta_3) = 1.28$. The real parts of the numerical eigenvalues are Re $\gamma_i \approx 5 \times 10^{-4}$ in all three cases, indicating that the effects of diffusion in the regularized operator \hat{L}_{ε} are minimal after time change.

Figure 14 displays the vector field decomposition from Lemma 21 for this system using a moderately small spectral order parameter l = 5 (see Algorithm 3), i.e., $n = (2l+1)^3 = 1331$ Koopman eigenfunctions in total. The vector field components are reconstructed in the six-dimensional data space, and then projected to three-dimensional periodic boxes for visualization. At this spectral order of approximation, the reconstruction error in $\sum_{i=1}^{3} V_i$ is 1% in \mathbb{R}^6 , but note that the visualizations in Fig. 14 are subject to additional projection errors, and therefore appear noisier than the native vector fields in \mathbb{R}^6 . Nevertheless, the plots in Fig. 14(b-

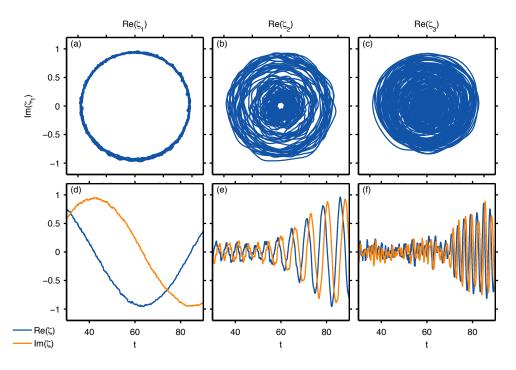


Figure 12: Eigenfunctions of the regularized generator L_{ε} for the mixing system on the 3-torus without time change. (a) Near-periodic pattern; (b, c) amplitude-modulated patterns.

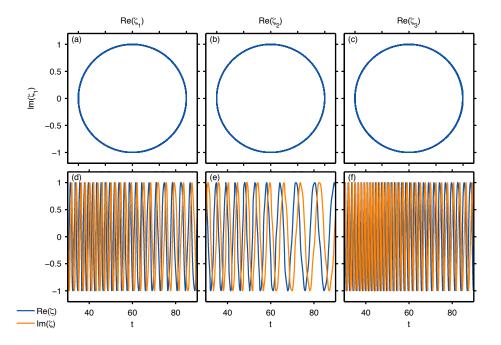


Figure 13: Generating eigenfunctions ζ_i for the mixing system on the 3-torus with time change. (a–c) Mapping of the 3-torus to the circles (Re ζ_i , Im ζ_i) on the complex plane; (d–f) time series of the real and imaginary parts of the eigenfunctions exhibiting time-dependent frequency (cf. the eigenfunctions in Fig. 4 for the 2-torus system with pure point spectrum).

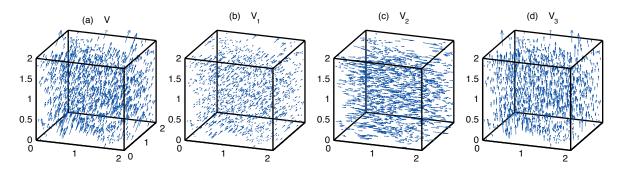


Figure 14: Vector field decomposition for the mixing dynamical system on the 3-torus. (a) Full vector field v; (b–d) vector field components v_i from Lemma 21. All vector fields are visualized in a periodic box with the x, y, and z axes corresponding to the normalized angles θ^1/π , θ^2/π , and θ^3/π , respectively, on \mathbb{T}^3 . To create these plots, the vector fields were first reconstructed in data space, \mathbb{R}^6 , via (46) and then projected to the periodic box via the inverse derivative map $\partial \theta^i/\partial x^j$. This projection step is needed because (46) cannot be applied to reconstruct the vector fields directly in the periodic box (in that case, the map $F : \mathbb{T}^3 \to \mathbb{R}^3$ would be discontinuous). Because $\partial \theta^i/\partial x^j$ has singularities, the reconstructed arrow plots are more noisy than the natively reconstructed vector fields in \mathbb{R}^6 .

d) illustrate clearly that V_1 , V_2 , and V_3 generate flows along the θ^2 , θ^1 , and θ^3 directions, respectively, which is consistent with the identification with the \hat{w} system made earlier.

Next, we turn to nonparametric forecasting of this system. We set the initial probability measure μ_0 to a measure with isotropic circular Gaussian density σ relative to the Haar measure on \mathbb{T}^3 , viz. $\sigma(\theta^1, \theta^2, \theta^3) = \exp(\kappa \sum_{i=1}^3 \cos(\theta^i - \bar{\theta}^i))/(I_0(\kappa))^3$ which is the three-dimensional analog of (17). Taking into account the density of the invariant measure relative to the Haar measure, our initial probability measure has density $\rho_0 = d\mu_0/d\mu = \sigma\psi/(\int_M \psi \, d\mu)$ relative to μ . Here, we use the location and concentration parameters $\bar{\theta}^i = \pi$ and $\kappa = 30$. Also, we take the components $\{x^1, x^3, x^5\}$ of the observation map as our forecast observables.

Figure 15 displays forecast results for the mean and standard deviation of these observables obtained via the method in Section 6.3 for l = 13 (n = 19,683) and an ensemble forecast with 10,000 particles using the perfect model. Because this system is mixing, expectation values with respect to the time-dependent probability measures μ_t converge to expectation values with respect to μ . This late-time behavior is clearly evident in the ensemble forecast results, but it is not well emulated by the nonparametric model consisting of a finite collection of coupled oscillators. That is, the late-time behavior of this mixing deterministic system involves the generation of arbitrarily small lengthscales in the densities ρ_t , and as a result any diffusion-free algorithm that attempts to replicate this behavior via a finite collection of deterministic oscillators will ultimately fail at late times. In Fig. 15, the nonparametric model is able to accurately track the mean and standard deviation of the ensemble forecast over times less than the the equilibrium relaxation time of the true model, but eventually develops spurious oscillations. The latter are possibly due to aliasing effects in the finite-bandwidth representation of ρ_t , and could be suppressed at a fixed time t by increasing l. However, unless diffusion is added, failure to relax to the correct equilibrium should always occur at long-enough times for fixed l. Note that the consequences of this shortcoming may not be particularly detrimental if the timescale at which the nonparametric model deviates from the perfect model is comparable or exceeds the intrinsic predictability limits for the given initial distribution and forecast observable (as is the case in Fig. 15).

6.5. Ergodic flow on the 2-torus with a fixed point

In this set of experiments, we consider the dynamical system on the 2-torus with the vector field $v = \sum_{i=1}^{2} v^{i} \frac{\partial}{\partial \theta^{i}}$, where

$$v^{1} = v^{2} + (1 - \alpha)(1 - \cos\theta^{2}), \quad v^{2} = \alpha(1 - \cos(\theta^{1} - \theta^{2})),$$
(52)

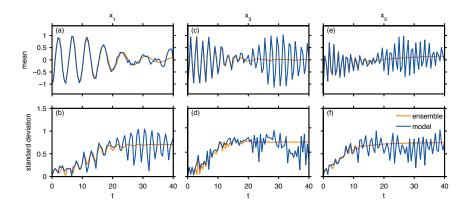


Figure 15: Nonparametric and ensemble forecasts of the components x^1 (a, b), x^3 (c, d), and x^5 (e, f) of the flat embedding into \mathbb{R}^6 for the mixing dynamical system on the 3-torus. The initial probability measure has circular Gaussian density relative to the Haar measure with location and concentration parameters $(\bar{\theta}^1, \bar{\theta}^2, \bar{\theta}^3) = (\pi, \pi, \pi)$ and $\kappa = 30$, respectively. The nonparametric forecast is performed via Algorithm 4, modified for time change as described in Section 6.3. The ensemble forecast is based on 10,000 independent samples drawn from the initial probability measure and evolved using the perfect model.

and α is an irrational frequency parameter. Originally introduced by Oxtoby [59], flows of this class have a fixed point b with coordinates $\theta^1 = \theta^2 = 0$, and are ergodic for the Haar measure on the 2-torus.¹ Indeed, it is straightforward to check that $\operatorname{div}_{\mu} v$ vanishes everywhere on \mathbb{T}^2 for the Haar measure, which is a necessary and sufficient condition for the flow to be μ -preserving. Due to the presence of the fixed point, this system is not uniquely ergodic, but the Haar measure is its only invariant Borel probability measure for which $\mu(b) = 0$. Besides the Haar measure, its only other ergodic Borel probability measure is the trivial measure with $\mu(b) = 1$. The system is topologically conjugate to a class of dynamical systems on the 2-torus called Stepanoff flows. The latter have the structure of a time-changed linear flow as in Section 6.1, but contain a single fixed point where the time change function diverges. Systems of this type are known to be topologically mixing, but we have not been able to find results on their measure-theoretic mixing properties apart from a conjecture in [59] that a class of Stepanoff flows that includes (52) is mixing. In summary, the system specified in (52) does not in itself have the structure of a time changed flow, but is connected to a (singular) time changed-system system via a continuous transformation. Our objective in this section is to demonstrate how the time-change methods of Section 6.3 behave in this more general context.

Qualitatively, the orbit of a point $a \neq b$ under (52) will pass by the fixed point at arbitrarily small distances, but by incompressibility, the trajectory develops "bumps" and circumvents the fixed point when it comes close to it. Because the speed of the flow can become arbitrarily slow near the fixed point, the time series of observables of this system exhibit complex behavior over a broad range of timescales, with intervals of rapid evolution separated by quasi-stationary periods. This behavior is illustrated in Figure 16 for the frequency $\alpha = 20^{1/2}$ and the standard (flat) embedding of the 2-torus in \mathbb{R}^4 , $F(a) = (\cos \theta^1, \sin \theta^1, \cos \theta^2, \sin \theta^2)$. In what follows, we discuss dimension reduction and forecasting results for this system and observation map using a time series of 128,000 samples initialized at $(\theta^1, \theta^2) = (\pi/2, \pi/2)$ and sampled at a timestep T = 0.01.

First, we note that the methods of Section 4 with no time change fail in the initial diffusion maps stage, as the Laplace-Beltrami eigenfunctions computed via Algorithm 1 are corrupted by series of spikes (a hallmark of ill conditioning of the heat kernel matrix P). We experimented with different kernels, tuning procedures, and normalizations (including the standard $\alpha = 1/2$ normalization of diffusion maps that requires no density estimation), but in all cases the quality of the eigenfunctions was poor. This ill-conditioning is likely caused by the behavior of the system near the fixed point, where the sampling density through finite-time trajectories has a singular, "one-dimensional" structure (see Fig. 16(a)), even though the asymptotic sampling density

¹The convention in [59] is that the frequency parameter lies in the unit interval; the cases with $\alpha > 1$ are equivalent to systems with frequency $1/\alpha$ up to an unimportant change of sign in v^1 and a constant time change.

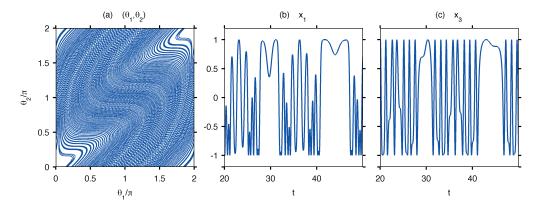


Figure 16: Time series for the fixed-point system on the 2-torus. (a) Phase space diagram on a periodic box for 64,000 samples; (b, c) components $x^1 = \cos \theta^1$ and $x^3 = \cos \theta^2$ of the standard (flat) embedding $F : \mathbb{T}^2 \mapsto \mathbb{R}^4$.

is uniform with respect to the Haar measure. On the other hand, after time change by the empirically accessible phase-space speed function ξ , the quality of the eigenfunctions from diffusion maps improves markedly. We attribute this improvement to the modified Riemannian metric \hat{h} from Section 6.3. This metric becomes degenerate near the fixed point where ξ vanishes, assigning arbitrarily small norm to all tangent vectors (this can also be seen from the fact that the kernel in (50) assigns near-maximal affinity to all pairs of points with small corresponding ξ). Therefore, the heat kernel associated with \hat{h} produces stronger averaging (smoothing) near the fixed point resulting in a well-behaved eigenfunction basis which is crucial to the success of the techniques of Section 6.3.

In what follows, we work with the approximate eigenfunctions for the time-changed vector field computed using the advection-diffusion operator \hat{L}_{ε} from (51) for the regularization parameter $\varepsilon = 0.02$. We selected this value as a reasonable compromise between bias error and smoothness of the computed eigenfunctions after testing various candidate values of ε in the interval 10⁻⁴ to 10⁻¹. As shown in Fig. 17, the generating eigenfunctions $\{\zeta_1, \zeta_2\}$ for this value of ε do not lie on the unit circle with the same accuracy as the earlier results in Figs. 4 and 13. Nevertheless, the eigenfunctions lie on a narrow annulus about the unit circle, and the corresponding time series have the structure of phase-modulated waves with weak amplitude modulation. The basic frequencies and Dirichlet energies are $\{\Omega_1, \Omega_2\} = \{0.735, 0.165\}$ and $\{E(\zeta_1), E(\zeta_2)\} = \{1.54, 2.42\}$. The eigenfunction time series exhibit timescale separation, with ζ_1 evolving at faster timescales than ζ_2 , but this timescale separation has a time-dependent nature in the sense that both time series evolve slowly near the fixed point. The timescale separation between ζ_1 and ζ_2 is also evident from the scatterplots on the torus in Fig. 17(a, d). There, it can be seen that the level sets of ζ_2 are aligned with the orbits of the dynamics, whereas the level sets of ζ_1 are transverse to the dynamics resulting to rapid oscillations due to frequent level-set crossings. As discussed in the SOM, EDMD implemented with a dictionary consisting of lags of the state vector fails to recover Koopman eigenfunctions of comparable quality to those in Fig. 17. In particular, as shown in Fig. 4 in the SOM, the EDMD spectrum contains an eigenfunction that somewhat resembles eigenfunction ζ_2 in Fig. 17, but is significantly more noisy. Moreover, we did not find evidence of an EDMD eigenfunction analogous to ζ_1 which varies predominantly in the direction along the flow as opposed to directions transverse to the flow.

Figure 17 shows the vector field decomposition from Lemma 21 associated with the generating eigenfunctions from Fig. 18. This decomposition was performed using the bandwidth parameter l = 30, and similarly to the 3-torus example of Section 6.4.1, the results were projected to a periodic box on the plane for visualization. With this choice of bandwidth, the time-averaged reconstruction error of the full vector field was 7%. Qualitatively, the vector field component V_1 corresponding to ζ_1 describes a flow which is primarily directed along the θ^2 direction, apart from a band centered around the $\theta^1 = \theta^2$ line where the flow turns towards the negative θ^1 direction and its magnitude is diminished. On the other hand, the flow described by the component V_2 has significant magnitude along that band, together with inflow (outflow)

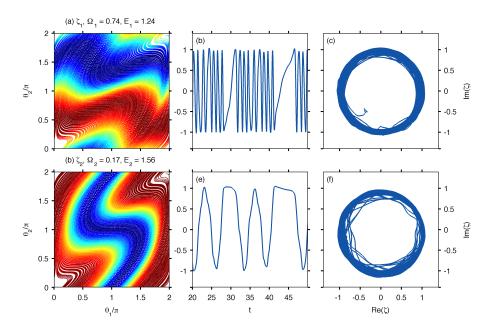


Figure 17: Generating eigenfunctions ζ_1 (a–c) and ζ_2 (d–f) for the fixed point system on the 2-torus obtained via the timechange technique. (a, d) Scatterplots of $\operatorname{Re}(\zeta_i)$; (b, e) time series of $\operatorname{Re}(\zeta_i)$; (c, f) scatterplots of $(\operatorname{Re}(\zeta_i), \operatorname{Im}(\zeta_i))$. The imaginary parts of ζ_i are not shown in (b, e) for clarity, but to a good approximation they are 90° phase-shifted versions of $\operatorname{Re}\zeta_i$ apart from near fixed points where that phase relationship holds less accurately.

from the $\theta_2 > \theta_1$ ($\theta_2 < \theta_1$) portions of the torus.

Turning now to nonparametric forecasting, we use an initial probability measure μ_0 from the same von-Mises family as the irrational flow example of Section 3.4. That is, μ_0 has the density function in (17) relative to the Haar measure, and in this case we set the location and concentration parameters to $(\bar{\theta}^1, \bar{\theta}^2) = (\pi, \pi)$ and $\kappa = 30$, respectively. The dynamic evolution of the density for the time interval [0, 10] is illustrated with snapshots in Fig. 19 and as a video in Movie 2. With the chosen mean and concentration parameter, the initial density function is concentrated away from the fixed at point at (0, 0). In the course of dynamical evolution, the density function wanders close to the fixed point and becomes increasingly stretched. Eventually (around t = 3.5), the density function appears to break up into disconnected components, but it is possible that these are artifacts caused by truncation to a finite number of basis functions and/or errors in the generating eigenfunctions and basic frequencies.

To assess the forecast skill of this nonparametric model, we compare its predictions against ensemble forecast obtained from 10,000 independent samples drawn from ρ_0 and evolved using the true model from (52), taking the observation-map components $x^1 = \cos \theta^1$ and $x^3 = \cos \theta^2$ as our forecast observables. As shown in Fig. 20, over the time interval [0, 10] the mean forecast from the nonparametric model is in good agreement with the ensemble forecast. The nonparametric model also provides a reasonable uncertainty quantification through the predicted standard deviation, but as with the previous experiments the deviations from the ensemble forecast are greater for the standard deviation than the mean. In summary, the time-change approach is particularly effective in this class of systems both in terms of the quality of the diffusion maps basis (which is useful in other contexts besides the Koopman operators studied here), but also as a regularization tool that transforms the dynamical system to an orbit-equivalent system with improved spectral properties.

7. Concluding remarks

In this work, we have developed a family of of data analysis techniques for dimension reduction, mode decomposition, and nonparametric forecasting of data generated by ergodic dynamical systems. Our approach is based on the Koopman and Perron-Frobenius formalisms for nonlinear dynamical systems, where

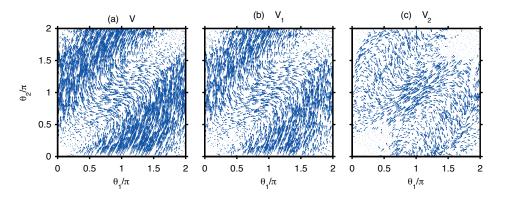


Figure 18: Vector field decomposition for the fixed-point system on the 2-torus. (a) Full vector field; (b, c) vector field components from Lemma 21. All vector fields are visualized in a periodic box for the angles (θ^1, θ^2) . As with Fig. 14, the vector fields were first reconstructed in data space, \mathbb{R}^4 , and subsequently projected to the periodic domain. As a result, the arrow plots in (b, c) are noisier than the native vector fields in \mathbb{R}^4 .

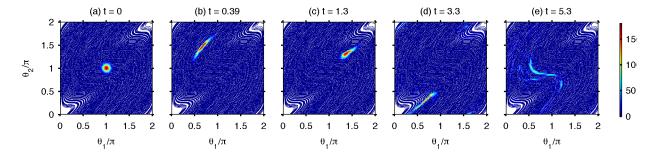


Figure 19: Snapshots of the time-dependent probability density ρ_t relative to the equilibrium (Haar) measure for the fixedpoint system on the 2-torus. (a) At initialization time, the density is strongly concentrated around the point (π, π) ; (b, c) at early times, most of the probability mass is located away from the fixed point at (0,0); (d) the peak of the density function approaches the fixed point and becomes highly stretched; (e) eventually, the numerical density function breaks up into disconnected components.

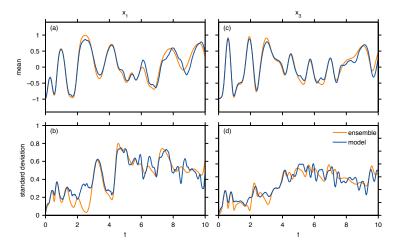


Figure 20: Nonparametric and ensemble forecasts of the mean and standard deviation of the components x^1 (a, b) and x^4 (c, d) of the canonical (flat) embedding of the 2-torus in \mathbb{R}^4 for the fixed-point system. The initial probability measure has the circular Gaussian density in Fig. 19(a). The nonparametric forecast is performed via Algorithm 4, modified for time change as described in Section 6.3. The ensemble forecast is based on 10,000 independent samples drawn from the initial probability measure and evolved using the perfect model.

the central objects of study are groups of unitary operators governing the evolution of observables and probability measures. In certain classes of systems (in particular, systems with pure point spectra), the spectral properties of these operators naturally lead to algorithms for dimension reduction and mode decomposition of spatiotemporal data, featuring timescale separation and strong invariance properties under changes of observation modality. The Perron-Frobenius operators also provide algorithms for equation-free forecasting of probability measures and expectation values of observables. Here, we develop these algorithms using a representation of the generator of the Koopman group in a complete orthonormal basis of the L^2 space of the dynamical system, acquired from time-ordered data through the diffusion maps algorithm [40]. Placed in context, this work has connections with methods for mode decomposition and model reduction based on both the Koopman [1, 9–24] and Perron-Frobenius [25–36] perspectives, since the complete orthonormal basis learned from the data via diffusion maps allows us to pass between the two representations using standard linear algebra operations. Also, our approach has close connections with the nonparametric forecasting technique introduced in [37], which employs data-driven representations of the analogs of the Koopman and Perron-Frobenius operators in stochastic dynamical systems on manifolds (as opposed to the generator which is the object of focus in this work) in a similar basis from diffusion maps.

The ability to work in a complete orthonormal basis for the L^2 space of the dynamical system with a well-defined notion of smoothness has a number of advantages which enable us to (1) construct nonlinear dimension reduction maps based on Koopman eigenfunctions with projectible dynamics and small roughness on the data manifold; (2) decompose the dynamical vector field into a sum of mutually commuting vector fields, which we reconstruct in data space through a spectral representation of the pushforward map for vector fields on manifolds; (3) improve the efficiency and noise robustness of Galerkin methods for the Koopman eigenvalue problem through delay-coordinate maps; (4) predict the time-evolution of arbitrary probability densities and the expectation values of observables. These techniques perform best in the setting of systems with pure point spectra, where they lead to a decomposition of nonlinear dynamical systems into uncoupled simple harmonic oscillators. We demonstrated the efficacy of these methods in numerical experiments with variable-speed flows on the torus having multiple timescales, large contrasts of the sampling density in ambient data space, and strong i.i.d. observational noise. We also established an explicit connection between Koopman operators for systems with pure point spectra and the Laplace-Beltrami operators approximated by diffusion maps applied to delay-coordinate mapped data, providing a justification of the timescale separation seen in diffusion coordinates [45] for this class of systems.

Another objective of this work has been to study and improve the regularity of numerically approximated eigenvalues and eigenfunctions of the Koopman group, particularly for mixing dynamical systems where the generator has no nonconstant eigenfunctions. In systems with pure point spectra, we demonstrated that adding a small amount of diffusion to the generator in an appropriate basis tailored to H_1 regularity eliminates oscillatory eigenfunctions with large Dirichlet energy for the given observation modality. This type of regularization is important even in simple systems such as irrational flows, since generator may have no isolated eigenvalues, and thus highly oscillatory eigenfunctions may lie near (in the sense of the corresponding eigenvalues) eigenfunctions with low roughness.

In mixing systems, rather than regularizing the generator by diffusion alone (which is known to impart singular changes [88, 89] that are difficult to analyze in generality), we followed a different approach inspired by time-change methods in dynamical systems [58, 63]. In particular, we developed a strategy that involves rescaling the generator by the norm of the dynamical vector field in the ambient data space, and using the eigenvalues and eigenfunctions of the rescaled generator for dimension reduction and forecasting. This transformation is empirically computable from time-ordered data, and preserves the orbits of the dynamics while changing the flow of time along the orbits. In special cases, the transformation formally recovers a system with pure point spectrum from a class of time-changed mixing systems, but can be broadly used as an ad hoc regularization tool. We constructed analogs of our vector field decomposition and nonparametric forecasting techniques in the time-changed setting, where non-commuting vector fields and coupled oscillators encode the time-change function producing mixing. We demonstrated this approach in applications to a mixing flow on the 3-torus [58], and a challenging ergodic flow on the 2-torus with a fixed point [59] where diffusion maps fails to produce a well-conditioned basis if no time change is applied.

There is a number of areas for future research stemming from this work. First, the methods and applica-

tions discussed in the paper are heavily focused on dynamical systems on tori, so they should be investigated in more general classes of systems. In particular, we expect the techniques developed here to be useful in dynamical systems with mixed spectra, i.e., systems possessing invariant subspaces of their full L^2 space spanned by a (non-complete) set of eigenfunctions of the Koopman group. Also, it would be useful to study connections between Koopman operators and diffusion maps applied in delay-coordinate space for systems with nonzero Lyapunov exponents. Similarly, the time-change regularization strategy based on the norm of the dynamical vector field could be extended to other transformations having the goal of mapping the system under study to a system with improved spectral properties. At a more operational level, the algorithms formulated in this paper are all based on spectral expansions in global bases of L^2 spaces, and these bases are generally inefficient in representing localized objects such as probability densities. It would therefore be fruitful to explore applications of multiscale bases (e.g., [96, 97]) as alternatives to the global L^2 bases used here and in [37]. We plan to study these topics in future work.

Acknowledgments

The author would like to thank Tyrus Berry, Peter Constantin, Shuddho Das, John Harlim, Fanghua Lin, Andrew Majda, Lai-Sang Young, and Zhizhen Zhao for stimulating conversations on this work. This research was supported by DARPA grant HR0011-16-C-0116, NSF grant DMS-1521775, ONR grant N00014-14-1-0150, ONR MURI grant 25-74200-F7112, and ONR YIP grant N00014-16-1-2649.

Appendix A. Algorithms

In this Appendix, we list the spectral decomposition and forecasting algorithms developed in Sections 4 and 6.

Algorithm 1 summarizes the construction of our data-driven orthonormal basis of $L^2(M, \mu)$ via diffusion maps. This algorithm also includes a summary of the kernel density estimation and bandwidth-parameter tuning procedures. These procedures require a set $\{\epsilon_l\}$ of candidate bandwidth parameters and a nearestneighbor truncation parameter k_{nn} as additional inputs; see [37, 52] for complete descriptions. We note that the content of Algorithm 1 and the other algorithms in the paper are intended to be at a conceptual level, and some of the steps would be implemented differently in practice to ensure efficiency. In particular, in applications with large sample numbers N, we can truncate P to $k \ll N$ nearest neighbors (incurring a small loss of accuracy by virtue of the exponential decay of K_{ϵ}). Also, it is customary for efficiency and stability to obtain the eigenvalues and eigenvectors of P from the eigenproblem for the symmetric matrix $S = D^{1/2}PD^{-1/2}$, where D is an $N \times N$ diagonal matrix with $D_{ii} = \tilde{d}_i$ defined in Step 3 of the main calculation phase of Algorithm 1. The eigenfunctions of P and the inner product weights w can be computed from the eigenvectors of S through the relationships in the last step of Algorithm 1. We refer the reader to [37, 40, 46, 47, 52] for further details on the numerical implementation and error estimates for this class of kernel algorithms.

Algorithm 1 (Data-driven orthonormal basis).

- Inputs
 - Observed time series $\{x_i\}_{i=0}^{N-1}$, $x_i \in \mathbb{R}^d$, at sampling interval T
 - Candidate bandwidth parameter values $\{\epsilon_l\}$ with $\epsilon_l = 2^l$
 - Number of nearest neighbors $k_{\rm nn}$ for kernel density estimation
 - Desired number of eigenvalues and eigenfunctions n
- Outputs
 - Sampling densities $\hat{\sigma} = (\hat{\sigma}_{\epsilon}(x_0), \dots, \hat{\sigma}_{\epsilon}(x_{N-1}))$ relative to the Riemannian measure
 - Estimated manifold dimension \hat{m}

- Laplace-Beltrami eigenfunctions $\{\phi_0, \phi_1, \ldots, \phi_{n-1}\}, \phi_i \in \mathbb{R}^N$, and the corresponding eigenvalues $\{\eta_0, \eta_1, \ldots, \eta_{n-1}\}, \eta_i \ge 0$
- Inner product weights $w \in \mathbb{R}^N$
- Density estimation phase
 - For each x_i, compute the ad-hoc bandwidth function r²_i = Σ^{k_{nn}}_{j=2} ||x_i x_{I(i,j)}||²/(k_{nn} 1), where I(i, j) is the index of the j-th nearest neighbor of x_i in the dataset.
 For each ε_l, compute the sum Σ_l = Σ^{N-1}_{i,j=0} K̃_{ε_l}(x_i, x_j)/N² for the kernel

$$\tilde{K}_{\epsilon_l}(x_i, x_j) = \exp(-\|x_i - x_j\|^2 / (\epsilon_l r_i r_j)).$$

- 3. Choose the bandwidth parameter $\epsilon \in {\epsilon_l}$ that maximizes $\Sigma'_l = (\log \Sigma_{l+1} \log \Sigma_l)/(\log \epsilon_{l+1} \log \Sigma_l)/(\log \epsilon_{l+1} \log \Sigma_l)$ $\log \epsilon_l$). The estimated manifold dimension is $\hat{m} = 2\Sigma'_l$.
- 4. With the ϵ and \hat{m} from Step 3, compute the sampling density

$$\hat{\sigma}_{\epsilon}(x_i) = \sum_{j=0}^{N-1} \tilde{K}_{\epsilon}(x_i, x_j) / [N(\pi \epsilon r_i^2)^{\hat{m}/2}].$$

- Main calculation phase
 - 1. Select the bandwidth parameter ϵ for the kernel K_{ϵ} in (23) using the same method as Steps 2 and 3 of the density estimation phase.
 - 2. Compute the vector $\hat{q} \in \mathbb{R}^N$ with $\hat{q}_i = \sum_{j=0}^{N-1} K_{\epsilon}(x_i, x_j)$ and the $N \times N$ matrix \tilde{K} with $\tilde{K}_{ij} =$ $K_{\epsilon}(x_i, x_j)/\hat{q}_j.$
 - 3. Compute the vector $\tilde{d} \in \mathbb{R}^N$ with $\tilde{d}_i = \sum_{j=0}^{N-1} \tilde{K}_{ij}$ and the $N \times N$ symmetric matrix S with $S_{ij} = \tilde{K}_{ij}/(\tilde{d}_i \tilde{d}_j)^{1/2}$. S is related to P via the similarity transformation $S = D^{1/2} P D^{-1/2}$, where D is the $N \times N$ diagonal matrix with $D_{ii} = \tilde{d}_i$.
 - 4. Solve the eigenvalue problem $S\tilde{\phi}_i = \kappa_i \tilde{\phi}_i$ for $i \in \{0, 1, \dots, n-1\}$ and $\tilde{\phi}_i = (\tilde{\phi}_{0i}, \dots, \phi_{N-1,i}) \in \mathbb{R}^N$. Normalize the ϕ_i to unit 2-norm.
 - 5. Set the eigenvalues to $\eta_j = \log \kappa_j / \log \kappa_1$, the inner product weights to $w = (w_0, \dots, w_{N-1}) \in \mathbb{R}^N$ with $w_i = \tilde{\phi}_{i0}^2$, and the eigenfunctions to $\phi_j = (\phi_{0j}, \dots, \phi_{N-1,j})$ with $\phi_{ij} = \tilde{\phi}_{ij}/\tilde{\phi}_{j0}$.

Note that Algorithm 1 is not too sensitive to the choice of the nearest neighbor parameter k_{nn} and the candidate bandwidth parameter values. Hereafter, we will always work with the values $k_{nn} = 8$ and $\epsilon_l = 2^l$ with $l \in \{-30, -29.9, \dots, 9.9, 10\}$, which were also used in [37].

Algorithm 2 summarizes the numerical procedure to compute the generating frequencies and eigenfunctions of the Koopman group.

Algorithm 2 (Generating frequencies and eigenfunctions).

- Inputs
 - Diffusion eigenvalues $\{\eta_i\}_{i=0}^{n-1}$, eigenfunctions $\{\phi_i\}_{i=0}^{n-1}$, and inner product weights w from Algorithm 1
 - Number of basic frequencies m (may be set to the estimated dimension \hat{m} from Algorithm 1)
 - Number of Koopman eigenfunctions to be computed, $n' \leq n$
 - Regularization parameter ε
- Outputs
 - Generating frequencies $\{\Omega_i\}_{i=1}^m, \Omega_i \in \mathbb{C}$, and eigenfunctions $\{\zeta_i\}_{i=1}^m, \zeta_i \in \mathbb{C}^N$

- Execution steps
 - 1. Compute the H_1 -normalized eigenfunctions $\{\varphi_i\}_{i=0}^{n-1}, \varphi_i \in \mathbb{R}^N$, using (21).
 - 2. Using the $\{\varphi_i\}_{i=0}^{n-1}$, compute the $n \times n$ matrices D, B, and V from (32), and form the matrix $A = V - \varepsilon D.$
 - 3. Solve the generalized eigenvalue problem in (33); obtain the eigenvalues $\{\gamma_i\}_{i=1}^{n'}, \gamma_i \in \mathbb{C}$, and eigenvectors $\{c_i\}_{i=1}^{n'}, c_i \in \mathbb{C}^n$. Compute the Koopman eigenfunctions $\{u_i\}_{i=1}^{n'}, u_i = \sum_{j=1}^n c_{ji}\varphi_i$.
 - 4. Normalize each eigenfunction to unit norm $||u_i||_w$, where $||u_i||_w^2 = |c_{0i}|^2 + \sum_{j=1}^n |c_{ji}|^2/\eta_j$.
 - 5. Compute the Dirichlet energies $E(u_i) = \sum_{j=1}^n |c_{ji}|^2$, and order the eigenfunctions and eigenvalues in order of increasing $E(u_i)$.
 - 6. Set $\{\Omega_i\}_{i=1}^m$ to the first *m* rationally independent frequencies Im γ_i and $\{\zeta_i\}_{i=1}^m$ to the corresponding eigenfunctions.

Next, we summarize the main steps in the numerical implementation of the vector field decomposition from Theorem 5 and the statistical forecasting scheme in Section 3.3 in Algorithms 3 and 4, respectively. In these algorithms, the notation diag w refers to an $N \times N$ diagonal matrix with diagonal elements equal to the components w_i of the inner product weight vector w. Moreover, in Algorithm 4 we present our nonparametric forecast scheme for general vector-valued observables in \mathbb{R}^s instead of the scalar-valued observables discussed in the main text.

Algorithm 3 (Vector field decomposition).

- Inputs
 - Observed time series $\{x_i\}_{i=0}^{N-1}, x_i \in \mathbb{R}^d$, at sampling interval T
 - Inner product weights $w \in \mathbb{R}^N$ from Algorithm 1
 - Basic frequencies $\{\Omega_i\}_{i=1}^m$ and generating eigenfunctions $\{\zeta_i\}_{i=1}^m$ from Algorithm 2
 - Spectral order parameter l
- Outputs
 - Vector fields $\{V_i\}_{i=1}^m$, where $V_i = \{V_{i0}, \ldots, V_{i,N-1}\}$, and $V_{ij} \in \mathbb{R}^d$ is a tangent vector at x_j
- Preparatory steps

 - 1. Arrange $\{x_i\}_{i=0}^{N-1}$ into a $d \times N$ data matrix $x = (x_1 \cdots x_N)$. 2. Rescale the generators $\zeta_i = (\zeta_{0i}, \ldots, \zeta_{N-1,i}) \in \mathbb{C}^N$ to lie on the unit circle, $\zeta_{ji} \leftarrow \zeta_{ji}/|\zeta_{ji}|$.

 - 3. Construct the index set $K = \{k_1, \ldots, k_n\}$ with $k_i = (q_1, \ldots, q_m), |q_i| \le l$ and $n = (2l+1)^m$. 4. For each $i \in \{1, \ldots, n\}$ form the basis vector $z_i = \prod_{j=1}^m \zeta_j^{q_j}$ with $(q_1, \ldots, q_m) = k_i \in K$. Arrange the z_k in the $N \times n$ matrix $z = (z_1 \cdots z_n)$.
 - 5. Compute the Gramm matrix $G \in \mathbb{C}^{n \times n}$ with $G_{ij} = \langle z_i, z_j \rangle_w$; in matrix notation, $G = z^{\dagger} \operatorname{diag} wz$.
- Execution steps
 - 1. Compute the expansion coefficient matrix $\hat{F} \in \mathbb{C}^{N \times n}$ of the observation map s.t. $\hat{F} = (\hat{F}_1 \cdots \hat{F}_n)$, $\hat{F}_i = \langle z_i, F \rangle_w = \sum_{j=1}^N w_j x_j z_{ji}^*$. In matrix notation, $\hat{F} = x \operatorname{diag} w z^*$.
 - 2. For $i \in \{1, \ldots, m\}$ compute the diagonal matrix $\overline{\Omega}_i \in \mathbb{R}^{n \times n}$, where $\overline{\Omega}_{i,jj} = q_i \Omega_i$ and q_i is the *i*-th element of the index vector $k_j \in K$.
 - 3. Reconstruct the vector fields in (11) by forming the $d \times N$ matrices $V_i = i\hat{F}G^{-1\top}\bar{\Omega}_i z^{\top}$. Set V_{ij} to the *j*-th column of V_i .

Algorithm 4 (Nonparametric forecast).

• Inputs

- Observable time series $\{f_i\}_{i=0}^{N-1}, f_i \in \mathbb{R}^s$, with sampling interval T
- Inner product weights $w \in \mathbb{R}^N$ from Algorithm 1
- Discretely sampled initial probability density $\rho_0 = (\rho_{00}, \dots, \rho_{0,N-1}) \in \mathbb{R}^N$, normalized such that $\sum_{i=1}^N \rho_{0i} = 1$
- Forecast times $\{t_i\}_{i=1}^{N'}$ in multiples of T
- Basic frequencies $\{\Omega_i\}_{i=1}^m$ and generating eigenfunctions $\{\zeta_i\}_{i=1}^m$ from Algorithm 2
- $-\,$ Spectral order parameter l
- Outputs
 - Forecast densities $\{\rho(t_i)\}_{i=1}^{N'}, \rho(t_i) \in \mathbb{R}^N$
 - Expectation values $\{\bar{f}(t_i)\}_{i=1}^{N'}, \bar{f}(t_i) \in \mathbb{R}^s$, of the observable
- Preparatory steps
 - 1. Repeat the preparatory steps of Algorithm 3.
 - 2. Compute the frequency $\omega_i = \sum_{j=1}^m q_j \Omega_j$ corresponding to each $k_i = (q_1, \ldots, q_m) \in K$.
- Execution steps
 - 1. Compute the expansion coefficient matrix $\hat{f} \in \mathbb{C}^{s \times n}$ of the observable s.t. $\hat{f} = f \operatorname{diag} wz^*$.
 - 2. Compute the expansion coefficients $\hat{\rho} = (\hat{\rho}_1, \dots, \hat{\rho}_n)$ of the initial density with $\hat{\rho} = \rho_0 \operatorname{diag} wz^*$; pre-multiply with the inverse Gramm matrix to form the coefficients $\tilde{\rho}_0 = G^{-1}\hat{\rho}$.
 - 3. For each forecast time t_i
 - (a) Advance the expansion coefficients of the density using $\tilde{\rho}_j(t_i) = e^{-i\omega_j t_i} \tilde{\rho}_j$. Arrange the result in a row vector $\tilde{\rho}(t_i) = (\tilde{\rho}_1(t_i), \dots, \tilde{\rho}_n(t_i)) \in \mathbb{C}^n$.
 - (b) Reconstruct the density $\rho(t_i)$ using $\rho(t_i) = \tilde{\rho}(t_i) z^{\top}$
 - (c) Compute the expectation value of the observable $\bar{f}(t_i) = \hat{f}\tilde{\rho}^{\dagger}(t_i)$.

Appendix B. Proof of Theorem 16

According to Theorem 5, the vector fields v_i are nowhere-vanishing and linearly independent. Therefore, to verify the desired expression for \bar{g} it suffices to show that $\bar{g}(v_i, v_j) = B_{ij}$. Indeed, using (11), (39), and Theorem 5, we find

$$\begin{split} \bar{g}(v_i, v_j) &= \lim_{s \to \infty} \frac{1}{s} \sum_{k=0}^{s-1} \langle F_* \hat{\varPhi}_{k*} v_i, F_* \hat{\varPhi}_{k*} v_j \rangle \\ &= \lim_{s \to \infty} \frac{1}{s} \sum_{k=0}^{s-1} \langle v_i (F \circ \hat{\varPhi}_k), \hat{v}_j (F \circ \hat{\varPhi}_k) \rangle \\ &= \lim_{s \to \infty} \frac{1}{s} \sum_{k=0}^{s-1} \left\langle v_i \left(\sum_p \hat{F}_p^* (\zeta_1^{-p_1} \cdots \zeta_m^{-p_m}) \circ \hat{\varPhi}_k \right), v_j \left(\sum_q \hat{F}_q (\zeta_1^{q_1} \cdots \zeta_m^{q_m}) \circ \hat{\varPhi}_k \right) \right\rangle \\ &= \lim_{s \to \infty} \frac{1}{s} \sum_{k=0}^{s-1} \left\langle v_i \left(\sum_p \hat{F}_p^* \zeta_1^{-p_1} \cdots \zeta_m^{-p_m} e^{-\sum_{l=1}^m \mathrm{i} k \Omega_l T p_l} \right), v_j \left(\sum_q \hat{F}_q \zeta_1^{q_1} \cdots \zeta_m^{q_m} e^{\sum_{n=1}^m \mathrm{i} k \Omega_n T q_n} \right) \right\rangle \\ &= \lim_{s \to \infty} \frac{1}{s} \sum_{k=0}^{s-1} \left\langle \left(\sum_p \hat{F}_p^* \Omega_l p_l \zeta_1^{-p_1} \cdots \zeta_m^{-p_m} e^{-\sum_{l=1}^m \mathrm{i} k \Omega_l T p_l} \right), \left(\sum_q \hat{F}_q \Omega_j q_j \zeta_1^{q_1} \cdots \zeta_m^{q_m} e^{\sum_{n=1}^m \mathrm{i} k \Omega_n T q_n} \right) \right\rangle \\ &= \sum_{p,q} \langle \hat{F}_p^*, \hat{F}_q \rangle \Omega_l \Omega_j p_l q_j \zeta_1^{q_1 - p_1} \cdots \zeta_m^{q_m - p_m} \left(\lim_{s \to \infty} \frac{1}{s} \sum_{k=0}^{s-1} e^{\sum_{l=1}^m \mathrm{i} k \Omega_l T (q_l - p_l)} \right) \end{split}$$

$$= \sum_{p,q} \langle \hat{F}_p^*, \hat{F}_q \rangle \Omega_i \Omega_j p_i q_j \zeta_1^{q_1-p_1} \cdots \zeta_m^{q_m-p_m} \delta_{q_1p_1} \cdots \delta_{q_mp_m}$$
$$= \sum_p \|\hat{F}_p\|^2 \Omega_i \Omega_j p_i p_j.$$

Note that the sum in the last step is absolutely summable due to the exponential decay of the Fourier coefficients \hat{F}_p of the C^{∞} function F, which allows us to interchange limits with respect to s and p, q. Also, we have used the result $v_i\left(\sum_k \hat{f}_k z_k\right) = \tilde{v}_i\left(\sum_p \hat{f}_k z_k\right) = \sum_p i\Omega_i k_i \hat{f}_k$, which holds for any $f = \sum_k f_k z_k \in C^{\infty}(M) \subset D(\tilde{v}_i)$ because the generators \tilde{v}_i (which are maximal skew-adjoint extensions of v_i ; see the text below Theorem 5) are closed. We have further made use of the relation $\lim_{s\to\infty} \frac{1}{s} \sum_{k=0}^{s-1} e^{\sum_{l=1}^m ik\Omega_l T(q_l-p_l)} = \delta_{q_1p_1}\cdots\delta_{q_mp_m}$, which follows by ergodicity of the discrete-time system $(M, \mathcal{B}, \mu, \hat{\Phi}_n)$ (which implies in turn that $\Omega_l T$ is irrational for all $l \in \{1, \ldots, m\}$). Similarly, we compute

$$\begin{split} B_{ij} &= \int_{M} g(v_{i}, v_{j}) \, d\mu \\ &= \int_{M} \langle F_{*} v_{i}, F_{*} v_{j} \rangle \, d\mu \\ &= \int_{M} \langle v_{i}(F), v_{j}(F) \rangle \, d\mu \\ &= \int_{M} \left\langle v_{i} \left(\sum_{p} \hat{F}_{p}^{*} \zeta_{1}^{-p_{1}} \cdots \zeta_{m}^{-p_{m}} \right), v_{j} \left(\sum_{q} \hat{F}_{q}^{*} \zeta_{1}^{q_{1}} \cdots \zeta_{m}^{q_{m}} \right) \right\rangle \, d\mu \\ &= \int_{M} \left\langle \left(\sum_{p} \hat{F}_{p}^{*} \Omega_{i} p_{i} \zeta_{1}^{-p_{1}} \cdots \zeta_{m}^{-p_{m}} \right), \left(\sum_{q} \hat{F}_{q}^{*} \Omega_{j} q_{j} \zeta_{1}^{q_{1}} \cdots \zeta_{m}^{q_{m}} \right) \right\rangle \, d\mu \\ &= \sum_{p,q} \langle \hat{F}_{p}^{*}, F_{q} \rangle \Omega_{i} \Omega_{j} p_{i} q_{i} \langle \zeta_{1}^{p_{1}} \cdots \zeta_{m}^{p_{m}}, \zeta_{1}^{q_{1}} \cdots \zeta_{m}^{q_{m}} \rangle \\ &= \sum_{p,q} \langle \hat{F}_{p}^{*}, F_{q} \rangle \Omega_{i} \Omega_{j} p_{i} q_{i} \delta_{p_{1}q_{1}} \cdots \delta_{p_{m}q_{m}} \\ &= \sum_{p,q} \| \hat{F}_{p} \|^{2} \Omega_{i} \Omega_{j} p_{i} p_{j}. \end{split}$$

We therefore have $\bar{g}(v_i, v_j) = B_{ij}$ as claimed above.

Next, to verify that $\Phi_{n,t*}$ is an isometry of \bar{g} as claimed in part (i) of the Theorem, it is sufficient to show that $\bar{g}(v_i|_a, v_j|_a) = \bar{g}(\Phi_{n,t*}v_i|_a, \Phi_{n,t*}v_j|_a)$ for all $i, j \in \{1, \ldots, m\}$ and $a \in M$. This can be confirmed using Theorem 5(iv), according to which

$$\bar{g}(\Phi_{n,t*}v_i|_a, \Phi_{n,t*}v_j|_a) = \bar{g}(v_i|_{\Phi_{n,t}(a)}, v_j|_{\Phi_{n,t}(a)})$$

$$= \sum_{k,l=1}^m B_{kl}(\beta_k(v_i))|_{\Phi_{n,t}(a)}(\beta_l(v_j))|_{\Phi_{n,t}(a)}$$

$$= B_{ij}$$

$$= \bar{g}(v_i|_a, v_j|_a).$$

Moreover, to show that \bar{g} is flat as stated in part (ii) we note that each v_i is a Killing vector field since it generates a one-parameter group of isometries $\Phi_{i,t}$, and therefore, by Theorem 5, $\{v_i\}_{i=1}^m$ is a set of mlinearly independent, mutually commuting, Killing vector fields. It is a standard result from differential geometry that whenever such vector fields exist in an open neighborhood of a point in M the metric is flat at that point, and the global flatness of \bar{g} follows from the fact that the v_i are globally defined on M.

Finally, we check that $\operatorname{dvol}_{\bar{g}}/d\mu$ is a constant as stated in part (iii) working in local coordinates $\{\theta^1,\ldots,\theta^m\}$ such that $v_i = \frac{\partial}{\partial\theta^i}$. In these coordinates $\bar{g}|_a$ has constant components $\bar{g}_{ij} = B_{ij}$ at every

 $a \in M$, and we have $\operatorname{dvol}_{\bar{g}}|_a = \sqrt{\operatorname{det} B} d\theta^1 \wedge \cdots \wedge d\theta^m$, where $B = [B_{ij}]$. Similarly, we can expand $d\mu|_a = \gamma(\theta) d\theta^1 \wedge \cdots d\theta^m$, where γ is a smooth positive function. Now, by Theorem 5(iii), the v_i have vanishing μ -divergence, and using the local-coordinate expression for the divergence in (18) we obtain $0 = \operatorname{div}_{\mu} v_i = \gamma^{-1} \partial \gamma / \partial \theta^i$. Thus, $(\operatorname{dvol}_{\bar{g}} / d\mu)|_a = \sqrt{\operatorname{det} B} / \gamma(\theta) = \Gamma$ is locally a constant, and since the v_i are smooth and defined at every point in M, $\operatorname{dvol}_{\bar{q}} / d\mu$ is also globally constant.

Appendix C. Treatment of i.i.d. noise through delay embeddings and diffusion maps

In this Appendix, we study the asymptotic properties of the procedure employed in Section 5.2 to remove the effects of i.i.d. observational noise from the diffusion eigenfunctions computed through Algorithm 1. In particular, we are interested in the behavior of diffusion maps at small kernel bandwidth ϵ , and in the limit of infinitely many delays s and a suitable scaling $N(s) \gg s$ of the number of samples N.

Theorem 22. Let f be an observable in $L^2(M, \mu)$ with the values $(f(a_{s-1}), \ldots, f(a_{N-1})) = \vec{f}$ on the sampled states $\{a_i\}_{i=s-1}^{N-1}$. Under the assumptions on the noise stated in Section 5.2 and for an ergodic dynamical system with a pure point spectrum and smooth Koopman eigenfunctions, for μ -a.e. starting state a_0 in the training data, a.s. with respect to the noise, and uniformly with respect to $a_i \in M$,

$$\lim_{\substack{s \to \infty \\ N(s)/s \to \infty}} (\tilde{P}\vec{f})_i = \mathcal{P}_{\epsilon}f(a_i) + O(\epsilon^2),$$

where \mathcal{P}_{ϵ} is the averaging operator on $L^2(M,\mu)$ constructed through (24) for the kernel in (41), and \tilde{P} is the corresponding Markov matrix constructed from the noisy data via (C.4).

To prove Theorem 22, note that the noise variables in delay embedding space are sequences $\Xi_i = (\xi_i, \xi_{i-1}, \ldots, \xi_{i-s+1})$ of the i.i.d. noise variables ξ_i , and for fixed i and $N(s) \gg s$, the fraction of indices j such that Ξ_i and Ξ_j have at least one overlapping element (which is O(s/N(s))) vanishes as $s \to \infty$. Thus, it suffices to consider the case |i-j| > s, where

$$\mathbb{E}(\|\Xi_i - \Xi_j\|^2) = \frac{1}{s} \sum_{k=0}^{s-1} \mathbb{E}(\|\xi_{i-k} - \xi_{j-k}\|^2) = \frac{1}{s} \sum_{k=0}^{s-1} (\mathbb{E}(\|\xi_{i-k}\|^2) + \mathbb{E}(\|\xi_{j-k}\|^2)) = 2R^2,$$

and we have used the facts that $\mathbb{E}(\xi_i) = 0$ and $\mathbb{E}(\|\xi_i\|^2) = R^2$. Similarly, writing $\tilde{X}_i - \tilde{X}_j = X_i - X_j + \Xi_i - \Xi_j$, it follows that the squared pairwise distances $\|\tilde{X}_i - \tilde{X}_j\|^2$ between the noisy data have the expectation

$$\mathbb{E}(\|\tilde{X}_i - \tilde{X}_j\|^2) = \|X_i - X_j\|^2 + \mathbb{E}(\|\Xi_i - \Xi_j\|^2) = \|X_i - X_j\|^2 + 2R^2.$$

Define now the fixed bandwidth kernel $\bar{K}_{\epsilon}(\tilde{X}_i, \tilde{X}_j) = e^{-\|\tilde{X}_i - \tilde{X}_j\|^2/\epsilon}$ and the normalized kernel

$$\kappa_{\epsilon}(\tilde{X}_i, \tilde{X}_j) = \frac{\bar{K}_{\epsilon}(\tilde{X}_i, \tilde{X}_j)}{(N(s) - s + 1)^{-1} \sum_{k,l=s-1}^{N(s)-1} \bar{K}_{\epsilon}(\tilde{X}_k, \tilde{X}_l)}.$$
(C.1)

Note that the sum in the denominator in (C.1) runs from s - 1 to N(s) - 1 (instead of 0 to N(s) - 1) since the first s - 1 samples \tilde{x}_i are used for delay embedding. We will use the kernel in (C.1) to estimate the sampling density $\sigma_s = d\mu/dvol_{g_s}$ of the invariant measure relative to the Riemannian measure at s delays via the quantity

$$\tau_{s,\epsilon}(\tilde{X}_i) = \frac{1}{(N(s) - s + 1)} \sum_{j=s-1}^{N(s)-1} \kappa_{\epsilon}(\tilde{X}_i, \tilde{X}_j).$$

Because $N(s) \gg s$, the contribution of the delay sequences \tilde{X}_j in the sum with overlapping samples with \tilde{X}_i vanishes as $N \to \infty$. Thus, we may compute $\lim_{s\to\infty} \tau_{s,\epsilon}(\tilde{X}_i)$ by formally assuming that \tilde{X}_i and \tilde{X}_j are non-overlapping. In particular, since the random variables ξ_i have finite moments up to order 4, $\|\xi_i\|^2$ have

finite variance and by the law of large numbers, as $s \to \infty$, $\|\Xi_i - \Xi_j\|^2$ converges almost surely to $2R^2$ in the non-overlapping case, and moreover

$$\bar{K}_{\epsilon}(\tilde{X}_i, \tilde{X}_j) \xrightarrow{\text{a.s.}} e^{-2R^2/\epsilon} \bar{K}_{\epsilon}(X_i, X_j), \tag{C.2}$$

where we used the fact that \bar{K}_{ϵ} is continuous and bounded. Hence, $\bar{K}_{\epsilon}(\tilde{X}_i, \tilde{X}_j)$ acquires a constant multiplicative bias $e^{-2R^2/\epsilon}$, but this bias appears in both the numerator and denominator in (C.1) and is therefore canceled. We therefore conclude from these arguments and the Birkhoff ergodic theorem that as $s \to \infty$ and $N(s) \gg s$,

$$\tau_{s,\epsilon}(\tilde{X}_i) \xrightarrow{\text{a.s.}} \bar{\tau}_{\epsilon}(X_i) = \lim_{s \to \infty} \int_M \kappa_{\epsilon}(F_s(a_i), F_s(a_j)) \, d\mu(a_j) = \lim_{s \to \infty} \frac{\int_M \bar{K}_{\epsilon}(F_s(a_i), F_s(a_j)) \, d\mu(a_j)}{\int_M \left(\int_M \bar{K}_{\epsilon}(F_s(a_k), F_s(a_l)) \, d\mu(a_k)\right) \, d\mu(a_l)},$$

where a_i the unique state in M underlying the noisy observation \tilde{X}_i (i.e., $\tilde{X}_i = X_i + \Xi_i$ with $X_i = F_s(a_i)$). Note that the cancellation of the multiplicative bias term $e^{-2R^2/\epsilon}$ would not have taken place had we used the variable-bandwidth kernel \tilde{K}_{ϵ} in Algorithm 1 for density estimation, as the bias would depend on i, j in that case.

Next, using asymptotics for Gaussian integrals on compact manifolds (e.g., [40, 47]) it can be shown that, uniformly with respect to $a_i \in M$,

$$\frac{1}{\epsilon^{m/2}} \int_M \bar{K}_\epsilon(F_s(a_i), F_s(a_j)) \, d\mu(a_j) = \frac{1}{\epsilon^{m/2}} \int_M \bar{K}_\epsilon(F_s(a_i), F_s(a_j)) \sigma_s(a_j) \operatorname{dvol}_{g_s}(a_j) \\ = c_s \sigma_s(a_i) + \sigma'_s(a_i) \epsilon + O(\epsilon^2),$$

where c_s is a constant that does not depend on ϵ , and σ'_s is a function that vanishes if g_s is flat. Indeed, according to Theorem 16, \bar{g} is flat and has uniform volume form relative to μ , so that $\lim_{s\to\infty} \sigma_s = 1/\Gamma$, $\lim_{s\to\infty} \sigma'_s = 0$, and

$$\bar{\tau}_{\epsilon}(X_i) = \lim_{s \to \infty} \frac{\sigma_s(a_i) + \sigma'_s(a_i)\epsilon + O(\epsilon^2)}{\int_M [(\sigma_s(a_l))^2 + \sigma_s(a_l)\sigma'_s(a_l)\epsilon] \operatorname{dvol}_{g_s}(a_l) + O(\epsilon^2)} = C^m + O(\epsilon^2), \quad (C.3)$$

where C is a positive constant. We therefore conclude that in the limit of large data and infinitely many delays $\tau_{\epsilon}(\tilde{X}_i)$ converges up to $O(\epsilon^2)$ to a constant on M. Since in this limit the sampling density relative to the Riemannian measure is also a constant, $\tau_{\epsilon}(\tilde{X}_i)$ provides an $O(\epsilon^2)$ estimate of the true sampling density up to a proportionality constant, which is of sufficient accuracy for the asymptotics in [52] to hold.

Consider now the diffusion maps normalization performed on the kernel K_{ϵ} in (41) for the noisy data. Following the approach described in Section 4.2, we normalize $K_{\epsilon}(\tilde{X}_i, \tilde{X}_j)$ to construct a Markov matrix \tilde{P} such that

$$\tilde{P}_{ij} = \frac{\tilde{H}_{ij}}{\sum_{k=s-1}^{N-1} \tilde{H}_{ij}}, \quad \tilde{H}_{ij} = \frac{K_{\epsilon}(\tilde{X}_i, \tilde{X}_j)}{\sum_{k=s-1}^{N-1} K_{\epsilon}(\tilde{X}_j, \tilde{X}_k)}.$$
(C.4)

Then, we use \tilde{P} to approximate the action $\mathcal{P}_{\epsilon}f$ of the averaging operator \mathcal{P}_{ϵ} associated with the kernel on the observable f through the matrix-vector product $\tilde{P}f$. By the same arguments used to derive (C.3), we can compute

$$\lim_{s \to \infty} (\tilde{P}\vec{f})_i = \lim_{s \to \infty} \frac{1}{N(s) - s + 1} \sum_{j=s+1}^{N(s)-1} \tilde{P}_{ij} f_j$$

treating the matrix elements P_{ij} as corresponding to non-overlapping sequences \tilde{X}_i, \tilde{X}_j in (C.4). In that case, by the law of large numbers and (C.3),

$$K_{\epsilon}(\tilde{X}_{i}, \tilde{X}_{j}) = \exp\left(-\frac{\|\tilde{X}_{i} - \tilde{X}_{j}\|^{2}}{\epsilon\tau_{s,\epsilon}^{-1/m}(\tilde{X}_{i})\tau_{s,\epsilon}^{-1/m}(\tilde{X}_{j})}\right) \xrightarrow{\text{a.s.}} \exp\left(-\frac{2R^{2}}{\epsilon(C^{2} + O(\epsilon^{2}))}\right) K_{\epsilon}(X_{i}, X_{j}).$$
52

Using this result together with the pointwise ergodic theorem to convert sums in (C.4) to integrals with respect to μ , we conclude that as $s \to \infty$, $N(s) \gg s$,

$$(\tilde{P}\vec{f})_i \xrightarrow{\text{a.s.}} \mathcal{P}_{\epsilon}f(a_i) + O(\epsilon^2).$$

proving the Theorem.

We therefore see that provided that sufficiently many delays are used, the effect of i.i.d. noise is to produce an $O(\epsilon^2)$ bias in the pointwise approximation of the action of \mathcal{P}_{ϵ} on functions. However, this bias is of the same order as the error in approximating $\Delta_{\bar{g}}$ through \mathcal{P}_{ϵ} (see (25)); that is, in the limit of infinitely many delays, $(I - \tilde{P}f_i)/\epsilon$ approximates $\Delta_{\bar{g}}f(a_i)$ at the same accuracy as $(I - \mathcal{P}_{\epsilon})f(a_i)/\epsilon$.

References

References

- [1] M. Budisić, R. Mohr, I. Mezić, Applied Koopmanism, Chaos 22 (2012) 047510. doi:10.1063/1.4772195.
- J. D. Farmer, J. J. Sidorowich, Predicting chaotic time series, Phys. Rev. Lett. 59 (8) (1987) 845-848. doi:10.1103/ PhysRevLett.59.845.
- [3] T. Sauer, Time series prediction by using delay coordinate embedding, in: A. S. Weigend, N. A. Gerhsenfeld (Eds.), Time Series Prediction: Forecasting the Future and Understanding the Past, Vol. 15 of SFI Studies in the Sciences of Complexity, Addison-Wesley, 1003, pp. 175–193.
- [4] D. Kugiumtzis, O. C. Lingjaerde, N. Christophersen, Regularized local linear prediction of chaotic time series, Phys. D. 112 (1998) 344–360. doi:10.1016/s0167-2789(97)00171-1.
- [5] D. S. Broomhead, D. Lowe, Multivariable functional interpolation and adaptive networks, Complex Systems 2 (1988) 321–355.
- [6] I. G. Kevrikedes, C. W. Gear, G. Hummer, Equation-free: The computer-aided analysis of complex multiscale systems, AIChE J. 50 (7) (2004) 1346–1355. doi:10.1002/aic.10106.
- [7] R. Talmon, R. R. Coifman, Empirical intrinsic geometry for nonlinear modeling and time series filtering, Proc. Natl. Acad. Sci. 110 (31) (2013) 12535–12540.
- [8] M. Maggioni, M. Crosskey, ATLAS: A geometric approach to learning high-dimensional stochastic systems near manifolds, Multiscale Model. Simul. 15 (1) (2017) 110–156. doi:10.1137/140970951.
- [9] I. Mezić, A. Banaszuk, Comparison of systems with complex behavior, Phys. D. 197 (2004) 101–133. doi:10.1016/j. physd.2004.06.015.
- [10] I. Mezić, Spectral properties of dynamical systems, model reduction and decompositions, Nonlinear Dyn. 41 (2005) 309– 325. doi:10.1007/s11071-005-2824-x.
- [11] I. Mezić, Analysis of fluid flows via spectral properties of the koopman operator, Annu. Rev. Fluid Mech. 45 (2013) 357-378. doi:10.1146/annurev-fluid-011212-140652.
- [12] P. J. Schmid, J. L. Sesterhenn, Dynamic mode decomposition of numerical and experimental data, in: Bull. Amer. Phys. Soc., 61st APS meeting, San Antonio, 2008, p. 208.
- [13] C. W. Rowley, I. Mezić, S. Bagheri, P. Schlatter, D. S. Henningson, Spectral analysis of nonlinear flows, J. Fluid Mech. 641 (2009) 115–127. doi:10.1017/s0022112009992059.
- [14] K. K. Chen, J. H. Tu, C. W. Rowley, Variants of dynamic mode decomposition: Boundary condition, Koopman, and Fourier analyses, J. Nonlinear Sci. 22 (6) (2012) 887–915. doi:10.1007/s00332-012-9130-9.
- [15] P. J. Schmid, Dynamic mode decomposition of numerical and experimental data, J. Fluid Mech. 656 (2010) 5–28. doi: 10.1017/S0022112010001217.
- [16] M. R. Jovanović, P. J. Schmid, J. W. Nichols, Sparsity-promoting dynamic mode decomposition, Phys. Fluids 26 (2014) 024103. doi:10.1063/1.4863670.
- [17] J. H. Tu, C. W. Rowley, C. M. Lucthenburg, S. L. Brunton, J. N. Kutz, On dynamic mode decomposition: Theory and applications, J. Comput. Dyn. 1 (2) (2014) 391-421. doi:10.3934/jcd.2014.1.391.
- [18] M. S. Hemati, C. W. Rowley, E. A. Deem, L. N. Cattafesta, De-biasing the dynamic mode decomposition for applied Koopman spectral analysis (2015). arXiv:1502.03854.
- [19] M. O. Williams, I. G. Kevrekidis, C. W. Rowley, A data-driven approximation of the Koopman operator: Extending dynamic mode decomposition, J. Nonlinear Sci. (2015). doi:10.1007/s00332-015-9258-5.
- [20] J. N. Kutz, X. Fu, S. L. Brunton, Multiresolution dynamic mode decomposition, SIAM J. Appl. Dyn. Sys. 15 (2) (2016) 713–735. doi:10.1137/15M1023543.
- [21] S. L. Brunton, B. W. Brunton, J. L. Proctor, E. Kaiser, J. N. Kutz, Chaos as an intermittently forced linear system, Nat. Commun. 8 (19). doi:10.1038/s41467-017-00030-8.
- [22] H. Arbabi, I. Mezić, Ergodic theory, dynamic mode decomposition and computation of spectral properties of the Koopman operator (2016). arXiv:1611.06664.
- [23] J. L. Proctor, S. L. Brunton, J. N. Kutz, Dynamic mode decomposition with control, SIAM J. Appl. Dyn. Sys. 15 (1) (2016) 142–161.

- [24] M. Budisić, I. Mezić, Geometry of the ergodic quotient reveals coherent structures in flows, Phys. D 241 (2012) 1255–1269. doi:10.1016/j.physd.2012.04.006.
- [25] M. Dellnitz, O. Junge, On the approximation of complicated dynamical behavior, SIAM J. Numer. Anal. 36 (1999) 491. doi:10.1137/S0036142996313002.
- [26] M. Dellnitz, G. Froyland, On the isolated spectrum of the PerronFrobenius operator, Nonlinearity (2000) 1171–1188doi: 10.1088/0951-7715/13/4/310.
- [27] G. Froyland, M. Dellnitz, Detecting and locating near-optimal invariant sets and cycles, SIAM J. Sci. Comput. 24 (6) (2003) 1839–1863. doi:10.1137/S106482750238911X.
- [28] G. Froyland, On Ulam approximation of the isolated spectrum and eigenfunctions of hyperbolic maps, Discrete Cont. Dyn. S. 17 (3) (2007) 671–689. doi:10.3934/dcds.2007.17.671.
- [29] G. Froyland, Unwrapping eigenfunctions to discover the geometry of almost-invariant sets in hyperbolic maps, Phys. D. 237 (2008) 840–853. doi:10.1016/j.physd.2007.11.004.
- [30] G. Froyland, C. González-Tokman, A. Quas, Detecting isolated spectrum of transfer and Koopman operators with Fourier analytic tools, J. Comput. Dyn. 1 (2) (2014) 249–278. doi:10.3934/jcd.2014.1.249.
- [31] G. Froyland, Statistically optimal almost-invariant sets, Phys. D. 200 (2005) 205-219. doi:10.1016/j.physd.2004.11.008.
 [32] G. Froland, K. Padberg, Almost-invariant sets and invariant manifolds Connecting probabilistic and geometric descriptions of coherent structures in flows, Phys. D 238 (2009) 1507-1523. doi:10.1016/j.physd.2009.03.002.
- [33] G. Froyland, N. Santitissadeekorn, A. Monahan, Transport in time-dependent dynamical systems: Finite-time coherent sets, Chaos 20 (2010) 0431116. doi:10.1063/1.3502450.
- [34] G. Froyland, S. Lloyd, N. Santitissadeekorn, Coherent sets for nonautonomous dynamical systems, Phys. D 239 (2010) 1527–1541. doi:doi:10.1016/j.physd.2010.03.009.
- [35] C. Schütte, W. Huisinga, P. Deuflhard, Transfer operator approach to conformational dynamics in biomo; lecular systems, in: B. Fiedler (Ed.), Ergodic Theory, Analysis, and Efficient Simulation of Dynamical Systems, Springer-Verlag, Berlin Heidelberg, 2001, pp. 191–223.
- [36] G. Froyland, G. A. Gottwald, A. Hammerlindl, A computational method to extract macroscopic variables and their dynamics in multiscale systems, SIAM J. Appl. Dyn. Sys. 13 (4) (2014) 1816–1846. doi:10.1137/130943637.
- [37] T. Berry, D. Giannakis, J. Harlim, Nonparametric forecasting of low-dimensional dynamical systems, Phys. Rev. E. 91 (2015) 032915. doi:10.1103/PhysRevE.91.032915.
- [38] B. O. Koopman, Hamiltonian systems and transformation in Hilbert space, Proc. Natl. Acad. Sci. 17 (5) (1931) 315–318.
- [39] D. Ruelle, Statistical mechanics of a one-dimensional lattice gas, Comm. Math. Phys. 9 (4) (1968) 267–278.
- [40] R. R. Coifman, S. Lafon, Diffusion maps, Appl. Comput. Harmon. Anal. 21 (2006) 5–30. doi:10.1016/j.acha.2006.04.
 006.
- [41] S. M. Ulam, Problems in Modern Mathematics, Dover Publications, Mineola, 1964.
- [42] N. Aubry, R. Guyonnet, R. Lima, Spatiotemporal analysis of complex signals: Theory and applications, J. Stat. Phys. 64 (1991) 683-739. doi:10.1007/bf01048312.
- [43] P. Holmes, J. L. Lumley, G. Berkooz, Turbulence, Coherent Structures, Dynamical Systems and Symmetry, Cambridge University Press, Cambridge, 1996.
- [44] A. Singer, R. R. Coifman, Non-linear independent component analysis with diffusion maps, J. Appl. Compute. Harmon. Anal. 25 (2008) 226–239. doi:10.1016/j.acha.2007.11.001.
- [45] T. Berry, R. Cressman, Z. Gregurić-Ferenček, T. Sauer, Time-scale separation from diffusion-mapped delay coordinates, SIAM J. Appl. Dyn. Sys. 12 (2013) 618–649. doi:10.1137/12088183x.

[46] D. Giannakis, Dynamics-adapted cone kernels, SIAM J. Appl. Dyn. Sys. 14 (2) (2015) 556–608. doi:10.1137/140954544.

- [47] T. Berry, T. Sauer, Local kernels and the geometric structure of data, J. Appl. Comput. Harmon. Anal. 40 (3) (2016) 439–469. doi:10.1016/j.acha.2015.03.002.
- [48] C. J. Dsilva, R. Talmon, C. W. Gear, R. R. Coifman, I. G. Kevrekidis, Data-driven reduction for a class of multiscale fast-slow stochastic dynamical systems, SIAM J. Appl. Dyn. Sys. 15 (3) (2016) 1327–1351. doi:10.1137/151004896.
- [49] O. Yair, R. Talmon, R. R. Coifman, I. G. Kevrekidis, No equations, no parameters, no variables: Data, and the reconstruction of normal forms by learning informed observation geometries (2016). arXiv:1612.03195.
- [50] I. P. Kornfeld, Y. G. Sinai, Basic notions of ergodic theory and examples, in: Y. G. Sinai (Ed.), Dynamical Systems, Ergodic Theory and Applications, 2nd Edition, Vol. 100 of Encyclopedia of Mathematical Sciences, Springer, Berlin, 2000, pp. 2–30.
- [51] B. Hasselblatt, A. Katok, Principal structures, in: B. Hasselblatt, A. Katok (Eds.), Handbook of Dynamical Systems, Vol. 1A, North-Holland, Amsterdam, 2002, Ch. 1, pp. 1–203.
- [52] T. Berry, J. Harlim, Variable bandwidth diffusion kernels, J. Appl. Comput. Harmon. Anal. 40 (1) (2015) 68-96. doi: 10.1016/j.acha.2015.01.001.
- [53] N. H. Packard, et al., Geometry from a time series, Phys. Rev. Lett. 45 (1980) 712-716. doi:10.1103/physrevlett.45.712.
- [54] F. Takens, Detecting strange attractors in turbulence, in: Dynamical Systems and Turbulence, Vol. 898 of Lecture Notes in Mathematics, Springer, Berlin, 1981, pp. 366–381. doi:10.1007/bfb0091924.
- [55] T. Sauer, J. A. Yorke, M. Casdagli, Embedology, J. Stat. Phys. 65 (3-4) (1991) 579-616. doi:10.1007/bf01053745.
- [56] J. C. Robinson, A topological delay embedding theorem for infi- nite-dimensional dynamical systems, Nonlinearity 18 (5) (2005) 2135–2143. doi:dx.doi.org/10.1088/0951-7715/18/5/013.
- [57] E. R. Deyle, G. Sugihara, Generalized theorems for nonlinear state space reconstruction, PLoS ONE 6 (3) (2011) e18295. doi:10.1371/journal.pone.0018295.
- [58] B. Fayad, Analytic mixing reparametrizations of irrational flows, Ergod. Th. & Dynam. Sys. 22 (2002) 437–468. doi: 10.1017/s0143385702000214.

- [59] J. C. Oxtoby, Stepanoff flows on the torus, Proc. Amer. Math. Soc. 4 (1953) 982–987.
- [60] D. Giannakis, J. Slawinska, Z. Zhao, Spatiotemporal feature extraction with data-driven Koopman operators, J. Mach. Learn. Res. Proceedings 44 (2015) 103–115.
- [61] J. Slawinska, D. Giannakis, Spatiotemporal pattern extraction with data-driven Koopman operators for convectively coupled equatorial waves, in: A. Banerjee, W. Ding, J. Dy, V. Lyubchich, A. Rhines (Eds.), Proceedings of the 6th International Workshop on Climate Informatics, Boulder, Colorado, 2016, pp. 49–52. doi:10.5065/D6K072N6.
- [62] D. Giannakis, A. J. Majda, Nonlinear Laplacian spectral analysis for time series with intermittency and low-frequency variability, Proc. Natl. Acad. Sci. 109 (7) (2012) 2222–2227. doi:10.1073/pnas.1118984109.
- [63] A. Katok, J.-P. Thouvenot, Spectral properties and combinatorial constructions in ergodic theory, in: B. Hasselblatt, A. Katok (Eds.), Handbook of Dynamical Systems, Vol. 1B, North-Holland, Amsterdam, 2006, Ch. 11, pp. 649–743.
- [64] P. Walters, An Introduction to Ergodic Theory, Vol. 79 of Graduate Texts in Mathematics, Springer-Verlag, New York, 1981.
- [65] Y. G. Sinai (Ed.), Dynamical Systems, Ergodic Theory and Applications, 2nd Edition, Vol. 100 of Encyclopedia of Mathematical Sciences, Springer, Berlin, 2000.
- [66] T. Eisner, B. Farkas, M. Haase, R. Nagel, Operator Theoretic Aspects of Ergodic Theory, Vol. 272 of Graduate Texts in Mathematics, Springer, 2015.
- [67] A. F. M. ter Elst, M. Lemańczyk, On one-parameter Koopman groups, Ergodic Theory Dyn. Syst. 37 (2017) 1–22. doi:10.1017/etds.2015.111.
- [68] D. V. Anosov, A. B. Katok, New examples in smooth ergodic theory. Ergodic diffeomorphisms, Trans. Moscow Math. Soc. 23 (1970) 1–35.
- [69] M. Belkin, P. Niyogi, Laplacian eigenmaps for dimensionality reduction and data representation, Neural Comput. 15 (2003) 1373–1396. doi:10.1162/089976603321780317.
- [70] U. von Luxburg, O. Bousquet, M. Belkin, On the convergence of spectral clustering on random samples: The normalized case, in: 17th Annual Conference on Learning Theory, COLT 2004, Springer, 2004, pp. 457–471. doi: 10.1007/978-3-540-27819-1_32.
- [71] A. Singer, From graph to manifold Laplacian: The convergence rate, J. Appl. Comput. Harmon. Anal. 21 (2006) 128–134. doi:10.1016/j.acha.2006.03.004.
- [72] M. Belkin, P. Niyogi, Convergence of Laplacian eigenmaps, in: Advances in Neural Information Processing Systems, MIT Press, 2007, pp. 129–136.
- [73] U. von Luxburg, M. Belkin, O. Bousquet, Consitency of spectral clustering, Ann. Stat. 26 (2) (2008) 555–586. doi: 10.1214/009053607000000640.
- [74] T. Berry, T. Sauer, Consistent manifold representation for topological data analysis (2016). arXiv:1606.02353.
- [75] M. Hein, J.-Y. Audibert, U. von Luxburg, From graphs to manifolds—weak and strong pointwise consistency of graph Laplacians, in: Learning Theory, Vol. 3559 of Lecture Notes in Computer Science, Springer, Berlin, 2005, pp. 470–485. doi:10.1007/11503415_32.
- [76] P. W. Jones, M. Maggioni, R. Schul, Manifold parametrizations by eigenfunctions of the Laplacian and heat kernels, Proc. Natl. Acad. Sci. 105 (2008) 1803.
- [77] J. Portegies, Embeddings of Riemannian manifolds with heat kernels and eigenfunctions (2014). arXiv:1311.7568.
- [78] R. R. Coifman, S. Lafon, Geometric harmonics: A novel tool for multiscale out-of-sample extension of empirical functions, Appl. Comput. Harmon. Anal. 21 (2006) 31–52. doi:j.acha.2005.07.005.
- [79] N. Rabin, R. R. Coifman, Heterogeneous datasets representation and learning using diffusion maps and Laplacian pyramids, in: 12th SIAM International Conference on Data Mining, 2012, pp. 189–199. doi:10.1137/1.9781611972825.17.
- [80] Z. Zhao, D. Giannakis, Analog forecasting with dynamics-adapted kernels, Nonlinearity 29 (2016) 2888–2939. doi: 10.1088/0951-7715/29/9/2888.
- [81] R. R. Coifman, Y. Shkolnisky, F. J. Sigworth, A. Singer, Graph Laplacian tomography from unknown random projections, IEEE Trans. Image Process. 17 (10) (2008) 1891–1899. doi:10.1109/tip.2008.2002305.
- [82] M. Hein, J.-Y. Audibert, Intrinsic dimensionality estimation of submanifolds in Euclidean space, in: Proceedings of the 22nd International Conference on Machine Learning (ICML), 2005, pp. 289–296.
- [83] A. V. Little, J. Lee, Y.-M. Jung, M. Maggioni, Estimation of intrinsic dimensionality of samples from noisy low-dimensional manifolds in high dimensions with multiscale SVD, in: Proceedings of the 15th IEEE/SPWorkshop on Statistical Signal Processing, 2009, pp. 85–88. doi:10.1109/SSP.2009.5278634.
- [84] I. Babuška, J. Osborn, Eigenvalue problems, in: P. G. Ciarlet, J. L. Lions (Eds.), Finite Element Methods (Part 1), Vol. II of Handbook of Numerical Analysis, North-Holland, Amsterdam, 1991, pp. 641–787.
- [85] J. M. Melenk, L. P. Kirchner, C. Schwab, Spectral Galerkin discretization for hydrodynamic stability problems, Computing 65 (2000) 97–118. doi:10.1007/s006070070014.
- [86] D. Giannakis, P. F. Fischer, R. Rosner, A spectral Galerkin method for the coupled Orr-Sommerfeld and induction equations for free-surface MHD, J. Comput. Phys. 228 (4) (2009) 1188–1233. doi:10.1016/j.jcp.2008.10.016.
- [87] B. Franke, Integral inequalities for the fundamental solutions of diffusions on manifolds with divergence-free drift, Math.
 Z. 246 (2004) 373–403. doi:10.1007/s00209-003-0604-1.
- [88] P. Constantin, A. Kiselev, L. Ryzhik, A. Zlatoš, Diffusion and mixing in fluid flow, Ann. Math. 168 (2008) 643-674. URL http://www.jstor.org/stable/40345422
- [89] B. Franke, C.-R. Hwang, H.-M. Pai, S. Sheu, The behavior of the spectral gap under growing drift, Trans. Amer. Math. Soc. 362 (3) (2010) 1325–1350. doi:10.1090/s0002-9947-09-04939-3.
- [90] V. I. Oseledets, A multiplicative ergodic theorem, Trans. Moscow Math. Soc. 19 (1968) 197–231.
- [91] L. Arnold, Random Dynamical Systems, Springer Monographs in Mathematics, Springer-Verlag, Berlin, 1998.

- [92] J. Slawinska, D. Giannakis, Indo-Pacific variability on seasonal to multidecadal time scales. Part I: Intrinsic SST modes in models and observations, J. Climate 30 (14) (2017) 5265–5294. doi:10.1175/JCLI-D-16-0176.1.
- [93] R. Fung, A. M. Hanna, O. Vendrell, S. Ramakrishna, T. Seideman, R. Santra, A. Ourmazd, Dynamics from noisy data with extreme timing uncertainty, Nature 532 (2016) 471–475. doi:10.1038/nature17627.
- [94] A. V. Kočergin, Time changes in flows and mixing, Math. USSR Izv. 7 (6) (1973) 1273-1294. doi:10.1070/ IM1973v007n06ABEH002087.
- [95] H. Fujita, T. Suzuki, Evolution problems, in: P. G. Ciarlet, J. L. Lions (Eds.), Finite Element Methods (Part 1), Vol. II of Handbook of Numerical Analysis, North-Holland, Amsterdam, 1991, pp. 789–923.
- [96] R. R. Coifman, M. Maggioni, Diffusion wavelets, Appl. Comput. Harmon. Anal. 21 (1) (2006) 53-94. doi:10.1016/j. acha.2006.04.004.
- [97] W. K. Allard, G. Chen, M. Maggioni, Multi-scale geometric methods for data sets II: Geometric multi-resolution analysis, Appl. Comput. Harmon. Anal. 32 (3) (2012) 435–462. doi:10.1016/j.acha.2011.08.001.