# The unstable CO<sub>2</sub> feedback cycle on ocean planets

Printed 14 July 2015

D. Kitzmann, <sup>1\*</sup> Y. Alibert, <sup>1</sup>† M. Godolt, <sup>2</sup> J. L. Grenfell, <sup>2</sup> K. Heng, <sup>1</sup> A. B. C. Patzer, <sup>3</sup> H. Rauer, <sup>2,3</sup> B. Stracke, <sup>2</sup> P. von Paris <sup>4,5</sup> Physikalisches Institut & Center for Space and Habitability, Universität Bern, 3012 Bern, Switzerland

- <sup>2</sup> Institut für Planetenforschung, Deutsches Zentrum für Luft- und Raumfahrt (DLR), 12489 Berlin, Germany
- <sup>3</sup> Zentrum für Astronomie und Astrophysik, Technische Universität Berlin, 10623 Berlin, Germany
- <sup>4</sup> Univ. Bordeaux, LAB, UMR 5804, F-33270, Floirac, France
- <sup>5</sup> CNRS, LAB, UMR 5804, F-33270, Floirac, France

14 July 2015

#### ABSTRACT

Ocean planets are volatile rich planets, not present in our Solar System, which are thought to be dominated by deep, global oceans. This results in the formation of high-pressure water ice, separating the planetary crust from the liquid ocean and, thus, also from the atmosphere. Therefore, instead of a carbonate-silicate cycle like on the Earth, the atmospheric carbon dioxide concentration is governed by the capability of the ocean to dissolve carbon dioxide  $(CO_2)$ .

In our study, we focus on the CO<sub>2</sub> cycle between the atmosphere and the ocean which determines the atmospheric CO<sub>2</sub> content. The atmospheric amount of CO<sub>2</sub> is a fundamental quantity for assessing the potential habitability of the planet's surface because of its strong greenhouse effect, which determines the planetary surface temperature to a large degree. In contrast to the stabilising carbonate-silicate cycle regulating the long-term CO<sub>2</sub> inventory of the Earth atmosphere, we find that the CO<sub>2</sub> cycle feedback on ocean planets is negative and has strong destabilising effects on the planetary climate. By using a chemistry model for oceanic CO<sub>2</sub> dissolution and an atmospheric model for exoplanets, we show that the CO<sub>2</sub> feedback cycle can severely limit the extension of the habitable zone for ocean planets.

**Key words:** astrobiology, planets and satellites: atmospheres, planets and satellites: terrestrial planets, planets and satellites: oceans

#### INTRODUCTION

The question of habitability for exoplanets is usually linked to the concept of the so called habitable zone (HZ), i.e. the range of orbital distances around a host star, where a rocky/terrestrial planet can in principle maintain liquid water on its surface over an extended period of time. Liquid water is - to our current knowledge - one of the most important requirement for life as we know it (e.g. Lammer et al. 2009). However, the classical HZ as introduced by Kasting et al. (1993) is strictly defined for an Earth-like planet, i.e. for a planet with a partially rocky surface, a water content of one Earth ocean, plate tectonics, and with all the geological cycles (in particular, the carbonate-silicate cycle) as on Earth. Given the diversity of the already known exoplanets, it is highly unlikely that the majority of the low-mass planets are entirely Earth-like and can be described within the concept of the classical HZ.

One particular, highly interesting class of exoplanets are ocean planets (or waterworlds), i.e. planets with a much higher water content than Earth. Several candidates for massive water-rich planets have already been found. Due to their small orbital distances, none of these can be considered to be a potential habitable planet, though. The most well-studied example so far is the transiting super-Earth GJ1214 b (Charbonneau et al. 2009). Its mean density derived from observations suggests that roughly half the planet's bulk composition could be made of water. In general, the larger radii of ocean planets compared to more rocky planets of equal mass (Léger et al. 2004; Alibert 2014), would make them very interesting targets for planet detection and characterization with, for example, CHEOPS (CHaracterising ExO-Planet Satellite, Fortier et al. 2014), TESS (Transiting Ex-

<sup>\*</sup> daniel.kitzmann@csh.unibe.ch

On leave from CNRS, Observatoire de Besançon, 41 avenue de

oplanet Survey Satellite, Ricker et al. 2014), PLATO (Planetary Transits and Oscillations of stars, Rauer et al. 2014), or the JWST (James Webb Space Telescope, Gardner et al. 2006). Being completely covered by a deep water envelope, they fall within the apparent gap between terrestrial planets with a (partially) rocky surface and the gas giant planets with a high amount of hydrogen and helium.

In this study we focus on the potential habitability of low-mass deep ocean planets. First considered by Léger et al. (2004), these types of planets would form beyond the ice line within a protoplanetary disk, where they collect a large fraction of water as well as other volatiles as ices and later migrate inwards into the habitable zone (Kuchner 2003). These considerations are supported by the results from planetary formation models, where migrated terrestrial low-mass planets with a large water inventory (> 100 Earth oceans) located in the classically defined habitable zone (HZ) are a very common result (Alibert 2014; Alibert et al. 2013; Thiabaud et al. 2014).

Studies on the internal structure of such planets by Léger et al. (2004) and Alibert (2014) suggest that they will have ocean depths in excess of 100 km, which makes the presence of a continental landmass highly unlikely. Categorized as Class IV habitats by Lammer et al. (2009) these planets can offer one of the most important requirements for life: liquid water. Of course, such a large reservoir of water (H<sub>2</sub>O) also influences climate processes. One important consequence is, for example, the formation of highpressure water ice (ice phases VI and VII) at the bottom of the ocean, which prevents the immediate contact of the planetary crust with the liquid ocean. Thus, the well-known carbonate-silicate cycle (Walker et al. 1981; Kasting et al. 1993) is unable to operate as a long-term climate stabilisation mechanism regulating the atmospheric carbon dioxide content. Abbot et al. (2012) also showed that below a landmass fraction of one percent, the usual seafloor weathering, which is an important part of the carbonate-silicate cycle, becomes inoperative, such that the stabilising weatheringclimate feedback on ocean planets does not work even if the liquid ocean is still in contact with the planetary crust.

Since the ocean planet originates from beyond the ice line in the protoplanetary disk, the total amount of CO<sub>2</sub> accumulated during its formation is also thought to be much higher than the Earths inventory (see e.g. Léger et al. (2004), Alibert (2014), or Marboeuf et al. (2014)). As discussed in Léger et al. (2004), the CO<sub>2</sub> amount present above the highpressure water ice layer may, however, be strongly limited by gravitational sequestration during the planetary formation (i.e. most of the CO<sub>2</sub> is trapped below the water ice layer), clathrate formation, or atmospheric loss. In case of negligible atmospheric loss processes of CO<sub>2</sub> or very inefficient formation of CO<sub>2</sub>-H<sub>2</sub>O clathrates, the total (initial) inventory of CO<sub>2</sub> present in the ocean and the atmosphere remains constant over time, because CO<sub>2</sub> cannot interact with the planetary interior via subduction or outgassing. Then, the partial pressure of CO<sub>2</sub> in the atmosphere is purely determined by its partial dissolution in the liquid ocean.

Note that the occurrence of convection and plate tectonics within the ice mantle is quite uncertain. Studies by Fu et al. (2010) or Levi et al. (2014) suggest the possibility of ice mantle convection on ocean planets under certain conditions. Convection depends on details like the temperature

profile within the ice mantle, the planet's interior heat loss over time, or the viscosity of the high-pressure ice phases. Given the uncertainties in, for example, the experimental data of the ice viscosity or the detailed evolution of the planetary interior, it is currently not possible to constrain the occurrence of a convective ice mantle over the lifetime of the planet. Additionally, it was shown by Levi et al. (2014) that methane (CH<sub>4</sub>) could be transported through the convective ice mantle in the form of clathrates. To our knowledge, no theoretical or experimental data are available on clathrate formation for  $CO_2$  under the conditions encountered on an ocean planet. Assuming an efficient transport of carbon dioxide clathrates through the convective ice mantle would, in principle, connect the oceanic and atmospheric CO<sub>2</sub> with the CO<sub>2</sub> reservoir below the ice mantle. It is a priori not clear, if such a connection would work as a long-term stabilisation (as on Earth) or would even further enhance the CO<sub>2</sub> effect discussed in this study. Due to these uncertainties, we assume that no transport of  $CO_2$  through the ice mantle occurs on the ocean planets in our study.

In this study we investigate the interaction of the ocean with the atmospheric CO<sub>2</sub>. We present a potentially unstable CO<sub>2</sub> cycle which, unlike the carbonate-silicate-cycle on Earth, acts as a destabilising climate feedback and might limit the overall habitability of an ocean planet. Oceanic dissolution of CO<sub>2</sub> is also a well known effect in Earth climatology. The oceanic water of Earth has an overall  $CO_2$  content of about two bar (Pierrehumbert 2010), which is much more than its actual corresponding atmospheric partial pressure of roughly  $10^{-4}$  bar. The increased anthropogenic release of CO<sub>2</sub> into the atmosphere results in an ocean acidification which will considerably lower the pH value of the Earth ocean within the next centuries (Caldeira & Wickett 2003). While this will have a strong effect on the maritime biosphere in the near future, the overall impact on the atmosphere and surface temperature is limited to a few degree kelvin because of the small size of the Earth oceans (compared to ocean planets) and the long-term stabilisation via the carbonate-silicate cycle.

While ocean planets can in principle be more massive, we limit our present study to planets with the mass and radius of the Earth, orbiting a Sun-like star, as first example. Otherwise, we would need additional assumptions on the bulk composition and internal structure of the ocean planet to derive a corresponding mass-radius relationship. This, however, is not the topic of this study which focusses on the impact of the temperature-dependent dissolution of  $\mathrm{CO}_2$  in the ocean on the planetary habitability. The results of this study are also directly applicable to ocean planets with higher masses and radii, though. We assume that any initially accumulated hydrogen and helium is already lost, which is a reasonable assumption for low-mass planets (Alibert 2014; Lammer et al. 2008).

The details of the model for the oceanic  $\mathrm{CO}_2$  dissolution are described in Sect. 2. In Sect. 3 we discuss the atmospheric model and employ it to study the habitability of ocean planets

**Table 1.** Simon-Glatzel equation parameters for the melting curves of water ices.

Ice	Triple point parameters		Power-law parameters	
phase	$p_0 \text{ (MPa)}$	$T_0$ (K)	a (MPa)	<i>c</i>
${\rm Ice}~{\rm VI^1}$	618.4	272.73	661.4	4.69
$Ice VII^2$	2216	355	534	5.22

 $<sup>^1</sup>$  Choukroun & Grasset (2007)  $^2$  Alibert (2014)

# ${\bf 2}\quad {\bf OCEANIC}\ {\bf CO_2}\ {\bf DISSOLUTION}$

Both the amount of liquid ocean water (i.e. the size of the global ocean) as well as the dissolved  $\mathrm{CO}_2$  within the ocean (and thus also the atmospheric  $\mathrm{CO}_2$  content) are in general a function of temperature. Thus, we derive the size of the liquid ocean and describe the chemistry for the dissolution of  $\mathrm{CO}_2$  in ocean water in this section. We thereby do not account for loss processes of atmospheric  $\mathrm{CO}_2$  to space or for the potential formation of  $\mathrm{CO}_2$ -H<sub>2</sub>O clathrates as both of them are hard to quantify without more additional assumptions.

#### 2.1 Ocean mass

In the following, we assume that the ocean is isothermal with a temperature equal to the temperature at the ocean's surface to study the lower limit of the  $\mathrm{CO}_2$  feedback impact on the atmospheres of low-mass ocean planets. This assumption results in the smallest possible ocean size. If, for example, an adiabatic temperature profile had instead been adopted (Léger et al. 2004), the ocean would have been larger and able to store a larger quantity of  $\mathrm{CO}_2$ . This on the other hand would amplify the proposed  $\mathrm{CO}_2$  feedback mechanism as discussed below.

Assuming an isothermal ocean, its maximal mass is constrained by the maximum pressure of liquid water, given by the temperature and pressure-dependent melting curves of water ice phases VI and VII. This maximum pressure p is described as a function of temperature T by the empirically derived Simon-Glatzel equation (Simon & Glatzel 1929)

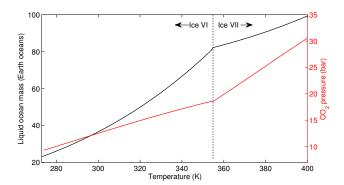
$$p = p_0 + a\left(\left(\frac{T}{T_0}\right)^c - 1\right) \tag{1}$$

where  $p_0$  and  $T_0$  are reference values (usually the corresponding triple points) and a and c are power-law parameters obtained from experimental data. The corresponding parameters for the equation are summarised in Table 1 and have been adopted from Alibert (2014) for ice phase VII and from Choukroun & Grasset (2007) for ice VI.

The ocean mass is shown in Fig. 1 as a function of (isothermal) temperature. It varies considerably from about 25 to 100 Earth oceans between 273 K and 400 K. Thus, at low temperatures, less liquid water is available to dissolve the atmospheric  $\rm CO_2$ .

# ${\bf 2.2 \quad CO_2 \ dissolution \ model}$

Following the description of Pierrehumbert (2010), we derive the atmospheric  $\mathrm{CO}_2$  content by taking into account the dissolution of  $\mathrm{CO}_2$  within the ocean. In equilibrium, the



**Figure 1.** Mass of the liquid ocean and total atmospheric  $\mathrm{CO}_2$  pressure as a function of isothermal ocean temperature. The atmospheric  $\mathrm{CO}_2$  partial pressure (red line) is shown for a total  $\mathrm{CO}_2$  inventory of  $10^{21}$  kg and  $10^{18}$  kg of  $\mathrm{N}_2$ . The vertical dotted line indicates the boundary between the formation of the ice phases VI and VII at the oceans bottom.

atmospheric partial pressure of  $\mathrm{CO}_2(\mathrm{g})$ ,  $p_{\mathrm{CO}_2(\mathrm{g})}$ , and the concentration of  $\mathrm{CO}_2(\mathrm{aq})$  dissolved in the ocean  $(c_{\mathrm{CO}_2(\mathrm{aq})})$  are linked by Henry's law

$$p_{\mathrm{CO}_{2}(\mathrm{g})} = K_{H}(T) \cdot c_{\mathrm{CO}_{2}(\mathrm{aq})} \tag{2}$$

with the temperature-dependent Henry's law constant  $K_H(T)$ . Additional reactions occurring within the ocean convert the dissolved  $CO_2(aq)$  into hydrogen carbonate  $(HCO_3^-)$  and carbonate  $(CO_3^{2-})$ 

$$CO_2(aq) + H_2O(l) \Longrightarrow HCO_3^-(aq) + H^+(aq)$$
, (3)

$$HCO_3^-(aq) \rightleftharpoons CO_3^{2-}(aq) + H^+(aq)$$
. (4)

The hydrogen ion H<sup>+</sup> is additionally linked to the hydroxide ion OH<sup>-</sup> via the dissociation reaction of water

$$H_2O(1) \rightleftharpoons H^+(aq) + OH^-(aq)$$
. (5)

Assuming chemical equilibrium, we solve this system under the constraint of charge balance

$$[H^{+}] = [HCO_{3}^{-}] + 2[CO_{3}^{2-}] + [OH^{-}]$$
 (6)

by using a Newton-Raphson method, iterating the mole concentration  $[H^+]$ . Rate constants for the chemical reactions and Henry's law have been taken from Pierrehumbert (2010). The temperature dependence of the reaction rates are described via the Arrhenius equation. The rate coefficients used here are defined for an Earth-like oceanic salinity of 30%. The salinity can have a large effect on the rates of the reactions 3 and 4. Tests with low-salinity rate constants (taken from the supplementary material of Pierrehumbert (2010)) indicate, that our results are mostly insensitive to the oceanic salinity. In the cases studied in this paper, most of the carbon is stored as dissolved  $\mathrm{CO}_2$  in the ocean, such that the reactions 3 and 4 are only of minor importance.

Note that  $[H^+]$ , when expressed in units of moles per litre, is associated with the pH value of the ocean via

$$pH_{ocean} = -\log_{10} \left[ H^+ \right] . \tag{7}$$

Given a total  $CO_2$  mass inventory  $m_{CO_{2,tot}}$ , a second Newton-Raphson method is applied to find the atmospheric mass of  $CO_2$  ( $m_{CO_2(g)}$ ) for which the conservation of mass

$$m_{\rm CO_{2,tot}} = m_{\rm CO_{2}(g)} + m_{\rm CO_{2}(aq)}$$
 (8)

# 4 D. Kitzmann et al.

is achieved, where  $m_{\rm CO_2(aq)}$  is determined by the chemical system described above as a function of  $p_{\rm CO_2(g)}$ . Atmospheric mass and partial pressure of  $\rm CO_2(g)$  are related via the condition of hydrostatic equilibrium.

We do not consider the presence of positive calcium ions ( $\mathrm{Ca^{2+}}$ ) in the charge balance. On planets like Earth, these ions can originate from the dissolution of limestone ( $\mathrm{CaCO_3}$ ) in water

$$CaCO_3(s) \rightleftharpoons Ca^{2+}(aq) + CO_3^{2-}(aq)$$
. (9)

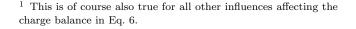
Since, however, the liquid water on the planets under consideration is not in contact with a rocky surface, this source for the  $\mathrm{Ca}^{2+}$  ions does not exist. Note that adding  $\mathrm{Ca}^{2+}$  ions via dissolved limestone would strongly increase the capability of the ocean to take up  $\mathrm{CO}_2$  and, thereby, enhance the  $\mathrm{CO}_2$  feedback  $\mathrm{cycle}^1.$ 

#### 2.3 Results

Figure 1 shows the resulting atmospheric partial pressure  $\mathrm{CO}_2(\mathrm{g})$  as a function of isothermal ocean temperature for a total inventory of  $10^{21}$  kg as a particular example for an intermidate value of the range of  $\mathrm{CO}_2$  inventories considered in the following. The atmospheric mass of nitrogen  $(\mathrm{N}_2)$  is fixed at an approximately Earth-like value of  $10^{18}$  kg. For this example, the surface pressure of  $\mathrm{CO}_2(\mathrm{g})$  increases from about 9 bar at 273 K to more than 30 bar at 400 K. Taking into account the results of planetary population synthesis models from e.g. Marboeuf et al. (2014) to constrain the overall amount of  $\mathrm{CO}_2$  accumulated from the protoplanetary disc for low-mass planets which have migrated into the habitable zone, we vary the total  $\mathrm{CO}_2$  inventory between  $10^{16}$  kg and  $10^{24}$  kg. The results are presented in Fig. 2, where a  $\mathrm{N}_2$  inventory of  $10^{18}$  kg is used again in each case.

We note that the results in Fig. 2 for very high total CO<sub>2</sub> inventories are physically unrealistic as they predict atmospheric partial pressures of more than 100 bar. Such a large amount of CO<sub>2</sub>(g) would partially condense onto the surface as liquid  $\mathrm{CO}_2.$  According to the vapour pressure curve (Ambrose 1956), the highest partial pressure of CO<sub>2</sub>(g) at 400 K is roughly 600 bar while at 273 K only about 34.7 bar can be stable in the atmosphere in gaseous form. The condensation limit is indicated by the dotted, black line in Fig. 2. Atmospheric partial pressures of CO<sub>2</sub> above that line are thermodynamically unstable and would condense out, removing it from the atmosphere (see also von Paris et al. 2013a). Additionally, some of the results shown in Fig 2 lie above the critical point of CO<sub>2</sub>, which is located at a temperature of 304.25 K and pressure of 73.8 bar. Above the critical point, the description of the equilibrium chemistry from Sect. 2.2 is probably unsuitable and the corresponding results should be treated with great care. The critical point limit is indicated by the dotted, white line in Fig. 2. We note that none of these unrealistic values are used for the atmospheric model calculations in Sect. 3.

In general, the  $\rm CO_2(g)$  partial pressure varies over several orders of magnitudes across the parameter space. Even though, the ocean is smaller at low temperatures and, thus,



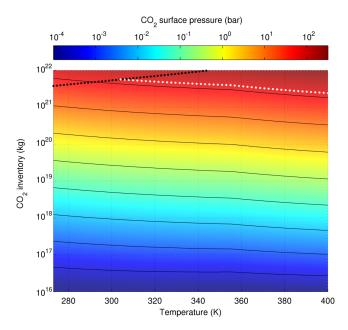


Figure 2. Atmospheric partial pressure of  $\mathrm{CO}_2$  as a function of ocean temperature and total  $\mathrm{CO}_2$  inventory. The amount of  $\mathrm{N}_2$  in the atmosphere is fixed at  $10^{18}$  kg in each case. The solid, black lines represent contour lines for constant  $\mathrm{CO}_2$  pressures. The condensation limit for  $\mathrm{CO}_2$  is indicated by the dotted line. Atmospheric partial pressures of  $\mathrm{CO}_2$  above that line are thermodynamically unstable and would condense out. The white, dotted line marks the critical point limit of  $\mathrm{CO}_2$ . Above this limit, the treatment of the equilibrium chemistry becomes unsuitable.

less liquid water is available to dissolve the atmospheric  $\mathrm{CO}_2$ , the temperature dependence of the dissolution is stronger. The ability of the ocean to dissolve  $\mathrm{CO}_2$  decreases with increasing temperature, which leads to a positive, and thus potentially destabilizing, feedback cycle within the atmosphere. The partial pressure of  $\mathrm{CO}_2(\mathrm{g})$  likewise decreases with temperature owing to the ability of the ocean to dissolve a larger amount of  $\mathrm{CO}_2$  at lower temperatures. This, again results in a positive feedback cycle.

Thus, at low surface temperatures, where CO<sub>2</sub> would be required as an atmospheric greenhouse gas to heat the planetary surface, the ocean binds an increasing amount of CO<sub>2</sub> and, thereby, removes the important greenhouse gas from the atmosphere. For higher temperatures on the other hand, less CO<sub>2</sub> can be dissolved in the ocean and starts to accumulate in the atmosphere, contributing to the greenhouse effect and further increasing the surface temperature. In contrast to the stabilising carbonate-silicate cycle operating on Earth, this therefore induces positive feedback cycles, which could lead to potentially unstable situations: an atmospheric freeze-out with a runaway glaciation or a runaway greenhouse effect, for example. This is directly comparable to the water vapour feedback where the atmospheric content of H<sub>2</sub>O increases strongly with surface temperature, which may finally result in a runaway greenhouse process (Komabayashi 1967; Kasting 1988). These positive CO<sub>2</sub> feedback cycles will obviously have important implications for the potential habitability of an ocean planet. This effect has also been noted in the appendix of Wordsworth & Pierrehumbert (2013) as a possibly important mechanism on volatile-rich planets.

The highest surface temperatures considered in this

study are limited to 400 K, assuming that this is the limit for microorganisms to survive and thus a potential limit for the presence of life as we know it (Cockell 1999; Lammer et al. 2009; Rothschild & Mancinelli 2001). The lowest surface temperature for the limit of potential habitability is considered to be the freezing point of water (273 K). Note that 3D studies show that the global mean surface temperature of 273 K may still allow for liquid water in the equatorial region (see e.g. Wolf & Toon 2013; Kunze et al. 2014)

### 3 ATMOSPHERIC MODEL CALCULATIONS

Since the planetary surface temperature depends - amongst other things - on the atmospheric amount of CO<sub>2</sub> which, as described above, is a function of the oceans temperature, we use an atmospheric model coupled with the  $CO_2(aq)$  dissolution model to constrain the potential habitability of the ocean planet. The one-dimensional, radiative-convective atmospheric model was developed for terrestrial planets and is described in the next subsection. The results from the model calculations using the dissolution model and the atmospheric model are shown in Sect. 3.2. Focussing on the  $CO_2$  feedback mechanism, we present the model calculations for a G2V host star: the Sun. However, this study can of course be applied to other central stars straightforwardly. The atmospheric composition for this study is restricted to a mixture of water, carbon dioxide, and molecular nitrogen. The atmospheric amount of  $\mathcal{N}_2$  remains fixed at an approximately Earth-like value of  $10^{18}$  kg. Nitrogen, unless present in very high amounts, has a very limited effect on the resulting surface temperature (von Paris et al. 2013b; Wordsworth & Pierrehumbert 2013).

#### 3.1 Atmospheric model description

For the atmospheric model calculations we use a modified version of the one-dimensional radiative-convective atmospheric model extensively described in Kitzmann et al. (2010) and von Paris et al. (2010). The model has been updated in Stracke et al. (2015) to include new absorption coefficients in the shortwave part of the radiative transfer based on the HITEMP2010 database (Rothman et al. 2010). The model considers  $\mathrm{CO}_2$ ,  $\mathrm{H}_2\mathrm{O}$ , and  $\mathrm{N}_2$  as atmospheric gases, neglecting other, potentially important, radiative trace species which might be present, such as  $\mathrm{O}_2$ ,  $\mathrm{SO}_2$ ,  $\mathrm{O}_3$ , or  $\mathrm{CH}_4$ .

Nitrogen and  $\mathrm{CO}_2$  are assumed to be well mixed throughout the atmosphere. Water vapour profiles for low surface temperatures are calculated by the fixed relative humidity profile of Manabe & Wetherald (1967) through the troposphere. For the water-rich atmospheres at high stellar insolations, a relative humidity of unity is used (Kasting et al. 1993; Kopparapu et al. 2013). Above the cold trap, the water profile is set to an isoprofile using the  $\mathrm{H}_2\mathrm{O}$  concentration at the cold trap.

The temperature profile is calculated from the requirement of radiative equilibrium by a time-stepping approach, as well as performing a convective adjustment (Manabe & Strickler 1964), if necessary. The convective lapse rate is assumed to be adiabatic, taking into account the condensation of  $\rm H_2O$  and  $\rm CO_2$  (Kasting et al. 1993; von Paris et al. 2010).

As described in von Paris et al. (2010), the cloud-free

radiative transfer of the atmospheric model is split into two wavelength regimes: a shortwave part, dealing with the wavelength range of the incident stellar radiation and the longwave part for the treatment of the atmospheric thermal radiation. Both parts use the correlated-k method to describe the gaseous opacity. For the shortwave radiative transfer, 38 spectral intervals between 0.238  $\mu m$  and 4.55  $\mu m$ are used, in the longwave part 25 bands from 1  $\mu$ m to 500  $\mu$ m (von Paris et al. 2010). In this wavelength region, only absorption by CO<sub>2</sub> and H<sub>2</sub>O is taken into account. Rayleigh scattering is considered for  $CO_2$ ,  $N_2$ , and  $H_2O$  (von Paris et al. 2010). Continuum absorption is taken into account for CO<sub>2</sub> in the longwave (von Paris et al. 2010) and H<sub>2</sub>O in both wavelength regions (Clough et al. 1989). The equation of radiative transfer is solved by two-stream methods (Toon et al. 1989). In the shortwave region, a  $\delta$ -Eddington two-stream method is employed, while in the longwave part a hemispheric-mean two-stream radiative transfer is used (Kitzmann et al. 2010). The spectrum of the Sun describing the incident stellar radiation has been compiled from data published by Gueymard (2004) (see Kitzmann et al. (2010) for details). A planetary surface albedo of 0.06 for liquid water is used throughout this study (Li et al. 2006).

#### 3.2 Results

In principle, it is possible to couple the chemical  $\mathrm{CO}_2$  dissolution model from Sect. 2.2 directly with the atmospheric model to calculate the atmospheric content of  $\mathrm{CO}_2$  interactively every time step as a function of surface temperature. However, this approach does not reliably converge in every case since one of the main atmospheric greenhouse gases is changed constantly within a positive feedback cycle. This easily leads to runaway scenarios, where  $\mathrm{CO}_2$  either accumulates in the atmosphere or is removed until the atmosphere freezes out. Instead of a direct coupling, we use a slightly different approach in this study.

Since the desired surface temperatures are known a priori (273 K and 400 K), the atmospheric content of  $\mathrm{CO}_2$  is fixed at the corresponding value from the  $\mathrm{CO}_2$  dissolution model shown in Fig. 2. With the fixed  $\mathrm{CO}_2$  atmospheric partial pressure, the atmospheric model is used to find the corresponding orbital distance where the atmosphere is in thermal equilibrium for the chosen surface temperatures and  $\mathrm{CO}_2$  inventories.

The resulting orbital distances for surface temperatures of 273 K and 400 K are shown in Fig. 3. We additionally compute the distances for different stellar ages, taking into account the change of the solar luminosity over time (Gough 1981). The results depicted in Fig. 3 suggest that the range of distances for which the ocean planet remains habitable over an extended period of time (6 Gyr) is quite small. It is strongly restricted to  $\rm CO_2$  inventories between  $10^{19}$  kg and  $10^{21}$  kg and to orbital distances between 1.1 au and 1.5 au. Thus, without the stabilising carbonate silicate cycle, the habitable zone of ocean planets might be much smaller than predicted by the concept of the classical HZ (Kasting et al. 1993; Kopparapu et al. 2013).

At large orbital distances the results are similar to the well-known maximum  $\mathrm{CO}_2$  greenhouse effect (Kasting et al. 1993; Kopparapu et al. 2013). In this case, a maximum partial pressure of  $\mathrm{CO}_2$  exists where the greenhouse effect still

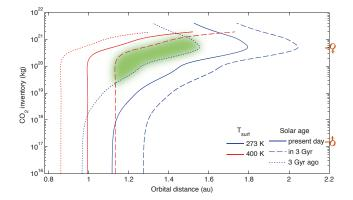


Figure 3. Orbital distances for habitable surface conditions. Coloured lines represent surface temperatures  $T_{\rm surf}$  of 273 K (blue) and 400 K (red). Line styles indicate different stellar ages of the Sun. The green area shows the distances and  $\rm CO_2$  inventories for which the planet remains habitable over the entire time period (6 Gyr). The corresponding inventories of  $\rm CO_2(g)$  for Venus and  $\rm CO_2(g) + \rm CO_2(aq)$  for Earth are indicated at the right-hand axis for comparison.

outweighs the Rayleigh scattering, yielding a net heating. For larger partial pressures, however, Rayleigh scattering dominates. Thus, the planet must be located closer to the host star to keep the surface temperature above the freezing point of water. At a temperature of 273 K, the total amount of  $\rm CO_2(g)$  which can be present in the atmosphere is restricted to about 34.7 bar (equivalent to roughly  $3.7 \cdot 10^{21}$  kg of total  $\rm CO_2$ ), because any additional  $\rm CO_2$  in excess of that partial pressure would condense onto the surface, forming a layer of liquid  $\rm CO_2$  floating on top of the ocean.

For small  $\mathrm{CO}_2$  inventories, the planetary conditions at inner distances are mostly determined by the usual water vapour feedback cycle which might eventually lead to a runaway greenhouse effect (however, see Stracke et al. 2015, for new results concerning the runaway greenhouse effect). In contrast to that, the atmospheric partial pressure of  $\mathrm{CO}_2$  for larger inventories is sufficient to increase the surface temperature above 400 K already far beyond the current Earth orbit. The positive feedback cycle results here in an atmospheric  $\mathrm{CO}_2$  content larger than 30 bar, rendering the planetary surface uninhabitable. These findings imply that ocean planets are most likely continuously habitable only for very specific conditions. The positive feedback cycle of the oceanic  $\mathrm{CO}_2$  dissolution severely constrains the potential habitability of these types of planets.

The dissolution of  $\mathrm{CO}_2$  in the ocean also has a strong impact on its pH value. Figure 4 shows the resulting pH values for the two different surface temperatures as a function of total  $\mathrm{CO}_2$  inventory. With increasing  $\mathrm{CO}_2$  content, more  $\mathrm{CO}_2(\mathrm{aq})$  is dissolved in the ocean which considerably lowers the pH value by the release of  $\mathrm{H}^+$  ions needed to meet the requirement of charge balance (Eq. (6)). Starting at pH values of about six, it decreases to values of roughly 2.5 for the considered  $\mathrm{CO}_2$  inventories. This may, additionally to the temperature effect, have an impact on the potential habitability of the liquid ocean (Rothschild & Mancinelli 2001; Lammer et al. 2009). The pH values for surface temperatures of 400 K are overall lower compared to the one for 273 K. This is related to the fact that at 273 K - even though the liquid

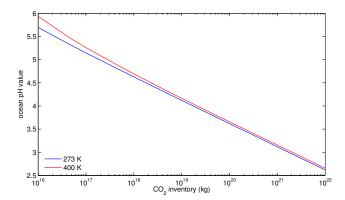


Figure 4. Oceanic pH values as a function of total  ${\rm CO_2}$  inventory. The red line denotes surface temperatures of 400 K, the blue one 273 K.

ocean is smaller - more  $\mathrm{CO}_2$  is dissolved in the ocean. Note, that even at very low  $\mathrm{CO}_2$  inventories, the ocean of the waterworld has already a much lower pH value than the Earth ocean, with a pH value of about eight. This is caused by the absence of limestone in contact with the ocean planet's liquid water which, when dissolved, would reduce the acidity of the ocean, buffering the pH (Pierrehumbert 2010).

#### 4 SUMMARY

In this study we investigated the potential habitability of extrasolar ocean planets. We focused on the  $\mathrm{CO}_2$  cycle where the atmospheric  $\mathrm{CO}_2$  can be partially dissolved in the deep water ocean. The high pressure at the ocean's bottom results in the formation of high-pressure water ices which separate the liquid water from the planetary crust, thus rendering the usual, stabilising carbonate-silicate cycle inoperable.

We used a chemical equilibrium chemistry to calculate the temperature-dependent dissolution of atmospheric CO<sub>2</sub> in the liquid ocean, taking also the change of the ocean's size with temperature into account. The results from the dissolution model imply that the CO<sub>2</sub> cycle operating on ocean planets is positive and, thus, potentially destabilising. The ability of the ocean to dissolve CO<sub>2</sub> increases with decreasing temperature. Thus, at low surface temperatures the ocean can bind an increasing amount of CO<sub>2</sub> which removes the important greenhouse gas from the atmosphere where it is needed to retain habitable conditions on the surface. For higher temperatures on the other hand, less CO<sub>2</sub> can be dissolved in the ocean and starts to accumulate in the atmosphere which results in the build-up of a massive CO<sub>2</sub> dominated atmosphere. This greatly contributes to the greenhouse effect, further increasing the surface temperature.

The results of the dissolution model were then used in an atmospheric model for exoplanets to calculate the distances of the ocean planets to their host star where the surface still remains habitable for an extended period of time. We showed that the range of distances is very restricted in terms of the total  $\mathrm{CO}_2$  inventory of an ocean planet.

These findings imply that ocean planets are most likely continuously habitable only for very specific conditions. The positive feedback cycle of the oceanic  $CO_2$  dissolution

severely constrains the potential habitability of these types of planets. While this study is focused on carbon dioxide, the same temperature dependent solubility and therefore positive feedback cycles can also be obtained for other important greenhouse gases, such as methane, for example. Thus, our results have important implications for the general question of habitability for exoplanets because the classical concept of the habitable zone for Earth-like planets which implicitly assumes an operating carbonate-silicate cycle is obviously not applicable to water-rich exoplanets. We note, however, that other - potentially important factors - might influence the results presented in this study. This includes e.g. the potential formation of  $\mathrm{H}_2\mathrm{O-CO}_2$  clathrates or the transport of CO<sub>2</sub> through the ice layer via clathrate diffusion or convection processes within the ice mantle all of which can affect the CO<sub>2</sub> content in the ocean and the atmosphere.

Finally, we also want to point out another possible constraint for the habitability of ocean planets. Since these planets migrate from beyond the protoplanetary disks ice line, the water can be initially in a frozen state (Léger et al. 2004) and has to be melted before any secondary atmosphere can be formed. Water ice, however, has a high albedo and, thus, reflects a large fraction of the incident radiation from a solartype star. In the case that the primordial hydrogen-helium atmosphere (Pierrehumbert & Gaidos 2011), or other processes, such as impacts, the energy acquired during the accretion phase within the disk, or a CO<sub>2</sub>/CH<sub>4</sub> atmosphere outgassed through the ice mantle (Levi et al. 2014), did not result in an initial melting of the water ice, the stellar insolation must then be very high to melt the icy surface and form a liquid ocean. Assuming a conservative ice albedo of 0.5 and present day solar luminosity, the planet must be located at about 0.74 au to attain a global mean surface temperature of 273 K. At this distance, however, the planet, once the liquid ocean starts to form, would presently undergo a H<sub>2</sub>O runaway greenhouse scenario (Komabayashi 1967; Kasting 1988), rendering it uninhabitable. Being a potential strong constraint on the habitability of ocean planets, this process warrants further investigation, especially with regard to the ice albedo feedback for different stellar types (von Paris et al. 2013c).

# ACKNOWLEDGEMENTS

This work has been carried out within the frame of the National Centre for Competence in Research PlanetS supported by the Swiss National Science Foundation. The authors acknowledge the financial support of the SNSF.

This study has also received financial support from the French State in the frame of the "Investments for the future" Programme IdEx Bordeaux, reference ANR-10-IDEX-03-02.

M. Godolt acknowledges funding by the Helmholtz Foundation via the Helmholtz Postdoc Project "Atmospheric dynamics and photochemistry of Super-Earth planets".

The authors are grateful to the referee R. Pierrehumbert for his suggestions and advices.

#### REFERENCES

Abbot, D. S., Cowan, N. B., & Ciesla, F. J. 2012, ApJ, 756, 178

Alibert, Y. 2014, A&A, 561, A41

Alibert, Y., Carron, F., Fortier, A., et al. 2013, A&A, 558, A109

Ambrose, D. 1956, Trans. Faraday Soc., 52, 772

Caldeira, K. & Wickett, M. E. 2003, Nature, 425, 365

Charbonneau, D., Berta, Z. K., Irwin, J., et al. 2009, Nature, 462, 891

Choukroun, M. & Grasset, O. 2007, J. Chem. Phys., 127, 124506

Clough, S. A., Kneizys, F. X., & Davies, R. W. 1989, Atmospheric Research, 23, 229

Cockell, C. S. 1999, Planet. Space Sci., 47, 1487

Fortier, A., Beck, T., Benz, W., et al. 2014, in Society of Photo-Optical Instrumentation Engineers (SPIE) Conference Series, Vol. 9143, Society of Photo-Optical Instrumentation Engineers (SPIE) Conference Series, 2

Fu, R., O'Connell, R. J., & Sasselov, D. D. 2010, ApJ, 708,  $1326\,$ 

Gardner, J. P., Mather, J. C., Clampin, M., et al. 2006, Space Sci. Rev., 123, 485

Gough, D. O. 1981, Sol. Phys., 74, 21

Gueymard, C. A. 2004, Solar Energy, 76, 423

Kasting, J. F. 1988, Icarus, 74, 472

Kasting, J. F., Whitmire, D. P., & Reynolds, R. T. 1993, Icarus, 101, 108

Kitzmann, D., Patzer, A. B. C., von Paris, P., et al. 2010, A&A, 511, A66

Komabayashi, M. 1967, J. Meteor. Soc. Japan, 45, 137

Kopparapu, R. K., Ramirez, R., Kasting, J. F., et al. 2013, ApJ, 765, 131

Kuchner, M. J. 2003, ApJ, 596, L105

Kunze, M., Godolt, M., Langematz, U., et al. 2014, Planet. Space Sci., 98, 77

Lammer, H., Bredehöft, J. H., Coustenis, A., et al. 2009, A&A Rev., 17, 181

Lammer, H., Kasting, J. F., Chassefière, E., et al. 2008, Space Sci. Rev., 139, 399

Léger, A., Selsis, F., Sotin, C., et al. 2004, Icarus, 169, 499
Levi, A., Sasselov, D., & Podolak, M. 2014, ApJ, 792, 125
Li, J., Scinocca, J., Lazare, M., et al. 2006, Journal of Climate, 19, 6314

Manabe, S. & Strickler, R. F. 1964, Journal of Atmospheric Sciences, 21, 361

Manabe, S. & Wetherald, R. T. 1967, Journal of Atmospheric Sciences, 24, 241

Marboeuf, U., Thiabaud, A., Alibert, Y., Cabral, N., & Benz, W. 2014, A&A, 570, A36

Pierrehumbert, R. & Gaidos, E. 2011, ApJ, 734, L13

Pierrehumbert, R. T. 2010, Principles of Planetary Climate Rauer, H., Catala, C., Aerts, C., et al. 2014, Experimental Astronomy, 38, 249

Ricker, G. R., Winn, J. N., Vanderspek, R., et al. 2014, in Society of Photo-Optical Instrumentation Engineers (SPIE) Conference Series, Vol. 9143, Society of Photo-Optical Instrumentation Engineers (SPIE) Conference Series, 20

Rothman, L. S., Gordon, I. E., Barber, R. J., et al. 2010, J. Quant. Spec. Radiat. Transf., 111, 2139

- Rothschild, L. J. & Mancinelli, R. L. 2001, Nature, 409, 1092
- Simon, F. & Glatzel, G. 1929, Zeitschrift für anorganische und allgemeine Chemie, 178, 309
- Stracke, B., Godolt, M., Grenfell, J. L., et al. 2015, Planet. Space Sci., submitted
- Thiabaud, A., Marboeuf, U., Alibert, Y., et al. 2014, A&A, 562, A27
- Toon, O. B., McKay, C. P., Ackerman, T. P., & Santhanam, K. 1989, J. Geophys. Res., 94, 16287
- von Paris, P., Gebauer, S., Godolt, M., et al. 2010, A&A, 522, A23
- von Paris, P., Grenfell, J. L., Hedelt, P., et al. 2013a, A&A, 549, A94
- von Paris, P., Grenfell, J. L., Rauer, H., & Stock, J. W. 2013b, Planet. Space Sci., 82, 149
- von Paris, P., Selsis, F., Kitzmann, D., & Rauer, H. 2013c, Astrobiology, 13, 899
- Walker, J. C. G., Hays, P. B., & Kasting, J. F. 1981, J. Geophys. Res., 86, 9776
- Wolf, E. T. & Toon, O. B. 2013, Astrobiology, 13, 656
- Wordsworth, R. D. & Pierrehumbert, R. T. 2013, ApJ, 778, 154