Discovery of τ neutrino appearance in the CNGS neutrino beam with the OPERA experiment *

N. Agafonova,¹ A. Aleksandrov,² A. Anokhina,³ S. Aoki,⁴ A. Ariga,⁵ T. Ariga,⁵ D. Bender,⁶ A. Bertolin,⁷ I. Bodnarchuk,⁸ C. Bozza,⁹ R. Brugnera,^{7,10} A. Buonaura,^{2,11} S. Buontempo,² B. Büttner,¹² M. Chernyavsky,¹³ A. Chukanov,⁸ L. Consiglio,² N. D'Ambrosio,¹⁴ G. De Lellis,^{2,11} M. De Serio,^{15,16} P. Del Amo Sanchez,¹⁷ A. Di Crescenzo,² D. Di Ferdinando,¹⁸ N. Di Marco,¹⁴ S. Dmitrievski,⁸ M. Dracos,¹⁹ D. Duchesneau,¹⁷ S. Dusini,⁷ T. Dzhatdoev,³ J. Ebert,¹² A. Ereditato,⁵ R. A. Fini,¹⁶ F. Fornari,^{18,20} T. Fukuda,²¹ G. Galati,^{2,11} A. Garfagnini,^{7,10} J. Goldberg,²² Y. Gornushkin,⁸ G. Grella,⁹ A.M. Guler,⁶ C. Gustavino,²³ C. Hagner,¹² T. Hara,⁴ H. Hayakawa,²⁴ A. Hollnagel,¹² B. Hosseini,^{2,11} K. Ishiguro,²⁴ K. Jakovcic,²⁵ C. Jollet,¹⁹ C. Kamiscioglu,⁶ M. Kamiscioglu,⁶ J. H. Kim,²⁶ S. H. Kim[†],²⁶ N. Kitagawa,²⁴ B. Klicek,²⁵ K. Kodama,²⁷ M. Komatsu,²⁴ U. Kose[‡],⁷ I. Kreslo,⁵ F. Laudisio,⁹ A. Lauria,^{2,11} A. Ljubicic,²⁵ A. Longhin,²⁸ P.F. Loverre,^{23,29} A. Malgin,¹ M. Malenica,²⁵ G. Mandrioli,¹⁸ T. Matsuo,²¹ T. Matsushita,²⁴ V. Matveev,¹ N. Mauri,^{18, 20} E. Medinaceli,^{7,10} A. Meregaglia,¹⁹ S. Mikado,³⁰ M. Miyanishi,²⁴ F. Mizutani,⁴ P. Monacelli,²³ M. C. Montesi,^{2,11} K. Morishima,²⁴ M. T. Muciaccia,^{15,16} N. Naganawa,²⁴ T. Naka,²⁴ M. Nakamura,²⁴ T. Nakano,²⁴ Y. Nakatsuka,²⁴ K. Niwa,²⁴ S. Ogawa,²¹ A. Olchevsky,⁸ T. Omura,²⁴ K. Ozaki,⁴ A. Paoloni,²⁸ L. Paparella,^{15,16} B. D. Park[§],²⁶ I. G. Park,²⁶ L. Pasqualini,^{18,20} A. Pastore,¹⁵ L. Patrizii,¹⁸ H. Pessard,¹⁷ C. Pistillo,⁵ D. Podgrudkov,³ N. Polukhina,¹³ M. Pozzato,^{18,20} F. Pupilli,²⁸ M. Roda,^{7,10} T. Roganova,³ H. Rokujo,²⁴ G. Rosa,^{23, 29} O. Ryazhskaya,¹ O. Sato[¶],^{24, **} A. Schembri,¹⁴ W. Schmidt-Parzefall,¹² I. Shakirianova,¹ T. Shchedrina,^{13,11} A. Sheshukov,⁸ H. Shibuya,²¹ T. Shiraishi,²⁴ G. Shoziyoev,³ S. Simone,^{15,16} M. Sioli,^{18,20} C. Sirignano,^{7,10} G. Sirri,¹⁸ A. Sotnikov,⁸ M. Spinetti,²⁸ L. Stanco,⁷ N. Starkov,¹³ S. M. Stellacci,⁹ M. Stipcevic,²⁵ P. Strolin,^{2,11} S. Takahashi,⁴ M. Tenti,¹⁸ F. Terranova,^{28,31} V. Tioukov,² S. Tufanli^{††,5,‡‡} P. Vilain,³² M. Vladymyrov^{§§},¹³ L. Votano,²⁸ J. L. Vuilleumier,⁵ G. Wilquet,³² B. Wonsak,¹² C. S. Yoon,²⁶ and S. Zemskova⁸ (The OPERA Collaboration) ¹INR - Institute for Nuclear Research of the Russian Academy of Sciences, RUS-117312 Moscow, Russia ²INFN Sezione di Napoli, 80125 Napoli, Italy ³ SINP MSU - Skobeltsyn Institute of Nuclear Physics, Lomonosov Moscow State University, RUS-119991 Moscow, Russia ⁴ Kobe University, J-657-8501 Kobe, Japan ⁵Albert Einstein Center for Fundamental Physics, Laboratory for High Energy Physics (LHEP), University of Bern, CH-3012 Bern, Switzerland METU - Middle East Technical University, TR-06531 Ankara, Turkey ⁷INFN Sezione di Padova, I-35131 Padova, Italy ⁸JINR - Joint Institute for Nuclear Research, RUS-141980 Dubna, Russia ⁹Dipartimento di Fisica dell'Università di Salerno and "Gruppo Collegato" INFN, I-84084 Fisciano (Salerno), Italy ¹⁰Dipartimento di Fisica e Astronomia dell'Università di Padova, I-35131 Padova, Italy ¹¹Dipartimento di Fisica dell'Università Federico II di Napoli, I-80125 Napoli, Italy ¹²Hamburg University, D-22761 Hamburg, Germany ¹³LPI - Lebedev Physical Institute of the Russian Academy of Sciences, RUS-119991 Moscow, Russia ¹⁴INFN - Laboratori Nazionali del Gran Sasso, I-67010 Assergi (L'Aquila), Italy ¹⁵Dipartimento di Fisica dell'Università di Bari, I-70126 Bari, Italy ¹⁶INFN Sezione di Bari, I-70126 Bari, Italy ¹⁷LAPP, Université Savoie Mont Blanc, CNRS/IN2P3, F-74941 Annecy-le-Vieux, France ¹⁸INFN Sezione di Bologna, I-40127 Bologna, Italy ¹⁹IPHC, Université de Strasbourg, CNRS/IN2P3, F-67037 Strasbourg, France ²⁰Dipartimento di Fisica e Astronomia dell'Università di Bologna, I-40127 Bologna, Italy ²¹ Toho University, J-274-8510 Funabashi, Japan ²²Department of Physics, Technion, IL-32000 Haifa, Israel ²³INFN Sezione di Roma, I-00185 Roma, Italy ²⁴Nagoya University, J-464-8602 Nagoya, Japan ²⁵IRB - Rudjer Boskovic Institute, HR-10002 Zagreb, Croatia ²⁶Gyeongsang National University, 900 Gazwa-dong, Jinju 660-701, Korea ²⁷Aichi University of Education, J-448-8542 Kariya (Aichi-Ken), Japan ²⁸INFN - Laboratori Nazionali di Frascati dell'INFN, I-00044 Frascati (Roma), Italy

²⁹Dipartimento di Fisica dell'Università di Roma "La Sapienza", I-00185 Roma, Italy

³⁰Nihon University, J-275-8576 Narashino, Chiba, Japan

³¹Dipartimento di Fisica dell'Università di Milano-Bicocca, I-20126 Milano, Italy

³²IIHE. Université Libre de Bruxelles. B-1050 Brussels. Belaium

The OPERA experiment was designed to search for $\nu_{\mu} \rightarrow \nu_{\tau}$ oscillations in appearance mode, i.e. by detecting the τ leptons produced in charged current ν_{τ} interactions. The experiment took data from 2008 to 2012 in the CERN Neutrinos to Gran Sasso beam. The observation of the $\nu_{\mu} \rightarrow \nu_{\tau}$ appearance, achieved with four candidate events in a subsample of the data, was previously reported. In this Letter, a fifth ν_{τ} candidate event, found in an enlarged data sample, is described. Together with a further reduction of the expected background, the candidate events detected so far allow us to assess the discovery of $\nu_{\mu} \rightarrow \nu_{\tau}$ oscillations in appearance mode with a significance larger than 5 σ .

PACS numbers:

Introduction.— Neutrino flavor transitions due to quantum mechanical mixing between neutrino flavors (ν_e , ν_μ , ν_τ) and mass eigenstates (ν_1 , ν_2 , ν_3) were proposed more than 50 years ago [1, 2]. Several experiments on solar, atmospheric, reactor, and accelerator neutrinos have contributed to the understanding of these transitions, referred to as "neutrino oscillations" [3–11]. In the atmospheric sector, the strong deficit of muon neutrinos observed by the Super-Kamiokande experiment in 1998 was the first compelling observation of neutrino oscillations [3–5]. This result was later confirmed by the K2K [9] and MINOS experiments [11]. However, for an unambiguous confirmation of three-flavor neutrino oscillations in the atmospheric sector, the detection of oscillated neutrinos in appearance mode was required.

The OPERA experiment has been designed to search for $\nu_{\mu} \rightarrow \nu_{\tau}$ oscillations in appearance mode through the detection of the τ lepton produced in the ν_{τ} charged current (CC) interactions. It has operated under low background conditions and with a signal-to-noise ratio as large as about 10. In 2010, a first ν_{τ} candidate event was observed [12]. In 2013, the Super-Kamiokande experiment reported evidence for ν_{τ} appearance in the atmospheric ν_{μ} flux with a signal-to-noise ratio of about one tenth [13]. Since 2013, the detection by the OPERA experiment of three more candidate events reported in Refs. [14–16] has allowed us to claim the first observation of $\nu_{\mu} \rightarrow \nu_{\tau}$ oscillations in appearance mode with a 4.2 σ significance [16]. In 2014, flavor transition with high purity in appearance mode has also been observed by the T2K experiment in the $\nu_{\mu} \rightarrow \nu_{e}$ channel [17].

In this Letter, the observation of an additional ν_{τ} can-

didate found in an enlarged data sample is reported. The significance of the ν_{τ} appearance is updated taking into account the new observed event and improvements in the background evaluation.

Neutrino beam, detector, and data sample.— The OPERA detector at the LNGS underground laboratory has been exposed from 2008 to 2012 to the CERN neutrinos to Gran Sasso (CNGS) ν_{μ} beam [18]. A total exposure corresponding to 17.97×10^{19} protons on target (POT) resulted in 19 505 neutrino interactions in the target fiducial volume.

The topology of the neutrino interactions is recorded in emulsion cloud chamber detectors (ECC bricks) with submicrometric spatial resolution. Each brick is a stack of 56 1 mm thick lead plates, and 57 nuclear emulsion films with a $12.7 \times 10.2 \text{ cm}^2$ cross section, a thickness of 7.5 cm corresponding to about 10 radiation lengths and a mass of 8.3 kg. In the bricks, the momenta of charged particles are measured by their multiple Coulomb scattering in the lead plates [19]. A changeable sheet (CS) doublet consisting of a pair of emulsion films [20] is attached to the downstream face of each brick. The full OPERA target is segmented in about 150 000 bricks arranged in two identical supermodules (SMs). In each SM, the target section is made of 31 walls of ECC bricks. Downstream of each target wall, two orthogonal planes of electronic target trackers (TTs), made of 2.6 cm wide scintillator strips, record the position and deposited energy of charged particles [21]. A spectrometer, consisting of iron core magnets instrumented with resistive plate chambers (RPCs) and drift tubes (precision tracker), is mounted downstream of each target module. The spectrometers are used to identify muons, determine their charge, and measure their momentum with an accuracy of about 20%. A detailed description of the OPERA detector can be found in Ref. [22].

A three-dimensional track in the electronic detector is tagged as a muon if the product of its length by the density along its path is larger than 660 g/cm² [23]. An event is classified as 1μ either if it contains at least one track tagged as a muon or if the total number of fired TT and RPC planes is larger than 19. The complementary sample is defined as 0μ . A muon track can be confirmed or discarded by measuring its trajectory all along the

^{*}This paper has been published in Phys. Rev Lett. 115 121802 (2015)

 $^{^\}dagger \mathrm{Now}$ at Center for Underground Physics, IBS, Daejeon, 308-811 Korea

 $^{^{\}ddagger}\mathrm{Now}$ at CERN, Geneva, CH-1211 Switzerland

 $^{^{\$}}$ Now at Samsung Changwon Hospital, SKKU, Changwon, 630-723 Korea

[¶]Corresponding author

 $^{^{\}dagger\dagger}$ Corresponding author

^{§§}Now at Albert Einstein Center for Fundamental Physics, Laboratory for High Energy Physics (LHEP), University of Bern, CH-3012 Switzerland

	2008	2009	2010	2011	2012	Total
POT (10^{19})	1.74	3.53	4.09	4.75	3.86	17.97
0μ events						1144
1μ events $(p_{\mu} < 15 \text{ GeV}/c)$	542	1020	968	966	768	4264
Total events	691	1273	1236	1236	972	5408
Detected ν_{τ} candidates		1		1	3	5

TABLE I: Number of events used in this analysis and the detected ν_{τ} candidates for each run year.

downstream bricks. The momentum-range correlation, the energy loss near the stopping point and, eventually, the tagging of interaction or decay topologies may contribute to assessing the muonic nature of the track beyond the electronic detector performance.

The analysis described below is extended to all 0μ events and to 1μ events with a muon momentum below 15 GeV/c to reduce the background. The procedure starts with the use of the TT hits pattern to select the bricks possibly containing the neutrino interaction [24]. These bricks are ordered according to their decreasing probability to contain the neutrino interaction vertex. The most probable brick (first brick hereafter) is then extracted from the target. If the neutrino interaction vertex is not found in this brick, it is searched for in the next brick in the probability ranking (second brick hereafter). Once the vertex has been located in a brick, a surrounding volume of about 2 cm^3 is scanned to detect τ leptons or other short-lived particle decays [25]. The details of the event analysis procedure are described in Ref. [14].

In this Letter, we report the analysis performed on the first and second bricks of all of the events recorded by OPERA. The event sample is about 15% larger than the one reported in Ref. [16]. The numbers of fully analysed events are given in Table I for each year of data taking.

The new ν_{τ} candidate event.— The new ν_{τ} candidate event reported here occurred on August 14, 2012 in the second SM, seven brick walls upstream of the spectrometer. As shown in Fig. 1, the activity in the TT is limited to the six walls downstream of the vertex brick. The event is classified as 0μ . The visible energy of the event is 12 ± 4 GeV.

A converging pattern of tracks in the CS hints to a possible vertex in the brick. Following these tracks inside the brick, the neutrino interaction vertex (the primary vertex) was localised in the 42^{nd} lead plate from the downstream face of the brick.

The primary vertex consists of the τ candidate track, which exhibits a kink topology, and a charged particle track (P1). The distance of closest approach between the τ candidate and P1 is 0.1 μ m, compatible with zero within the tracking resolution. In addition to the τ lepton and P1, four forward-going and two backward-going nuclear fragments pointing to the primary vertex are observed. The τ candidate decays at a flight length of $960 \pm 30 \mu \text{m}$ into one charged particle which interacts after crossing 22 plates and can thus be unambiguously identified as a hadron. The interaction of the daughter particle produces four charged particles and a photon. Figure 2 shows the display of the event as reconstructed in the brick.

The difference in angle between the τ candidate track and the daughter particle track, $\theta_{\rm kink}$, is 90 ± 2 mrad. The daughter track has an impact parameter of $83 \pm 5 \ \mu {\rm m}$ with respect to the primary vertex. The z coordinate of the decay vertex, $z_{\rm dec}$, measured from the downstream face of the lead plate containing the primary vertex, is $630 \pm 30 \ \mu {\rm m}$. A search for nuclear fragments has been performed both upstream and downstream of the kink vertex up to $\tan \theta = 3$ [26] (with θ being the angle of the track with respect to the z axis). No fragment is found. This result strongly reduces the probability of the secondary vertex being due to hadronic interaction.

The charged particle producing the primary track (P1) has a measured momentum of 1.0 ± 0.1 GeV/c. It is identified as a hadron from its interaction in the downstream brick. This, together with the negative search for large angle tracks [27], allows us to rule out the presence of a muon at the primary vertex (expected for ν_{μ} CC related backgrounds). The linear density of grains along the track left by a particle is correlated with the energy loss of the particle. The ratio between the grain density of track P1 and that of the τ daughter track is 1.45 ± 0.06 , to be compared with the 1.38 ± 0.14 expected for a proton to minimum ionizing particle ratio. Therefore, track P1 is most likely left by a proton [28].

A search for photon conversions possibly pointing to the primary and secondary vertices was performed. None was found.

The scalar sum of the momenta of all particles measured in the brick, p_{sum} , is $12_{-4}^{+14} \text{ GeV}/c$. The measured values of the kinematical parameters and the corresponding predefined selection criteria are summarised in Table. II. In the table, p^{2ry} and p_T^{2ry} are the momentum and the transverse momentum of the decay daughter, respectively, p_T^{miss} is the missing transverse momentum at the primary vertex and $\Delta\phi_{\tau H}$ is the angle between the τ candidate direction and the hadron direction in the plane transverse to the beam direction. The measured values of the kinematical parameters of the candidate event satisfy all of the selection criteria for the $\tau \to 1h$ channel. The Monte Carlo distributions of the variables and the measured values are shown in Fig. 3.

Signal and background estimation.— The expected numbers of signal and background events as well as the number of detected ν_{τ} candidates for each decay channel are summarised in Table III. Assuming $\Delta m_{23}^2 = 2.44 \times 10^{-3} \text{ eV}^2$ [29] and $\sin^2 2\theta_{23} = 1$, the total expected signal is 2.64 ± 0.53 events, whereas the total background expectation is 0.25 ± 0.05 events.

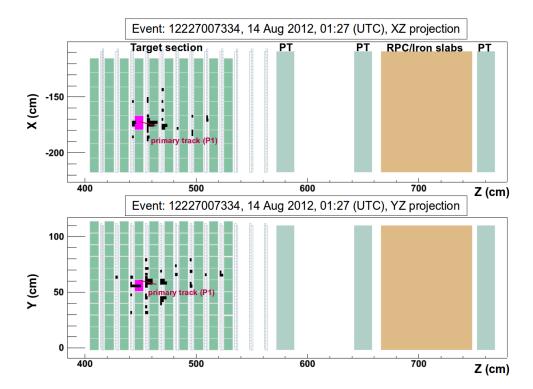


FIG. 1: Display of the ν_{τ} candidate event as seen by the electronic detectors in the x-z projection (top panel) and y-z projection (bottom panel). The OPERA (right-handed) reference frame is oriented such that the y axis is perpendicular to the hall floor and pointing up; the z axis is orthogonal to the brick walls and is oriented as the incoming neutrinos. The angle between the neutrino direction and the z axis projected into the yz plane is 58 mrad. The brick containing the neutrino interaction is highlighted in magenta. The solid line shows the direction of the primary track P1 (see the text) at its most upstream point as reconstructed in the emulsion detectors.

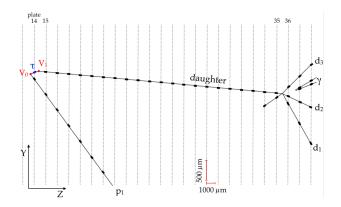


FIG. 2: Event display of the fifth ν_{τ} candidate event in the horizontal projection longitudinal to the neutrino direction. The primary and secondary vertices are indicated as V_0 and V_1 , respectively. The black stubs represent the track segments as measured in the films.

The numbers of expected signal and background events are estimated from the simulated CNGS flux [30]. The expected detectable signal events in the 0μ and 1μ samples are obtained using the reconstruction efficiencies and the ν_{τ} event rate in the flux normalised to the detected ν_{μ} interactions. A similar normalisation procedure is

Parameter	Measured value	Selection criteria
$\Delta \phi_{\tau H}$ (°)	151 ± 1	> 90
p_T^{miss} (GeV/c)	0.3 ± 0.1	< 1
$\theta_{\rm kink} \ ({\rm mrad})$	90 ± 2	> 20
$z_{ m dec}~(\mu m)$	630 ± 30	[44, 2600]
p^{2ry} (GeV/c)	11^{+14}_{-4}	> 2
p_T^{2ry} (GeV/c)	$1.0^{+1.2}_{-0.4}$	$>0.6~({\rm no}~\gamma$ attached)

TABLE II: Kinematical parameters considered for the $\tau \rightarrow 1h$ decay channel selection: measured values for the new candidate event and predefined cuts are reported in the second and third columns, respectively

also used in the background expectation. The details of the signal and background estimation are described in Ref. [14].

The systematic uncertainty associated with the signal takes into account contributions from the limited knowledge of the ν_{τ} cross section and uncertainties on the signal detection efficiency. For the signal central value, the default implementation for the ν_{τ} cross-section contained in the GENIE v2.6 simulation program is used [31]. A 10% model-related systematic uncertainty can be estimated by considering the maximal deviations from the central value of the expected number of ν_{τ} candidates

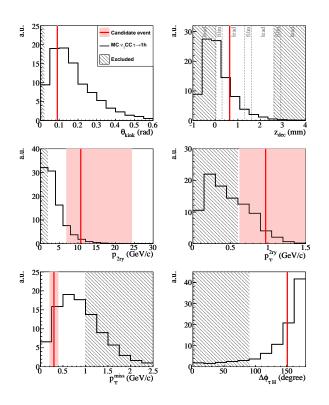


FIG. 3: Monte Carlo distributions of the kinematical variables for ν_{τ} events passing all the location and decay search chain with $\tau \to 1h$ decay topology. Red lines show the measured values for the candidate event and the corresponding errors. Grey areas show the regions excluded by the selection criteria.

obtained when considering all of the available theoretical predictions. The only existing measurement of the ν_{τ} cross section is a very low-statistics one by the DONUT experiment [32]. Owing to the fact that the ν_{τ} signal expectation is calculated by using location efficiencies determined from the 1μ and 0μ data samples, this value is at first order insensitive to systematic effects on efficiencies up to the primary vertex location level. Further confidence on the global efficiency estimation is obtained by considering the charm data sample for which good agreement is found between the 50 observed events and the expectation (54 ± 4) provided by the neutrinoinduced charm production cross section and the detector simulation [25, 33]. Additional uncertainties on the number of expected ν_{τ} candidates arise from the experimental knowledge of θ_{23} and Δm_{23}^2 (10 %), and from the uncertainty in the efficiency for tagging τ lepton decays (15%). The latter contribution arises from the statistical error of the sample of $\nu_{\mu}^{\rm CC}$ events with charm production which was used for validation. The CNGS flux uncertainty plays a minor role since the expected number of ν_{τ} events is determined from the detected ν_{μ} interactions used as a normalisation sample. The simulation of the kinematical properties of the final state was performed using the NEGN generator [34], which takes the

polarisation of τ leptons into account (τ decay library TAUOLA [35]). The associated systematic uncertainty on the expected number of τ decays in all channels is estimated at the level of a few percent [36]. The total systematic uncertainty on the expected signal is then set to 20%.

The main processes contributing to the background for the ν_{τ} appearance search are charmed particle decays, hadronic interactions and large-angle muon scattering (LAS). The corresponding contributions are estimated by simulation studies validated with real data samples. Using the measured sample of CNGS ν_{μ} CC interactions with charm production, the uncertainty on the charm background has been estimated to about 20% [25]. This includes a contribution from the experimental uncertainty on the charm cross section (8% [33]), the hadronisation fraction (10%), and the statistical error of the CNGS charm control sample (15%). Hadronic background has an estimated uncertainty of 30% from datadriven measurements of test-beam pion interactions in the OPERA bricks [37].

With respect to what was reported in Ref. [14], an additional improvement in the estimation of the LAS background in the $\tau \rightarrow \mu$ decay channel has been achieved [38]. The LAS rate is estimated using a GEANT4-based simulation implementing a mixedapproach algorithm with ad hoc modifications to take into account the effect of the nuclear form factor at the involved transferred momenta (of the order of a few fm^{-1}). A Saxon-Woods charge density is assumed with parameters derived from fits to data. Scattering off individual protons is also taken into account. The simulation is benchmarked on experimental data including scattering of 2 GeV/c muons on a 12.6 mm lead target, 7.3 GeV/c and 11.7 GeV/c muons on a 14.4 mm thick copper target and 0.512 GeV/c electrons on a 0.217 mm lead target [39– 41]. From this study, it follows that the number of LAS background events that satisfy the $\tau \to \mu$ selection criteria amounts to $[1.2 \pm 0.1 (\text{stat.}) \pm 0.6 (\text{sys.})] \times 10^{-7} / \nu_{\mu}^{\text{CC}}$ interactions, well below the conservative value considered in our past publications.

Results.— In this analysis, the observed number of ν_{τ} candidates n_i for each individual τ decay channel *i* is considered as an independent Poisson process with expectation $\mu s_i + b_i$. The expected signal and background events, s_i and b_i respectively, are taken from Table III; the signal strength factor μ is a continuous multiplicative parameter for the expected signal. The background-only hypothesis corresponds to $\mu = 0$, and the nominal signal to $\mu = 1$.

The significance of the observed ν_{τ} candidates is evaluated as the probability that the background can produce a fluctuation greater than or equal to the observed data. Two test statistics are used for the computation; in both cases, the test statistics values of the observed data are compared with sampling distributions obtained

 $\mathbf{6}$

Channel	Channel Expected background				Expected signal	Observed
	Charm	Had. reinterac.	Large μ scat.	Total	Expected signal	Observed
$\tau \to 1h$	0.017 ± 0.003	0.022 ± 0.006		0.04 ± 0.01	0.52 ± 0.10	3
$\tau \to 3h$	0.17 ± 0.03	0.003 ± 0.001		0.17 ± 0.03	0.73 ± 0.14	1
$ au o \mu$	0.004 ± 0.001		0.0002 ± 0.0001	0.004 ± 0.001	0.61 ± 0.12	1
$\tau \to e$	0.03 ± 0.01			0.03 ± 0.01	0.78 ± 0.16	0
Total	0.22 ± 0.04	0.02 ± 0.01	0.0002 ± 0.0001	0.25 ± 0.05	2.64 ± 0.53	5

TABLE III: Expected signal and background events for the analysed data sample.

with pseudoexperiments.

The first test statistics is based on the Fisher's method. For the background-only hypothesis (i.e., $\mu = 0$), the p values p_i of each individual channel (calculated as the integral of the Poisson distribution for values larger or equal to the observed number of candidates) are combined into an estimator $p^* = \prod_i p_i$ [42, 43]. By comparing the observed p^*_{data} with the sampling distribution of p^* , a (one-side) significance of 5.1 standard deviations is obtained, corresponding to a background fluctuation probability of 1.1×10^{-7} .

The second test statistics is based on the one-sided profile likelihood ratio $\lambda(\mu)$ [29]. This test statistic is used to quantify the discrepancy between the data and a certain hypothesised value of μ . The significance, the level of disagreement between the observed data and the $\mu = 0$ hypothesis, is computed by comparing $\lambda_{\text{data}}(\mu =$ 0) with the corresponding sampling distribution of $\lambda(\mu =$ 0). The likelihood, which includes Gaussian terms to account for the background uncertainties, is

$$\mathcal{L} = \prod_{i=1}^{4} \text{Poisson}(n_i | \mu s_i + \beta_i) \text{Gauss}(\beta_i | b_i, \sigma_{b_i}), \quad (1)$$

where σ_{b_i} is the background uncertainty for channel *i* (from Table III) and β_i are the background parameters Gaussian modelled. Two different implementations of the method, one based on a custom code and the other one based on RooStats [44], have been used with both giving a significance of 5.1 standard deviations.

A simple compatibility test of the observed data with the expectations from the neutrino oscillation hypothesis $(\mu = 1)$ is given by the best-fit signal strength at 90% C.L., $\hat{\mu} = 1.8^{+1.8}_{-1.1}$, which is consistent with unity. Another test was made by performing pseudoexperiments to sample the distribution of the data assuming $\mu = 1$ and taking into account the uncertainties on the expected signal and background. The probability of data being less likely or equal to the observed ones is 6.4%. If we consider the total number of ν_{τ} candidates regardless of the distribution into decay channels, the probability of observing five or more candidates with an expectation of 2.64 signal plus 0.25 background events is 17% from Poisson statistics. The 90% confidence interval for Δm_{23}^2 has been estimated with three different approaches using the profile likelihood ratio, the Feldman-Cousins method, and Bayesian statistics. Assuming full mixing, the best fit is $\Delta m_{23}^2 = 3.3 \times 10^{-3} \text{ eV}^2$ with a 90% C.L. interval of $[2.0, 5.0] \times 10^{-3} \text{ eV}^2$, the differences among the three methods being negligible.

Conclusions.— This Letter reports the analysis of a data sample including the first and the second most probable bricks for all runs, with a corresponding increase of the statistics of about 15% with respect to Ref. [16]. In this enlarged data sample, a fifth τ neutrino candidate has been found. Furthermore, a revision of the background estimate in the muonic decay channel has been performed. Given the low background level and the observed number of ν_{τ} candidate events, we report the discovery of a ν_{τ} appearance in the CNGS neutrino beam with a significance of 5.1 σ .

We acknowledge CERN for the successful operation of the CNGS facility and INFN for the continuous support given to the experiment through its LNGS laboratory. We acknowledge funding from our national agencies: Fonds de la Recherche Scientifique-FNRS and Institut Inter Universitaire des Sciences Nucleaires for Belgium; MoSES for Croatia; CNRS and IN2P3 for France; BMBF for Germany; INFN for Italy; JSPS, MEXT, the QFPU-Global COE program of Nagoya University, and Promotion and Mutual Aid Corporation for Private Schools of Japan for Japan; SNF, the University of Bern and ETH Zurich for Switzerland; the Russian Foundation for Basic Research (Grant No. 12-02-12142 ofim), the Programs of the Presidium of the Russian Academy of Sciences (Neutrino physics and Experimental and Theoretical Researches of Fundamental Interactions), and the Ministry of Education and Science of the Russian Federation for Russia; the National Research Foundation of Korea (Grant No. NRF-2013R1A1A2061654) for Korea; and TUBITAK, the Scientific and Technological Research Council of Turkey for Turkey. We thank the IN2P3 Computing Centre (CC-IN2P3) for providing computing resources.

- ** Electronic address: sato@flab.phys.nagoya-u.ac.jp
- ‡‡ Electronic address: serhan.tufanli@lhep.unibe.ch
- Z. Maki, M. Nakagawa, and S. Sakata, Progr. Theor. Phys. 28, 870 (1962).
- [2] B. Pontecorvo, Zh. Eksp. Teor. Fiz. 53, 1717 (1967).
- [3] Y. Fukuda et al. (Super-Kamiokande Collaboration), Phys. Rev. Lett. 81, 1562 (1998).
 [4] K. Aba et al. (Super Kamiokanda Collaboration). Phys.
- [4] K. Abe *et al.* (Super-Kamiokande Collaboration), Phys. Rev. Lett. 97, 171801 (2006).
- [5] R. Wendell *et al.* (Super-Kamiokande Collaboration), Phys. Rev. D 81, 092004 (2010).
- [6] Q. R. Ahmad et al. (SNO Collaboration), Phys. Rev. Lett. 87, 071301 (2001).
- [7] W. W. M. Allison *et al.* (Soudan-2 Collaboration), Phys. Rev. D 72, 052005 (2005).
- [8] M. Ambrosio *et al.* (MACRO Collaboration), Eur. Phys. J. C. 36, 323 (2004).
- [9] M. H. Ahn et al. (K2K Collaboration), Phys. Rev. D 74, 072003 (2006).
- [10] S. Abe et al. (KamLAND Collaboration), Phys. Rev. Lett. 100, 221803 (2008).
- [11] P. Adamson *et al.* (MINOS Collaboration), Phys. Rev. Lett. 106, 181801 (2011).
- [12] N. Agafonova *et al.* (OPERA Collaboration), Phys. Lett. B 691, 138 (2010).
- [13] K. Abe et al. (Super-Kamiokande Collaboration), Phys. Rev. Lett. 110, 181802 (2013).
- [14] N. Agafonova et al. (OPERA Collaboration), JHEP 11, 036 (2013).
- [15] N. Agafonova et al. (OPERA Collaboration), Phys. Rev. D 89, 051102(R) (2014).
- [16] N. Agafonova et al. (OPERA Collaboration), Prog. Theor. Exp. Phys. 2014, 101C01 (2014).
- [17] K. Abe *et al.* (T2K Collaboration), Phys. Rev. Lett. 112, 061802 (2014).
- [18] K. Elsener, Reports No. CERN 98-02 and No. INFN/AE-98/05, 1998; R. Bailey et al., Reports No. CERN-SL-99-034-DI and No. INFN-AE-99-05, 1999, addendum to Reports No. CERN 98-02 and No. INFN-AE-98-05, 1998; CNGS Web site, http://proj-cngs.web.cern.ch/proj-cngs.
- [19] N. Agafonova et al. (OPERA Collaboration), New J. Phys. 14, 013026 (2012).
- [20] A. Anokhina et al. (OPERA Collaboration) JINST 3, P07005 (2008).
- [21] T. Adam et al. (OPERA Collaboration), Nucl.

Instrum. Methods A 577, 523 (2007).

- [22] R. Acquafredda et al. (OPERA Collaboration), JINST 4, P04018 (2009).
- [23] N. Agafonova et al. (OPERA Collaboration), New J. Phys. 13, 053051 (2011).
- [24] Y. A. Gornushkin, S. G. Dmitrievsky and A. V. Chukanov, Phys.Part.Nucl.Lett. 12, 89 (2015).
- [25] N. Agafonova *et al.* (OPERA Collaboration), Eur.Phys.J. C74, 2986 (2014).
- [26] T. Fukuda, S. Fukunaga, H. Ishida, K. Kodama, T. Matsuo, S. Mikado, S. Ogawa, H. Shibuya, and J. Sudo, JINST 8, P01023 (2013).
- [27] T. Fukuda et al., JINST 9 P12017 (2014).
- [28] T. Fukuda, OPERA Public Note No. 179, (2015).
- [29] K.A Olive *et al.* (Particle Data Group) Chin. Phys. C38, 090001 (2014).
- [30] See http://www.mi.infn.it/~psala/Icarus/cngs.html
- [31] C. Andreopoulos et al., Nucl. Instrum. Methods. A 614, 87 (2010).
- [32] K. Kodama *et al.* (The DONUT Collaboration), Phys. Rev. D78, 05002 (2008).
- [33] A. Kayis-Topaksu et al. (CHORUS Collaboration), New J. Phys. 13, 093002 (2011).
- [34] D. Autiero, Nucl. Phys. B, Proc. Suppl. 139, 253 (2005).
- [35] S. Jadach, Z. Was, R. Decker, and J.H. Khn, Comput. Phys. Commun., 76 361 (1993)
- [36] M. Aoki, K. Hagiwara, K. Mawatari, and H. Yokoya, Nucl.Phys.B 727, 163 (2005).
- [37] H. Ishida et al., Prog. Theor. Exp. Phys., 093C01 (2014).
- [38] A.Longhin, A.Paoloni, and F.Pupilli, IEEE Trans. Nucl. Sc. 62, 2216 (2015).
- [39] B. Frois, J.B. Bellicard, J.M. Cavedon, M. Huet, P. Leconte, P. Ludeau, A. Nakada, Xuan Ho Phan, and I. Sick, Phys. Rev. Lett. 38, 152 (1977).
- [40] S.A. Akimenko, V.I. Belousov, A.M. Blik, G.I. Britvich, V.N. Kolosov, V.M. Kutin, B.N. Lebedev, V.N. Peleshko, Ya.N. Rastsvetalov, and A.S. Solovev, Nucl. Instrum. Methods Phys. Res., Sec. A 243, 518 (1986).
- [41] G.E. Masek, L.D. Heggie, Y.B. Kim, and R.W. Williams, Phys. Rev. 122, 937 (1961).
- [42] O. Sato, OPERA Public Note No. 173, (2014).
- [43] L. Demortier, http://www-cdf.fnal.gov/Ĩuc/ statistics/cdf8662.pdf
- [44] See https://twiki.cern.ch/twiki/bin/view/RooStats/ WebHome