

A stable Higgs portal with vector dark matter

M. Duch, B. Grzadkowski and M. McGarrie

Faculty of Physics, University of Warsaw, Pasteura 5, 02-093 Warsaw, Poland

E-mail: mateusz.duch@fuw.edu.pl, bohdan.grzadkowski@fuw.edu.pl,
Moritz.McGarrie@fuw.edu.pl

ABSTRACT: We explore an extension of the Standard Model by an additional $U(1)$ gauge group and a complex scalar Higgs portal. As the scalar is charged under this gauge factor this simple model supplies a vector dark matter candidate satisfying the observed relic abundance and limits from direct dark matter searches. An additional Higgs-like state, that may be heavier or lighter than the observed Higgs, is present and satisfies LEP and LHC bounds whilst allowing for absolute stability of the electroweak vacuum in a range of the parameter space.

Contents

1	Introduction	1
2	A model of vector boson dark matter	2
3	The renormalisation group equations	7
3.1	Stability	8
3.2	The Landau poles	10
4	Constrained parameter space	12
4.1	Collider constraints	12
4.2	Dark Matter abundance	13
4.3	Allowed parameter space	14
4.4	Direct detection of Dark Matter	16
4.4.1	Light dark matter	16
4.4.2	Heavy dark matter	18
5	Summary	20
A	Relic abundance	22
A.1	Thermally averaged cross-section	22
A.2	Relevant vertices	23
A.3	Useful formulas	24
A.4	Z' annihilation cross section formulae	25
B	Model files for SARAH	26
B.1	SMVDM.m	27
B.2	SPheno.m	28

1 Introduction

The discovery of a 125 GeV scalar [1, 2] completes the Standard Model (SM) of particle physics and appears to confirm some rather intriguing features of nature. Firstly, the Higgs potential of the SM develops an instability at high field values, [3–10]. Secondly, the theory on its own does not account for nearly 95% of the matter in the universe, known as dark matter (DM) [11] and dark energy.

In this paper we explore a simple extension of the SM by an extra $U(1)_X$ gauge symmetry factor, supplemented with an additional complex scalar charged solely under this $U(1)_X$. It was studied by [12–15] and by [16–18] in its non-Abelian version (for other realizations of vector fields in the context of dark matter see [19, 20]). The model can (if

the real component of the complex scalar obtains a vev) generate a viable massive vector dark matter candidate. It also provides an additional Higgs mass eigenstate and introduces additional freedom in the theory to completely alleviate the issue of vacuum stability.

In this paper we use a collection of HEP-tools and software to give an accurate account of the currently viable parameter space of such a model. In particular we combine **SARAH** [21–24], **Pyrate** [25] and **SPheno** [26, 27] to explore stability at 2-loops and **micrOMEGAs** [28–31] for a detailed study of vector dark matter for this model. We also compare our results to various experiments including LUX [32] and XENON100 [33].

The paper is organized as follows. In section 2 the model is defined and a detailed exposition of the parameters of the model is presented. In section 3 the renormalisation group equations of the theory are used to constrain the parameter space from physical consideration such as positivity, stability and the absence of Landau poles in the theory. In section 4 collider constraints are applied and the dark matter abundance constraint is imposed on the parameter space that remained. A detailed study of the DM-nucleon cross section is also performed. Finally in section 5 the findings are summarized.

In Appendix A we give a detailed account of the tree-level calculation of the relic abundance. Appendix B supplies the **SARAH** model files which fixes the conventions and allows for the generation of code for RGES and for the code used in **micrOMEGAs** [28–31].

2 A model of vector boson dark matter

The vector dark matter (VDM) model [12–16] is an extension of the SM by an additional $U(1)_X$ gauge symmetry together with a complex scalar field S , whose vev generates a mass for this $U(1)$ ’s vector field. The quantum numbers of the scalar field are

$$S = (0, \mathbf{1}, \mathbf{1}, 1) \text{ under } U(1)_Y \times SU(2)_L \times SU(3)_c \times U(1)_X. \quad (2.1)$$

None of the SM fields are charged under the extra gauge group. In order to ensure stability of the new vector boson a \mathbb{Z}_2 symmetry is assumed to forbid $U(1)$ -kinetic mixing between $U(1)_X$ and $U(1)_Y$. The extra gauge boson A_μ and the scalar S field transform under \mathbb{Z}_2 as follows

$$A_X^\mu \rightarrow -A_X^\mu, \quad S \rightarrow S^*, \text{ where } S = \phi e^{i\sigma}, \text{ so } \phi \rightarrow \phi, \quad \sigma \rightarrow -\sigma. \quad (2.2)$$

All other fields are neutral under the \mathbb{Z}_2 .

The charge neutral vector bosons of $U(1)_Y$ & $SU(2)_L$ (B, W_3), mix and the model leads to (γ, Z) . The mixing matrix is taken to be

$$\begin{pmatrix} B \\ W_3 \end{pmatrix} = \begin{pmatrix} \cos \theta_W & -\sin \theta_W \\ \sin \theta_W & \cos \theta_W \end{pmatrix} \begin{pmatrix} \gamma \\ Z \end{pmatrix} \quad (2.3)$$

where¹

$$\cos \theta_W = \frac{g}{\sqrt{g'^2 + g^2}}, \quad \sin \theta_W = \frac{g'}{\sqrt{g'^2 + g^2}}. \quad (2.4)$$

¹ $g' = \sqrt{3/5}g_1$ and $g = g_2$.

At leading order the vector bosons masses are given by:

$$M_W = \frac{1}{2}gv, \quad M_Z = \frac{1}{2}\sqrt{g^2 + g'^2}v \quad \text{and} \quad M_{Z'} = g_x v_x, \quad (2.5)$$

where v and v_x are H and S vacuum expectation values (vev's): $(\langle H \rangle, \langle S \rangle) = \frac{1}{\sqrt{2}}(v, v_x)$. The scalar potential for this theory is given by

$$V = -\mu_H^2 |H|^2 + \lambda_H |H|^4 - \mu_S^2 |S|^2 + \lambda_S |S|^4 + \kappa |S|^2 |H|^2. \quad (2.6)$$

It will also be useful to define, for future reference, the parameter $\lambda_{SM} \equiv M_h^2/(2v^2) = 0.13$, where $M_h = 125.7$ GeV.

The requirement of positivity for the potential implies the following constraints that we impose in all further discussions:

$$\lambda_H > 0, \quad \lambda_S > 0, \quad \kappa > -2\sqrt{\lambda_H \lambda_S}. \quad (2.7)$$

Hereafter the above conditions will be referred to as the positivity or stability conditions.

It is easy to find the minimization conditions for scalar fields (without losing generality one can assume $v, v_x > 0$):

$$(2\lambda_H v^2 + \kappa v_x^2 - 2\mu_H^2)v = 0 \quad \text{and} \quad (\kappa v^2 + 2\lambda_S v_x^2 - 2\mu_S^2)v_x = 0 \quad (2.8)$$

If $\mu_{H,S}^2 < 0$ the global minimum at $(0, 0)$ is the only extremum. For $\mu_{H,S}^2 > 0$ the point $(0, 0)$ is a local maximum of the potential, in this case $(0, \frac{\mu_S}{\sqrt{\lambda_S}})$ and $(\frac{\mu_H}{\sqrt{\lambda_H}}, 0)$ are global minima if $\kappa^2 > 4\lambda_H \lambda_S$, otherwise they are saddle points and the global minima are determined by

$$v^2 = \frac{4\lambda_S \mu_H^2 - 2\kappa \mu_S^2}{4\lambda_H \lambda_S - \kappa^2}, \quad v_x^2 = \frac{4\lambda_H \mu_S^2 - 2\kappa \mu_H^2}{4\lambda_H \lambda_S - \kappa^2}. \quad (2.9)$$

For the VDM model only the latter case is relevant, since both vevs need to be non-zero to give rise to the masses of the Standard Model fields and dark vector boson. Both scalar fields can be expanded around corresponding vev's as follows

$$S = \frac{1}{\sqrt{2}}(v_x + \phi_S + i\sigma_S) \quad , \quad H = \frac{1}{\sqrt{2}}(v + \phi_H + i\sigma_H) \quad \text{where} \quad H = \begin{pmatrix} H^+ \\ H^0 \end{pmatrix}. \quad (2.10)$$

The mass squared matrix \mathcal{M}^2 for the fluctuations (ϕ_H, ϕ_S) and their eigenvalues read

$$\mathcal{M}^2 = \begin{pmatrix} 2\lambda_H v^2 & \kappa v v_x \\ \kappa v v_x & 2\lambda_S v_x^2 \end{pmatrix} \quad , \quad M_{\pm}^2 = \lambda_H v^2 + \lambda_S v_x^2 \pm \sqrt{\lambda_S^2 v_x^4 - 2\lambda_H \lambda_S v^2 v_x^2 + \lambda_H^2 v^4 + \kappa^2 v^2 v_x^4}. \quad (2.11)$$

The matrix \mathcal{M}^2 could be diagonalized by the orthogonal rotation R , such that $\mathcal{M}_{\text{diag}}^2 = R^{-1} \mathcal{M}^2 R$. The convention adopted for the ordering of the eigenvalues and for mixing angle α is the following

$$\mathcal{M}_{\text{diag}}^2 = \begin{pmatrix} M_{h_1}^2 & 0 \\ 0 & M_{h_2}^2 \end{pmatrix}, \quad R = \begin{pmatrix} \cos \alpha & -\sin \alpha \\ \sin \alpha & \cos \alpha \end{pmatrix}, \quad \begin{pmatrix} h_1 \\ h_2 \end{pmatrix} = R^{-1} \begin{pmatrix} \phi_H \\ \phi_S \end{pmatrix}, \quad (2.12)$$

where $M_{h_1} = 125.7$ GeV is the mass of the observed Higgs particle. Then we obtain

$$\sin 2\alpha = \frac{\text{sign}(\lambda_{SM} - \lambda_H) 2\mathcal{M}_{12}^2}{\sqrt{(\mathcal{M}_{11}^2 - \mathcal{M}_{22}^2)^2 + 4(\mathcal{M}_{12}^2)^2}}, \quad \cos 2\alpha = \frac{\text{sign}(\lambda_{SM} - \lambda_H)(\mathcal{M}_{11}^2 - \mathcal{M}_{22}^2)}{\sqrt{(\mathcal{M}_{11}^2 - \mathcal{M}_{22}^2)^2 + 4(\mathcal{M}_{12}^2)^2}}. \quad (2.13)$$

Note that since vev of H , if fixed at 246.22 GeV, with $\kappa = 0$ (no mass mixing) and $\lambda_H \neq \lambda_{SM}$ it is only h_2 which can have the observed Higgs mass of 125.7 GeV. Even though the mass matrix is diagonal in this case, however in order to satisfy our convention that $M_{h_1} = 125.7$ GeV a rotation by $\alpha = \pm\pi/2$ is required in such a case.

There are 5 real parameters in the potential: $\mu_H, \mu_S, \lambda_H, \lambda_S$ and κ . Adopting the minimization conditions (2.8) μ_H, μ_S could be replaced by v and v_x . The SM vev will be fixed at $v = 246.22$ GeV. Using the condition $M_{h_1} = 125.7$ GeV, v_x^2 could be eliminated via (2.11) in terms of $v^2, \lambda_H, \kappa, \lambda_S, \lambda_{SM} = M_{h_1}^2/(2v^2)$:

$$v_x^2 = v^2 \frac{4\lambda_{SM}(\lambda_H - \lambda_{SM})}{4\lambda_S(\lambda_H - \lambda_{SM}) - \kappa^2} \quad (2.14)$$

Therefore eventually there are 4 independent unknown parameters in the model $(\lambda_H, \kappa, \lambda_S, g_x)$, where g_x is the $U(1)_X$ coupling constant.

It is important to notice that positivity of v_x^2 implies for $\lambda_H > \lambda_{SM}$ that

$$\lambda_H > \frac{\kappa^2}{4\lambda_S} + \lambda_{SM} \quad (2.15)$$

Applying the fact that $M_{h_1}^2 + M_{h_2}^2 = 2(\lambda_H v^2 + \lambda_S v_x^2)$ together with (2.14) one finds the following universal formula for the mass of the non-standard Higgs:

$$M_{h_2}^2 = v^2 \frac{2(\lambda_H - \lambda_{SM})(4\lambda_H \lambda_S - \kappa^2)}{4\lambda_S(\lambda_H - \lambda_{SM}) - \kappa^2} \quad (2.16)$$

It is easy to see that positivity of $M_{h_2}^2$ is guaranteed if the following conditions are satisfied:

- for $\lambda_H < \lambda_{SM}$, $\lambda_H > \frac{\kappa^2}{4\lambda_S}$,
- for $\lambda_H > \lambda_{SM}$, $\lambda_H > \frac{\kappa^2}{4\lambda_S} + \lambda_{SM}$ (same as (2.15)).

From (2.11) one can easily derive the following useful inequalities

$$M_+^2 \geq \lambda_H v^2 + \lambda_S v_x^2 + |\lambda_H v^2 - \lambda_S v_x^2| = \text{Max}(2\lambda_H v^2, 2\lambda_S v_x^2), \quad (2.17)$$

$$M_-^2 \leq \lambda_H v^2 + \lambda_S v_x^2 - |\lambda_H v^2 - \lambda_S v_x^2| = \text{Min}(2\lambda_H v^2, 2\lambda_S v_x^2). \quad (2.18)$$

Therefore for $\lambda_H > \lambda_{SM}$ we have $M_+ > M_{h_1}$, so the lighter scalar is the SM-like Higgs particle, while when $\lambda_H < \lambda_{SM}$ the observed Higgs particle is the heavier one. Consequently λ_H is the sole parameter that distinguishes between these two scenarios. To illustrate that behavior we show in fig. 1 contours of non-standard Higgs masses in the plane (κ, λ_H) . Note the presence of $M_{h_2}^2 = 0$ contour (the most external blue contour in the lower part of the figure) that corresponds to vanishing determinant of the matrix (2.11): $(\kappa^2 - 4\lambda_H \lambda_S)v_x^2 = 0$. In fact it is interesting to consider the special case of $\kappa^2 - 4\lambda_H \lambda_S = 0$,

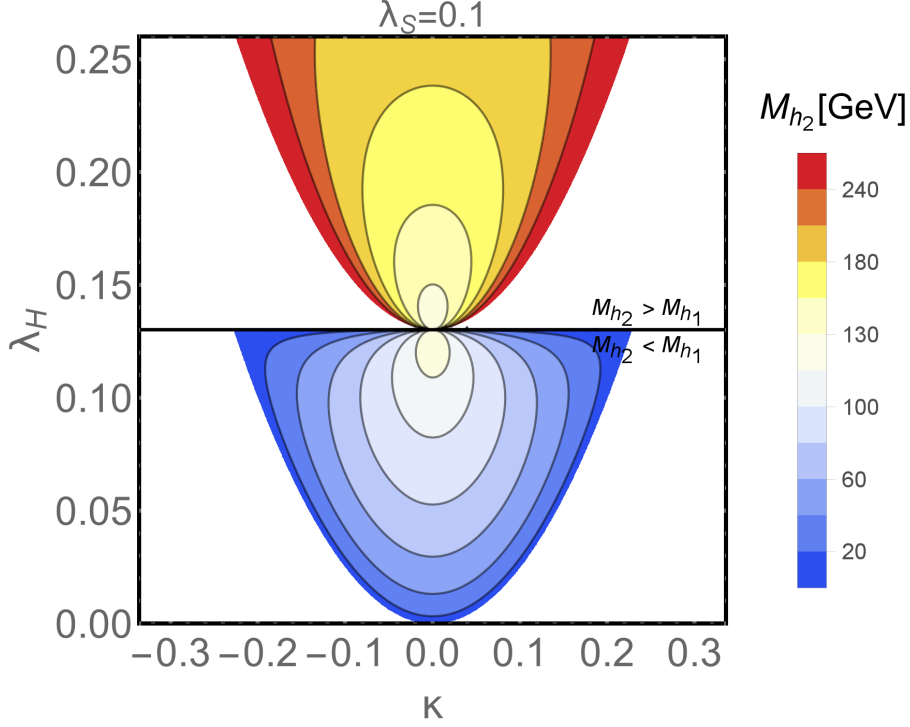


Figure 1. Contour plots for masses of the non-standard (h_2) Higgs particle in the plane (λ_H, κ) for fixed value $\lambda_s = 0.1$. The observed Higgs mass is set to be $M_{h_1} = 125.7$ GeV, the vev of the Higgs doublet is fixed at $v = 246.22$ GeV. In the bottom part of the plot ($\lambda_H < \lambda_{SM} = M_{h_1}^2/(2v^2) = 0.13$) the heavier Higgs is the currently observed one, while in the upper part ($\lambda_H > \lambda_{SM}$) the lighter state is the observed one. The horizontal black line $\lambda_H = \lambda_{SM}$ separates the two scenarios. White regions in the upper and lower parts are disallowed by the positivity conditions for v_x^2 and $M_{h_2}^2$, respectively.

then if one requires that the potential has a minima for $v, v_x \neq 0$ it is necessary to assume that $\mu_H^2/\lambda_H^{1/2} = \mu_S^2/\lambda_S^{1/2}$, which implies that the potential could be written as

$$-\tilde{\mu}^2 \left(\lambda_H^{1/2} |H|^2 + \lambda_S^{1/2} |S|^2 \right) + \left(\lambda_H^{1/2} |H|^2 + \lambda_S^{1/2} |S|^2 \right)^2 \quad (2.19)$$

with $\tilde{\mu}^2 \equiv \mu_H^2/\lambda_H^{1/2}$. This potential has equipotential contours (in the unitary gauge) on ellipses such that $\lambda_H^{1/2} |H|^2 + \lambda_S^{1/2} |S|^2 = \text{constant}$. Fluctuation along the ellipses that corresponds to the minimum is the massless mode. Note that this is a mode that exists even if $v_x \neq 0$, so this parameter choice is different from the case discussed below at the end of this section where v_x is approaching 0 (so $\det(\mathcal{M}^2) \rightarrow 0$ as well).

The behavior of v_x is presented in fig 2. For $\lambda_H < \lambda_{SM}$ and $\lambda_H > \frac{\kappa^2}{4\lambda_S}$ (as required by the scalar mass positivity) one finds

$$0 < v_x^2 < v^2 \frac{\lambda_{SM}}{\lambda_S} \quad (2.20)$$

Similarly for $\lambda_H > \lambda_{SM}$ and $\lambda_H > \kappa^2/(4\lambda_S) + \lambda_{SM}$ v_x is limited by

$$v^2 \frac{\lambda_{SM}}{\lambda_S} < v_x^2 < \infty \quad (2.21)$$

and it is diverging at the parabola $\lambda_H = \kappa^2/(4\lambda_S) + \lambda_{SM}$. For $\lambda_H < \lambda_{SM}$ only the physical region corresponding to $M_{h_2}^2 > 0$ ($4\lambda_H\lambda_{SM} - \kappa^2 > 0$) is shown in fig 2.

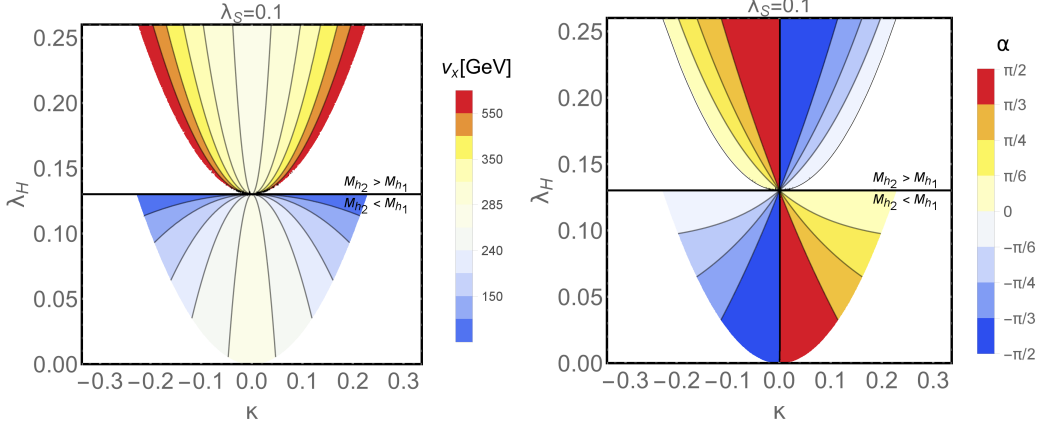


Figure 2. Contour plots for the vacuum expectation value of the extra scalar $v_x \equiv \sqrt{2}\langle S \rangle$ (left panel) and of the mixing angle α (right panel) in the plane (λ_H, κ) for fixed value $\lambda_s = 0.1$. In the bottom part of the plots the positivity of $M_{h_2}^2$ limits the allowed area by $\lambda_H > \kappa^2/(4\lambda_S)$, so the white region is disallowed. The observed Higgs mass is set to be $M_{h_1} = 125.7$ GeV, the vev of the Higgs doublet is fixed at $v = 246.22$ GeV. In the bottom part of the plots ($\lambda_H < \lambda_{SM}$) the heavier Higgs is the currently observed one, while in the upper part ($\lambda_H > \lambda_{SM}$) the lighter state is the observed one. The horizontal black line $\lambda_H = \lambda_{SM} = 0.13$ separates the two scenarios.

In order to understand the behaviour of the mixing angle α one can directly adopt the formulae (2.13). Since α varies in the range $[-\pi/2, \pi/2]$, the absolute value of $|\alpha|$ and its sign can be read from the inverse of $\cos(2\alpha)$ and $\sin(2\alpha)$, respectively. The coupling of h_1 eigenstate (the one that has 125.7 GeV mass) to VV is proportional to $\cos \alpha$ therefore the LHC data favours regions of $\alpha \sim 0$. As can be found from (2.13) small α corresponds to either to $v_x \rightarrow \infty$ (for $\lambda_H > \lambda_{SM}$) or to $v_x \rightarrow 0$ (for $\lambda_H < \lambda_{SM}$). One can see the same behaviour from fig. 2.

It is worth investigating the SM limit of the VDM model. Fig. 2 is a good starting point as it is easy to recognize regions in the parameter space that imply vanishing corrections (relative to the SM) to h_1 couplings (this is what we define by the SM limit). So, for $\lambda_H > \lambda_{SM}$ this is the parabola $\lambda_H = \frac{\kappa^2}{4\lambda_S} + \lambda_{SM}$ where $v_x \rightarrow \infty$ and α vanishes, while for $\lambda_H < \lambda_{SM}$ it is the vicinity of $\lambda_H = \lambda_{SM}$. The case $\lambda_H > \lambda_{SM}$ is less interesting as it is just the decoupling limit with $M_{h_2} \sim 2\lambda_S v_x^2 + \dots \rightarrow \infty$, see fig. 1, when the effective low energy theory is just the SM with h_2 being integrated out. The mixing angle α behaves in that region as $\alpha \sim \kappa/\lambda_S(v/v_x)^2 + \dots$. More interesting is the region with λ_H approaching λ_{SM} from below, as there the mass of h_2 goes to zero (also $v_x \rightarrow 0$), as seen in fig. 2. In this region the model contains a SM-like scalar with the mass of 125.7 and almost massless state (h_2) that decouples from VV , $h_1 h_1$ and fermions, however its cubic ($\kappa h_1 h_2^2$) and

quartic ($\kappa h_1^2 h_2^2$) scalar couplings remain. This limit of the VDM model turns out to be phenomenologically unattractive since the Higgs boson h_1 would decay invisibly into pairs $h_2 h_2$.

3 The renormalisation group equations

As will be illustrated shortly, in order to investigate vacuum stability in the VDM model it is necessary to use 2-loop RGEs. We have adopted **SARAH** [21–24] to obtain the full set of 2-loop beta functions. However, in order to facilitate further discussion we show below the beta functions of the gauge couplings at 1-loop level, even though whenever we impose any constraints on the parameter space that rely on the RGE running we always use 2-loop beta functions.

$$\beta_{g_a} = 16\pi^2 \frac{d}{dt} g_a \quad (3.1)$$

we have

$$\beta_{g_1}^{(1)} = \frac{41}{10} g_1^3, \quad \beta_{g_x}^{(1)} = \frac{1}{3} g_x^3, \quad \beta_{g_2}^{(1)} = -\frac{19}{6} g_2^3 \quad \text{and} \quad \beta_{g_3}^{(1)} = -7 g_3^3 \quad (3.2)$$

The various Higgs quartic couplings at 1-loop run as

$$\begin{aligned} \beta_{\lambda_H}^{(1)} = & \frac{27}{200} g_1^4 + \frac{9}{20} g_1^2 g_2^2 + \frac{9}{8} g_2^4 - \frac{9}{5} g_1^2 \lambda_H - 9 g_2^2 \lambda_H + 24 \lambda_H^2 + \kappa^2 \\ & - 6 \text{Tr} \left(Y_u Y_u^\dagger Y_u Y_u^\dagger \right) - 2 \text{Tr} \left(Y_e Y_e^\dagger Y_e Y_e^\dagger \right) - 6 \text{Tr} \left(Y_d Y_d^\dagger Y_d Y_d^\dagger \right) \\ & + 12 \lambda_H \text{Tr} \left(Y_d Y_d^\dagger \right) + 4 \lambda_H \text{Tr} \left(Y_e Y_e^\dagger \right) + 12 \lambda_H \text{Tr} \left(Y_u Y_u^\dagger \right) \end{aligned} \quad (3.3)$$

$$\beta_{\lambda_S}^{(1)} = \frac{1}{2} \left(-36 g_x^2 \lambda_S + 27 g_x^4 + 40 \lambda_S^2 + 4 \kappa^2 \right) \quad (3.4)$$

$$\begin{aligned} \beta_{\kappa}^{(1)} = & \frac{\kappa}{10} \left[-9 g_1^2 - 90 g_x^2 - 45 g_2^2 + 120 \lambda_H + 80 \lambda_S + 40 \kappa \right. \\ & \left. + 60 \text{Tr} \left(Y_d Y_d^\dagger \right) + 20 \text{Tr} \left(Y_e Y_e^\dagger \right) + 60 \text{Tr} \left(Y_u Y_u^\dagger \right) \right] \end{aligned} \quad (3.5)$$

Above $Y_{u,d,e}$ denote the corresponding Yukawa matrices. Since here we are mainly concerned with the case of the masses for the extra scalar h_2 and Z' of the order of the electroweak scale and since initial conditions for RGE running will be specified at $Q = m_t$ (relatively large scale) therefore we will adopt the above beta functions neglecting decoupling of extra degrees of freedom below the scale $Q = M_{h_2}, M_{Z'}$.

We have verified that, in the SM limit, our 2-loop running of $\lambda_H(Q)$ agrees with known results [34].

In order to explore the stability and positivity of the theory we used the two-loop RGEs and the tree-level potential. To improve the precision of this work further one would likely need the one-loop improved effective potential before extending to 3-loop RGEs.

An example of a representative point in the parameter space at $Q = m_t$ is pictured in figure 3, where we show both 1- and 2-loop running of the gauge and scalar quartic couplings. A few comments are here in order. The running of gauge couplings (left panel of 3) is rather stable and similar for 1- and 2-loop beta functions. However the Yukawa coupling Y_t already shows (left panel) some sensitivity to the approximation adopted for

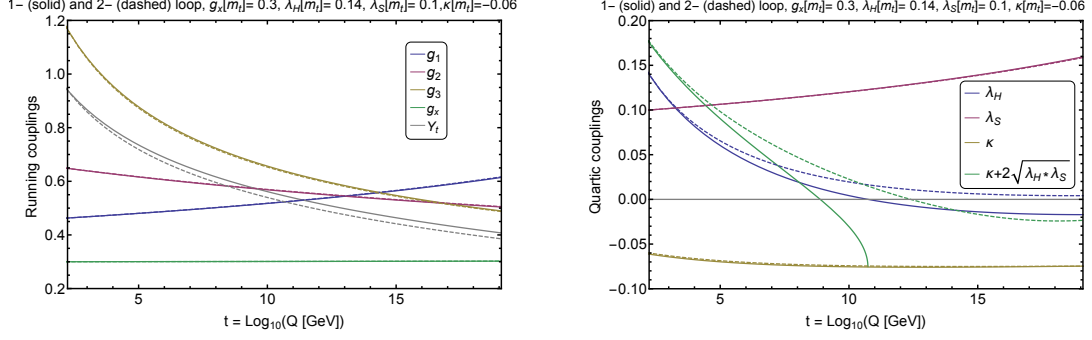


Figure 3. Running of various parameters at 1- and 2-loop, in solid and dashed lines respectively. For this choice of parameters $\lambda_H(Q) > 0$ at 2-loop (right panel blue) but not at 1-loop. $\lambda_S(Q)$ is always positive (right panel red), running of $\kappa(Q)$ is very limited, however the third positivity condition $\kappa(Q) + 2\sqrt{\lambda_H(Q)\lambda_S(Q)} > 0$ is violated at higher scales even at 2-loops (right panel green).

the beta functions. It is important to note the relevance of 2-loop running of $\lambda_H(Q)$; as seen in the right panel of fig. 3 the scale of instability (i.e. a scale Q^* from which on $\lambda_H(Q)$ is negative) is very sensitive to the RGE running precision. For 1-loop beta functions $Q^* \sim 10^{11}$ GeV while for 2-loop approximation $\lambda_H(Q)$ remain positive up to scale 10^{19} GeV. Other quartic couplings ($\kappa(Q)$ and $\lambda_S(Q)$) do not require 2-loop beta functions as their evolution is nearly the same for 1- and 2-loop beta functions. It is worth noticing that β_{λ_S} is always positive, so the stability condition $\lambda_S > 0$ can never be violated radiatively. The evolution of κ is rather mild as $\beta_\kappa \propto \kappa$ therefore at least for small κ the evolution is quite suppressed. In the right panel of fig. 3 we also show the running of the positivity condition $\kappa(Q) + 2\sqrt{\lambda_H(Q)\lambda_S(Q)} > 0$. Here the 2-loop effects are again important. The 1-loop curve terminates already around $Q \sim 10^{11}$ GeV, the scale at which 1-loop $\lambda_H(Q)$ becomes negative, so that the positivity condition $\kappa(Q) + 2\sqrt{\lambda_H(Q)\lambda_S(Q)} > 0$ can not be verified. On the other hand the 2-loop running of this condition shows that it is satisfied up to $Q \sim 10^{12}$ GeV. The choice of initial conditions for this plot illustrates the fact that there exist initial conditions (i.e. points in the parameter space $(\lambda_H(m_t), \kappa(m_t), \lambda_S(m_t), g_x(m_t))$) such that even though the condition $\kappa(Q) + 2\sqrt{\lambda_H(Q)\lambda_S(Q)} > 0$ is satisfied at low scale it fails at high energies.

3.1 Stability

The constraints (2.7) can be used to determine areas of parameter space $(\lambda_H(m_t), \kappa(m_t), \lambda_S(m_t), g_x(m_t))$ in which the conditions for stability/positivity of the potential are satisfied at all renormalization scales. In the SM, the absolute stability is ensured just by the positivity of the quartic coupling at all energy scales Q : $\lambda_H(Q) > 0$. Since the mass of the Higgs boson is known experimentally the initial condition for running of $\lambda_H(Q)$ is fixed as $\lambda_H(m_t) = M_{h_1}^2/(2v^2) = \lambda_{SM} = 0.13$ and for this initial value $\lambda_H(Q)$ becomes negative at some scale causing the instability. However here, in the presence of the extra scalar S this is not necessarily the case; the LHC Higgs mass measurement fixes

the following combination of couplings and vev's:

$$M_{h_1}^2 = \lambda_H v^2 + \lambda_S v_x^2 \pm \sqrt{\lambda_S^2 v_x^4 - 2\lambda_H \lambda_S v^2 v_x^2 + \lambda_H^2 v^4 + \kappa^2 v^2 v_x^4}. \quad (3.6)$$

It is easy to see that the VDM model has the freedom to increase the value of λ_H at low scales; a freedom which the SM does not possess. Larger initial values of λ_H such that $\lambda_H(m_t) > \lambda_{SM}$ are allowed delaying the instability (by shifting up the scale at which $\lambda_H(Q) < 0$). There is also another remedy for the instability within the VDM model; even if the initial λ_H is smaller than its SM value, $\lambda_H(m_t) < \lambda_{SM}$, still there is a chance to lift the instability scale if appropriate initial value of the portal coupling $\kappa(m_t)$ is chosen. This effect is caused by the positive κ^2 contribution to the beta function β_{λ_H} that partially compensates the negative top-quark effect, see (3.3). Fig. 4 illustrates the way the SM stability problem encoded by $\lambda_H(Q) < 0$ for $Q > Q^*$ could be relaxed within the VDM model. The white region above the horizontal line $\lambda_H(m_t) = \lambda_{SM}$ shows the region of $\lambda_H(m_t) > \lambda_{SM}$ so the positivity of λ_H up to the Planck scale could be easily guaranteed. On the other hand the white region below the line $\lambda_H(m_t) = \lambda_{SM}$ shows those pairs of (λ_H, κ) for which even though the starting point for λ_H evolution is lower than for the SM, nevertheless the extra positive contribution to β_{λ_H} makes λ_H positive up to the Planck scale. Clearly for large κ the stability region increases (for negative κ the other stability condition gives tighter constraint). The colorful regions show the scale at which λ_H becomes negative. The three panels shown in fig. 4 correspond to three different pairs of initial values for $(g_x(m_t), \lambda_S(m_t))$. As seen, the sensitivity to those choices is very weak even though $g_x(m_t)$ and $\lambda_S(m_t)$ vary in a wide range, in fact this is understandable since the evolution of $\lambda_H(Q)$ is influenced by $g_x(m_t)$ and $\lambda_S(m_t)$ only indirectly through the presence of κ^2 in the beta function β_{λ_H} , see (3.3).

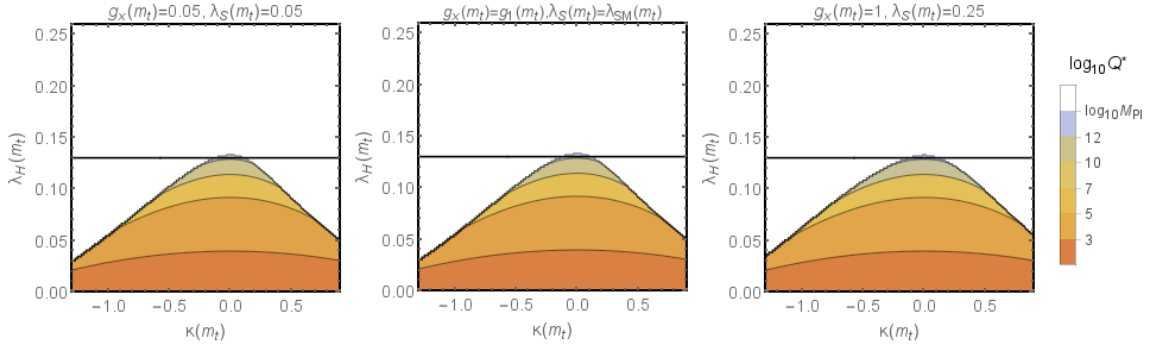


Figure 4. The stability frontier for the H direction: these plots identify the renormalisation scale $t^* = \text{Log}_{10}(Q^*)$ at which $\lambda_H(Q^*) = 0$ and the vacuum becomes unstable, as a function of $(\lambda(m_t), \kappa(m_t))$. The horizontal solid black line corresponds to $\lambda_H(m_t) = \lambda_{SM} \simeq 0.13$. For $t = \text{Log}_{10}(Q^*) > \text{Log}_{10}(M_{Pl}) = 19.09$, the vacuum is absolutely stable up to that scale. At lower values the vacuum is meta-stable however a lower scale does not imply increased instability, one must further determine the tunneling rate.

In the VDM model the SM stability problem (positivity of λ_H) is easily solved as was illustrated above. However in this case positivity requires two extra constraints: $\lambda_S > 0$

and $\kappa + 2\sqrt{\lambda_H \lambda_S} > 0$. Since $\beta_{\lambda_S} > 0$ therefore whenever $\lambda_S(m_t) > 0$ the positivity is preserved during the evolution. However the second extra condition is non-trivial, as illustrated in fig. 3 it is possible that $\kappa(Q) + 2\sqrt{\lambda_H(Q)\lambda_S(Q)}$ changes sign while running from low energies up. Fig. 5 shows the scale at which $\kappa(Q) + 2\sqrt{\lambda_H(Q)\lambda_S(Q)}$ becomes negative as a function of $(\lambda(m_t), \kappa(m_t))$ for three fixed sets of $(g_x(m_t), \lambda_S(m_t))$.

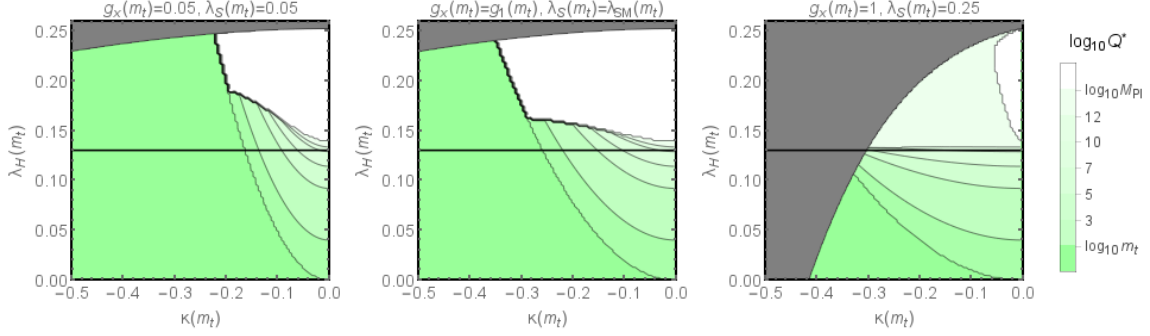


Figure 5. The “in between” stability frontier : these plots identify the scale $t^* = \text{Log}_{10}(Q^*)$ at which the positivity condition $\kappa(Q) + 2\sqrt{\lambda_H(Q)\lambda_S(Q)}$ fails and the vacuum becomes unstable, as a function of $(\lambda(m_t), \kappa(m_t))$ for fixed choices of $(g_x(m_t), \lambda_S(m_t))$ specified above each panel. The horizontal solid black line corresponds to $\lambda_H(m_t) = \lambda_{SM} \simeq 0.13$. The gray area is excluded by the requirement that there is no Landau poles up to the Planck mass.

Stability of the $U(1)_X$ dark matter model was also discussed in [35]. The vacuum stability induced by the dark matter has also been considered in the context of complex [36] and real [37, 38] extra scalars serving as dark matter candidates.

3.2 The Landau poles

As we have discussed above, the additional freedom in the Higgs sector, that is due to the presence of the Higgs portal $\kappa|S|^2|H|^2$ allows one to increase the low scale value of λ_H sufficiently to avoid its negative value (instability in the H direction) at high scales. However, this possibility is bounded from above by the requirement that there are no Landau poles in the evolution of λ_H (or any other parameter - a pole in the evolution of any coupling implies divergence of all of them at the same energy) up to a chosen high scale, e.g. the Planck mass. In fig. 6 we show contour plots of $\lambda_H(M_{Pl})$ in $(\lambda_H(m_t), \kappa(m_t))$ space for fixed $g_x(m_t)$ and $\lambda_S(m_t)$. It is clear that too large $\kappa(m_t)$ or $\lambda_H(m_t)$ implies early divergence of $\lambda_H(Q)$. Also when $g_x(m_t)$ and/or $\lambda_S(m_t)$ grow (from left to the right panel) the safe region shrinks in agreement with expectations.

A few comments are in order here. Quartic scalar couplings λ_H , λ_S , κ and g_x are free parameters in the model. However for perturbative expansion to be valid their values can not be too large since otherwise the expansion has no chance to converge. The maximum adopted by various authors is to some extent subjective and usually varies between 1 and 4π . Here we have the advantage of knowing both 1- and 2-loop beta functions for the RGE evolution of the couplings, therefore the relevance of the 2-loop could be quantitatively estimated for different (large) values of couplings. We found that requiring the 2-loop

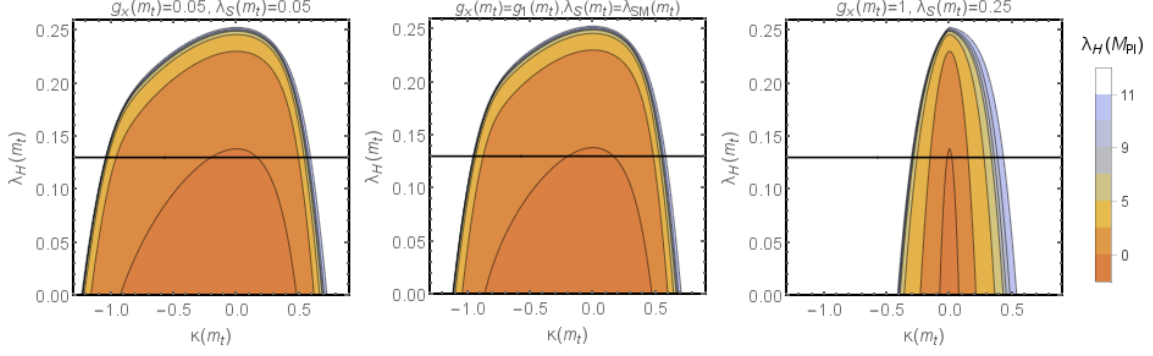


Figure 6. Contour plots of $\lambda_H(M_{Pl})$ in the plane of $(\lambda(m_t), \kappa(m_t))$ for fixed $g_x(m_t)$ and $\lambda_S(m_t)$ specified above each panel. The horizontal solid black line corresponds to $\lambda_H(m_t) = \lambda_{SM} \simeq 0.13$. The plots allow one to identify regions (white) in which the $\lambda_H(Q)$ Landau pole is below the Planck scale.

correction to be smaller than 100% of the 1-loop result for any quartic scalar coupling, i.e. $|(\lambda_i^{(2)} - \lambda_i^{(1)})/\lambda_i^{(1)}| < 1$, implies that the coupling should not exceed a value close to 2π . Therefore, in the numerical results, whenever it is stated that a Landau pole appears, it is meant that the corresponding coupling reaches a value of 2π . For larger couplings the 2-loop contributions start to dominate, so that one can not trust the perturbative expansion, truncated to this order.

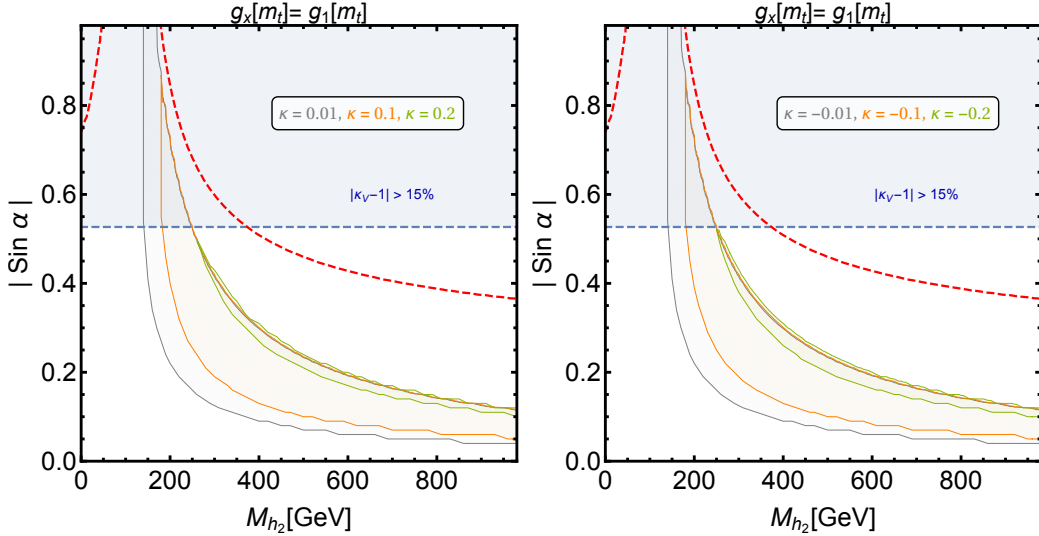


Figure 7. The regions of allowed parameter space (inside the “boomerang” contours) where couplings remain perturbative, positivity is satisfied up to M_{Pl} in the plane $(|\sin \alpha|, M_{h_2})$, at 2 loops. Left and right panels corresponds to positive and negative κ , respectively. The allowed area decreases as the magnitude of κ increases. The blue area denotes region where h_1 coupling to vector bosons is away from its SM value by more than 15%. The region over dashed red line is excluded at 95% CL by the analysis of the Peskin-Takeuchi S,T parameters.

The VDM model without the additional $U(1)_X$ reduces to a Higgs portal extension of the Standard Model, which has been explored recently in [39–41]. These papers note that it can be useful to consider a change of parameterisation from $(\lambda_H, \kappa, \lambda_S) \rightarrow (M_{h_2}, \kappa, \sin \alpha)$, in which one can re-express the quartic couplings as follows:

$$\lambda_H = \lambda_{SM} + \sin^2 \alpha \frac{M_{h_2}^2 - M_{h_1}^2}{2v^2} \quad (3.7)$$

$$\lambda_S = \frac{2\kappa^2}{\sin^2 2\alpha} \frac{v^2}{M_{h_2}^2 - M_{h_1}^2} \left(\frac{M_{h_2}^2}{M_{h_2}^2 - M_{h_1}^2} - \sin^2 \alpha \right). \quad (3.8)$$

One can then identify the regions in this parameter space, $(|\sin \alpha|, M_{h_2})$, that are absolutely stable (i.e. the stability conditions are satisfied up to the Planck scale) and do not have Landau poles at any renormalisation scale before the Planck scale, as pictured in fig. 7. We show here those plots in order to compare our results with those of [41], which differ in so far as our study include 2-loop (not 1-loop) running, and where our model includes the additional parameter g_x .

4 Constrained parameter space

In this section we show results of scans over the parameter space $(\lambda_H, \kappa, \lambda_S, g_x)$. Usually λ_S will be fixed and specified, g_x is either fixed (in figs. 9 - 11) or varied $0.1 < g_x < 1$ while λ_H and κ will be scanned such that $0 < \lambda_H < 0.25$ and $-0.5 < \kappa < 0.5$ (with some exceptions when $-1 < \kappa < 1$). If RGE running is employed then the scan range should be regarded as for initial values of running quantities at $Q = m_t$.

4.1 Collider constraints

In addition to the theoretical requirements discussed above we are going to impose some experimental constraints. First of all there exist limits on branching ratio for invisible Higgs boson decays. Searches for Higgs decaying invisibly has been carried out by both the ATLAS and CMS collaborations at the LHC for various production and decay channels. ATLAS [42] considered an associated Higgs production with a vector boson ($V = W^\pm$ or Z), assuming SM production they found an upper limit of 29% at 95% confidence level on the branching ratio of Higgs bosons decaying to invisible particles. A search for invisible decays of Higgs bosons was also performed by CMS [43, 44]. Assuming Standard Model Higgs boson cross sections and acceptances, the observed upper limit on the invisible branching fraction was found to be 57% at 95% confidence level. It turns out that within the VDM model unless the $U(1)_X$ coupling constant g_x is tiny or $2M_{Z'} > 125.7$ GeV decays of the observed Higgs boson h_1 into $Z'Z'$ would dominate with branching ratio exceeding the experimental limits. Similar comments apply for decays of h_1 into pairs of h_2 (for the scenario with $\lambda_H < \lambda_{SM}$). Therefore in our analysis we simply exclude points in the parameter space such that h_1 decays to $Z'Z'$ or h_2h_2 are kinematically allowed.

If $\lambda_H < \lambda_{SM}$ Higgs boson h_2 is light so that it could have been produced at LEP. Then the LEP limits for $e^+e^- \rightarrow Zh_2$ apply and should be imposed. Here we adopt the data

from [45] where limits on ZZh_1 coupling normalized to the SM ZZh coupling ($\kappa_Z = \cos \alpha$) are tabularised as a function of M_{h_2} . For fixed λ_S the limit on α could be easily translated into allowed region in the (κ, λ_H) plane.

Higgs boson couplings are being measured at the LHC. The ATLAS [46] and CMS [47] collaborations limit e.g. ratios κ_V of Higgs boson VV couplings normalized to their SM values. The conclusion is that the observed Higgs has SM-like couplings to the vector bosons. Here we will assume, somehow arbitrarily, that the ratio is limited by $0.85 < \kappa_V < 1$. Note that because of the orthogonal mixing $\kappa_V = \cos \alpha$ can not exceed 1 within the VDM model. As we have already mentioned above the SM-like nature of h_1 favours regions of large and small v_x for $\lambda_H > \lambda_{SM}$ and $\lambda_H < \lambda_{SM}$, respectively. The constraint that originates from $0.85 < \kappa_V < 1$ could be expressed as an allowed region in the (κ, λ_H) plane both for $\lambda_H < \lambda_{SM}$ and $\lambda_H > \lambda_{SM}$ case.

In order to estimate relevance of electroweak precision data we adopt the Peskin-Takeuchi S, T and U parameters [48]². At the 1-loop level, beyond the SM radiative corrections to the SM vector boson propagators $\delta\Pi_{VV}$ are not affected by the presence of the Z' boson, therefore $\delta\Pi_{VV}$ are the same as those found in the analysis of the plain Higgs portal [41]. At this order shifts in $\delta\Pi_{Z\gamma}$ and $\delta\Pi_{\gamma\gamma}$ vanish, therefore the S and T parameters can be expressed as

$$S = \frac{16\pi \cos^2 \theta_W}{g^2} \delta\Pi'_{ZZ}(0), \quad T = \frac{4\pi}{e^2} \left(\frac{\delta\Pi_{WW}(0)}{M_W^2} - \frac{\delta\Pi_{ZZ}(0)}{M_Z^2} \right), \quad (4.1)$$

whereas the parameter U is too small to be relevant. Using the fit obtained in [49] we found that at 95% confidence level the S and T parameters do not constrain further the parameter space. These bounds are entirely embedded in region, where the scalar mixing angle is too large or couplings are non-perturbative (see fig. 7). It is worth to emphasize that they constrain $|\sin \alpha|$ only moderately weaker than the full set of the electroweak precision observables [41]. In particular, in the important mass range $M_{h_2} > 200$ GeV, the allowed value of $|\sin \alpha|$ in S and T approximation is larger by 25%. For low M_{h_2} mass differences grow however that region of parameter space is anyway disfavoured by the requirement of absolute stability and excluded by limits on κ_V .

4.2 Dark Matter abundance

Before we proceed to constrain the parameter space by measurements of DM abundance, in fig. 8 we show results for $\Omega_{DM} h^2$ as a function of the DM mass ($M_{Z'}$) obtained varying coupling constant g_x and choosing a few representative values of other parameters.

We have calculated $\Omega_{DM} h^2$ adopting standard textbook methods for cold relics, see e.g. [50]. Relevant vertices, Feynman diagrams and corresponding contributions to $Z'Z'$ annihilation cross section for various final states are collected in appendix A. We have checked our results for $\Omega_{DM} h^2$ against calculations done adopting the micrOMEGAs3 [31].

²Since the scale of new physics in our case is not always much above the electroweak scale therefore the S, T and U parameters should be used with some extra care. In particular, for $M_{h_2} < M_{h_1}$ they do not provide a viable estimation of radiative corrections. Luckily that region of parameter space is not allowed by other constraints.

It turned out that except resonance regions (such that $2M_{Z'} \sim$ a mass of s-channel resonance) and vicinities of thresholds for new final states, $\Omega_{DM}h^2$ determined via the cold relics technique agrees pretty well with the result provided by the micrOMEGAs. However, in order to have also those special regions under control we have decided to adopt the micrOMEGAs hereafter. For illustration, in 8 we compare $\Omega_{DM}h^2$ obtained by adopting results contained in appendix A with those from micrOMEGAs.

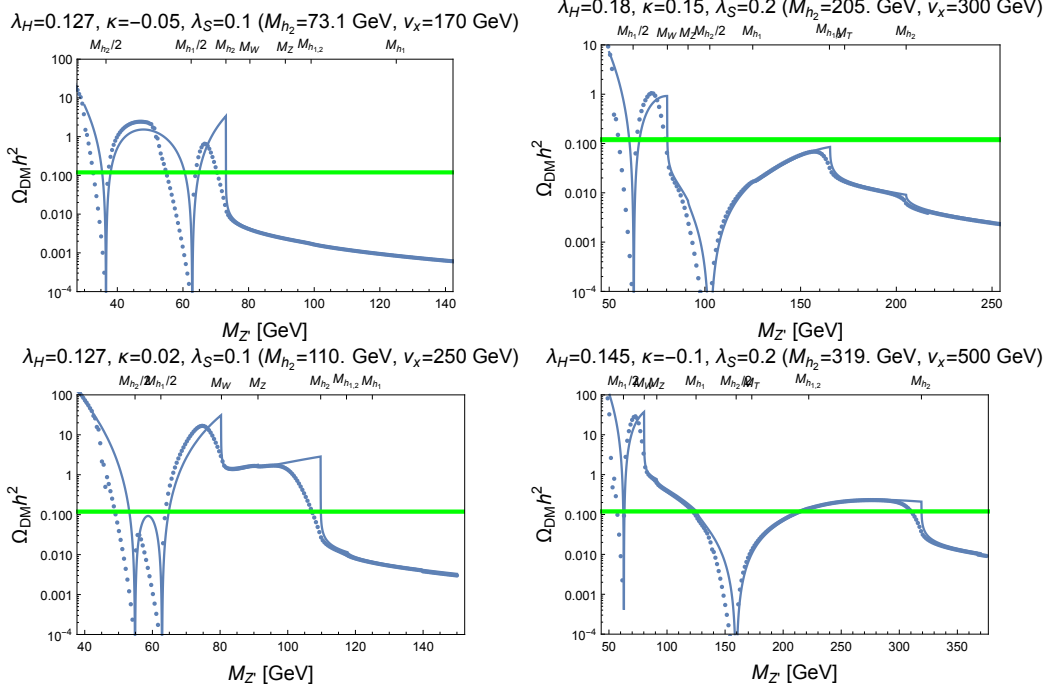


Figure 8. The left and right panels show $\Omega_{DM}h^2$ as a function of $M_{Z'}$ for a case of $M_{h_2} < 125.7$ GeV ($\lambda_H < \lambda_{SM}$) and $M_{h_2} > 125.7$ GeV ($\lambda_H > \lambda_{SM}$), respectively. Masses of Z' that correspond to a resonance or an opening of a new final states are shown above each panel. The dotted and solid lines correspond to results obtained from the micrOMEGAs and results of cold dark matter approximation from the appendix A, respectively. The thick horizontal green lines correspond to the observed 5σ result for $\Omega_{DM}h^2$ as in (4.2).

There is a comment here in order. In fig. 8 and similar that will follow, one sees that for large $M_{Z'}$ it is typical that $\Omega_{DM}h^2$ decreases as $M_{Z'}$ grows. In fact it is easy to understand such behaviour. In those plots potential parameters are fixed, so is v_x , therefore increasing $M_{Z'}$ implies growing g_x , so that $\langle\sigma v\rangle$ increases and therefore $\Omega_{DM}h^2$ decreases. This fact can be seen in the easiest way by looking at the contribution from direct DM-scalar interaction coming from the vertex $V_{ij}^{Z'} \propto g_x^2$ (appendix A); then $\langle\sigma v\rangle \propto |V_{ij}^{Z'}|^2/M_{Z'}^2 \propto g_x^2/v_x^2$ and therefore $\Omega_{DM}h^2 \propto 1/g_x^2$.

4.3 Allowed parameter space

All constraints that we have considered are collected in figs. 9, 10 and 11. Choosing randomly points in the parameter space in the region (white) allowed by perturbativity, stability, LEP and LHC data we require that the DM abundance remains within the 5σ

limit of [51]

$$\Omega_{DM} h^2 = 0.1199 \pm 0.0022 \quad (4.2)$$

Points that fit into the allowed region of (4.2) are shown in figs. 9-11 as dots within the white region, for them all the constraints are satisfied.

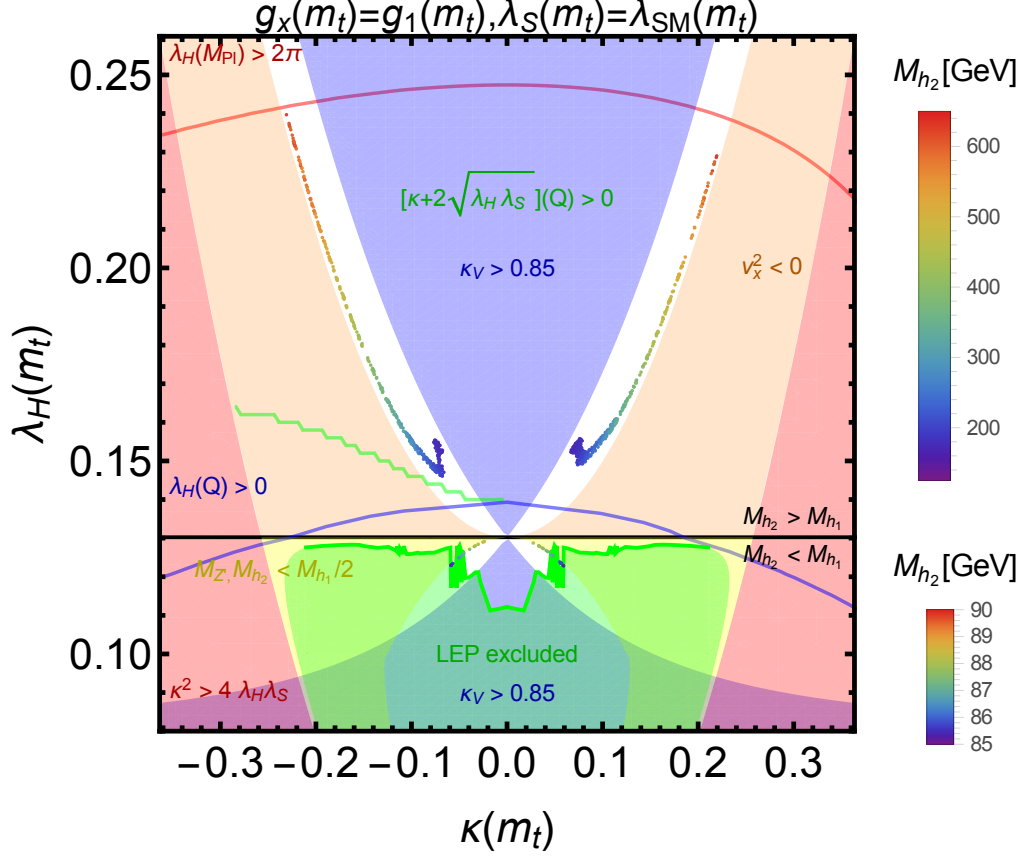


Figure 9. Combined plots of allowed and disallowed parameter space in the plane $(\lambda_H(m_t), \kappa(m_t))$ for $g_x(m_t) = g_1(m_t)$ and $\lambda_S(m_t) = \lambda_{SM}(m_t) = 0.13$. The thin red line denotes the frontier above which a Landau pole of λ_H appears below the Planck scale. The thin blue line denotes the absolute stability frontier. Below the thin green line the positivity condition fails at some renormalisation scale (its wavy shape is a numerical artifact). The yellow region is disallowed by invisible Higgs decays. The green area denotes LEP exclusions on Higgs-like scalars. In the outer red area positivity fails at the low scale, while in the orange area no physical solution of the vev v_x exists. The blue area denotes an excess of the h_1 Higgs couplings to vector bosons (κ_V). The remaining allowed region is in white. The points (in the white region) coloured with respect to the mass of the extra Higgs boson M_{h_2} are those for which also $\Omega_{DM} h^2$ constraint (4.2) is fulfilled.

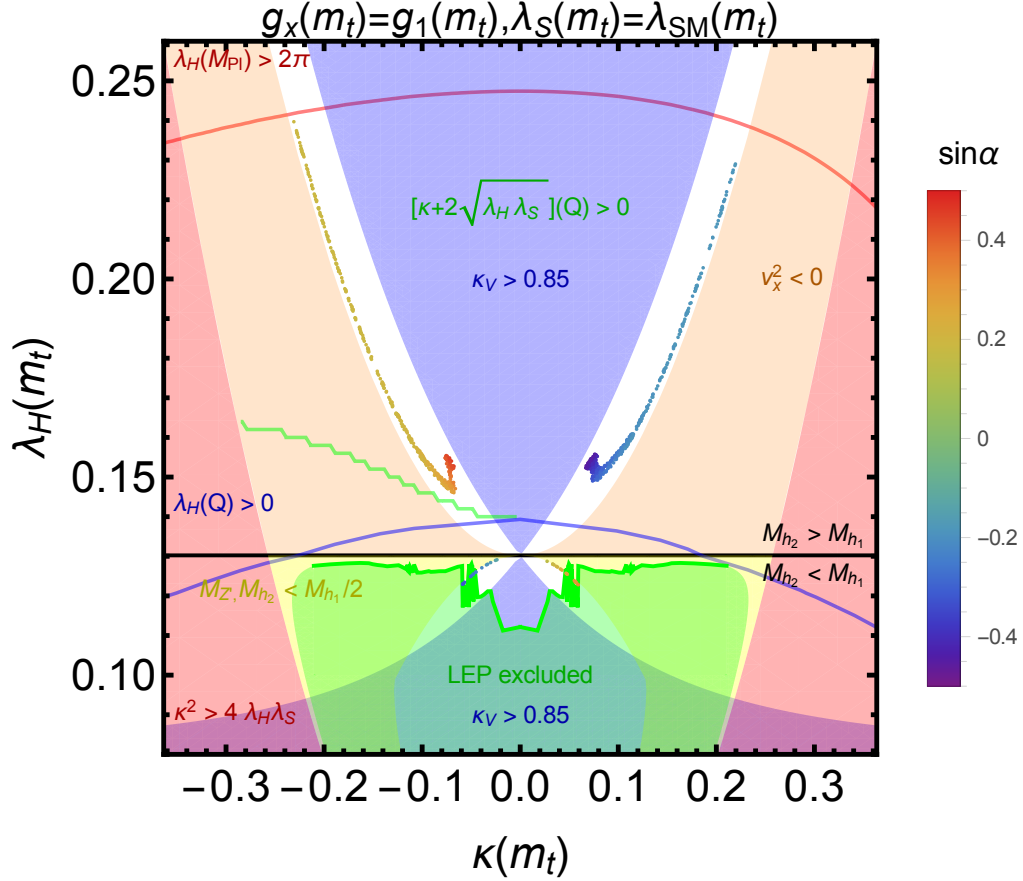


Figure 10. Same as in fig. 9 however colouring of allowed points is here with respect to $\sin \alpha$.

4.4 Direct detection of Dark Matter

Interactions of VDM with nucleons are mediated by the Higgs particles. For the elastic scattering cross section we obtain

$$\sigma_{Z'N} = \frac{\mu^2}{4\pi} g_x^2 g_{hNN}^2 \sin^2 2\alpha \left(\frac{1}{M_{h1}^2} - \frac{1}{M_{h2}^2} \right)^2, \quad (4.3)$$

where $\mu = M_{Z'} M_N / (M_N + M_{Z'})$ is nucleon-DM reduced mass, $g_{hNN} = 1/v \langle N | \sum_q m_q \bar{q} q | N \rangle$ is the effective Higgs to nucleon coupling [52].

In this subsection we are going to show results for $\sigma_{Z'N}$ as a function of $M_{Z'}$ for those points (green points in figs. 9 - 11) in the parameter space which satisfy all the constraints including the DM abundance. In the following subsection we are showing results obtained with micrOMEGAs for λ_S fixed at $\lambda_S = 0.2$.

4.4.1 Light dark matter

We start with the case of $\lambda_H < \lambda_{SM}$. Then, since v_x is limited from above as in (2.20) and the scanning interval for g_x is $0.1 < g_x < 1$, therefore the DM mass is bounded

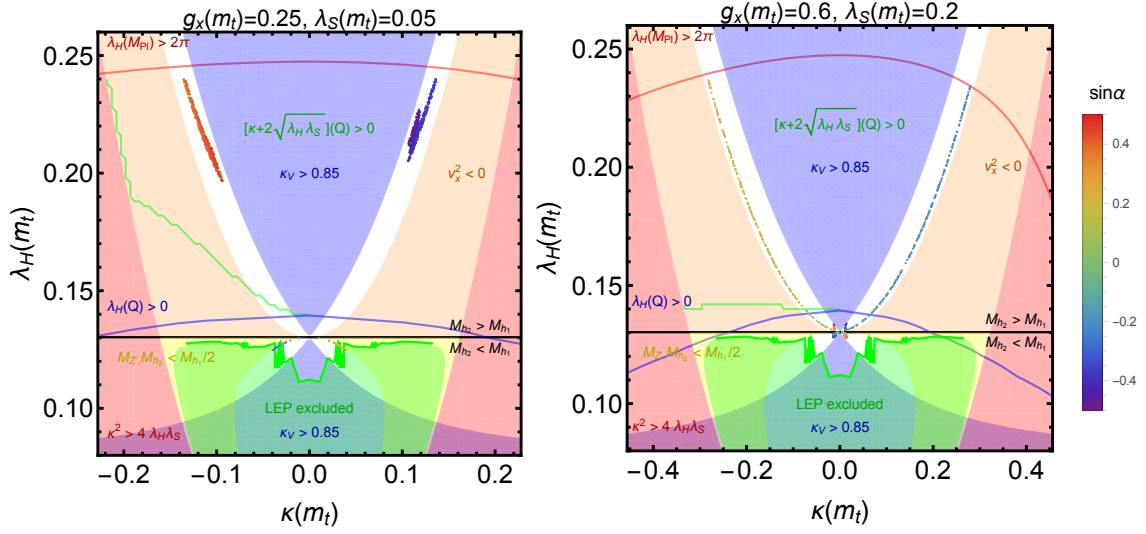


Figure 11. Same as in figs. 10, however for $g_x(m_t) = 0.25$ and $\lambda_S(m_t) = 0.05$ (left panel) and for $g_x(m_t) = 0.6$ and $\lambda_S(m_t) = 0.2$ (right panel).

from above by $M_{Z'} < v(\lambda_{SM}/\lambda_S)^{1/2} \sim 200$ GeV. It turns out that in practice there is no consistent points in the parameter space with $M_{Z'} \geq 120$ GeV. Note also that in order to prevent invisible h_1 decays $h_1 \rightarrow Z'Z'$ it is required that $M_{Z'} > 62.9$ GeV, so the allowed range for DM mass is $62.9 \text{ GeV} < M_{Z'} < 120$ GeV. In figs. 12 and 13 we are showing $\sigma_{Z'N}$ coloured with respect g_x , M_{h_2} and $\sin^2(2\alpha)$ in order to learn properties of the points that are plotted. We also show experimental limits for $\sigma_{Z'N}$ from XENON100, LUX (2013) and anticipated results for XENON 1T. As it is seen from the figures, points that are consistent with the present data correspond to medium gauge coupling $g_x \sim 0.5$, h_2 slightly lighter than the observed Higgs $M_{h_2} \sim 110 \div 125$ GeV and small mixing angle $0 \lesssim \alpha \lesssim \pi/8$. The DM mass varies between 60 and 120 GeV with heavier states favoured.

Fig. 14 is helpful in order to understand why there is no points in the parameter space with $M_{Z'} \gtrsim 120$ GeV. As it is seen in the right panel of the figure for large $M_{Z'}$ the DM abundance $\Omega_{DM}h^2$ is very small since almost all annihilation channels (except h_1h_1 and $t\bar{t}$) are open for Z' of that mass (so that the annihilation cross section is large). It is also instructive to look at correlations between M_{h_2} and $M_{Z'}$ shown in the left panel of fig. 14. It turns out that there are two regions consistent with the constraints: *i*) $M_{Z'} \sim 65$ GeV and *ii*) $M_{Z'} \sim M_{h_2} - 5$ GeV. The first one corresponds to the vicinity of h_1 resonance in the right plot in the figure. The dip at 62.9 GeV is quite steep such that deviation by about 5 GeV is sufficient to reach $\Omega_{DM}h^2 \sim 0.1$. The other side of the resonance is excluded by the requirement of no invisible h_1 decays. In fact it is also easy to understand the second region that corresponds to the other side of the summit seen to the right of the h_1 resonance in the right panel. There the sudden drop of $\Omega_{DM}h^2$ is caused by the opening of h_2h_2 final state. In a real case, since annihilating Z' pairs are not exactly at rest, therefore the h_2h_2 channel opens by 5 GeV earlier.

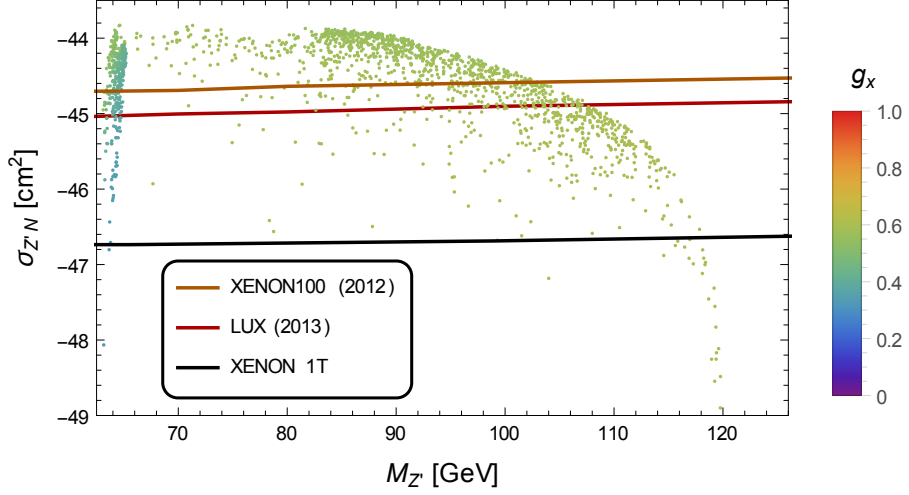


Figure 12. The figure shows the DM-nucleon cross section, $\sigma_{Z'N}$, as a function of the DM mass $M_{Z'}$ for points which satisfy all other constraints for $\lambda_H < \lambda_{SM}$. The singlet quartic coupling is fixed at $\lambda_S = 0.2$. Colouring corresponds to the strength of the gauge coupling g_x . The nearly horizontal lines are the experimental limits for $\sigma_{Z'N}$ from XENON100, LUX (2103) and anticipated results for XENON 1T.

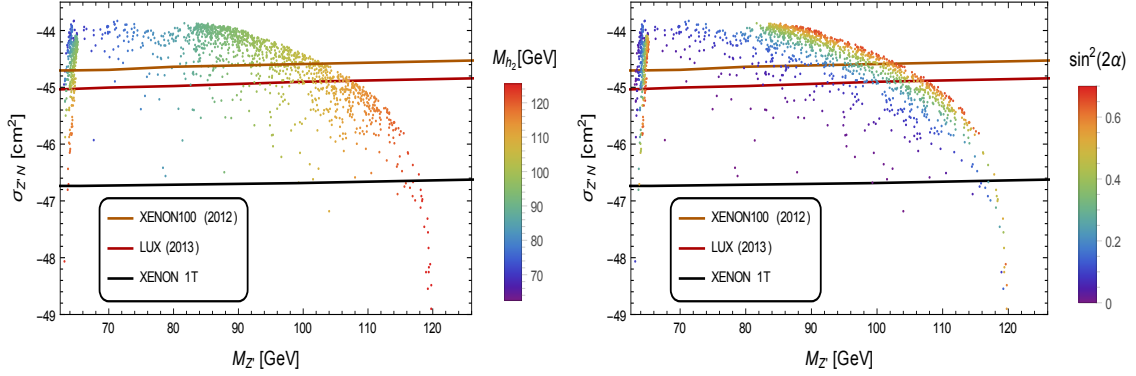


Figure 13. Same as in fig. 12, but colouring is with respect to M_{h_2} and $\sin^2(2\alpha)$ for the left and the right panel, respectively.

4.4.2 Heavy dark matter

In this section we are considering the case $\lambda_H > \lambda_{SM}$. Then, since v_x is limited from below as in (2.21) and the scanning interval for g_x starts at 0.1 therefore the DM mass is bounded from below by $M_{Z'} > 0.1v(\lambda_{SM}/\lambda_S)^{1/2} \sim 20$ GeV. However since invisible Higgs decays should be prevented therefore Z' must be even heavier, so that here $M_{Z'} > 62.9$ GeV. Results for $\sigma_{Z'N}$ are presented in a similar manner as in the case of the light DM, so in figs. 15 and 16 we are showing the cross section plotted against the DM mass $M_{Z'}$ with colouring corresponding to g_x , M_{h_2} and $\sin^2(2\alpha)$. As it is seen from the figures there exist points that lay below the LUX 2013 upper limit, they correspond to medium gauge coupling $g_x \sim 0.2 \div 0.6$, wide range of M_{h_2} varying from 130 GeV up to 1000 GeV and small mixing angle $0 \lesssim \alpha \lesssim \pi/8$. The allowed DM mass varies between 62.9 GeV to 1000 GeV.

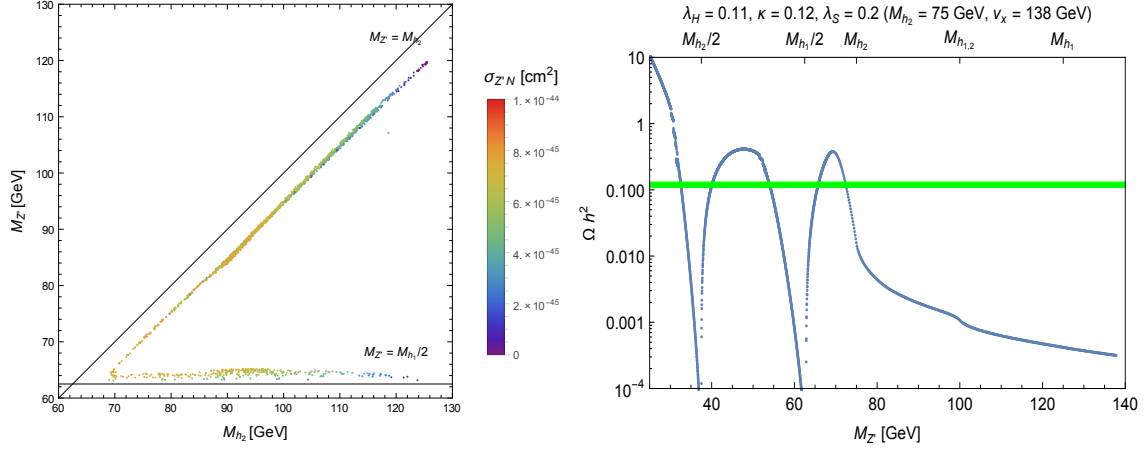


Figure 14. The left panel illustrates correlation between M_{h_2} and $M_{Z'}$, while the right one shows predictions for $\Omega_{DM} h^2$ as a function of $M_{Z'}$. The colouring corresponds to the cross section $\sigma_{Z'N}$. Above the right box resonances and channels which open as $M_{Z'}$ increases are shown. Coordinates in the parameter space ($\lambda_H, \kappa, \lambda_S$) and corresponding M_{h_2} and v_x are shown above the right panel.

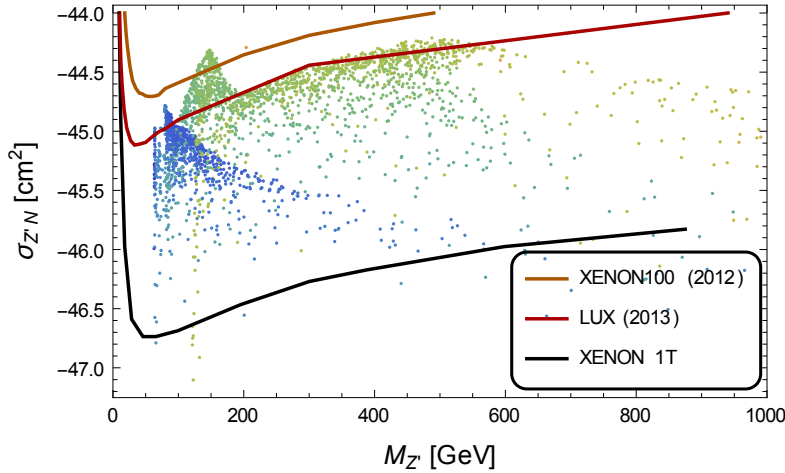


Figure 15. The figure shows the DM-nucleon cross section, $\sigma_{Z'N}$, as a function of the DM mass $M_{Z'}$, for points which satisfy all other constraints for $\lambda_H > \lambda_{SM}$. The singlet quartic coupling is fixed at $\lambda_S = 0.2$. Colouring corresponds to the strength of the gauge coupling g_x . The solid lines are the experimental limits for $\sigma_{Z'N}$ from XENON100, LUX (2013) and anticipated results for XENON 1T.

It is worth understanding the origin of points that compose the blue and green hills in the vicinity of 100 GeV in fig. 15. As seen from the figure they correspond to different strengths of the gauge coupling constant: the left one is made of points with $g_x \sim 0.2$ while for the right one the coupling is typically larger $g_x \sim 0.5$. The purpose of right panels in figs. 17 and 18 is to illustrate $\Omega_{DM} h^2$ dependance on $M_{Z'}$ for representative points ($\lambda_H, \kappa, \lambda_S$) in the parameter space. Note in the left panels of the figures that points in the space ($M_{Z'}, M_{h_2}$) are grouped into two rough sets, one for $M_{Z'} \gtrsim M_{h_2}/2$ and the

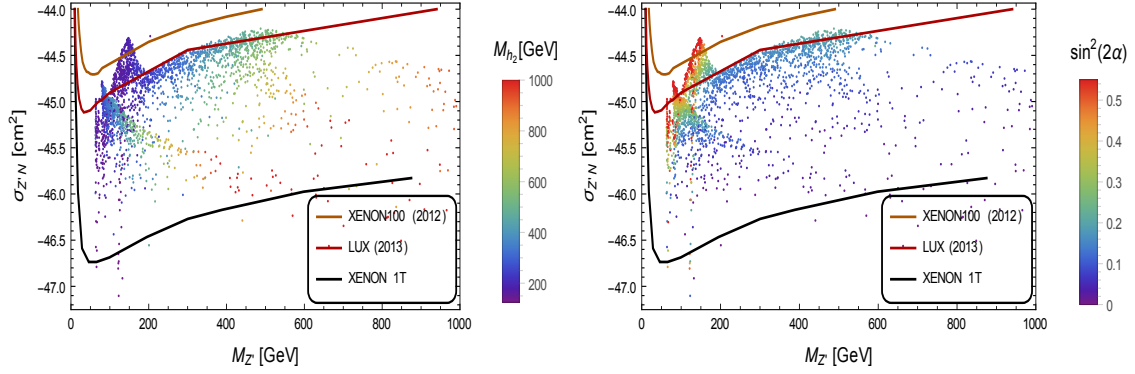


Figure 16. Same as in fig. 15, but colouring is with respect to M_{h_2} and $\sin^2(2\alpha)$ for the left and the right panel, respectively.

other for $M_{Z'} \lesssim M_{h_2}/2$. Inspecting the right panel of fig. 17 it is easy to see that the later group is composed of points sitting on the left slope of a heavy Higgs (h_2) resonance (at $M_{h_2} = 400$ GeV for this particular example). Since the resonance dip is relatively wide in this case, therefore the shift above the nominal resonance is substantial, typically of the order of 100 GeV. Then when $M_{Z'}$ increases eventually $h_2 h_2$ channel opens up, the cross section increases and $\Omega_{DM} h^2$ drops leading to higher $M_{Z'}$ consistent with the observed DM abundance, that explains the other group of points in e.g. fig. 17 located above $M_{Z'} \sim M_{h_2}/2$. The two groups are separated by the presence of the summit in $\Omega_{DM} h^2$ between them. The fig. 18 shows that the two groups have different g_x and therefore they could be identified as the points that compose the two hills in fig. 15: the blue hill is made of points that lay below $M_{Z'} \sim M_{h_2}/2$ while the green one of those with $M_{Z'} \gtrsim M_{h_2}/2$. The right panel in fig. 18 illustrates the mechanism of the very strong correlation between $M_{Z'}$ and M_{h_2} that is observed for large $M_{Z'}$ along the line $M_{Z'} \sim M_{h_2}$. As it is seen from the figure the correlation is caused by the steep drop in $\Omega_{DM} h^2$ that corresponds to opening of $h_2 h_2$ final state.

Constraints coming from the direct detection can be compared with results of [17]. However, a detailed comparison is quite complicated, therefore we limit ourself to a conclusion that qualitatively results obtained in [17] for the Abelian case agree with those found here. The results presented in the fig. 2 therein present similar behaviour to those of fig. 17 in this work. It can be seen that for a given M_{h_2} , when $M_{Z'}$ approaches $M_{h_2}/2$ the nucleon scattering cross section diminishes and LUX bounds can be easily satisfied, whereas for $M_{Z'}$ between $(M_{h_1} + M_{h_2})/2$ and M_{h_2} the cross section is substantially larger (the points for $M_{h_2} < 600$ GeV). Similarly the LUX bounds constrain the vicinity of $M_{Z'} = 80$ GeV.

5 Summary

In this paper we explored an extension of the Standard Model gauge symmetry by an extra $U(1)_X$ factor. The scalar sector of the model consists of a standard $SU(2)_L$ doublet (H) and a complex scalar (S) charged under this $U(1)_X$ in order to provide a mass for

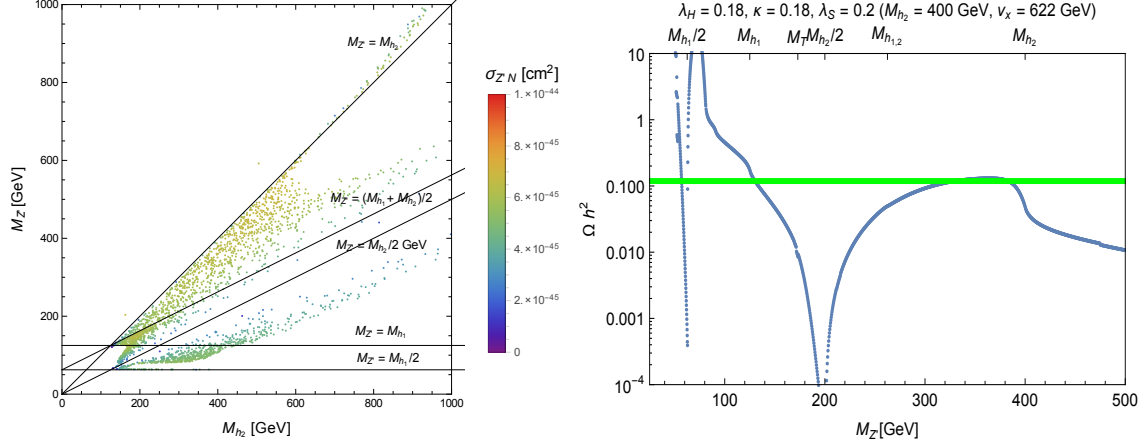


Figure 17. The left panel illustrates correlation between M_{h_2} and $M_{Z'}$, while the right one shows predictions for $\Omega_{DM} h^2$ as a function of $M_{Z'}$. The colouring corresponds to the coupling $\sigma_{Z'N}$. Above the right box resonances and channels which open as $M_{Z'}$ increases are shown. Coordinates in the parameter space $(\lambda_H, \kappa, \lambda_S)$ and corresponding M_{h_2} and v_x are shown above the right panel.

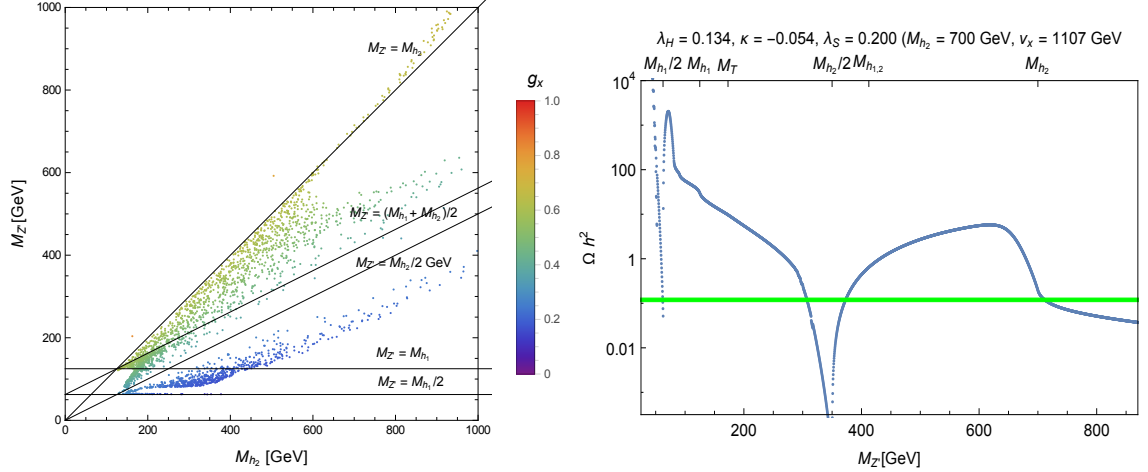


Figure 18. The left panel illustrates correlation between M_{h_2} and $M_{Z'}$, while the right one shows predictions for $\Omega_{DM} h^2$ as a function of $M_{Z'}$. The colouring corresponds to the cross section g_x . Above the right box resonances and channels which open as $M_{Z'}$ increases are shown. Coordinates in the parameter space $(\lambda_H, \kappa, \lambda_S)$ and corresponding M_{h_2} and v_x are shown above the right panel.

the extra gauge boson. The possible spectrum of scalar states and mixings between them have been discussed in detail. Adopting 2-loop RGE running we have required the vacuum stability (positivity) conditions to be valid up to the imposed cutoff scale ($Q = M_{Pl}$) of the model.

We have compared the sensitivity of the running of the scalar quartic couplings and the stability of the vacuum on the loop order of the RGEs and found that the 2-loop RGEs make a significant effect on the 1-loop result, which could be improved further with higher

order corrections.

We found that an increase in $\lambda_H(m_t)$ by even a modest amount easily eliminates the electroweak vacuum stability problem up to the Planck scale, which is possible due to the additional degrees of freedom in this theory. When the Higgs portal $\kappa|S|^2|H|^2$ is present (so $\kappa \neq 0$) then the initial value $\lambda_H(m_t)$ could be chosen larger than its Standard Model value (where it is fixed by the Higgs mass measurement) in this way escaping the dangerous possibility of $\lambda_H(Q)$ becoming negative. In addition the model discussed here can have a stable vacuum even if $\lambda_H(m_t)$ is chosen *below* its Standard Model value, since the RGE beta function for λ_H contains an extra *positive* contribution proportional to κ^2 which can lift λ_H efficiently enough while running up. For this mechanism to work $\kappa(m_t)$ must be large enough.

The presence of an extra neutral scalar makes the phenomenology of the scalar sector more attractive and richer but still testable at the LHC and future colliders. We have focused here on dark matter aspects of the model. The parameter space of the models has been investigated in detail and regions consistent with theoretical, collider and cosmological constraints have been determined. In particular we have shown that the DM-nucleon cross section could be consistent with the LUX and XENON100 limits, and also looked at why this is so. It has also been shown that the anticipated XENON 1T limits on $\sigma_{Z'N}$ may be satisfied within this model.

Acknowledgments

BG and MD acknowledge partial support by the National Science Centre (Poland) research project, decision no DEC-2014/13/B/ST2/03969. This work was partially supported by the Foundation for Polish Science International PhD Projects Programme co-financed by the EU European Regional Development Fund. This work has also been partially supported by National Science Centre (Poland) under research grant DEC-2012/04/A/ST2/00099.

A Relic abundance

In this appendix we present a detailed account of the tree-level calculation of the relic abundance in this model. This has been used to compare with the result generated with micrOMEGAs.

A.1 Thermally averaged cross-section

Thermally averaged cross-section is defined as the annihilation cross section σ times Møller velocity v averaged over the Boltzmann distribution

$$\langle \sigma v \rangle = \frac{\int \sigma v \exp(-\sqrt{p_1^2 + M_{Z'}^2}/T) \exp(-\sqrt{p_2^2 + M_{Z'}^2}/T) d^3 p_1 d^3 p_2}{\int \exp(-\sqrt{p_1^2 + M_{Z'}^2}/T) \exp(-\sqrt{p_2^2 + M_{Z'}^2}/T) d^3 p_1 d^3 p_2}. \quad (\text{A.1})$$

In the nonrelativistic limit $m \gg T$ it can be approximated using the formula

$$\langle \sigma |v| \rangle = \left[\frac{\hat{\sigma}(s)}{4M_{Z'}^2} + \left(\frac{3}{2} \hat{\sigma}'(s) - \frac{\hat{\sigma}(s)}{4M_{Z'}^4} \right) \frac{1}{x} + O\left(\frac{1}{x^2}\right) \right]_{s=4M_{Z'}^2}, \quad (\text{A.2})$$

where $x \equiv \frac{M_{Z'}}{T}$ and $\hat{\sigma}(s) = 2\sqrt{s(s - 4M_{Z'}^2)}\sigma(s)$ can be written as the sum of contributions coming from all possible final states

$$\hat{\sigma} = \sum_f \hat{\sigma}_{\bar{f}f} + \hat{\sigma}_{W^+W^-} + \hat{\sigma}_{ZZ} + \hat{\sigma}_{h_1h_1} + \hat{\sigma}_{h_1h_2} + \hat{\sigma}_{h_2h_2}. \quad (\text{A.3})$$

Cross sections $\hat{\sigma}$ for fermions and vector bosons (presented in A.4) can be easily expressed as a functions of s only, but for annihilations into scalars the amplitudes squared depend also on the Mandelstam variable t . Therefore respective $\hat{\sigma}(s)$ needs to be written as

$$\hat{\sigma}_{h_ih_j}(s) = \frac{1}{9(1 + \delta_{ij})} \beta(M_{h_i}, M_{h_j}) \int_0^\pi d\theta \frac{\sin \theta}{2} f(s, t) d\theta, \quad (\text{A.4})$$

where $f(s, t)$ is the respective sum of all amplitudes squared for given i, j and t can be expressed by s and θ using

$$t = M_{h_i}^2 + M_{Z'}^2 - \sqrt{\frac{-2s(M_{h_i}^2 + M_{h_j}^2) + (M_{h_i}^2 - M_{h_j}^2)^2 + s^2}{4}} + sM_{h_i}^2 \\ + \frac{1}{2} \sqrt{\frac{s^2 - 4M_{Z'}^2}{s}} \sqrt{\frac{-2s(M_{h_i}^2 + M_{h_j}^2) + (M_{h_i}^2 - M_{h_j}^2)^2 + s^2}{s}} \cos \theta. \quad (\text{A.5})$$

In the nonrelativistic limit, using the formula (A.2), this tedious integration of $f(s, t)$ can be avoided by changing the order of the limit and the integral [53], then

$$\hat{\sigma}_{h_ih_j}(s = 4M_{Z'}^2) = \frac{1}{9(1 + \delta_{ij})} \beta(M_{h_i}, M_{h_j}) f(4M_{Z'}^2, t(s = 4M_{Z'}^2)), \quad (\text{A.6})$$

where $t(s = 4M_{Z'}^2) = (M_{h_i}^2 + M_{h_j}^2)/2 - M_{Z'}^2$; note that this expression does not depend on $\cos \theta$, therefore the integration is trivial and gives factor 1. Similarly for the derivative we have

$$\hat{\sigma}'_{h_ih_j}(s = 4M_{Z'}^2) = \frac{1}{9(1 + \delta_{ij})} \beta(M_{h_i}, M_{h_j}) \times \\ \left[\frac{1}{\beta} \frac{d\beta}{ds} f(s, t) + \frac{\partial f(s, t)}{\partial s} - \frac{1}{2} \frac{\partial f(s, t)}{\partial t} + \right. \\ \left. + \left((M_{h_i}^2 - M_{h_j}^2)^2 + \frac{1}{12} (2M_{Z'}^2 - M_{h_i}^2 - M_{h_j}^2) \right) \frac{\partial^2 f(s, t)}{\partial t^2} \right]_{s=4M_{Z'}^2, t=t(s=4M_{Z'}^2)}. \quad (\text{A.7})$$

The presence of the last term comes from the fact, that $t'(s) = a(s) + b(s) \cos \theta$, where $a(4M_{Z'}^2) = -1/2$ and $b(4M_{Z'}^2) = \infty$. On the other hand integral of $\cos \theta$ vanishes, therefore one needs to calculate the second derivative to determine the limit.

A.2 Relevant vertices

Scalar mixing matrix

$$R = \begin{pmatrix} \cos \alpha & -\sin \alpha \\ \sin \alpha & \cos \alpha \end{pmatrix} \quad (\text{A.8})$$

$V_i^{Z'} = i \frac{2M_{Z'}^2}{v_x} R_{2i}$	$i \frac{2M_Z^2}{v} R_{1i}$	$i \frac{2M_W^2}{v} R_{1i}$	$i \frac{M_F}{v} R_{1i}$	$V_{ij}^{Z'} = i \frac{2M_{Z'}^2}{v_x^2} R_{2i} R_{2j}$
$V_{ijk}^h = i[\kappa v(R_{1i}R_{2j}R_{2k} + R_{2i}R_{1j}R_{2k} + R_{2i}R_{2j}R_{1k})$ $+ \kappa v_x(R_{2i}R_{1j}R_{1k} + R_{1i}R_{2j}R_{1k} + R_{1i}R_{1j}R_{2k})$ $+ 6\lambda v(R_{1i}R_{1j}R_{1k}) + 6\lambda_s v_x(R_{2i}R_{2j}R_{2k})]$				

A.3 Useful formulas

- Lorentz invariant phase space

$$\beta(m_1, m_2) = \frac{1}{8\pi} \sqrt{1 - \frac{2(m_1^2 + m_2^2)}{s} + \frac{(m_1^2 - m_2^2)^2}{s^2}}$$

$$\beta(m) = \frac{1}{8\pi} \sqrt{1 - \frac{4m^2}{s}}$$
(A.9)

- Sum over polarizations of a vector boson

$$\Xi(m) = 3 - \frac{s}{m^2} + \frac{s^2}{4m^4}$$
(A.10)

- Sum over spins of a fermion

$$\Theta(m) = 2s(1 - \frac{4m^2}{s})$$
(A.11)

- Propagators

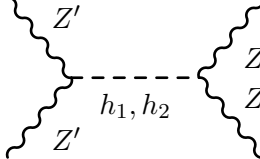
$$G_1(p) = \frac{i}{p^2 - M_{h_1}^2 + i\Gamma_{h_1} M_{h_1}},$$

$$G_2(p) = \frac{i}{p^2 - M_{h_2}^2 + i\Gamma_{h_2} M_{h_2}},$$

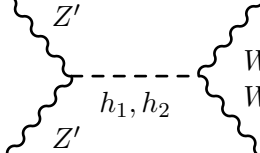
$$\Sigma^2 = |G_1(\sqrt{s}) - G_2(\sqrt{s})|^2 = \frac{(\Gamma_1 M_{h_1} - \Gamma_2 M_{h_2})^2 + (M_{h_1}^2 - M_{h_2}^2)^2}{(\Gamma_1^2 M_{h_1}^2 + (s - M_{h_1}^2)^2)((s - M_{h_2}^2)^2 + \Gamma_2^2 M_{h_2}^2)},$$

$$\Sigma_h = i \left(V_1^{Z'} V_{1ij}^h G_1(\sqrt{s}) + V_{2ij}^h V_2^{Z'} G_2(\sqrt{s}) \right)$$
(A.12)

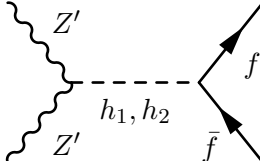
A.4 Z' annihilation cross section formulae



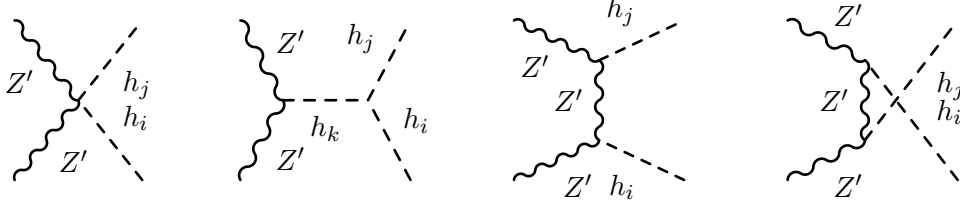
$$\hat{\sigma}_{ZZ}(s) = \frac{\beta(M_Z)}{18} \Xi(M_{Z'}) \Xi(M_Z) \left(\frac{4M_Z M_{Z'}}{vv_x} \right)^2 \cos^2 \alpha \sin^2 \alpha \Sigma^2 \quad (\text{A.13})$$



$$\hat{\sigma}_{W^+W^-}(s) = \frac{\beta(M_W)}{9} \Xi(M_{Z'}) \Xi(M_W) \left(\frac{4M_W M_{Z'}}{vv_x} \right)^2 \cos^2 \alpha \sin^2 \alpha \Sigma^2 \quad (\text{A.14})$$



$$\hat{\sigma}_{\bar{f}f}(s) = \frac{\beta(M_F)}{9} \Theta(M_F) \Xi(M_{Z'}) \left(\frac{2M_F M_{Z'}}{vv_x} \right)^2 \cos^2 \alpha \sin^2 \alpha \Sigma^2 \quad (\text{A.15})$$



Squares of amplitudes and interference terms that contribute to the $h_i h_j$ ($i, j = 1, 2$) final state shown above are listed below where f_k stands for the square of the k th amplitude while f_{kl} for $2\Re(f_k f_l^*)$ ($k, l = 1, 2, 3, 4$).

$$f_1(s) = |V_{ij}^{Z'}|^2 \Xi(M_{Z'}) \quad (\text{A.16})$$

$$f_2(s) = |\Sigma_h|^2 \Xi(M_{Z'}) \quad (\text{A.17})$$

$$\begin{aligned} f_3(s, t) = & |V_i^{Z'} V_j^{Z'}|^2 \frac{1}{(t - M_{Z'}^2)^2} \left[2 - \frac{2t}{M_{Z'}^2} + \frac{(-M_{Z'}^2 + s/2)^2 + \frac{1}{2}(M_{h_j}^2 - M_{Z'}^2 - t)^2 + t^2 + \frac{1}{2}(-M_{h_i}^2 + M_{Z'}^2 + t)^2}{16M_{Z'}^4} + \right. \\ & \left. - \frac{(\frac{1}{4})(M_{h_j}^2 - M_{Z'}^2 - t)^2 t - \frac{1}{2}(-M_{Z'}^2 + s/2)(M_{h_j}^2 - M_{Z'}^2 - t)(-M_{h_i}^2 + M_{Z'}^2 + t) - \frac{1}{4}t(-M_{h_i}^2 + M_{Z'}^2 + t)^2}{M_{Z'}^6} \right. \\ & \left. + \frac{(M_{h_j}^2 - M_{Z'}^2 - t)^2 (-M_{h_i}^2 + M_{Z'}^2 + t)^2}{16M_{Z'}^8} \right] \quad (\text{A.18}) \end{aligned}$$

$$\begin{aligned} f_4(s, t) = & |V_i^{Z'} V_j^{Z'}|^2 \frac{1}{(M_{h_i}^2 + M_{h_j}^2 + M_{Z'}^2 - s - t)^2} \left[2 - \frac{2(M_{h_i}^2 + M_{h_j}^2 + 2M_{Z'}^2 - s - t)}{M_{Z'}^2} \right. \\ & + \frac{(-M_{Z'}^2 + s/2)^2 + (M_{h_i}^2 + M_{h_j}^2 + 2M_{Z'}^2 - s - t)^2 + \frac{1}{2}(M_{h_i}^2 + 3M_{Z'}^2 - s - t)^2 + \frac{1}{2}(-M_{h_j}^2 - 3M_{Z'}^2 + s + t)^2}{M_{Z'}^4} - \\ & \frac{\frac{1}{2}(M_{h_i}^2 + M_{h_j}^2 + 2M_{Z'}^2 - s - t)(M_{h_i}^2 + 3M_{Z'}^2 - s - t)^2 + (s/2 - M_{Z'}^2)(M_{h_i}^2 + 3M_{Z'}^2 - s - t)(-M_{h_j}^2 - 3M_{Z'}^2 + s + t)}{2M_{Z'}^6} \\ & \left. + \frac{\frac{1}{2}(M_{h_i}^2 + M_{h_j}^2 + 2M_{Z'}^2 - s - t)(-M_{h_j}^2 - 3M_{Z'}^2 + s + t)^2}{2M_{Z'}^6} + \frac{(M_{h_i}^2 + 3M_{Z'}^2 - s - t)^2 (-M_{h_j}^2 - 3M_{Z'}^2 + s + t)^2}{16M_{Z'}^8} \right] \quad (\text{A.19}) \end{aligned}$$

$$f_{12}(s) = 2|V_{ij}^{Z'}| \Xi(M_{Z'}) \Re(\Sigma_h) \quad (\text{A.20})$$

$$f_{13}(s, t) = 2|V_{ij}^{Z'} V_i^{Z'} V_j^{Z'}| \frac{1}{t - M_{Z'}^2} \left[2 - \frac{2t}{M_{Z'}^2} + \frac{(-M_{Z'}^2 + s/2)^2 + \frac{1}{4}(M_{h_j}^2 - M_{Z'}^2 - t)^2 + \frac{1}{4}(-M_{h_i}^2 + M_{Z'}^2 + t)^2}{M_{Z'}^4} \right. \\ \left. + \frac{(-M_{Z'}^2 + s/2)(M_{h_j}^2 - M_{Z'}^2 - t)(-M_{h_i}^2 + M_{Z'}^2 + t)}{4M_{Z'}^6} \right] \quad (\text{A.21})$$

$$f_{14}(s, t) = 2|V_{ij}^{Z'} V_i^{Z'} V_j^{Z'}| \frac{1}{M_{h_i}^2 + M_{h_j}^2 + M_{Z'}^2 - s - t} \left[2 - \frac{M_{h_i}^2 + M_{h_j}^2 + 2M_{Z'}^2 - s - t}{M_{Z'}^2} \right. \\ - \frac{(-M_{Z'}^2 + s/2)(M_{h_i}^2 + 3M_{Z'}^2 - s - t)(-M_{h_j}^2 - 3M_{Z'}^2 + s + t)}{M_{Z'}^4} \\ \left. + \frac{(-M_{Z'}^2 + s/2)^2 + \frac{1}{4}(M_{h_i}^2 + 3M_{Z'}^2 - s - t)^2 + \frac{1}{4}(-M_{h_j}^2 - 3M_{Z'}^2 + s + t)^2}{4M_{Z'}^6} \right] \quad (\text{A.22})$$

$$f_{23}(s, t) = 2\Re(\Sigma_h) |V_i^{Z'} V_j^{Z'}| \frac{1}{t - M_{Z'}^2} \left[2 - \frac{t}{M_{Z'}^2} + \frac{(-M_{Z'}^2 + s/2)^2 + \frac{1}{4}(M_{h_j}^2 - M_{Z'}^2 - t)^2 + \frac{1}{4}(-M_{h_i}^2 + M_{Z'}^2 + t)^2}{M_{Z'}^4} \right. \\ \left. + \frac{(-M_{Z'}^2 + s/2)(M_{h_j}^2 - M_{Z'}^2 - t)(-M_{h_i}^2 + M_{Z'}^2 + t)}{4M_{Z'}^6} \right] \quad (\text{A.23})$$

$$f_{24}(s, t) = 2\Re(\Sigma_h) |V_i^{Z'} V_j^{Z'}| \frac{1}{M_{h_i}^2 + M_{h_j}^2 + M_{Z'}^2 - s - t} \left[2 - \frac{M_{h_i}^2 + M_{h_j}^2 + 2M_{Z'}^2 - s - t}{M_{Z'}^2} \right. \\ - \frac{(-M_{Z'}^2 + s/2)(M_{h_i}^2 + 3M_{Z'}^2 - s - t)(-M_{h_j}^2 - 3M_{Z'}^2 + s + t)}{M_{Z'}^4} \\ \left. + \frac{(-M_{Z'}^2 + s/2)^2 + \frac{1}{4}(M_{h_i}^2 + 3M_{Z'}^2 - s - t)^2 + \frac{1}{4}(-M_{h_j}^2 - 3M_{Z'}^2 + s + t)^2}{4M_{Z'}^6} \right] \quad (\text{A.24})$$

$$f_{34}(s, t) = 2|V_i^{Z'} V_j^{Z'}|^2 \frac{1}{(M_{h_i}^2 + M_{h_j}^2 + M_{Z'}^2 - s - t)(t - M_{Z'}^2)} \left[2 + \frac{-M_{h_i}^2 - M_{h_j}^2 - 2M_{Z'}^2 + s}{M_{Z'}^2} \right. \\ - \frac{4(-M_{Z'}^2 + s/2)^2 + (M_{h_j}^2 - M_{Z'}^2 - t)^2 + (M_{h_i}^2 + 3M_{Z'}^2 - s - t)^2 + (-M_{h_i}^2 + M_{Z'}^2 + t)^2 + (-M_{h_j}^2 - 3M_{Z'}^2 + s + t)^2}{4M_{Z'}^4} \\ - \frac{(-M_{Z'}^2 + s/2)(M_{h_j}^2 - M_{Z'}^2 - t)(-M_{h_i}^2 + M_{Z'}^2 + t) + (-M_{Z'}^2 + s/2)(M_{h_i}^2 + 3M_{Z'}^2 - s - t)(-M_{h_j}^2 - 3M_{Z'}^2 + s + t)}{16M_{Z'}^6} \\ \left. + \frac{4(-M_{Z'}^2 + s/2)^2 + (M_{h_j}^2 - M_{Z'}^2 - t)^2 + (M_{h_i}^2 + 3M_{Z'}^2 - s - t)^2 + \frac{1}{4}(-M_{h_i}^2 + M_{Z'}^2 + t)^2 + (-M_{h_j}^2 - 3M_{Z'}^2 + s + t)^2}{4M_{Z'}^8} \right] \quad (\text{A.25})$$

B Model files for SARAH

In this appendix are included the model files used for **SARAH** [21–24], to study the model discussed in this paper. Currently **SARAH** does not implement a Z_2 symmetry for the imaginary scalar component to give $S \rightarrow S^*$, nor for the Z_2 for the $U(1)_X$ gauge field. Instead the kinetic mixing couplings have been set to vanish, $g_{1,x} = g_{x,1} \equiv 0$, to preserve this symmetry.

B.1 SMVDM.m

```

(*-----*)
(*   Particle Content   *)
(*-----*)

(* Gauge Superfields *)

Gauge[[1]]={B,   U[1], hypercharge, g1, False};
Gauge[[2]]={WB, SU[2], left,      g2,  True};
Gauge[[3]]={G,   SU[3], color,     g3,  False};
Gauge[[4]]={X,   U[1], darkcharge, gx,  False};

(* Chiral Superfields *)

FermionFields[[1]] = {q, 3, {uL, dL},    1/6, 2, 3, 0};
FermionFields[[2]] = {l, 3, {vL, eL},    -1/2, 2, 1, 0};
FermionFields[[3]] = {d, 3, conj[dR],    1/3, 1, -3, 0};
FermionFields[[4]] = {u, 3, conj[uR],    -2/3, 1, -3, 0};
FermionFields[[5]] = {e, 3, conj[eR],    1, 1, 1, 0};

(* FermionFields[[6]] = {v, 3, conj[vR], 0, 1, 1, 0}; *)

ScalarFields[[1]] = {H, 1, {Hp, H0}, 1/2, 2, 1, 0};
ScalarFields[[2]] = {S, 1,      hs,   0, 1, 1, 1};

(*-----*)
(*   DEFINITION   *)
(*-----*)

NameOfStates={GaugeES, EWSB};

(* ----- Before EWSB ----- *)

DEFINITION[GaugeES][DiracSpinors]={
  Fd1 -> {dL, 0},
  Fd2 -> {0, dR},
  Fu1 -> {uL, 0},
  Fu2 -> {0, uR},
  Fe1 -> {eL, 0},
  Fe2 -> {0, eR},
  Fv -> {vL, 0}};

DEFINITION[GaugeES][Additional]= {
  {LagHC, {Overwrite->True, AddHC->True}},
  {LagNoHC, {Overwrite->True, AddHC->False}}};

LagNoHC = (mu2 conj[H].H - lambdaH conj[H].H.conj[H].H + nu2 conj[S].S
  - lambdaS conj[S].S.conj[S].S - L3 conj[S].S.conj[H].H);

LagHC = -( Yd conj[H].d.q + Ye conj[H].e.l + Yu H.u.q );

(* Gauge Sector *)

DEFINITION[EWSB][GaugeSector] =
{
  {{VB,VWB[3]}, {VP,VZ}, ZZ},
  {{VX}, {VZp}, ZZp},
  {{VWB[1],VWB[2]}, {VWp, conj[VWp]}, ZW}};

(* ----- VEVs ----- *)

```

```

DEFINITION [EWSB] [VEVs]=
{
  {H0, {vSM, 1/Sqrt[2]}, {sigmaH, \[ImaginaryI]/Sqrt[2]}, {phiH, 1/Sqrt[2]}},
  {hs, {vX, 1/Sqrt[2]}, {sigmaS, \[ImaginaryI]/Sqrt[2]}, {phiS, 1/Sqrt[2]}}};

DEFINITION [EWSB] [MatterSector]=
{
  (* {{vL, conj[vR]}, {VL,ZM}} *)
  {{phiH, phiS}, {hh, ZH}},
  {{sigmaH, sigmaS}, {Ah, ZA}},
  {{dL}, {conj[dR]}}, {{DL, Vd}, {DR, Ud}},
  {{uL}, {conj[uR]}}, {{UL, Vu}, {UR, Uu}},
  {{eL}, {conj[eR]}}, {{EL, Ve}, {ER, Ue}}};

(*-----*)
(* Dirac-Spinors *)
(*-----*)

DEFINITION [EWSB] [DiracSpinors]={
  Fd ->{ DL, conj[DR]},
  Fe ->{ EL, conj[ER]},
  Fu ->{ UL, conj[UR]},
  Fv ->{ vL, 0}};

DEFINITION [EWSB] [GaugeES]={
  Fd1 ->{ FdL, 0},
  Fd2 ->{ 0, FdR},
  Fu1 ->{ FuL, 0},
  Fu2 ->{ 0, FuR},
  Fe1 ->{ FeL, 0},
  Fe2 ->{ 0, FeR}};

```

B.2 SPheno.m

```

(*-----*)
(* MINPAR *)
(*-----*)

OnlyLowEnergySPheno = True;

MINPAR={ {1, lambdaHINPUT},
          {2, L3INPUT},
          {3, lambdaSINPUT},
          {10, gxINPUT},
          {20, vXInput} };

ParametersToSolveTadpoles = {nu2, mu2};

RealParameters = {vSM, vX};

BoundaryLowScaleInput={
  {gx, gxINPUT},
  {glx, 0},
  {gx1, 0},
  {lambdaH, lambdaHINPUT},
  {lambdaS, lambdaSINPUT},
  {L3, L3INPUT},
  {vX, vXInput}};

BoundaryLowScaleInput={

```

```
{vSM, Sqrt[4 - mz2/(g1^2+g2^2)]}}};
```

```
ListDecayParticles = {Fu, Fe, Fd, hh, VZp, Hp};
```

```
ListDecayParticles3B = {{Fu, "Fu.f90"}, {Fe, "Fe.f90"}, {Fd, "Fd.f90"}}};
```

References

- [1] **ATLAS** Collaboration, G. Aad et al., *Observation of a new particle in the search for the Standard Model Higgs boson with the ATLAS detector at the LHC*, *Phys.Lett.* **B716** (2012) 1–29, [[arXiv:1207.7214](#)].
- [2] **CMS** Collaboration, S. Chatrchyan et al., *Observation of a new boson at a mass of 125 GeV with the CMS experiment at the LHC*, *Phys.Lett.* **B716** (2012) 30–61, [[arXiv:1207.7235](#)].
- [3] N. Cabibbo, L. Maiani, G. Parisi, and R. Petronzio, *Bounds on the Fermions and Higgs Boson Masses in Grand Unified Theories*, *Nucl.Phys.* **B158** (1979) 295–305.
- [4] P. Q. Hung, *Vacuum Instability and New Constraints on Fermion Masses*, *Phys.Rev.Lett.* **42** (1979) 873.
- [5] M. Lindner, *Implications of Triviality for the Standard Model*, *Z.Phys.* **C31** (1986) 295.
- [6] M. Lindner, M. Sher, and H. W. Zaglauer, *Probing Vacuum Stability Bounds at the Fermilab Collider*, *Phys.Lett.* **B228** (1989) 139.
- [7] P. B. Arnold, *Can the Electroweak Vacuum Be Unstable?*, *Phys.Rev.* **D40** (1989) 613.
- [8] M. Sher, *Electroweak Higgs Potentials and Vacuum Stability*, *Phys.Rept.* **179** (1989) 273–418.
- [9] M. Sher, *Precise vacuum stability bound in the standard model*, *Phys.Lett.* **B317** (1993) 159–163, [[hep-ph/9307342](#)].
- [10] B. Schrempp and M. Wimmer, *Top quark and Higgs boson masses: Interplay between infrared and ultraviolet physics*, *Prog.Part.Nucl.Phys.* **37** (1996) 1–90, [[hep-ph/9606386](#)].
- [11] G. Bertone, D. Hooper, and J. Silk, *Particle dark matter: Evidence, candidates and constraints*, *Phys.Rept.* **405** (2005) 279–390, [[hep-ph/0404175](#)].
- [12] O. Lebedev, H. M. Lee, and Y. Mambrini, *Vector Higgs-portal dark matter and the invisible Higgs*, *Phys.Lett.* **B707** (2012) 570–576, [[arXiv:1111.4482](#)].
- [13] Y. Farzan and A. R. Akbarieh, *VDM: A model for Vector Dark Matter*, *JCAP* **1210** (2012) 026, [[arXiv:1207.4272](#)].
- [14] S. Baek, P. Ko, W.-I. Park, and E. Senaha, *Higgs Portal Vector Dark Matter : Revisited*, *JHEP* **1305** (2013) 036, [[arXiv:1212.2131](#)].
- [15] S. Baek, P. Ko, and W.-I. Park, *Invisible Higgs Decay Width vs. Dark Matter Direct Detection Cross Section in Higgs Portal Dark Matter Models*, *Phys.Rev.* **D90** (2014) 055014, [[arXiv:1405.3530](#)].
- [16] T. Hambye, *Hidden vector dark matter*, *JHEP* **0901** (2009) 028, [[arXiv:0811.0172](#)].
- [17] C. Gross, O. Lebedev, and Y. Mambrini, *Non-Abelian gauge fields as dark matter*, [[arXiv:1505.0748](#)].
- [18] S. Di Chiara and K. Tuominen, *A minimal model for SU(N) vector dark matter*, [[arXiv:1506.0328](#)].

- [19] J.-H. Yu, *Vector Fermion-Portal Dark Matter: Direct Detection and Galactic Center Gamma-Ray Excess*, *Phys.Rev.* **D90** (2014) 095010, [[arXiv:1409.3227](#)].
- [20] K. Ghorbani and H. Ghorbani, *Two-portal Dark Matter*, *Phys.Rev.* **D91** (2015) 123541, [[arXiv:1504.0361](#)].
- [21] F. Staub, *From Superpotential to Model Files for FeynArts and CalcHep/CompHep*, *Comput.Phys.Comm.* **181** (2010) 1077–1086, [[arXiv:0909.2863](#)].
- [22] F. Staub, *Automatic Calculation of supersymmetric Renormalization Group Equations and Self Energies*, *Comput.Phys.Comm.* **182** (2011) 808–833, [[arXiv:1002.0840](#)].
- [23] F. Staub, *SARAH 3.2: Dirac Gauginos, UFO output, and more*, *Computer Physics Communications* **184** (2013) pp. 1792–1809, [[arXiv:1207.0906](#)].
- [24] F. Staub, *SARAH 4: A tool for (not only SUSY) model builders*, *Comput.Phys.Comm.* **185** (2014) 1773–1790, [[arXiv:1309.7223](#)].
- [25] F. Lyonnet, I. Schienbein, F. Staub, and A. Wingerter, *PyR@TE: Renormalization Group Equations for General Gauge Theories*, *Comput.Phys.Comm.* **185** (2014) 1130–1152, [[arXiv:1309.7030](#)].
- [26] W. Porod and F. Staub, *SPheno 3.1: Extensions including flavour, CP-phases and models beyond the MSSM*, *Comput.Phys.Comm.* **183** (2012) 2458–2469, [[arXiv:1104.1573](#)].
- [27] W. Porod, *SPheno, a program for calculating supersymmetric spectra, SUSY particle decays and SUSY particle production at e^+e^- colliders*, *Comput.Phys.Comm.* **153** (2003) 275–315, [[hep-ph/0301101](#)].
- [28] G. Belanger, F. Boudjema, A. Pukhov, and A. Semenov, *MicrOMEGAs: A Program for calculating the relic density in the MSSM*, *Comput.Phys.Comm.* **149** (2002) 103–120, [[hep-ph/0112278](#)].
- [29] G. Belanger, F. Boudjema, A. Pukhov, and A. Semenov, *micrOMEGAs: Version 1.3*, *Comput.Phys.Comm.* **174** (2006) 577–604, [[hep-ph/0405253](#)].
- [30] G. Belanger, F. Boudjema, A. Pukhov, and A. Semenov, *MicrOMEGAs 2.0: A Program to calculate the relic density of dark matter in a generic model*, *Comput.Phys.Comm.* **176** (2007) 367–382, [[hep-ph/0607059](#)].
- [31] G. Belanger, F. Boudjema, A. Pukhov, and A. Semenov, *micrOMEGAs3: A program for calculating dark matter observables*, *Comput.Phys.Comm.* **185** (2014) 960–985, [[arXiv:1305.0237](#)].
- [32] **LUX Collaboration** Collaboration, D. Akerib et al., *First results from the LUX dark matter experiment at the Sanford Underground Research Facility*, *Phys.Rev.Lett.* **112** (2014) 091303, [[arXiv:1310.8214](#)].
- [33] **XENON100 Collaboration** Collaboration, E. Aprile et al., *Dark Matter Results from 225 Live Days of XENON100 Data*, *Phys.Rev.Lett.* **109** (2012) 181301, [[arXiv:1207.5988](#)].
- [34] D. Buttazzo, G. Degrandi, P. P. Giardino, G. F. Giudice, F. Sala, et al., *Investigating the near-criticality of the Higgs boson*, *JHEP* **1312** (2013) 089, [[arXiv:1307.3536](#)].
- [35] S. Di Chiara, V. Keus, and O. Lebedev, *Stabilizing the Higgs potential with a Z'* , *Phys.Lett.* **B744** (2015) 59–66, [[arXiv:1412.7036](#)].
- [36] M. Gonderinger, H. Lim, and M. J. Ramsey-Musolf, *Complex Scalar Singlet Dark Matter: Vacuum Stability and Phenomenology*, *Phys.Rev.* **D86** (2012) 043511, [[arXiv:1202.1316](#)].

- [37] T. Alanne, K. Tuominen, and V. Vaskonen, *Strong phase transition, dark matter and vacuum stability from simple hidden sectors*, *Nucl.Phys.* **B889** (2014) 692–711, [[arXiv:1407.0688](#)].
- [38] N. Khan and S. Rakshit, *A study of electroweak vacuum metastability with a singlet scalar dark matter*, [arXiv:1407.6015](#).
- [39] V. Martin-Lozano, J. M. Moreno, and C. B. Park, *Resonant Higgs boson pair production in the $hh \rightarrow b\bar{b} WW \rightarrow b\bar{b}\ell^+\nu\ell^-\bar{\nu}$ decay channel*, [arXiv:1501.0379](#).
- [40] T. Robens and T. Stefaniak, *Status of the Higgs Singlet Extension of the Standard Model after LHC Run 1*, *Eur.Phys.J.* **C75** (2015), no. 3 104, [[arXiv:1501.0223](#)].
- [41] A. Falkowski, C. Gross, and O. Lebedev, *A second Higgs from the Higgs portal*, *JHEP* **1505** (2015) 057, [[arXiv:1502.01361](#)].
- [42] **ATLAS Collaboration**, G. Aad et al., *Search for invisible decays of the Higgs boson produced in association with a hadronically decaying vector boson in pp collisions at $\sqrt{s} = 8$ TeV with the ATLAS detector*, [arXiv:1504.0432](#).
- [43] **CMS Collaboration**, C. Collaboration, *Search for invisible decays of Higgs bosons in the vector boson fusion production mode*, .
- [44] **CMS Collaboration**, S. Chatrchyan et al., *Search for invisible decays of Higgs bosons in the vector boson fusion and associated ZH production modes*, *Eur.Phys.J.* **C74** (2014) 2980, [[arXiv:1404.1344](#)].
- [45] **ALEPH Collaboration, DELPHI Collaboration, L3 Collaboration, OPAL Collaboration, LEP Working Group for Higgs Boson Searches Collaboration**, S. Schael et al., *Search for neutral MSSM Higgs bosons at LEP*, *Eur.Phys.J.* **C47** (2006) 547–587, [[hep-ex/0602042](#)].
- [46] T. A. collaboration, *Measurements of the Higgs boson production and decay rates and coupling strengths using pp collision data at $s = 7$ and 8 TeV in the ATLAS experiment*, .
- [47] **CMS Collaboration**, V. Khachatryan et al., *Precise determination of the mass of the Higgs boson and tests of compatibility of its couplings with the standard model predictions using proton collisions at 7 and 8 TeV*, *Eur.Phys.J.* **C75** (2015), no. 5 212, [[arXiv:1412.8662](#)].
- [48] M. E. Peskin and T. Takeuchi, *Estimation of oblique electroweak corrections*, *Phys.Rev.* **D46** (1992) 381–409.
- [49] M. Ciuchini, E. Franco, S. Mishima, M. Pierini, L. Reina, et al., *Update of the electroweak precision fit, interplay with Higgs-boson signal strengths and model-independent constraints on new physics*, [arXiv:1410.6940](#).
- [50] E. W. Kolb and M. S. Turner, *The Early Universe*, *Front.Phys.* **69** (1990) 1–547.
- [51] **Planck Collaboration**, P. Ade et al., *Planck 2015 results. XIII. Cosmological parameters*, [arXiv:1502.0158](#).
- [52] H.-Y. Cheng, *Scalar and pseudoscalar higgs couplings with nucleons*, *Nuclear Physics B - Proceedings Supplements* **246–247** (2014), no. 0 109 – 115. Proceedings of the 9th International Symposium on Cosmology and Particle Astrophysics Proceedings of the 9th International Symposium on Cosmology and Particle Astrophysics.
- [53] L. Roszkowski, *A Simple way of calculating cosmological relic density*, *Phys.Rev.* **D50** (1994) 4842–4845, [[hep-ph/9404227](#)].