On an evolution equation in a cell motility model

Matthew S. Mizuhara^{a,1,*}, Leonid Berlyand^{a,2}, Volodymyr Rybalko^{b,2}, Lei Zhang^{c,3}

^aDepartment of Mathematics, The Pennsylvania State University, University Park, PA 16802, USA

^b Mathematical Division, B. Verkin Institute for Low Temperature Physics and Engineering of the National Academy of Sciences of Ukraine, 47 Lenin Ave., 61103 Kharkiv, Ukraine

^cInstitute of Natural Sciences and Department of Mathematics, Shanghai Jiaotong University; Key Laboratory of Scientific and Engineering Computing (Shanghai Jiao Tong University), Ministry of Education, 800 Dongchuan Road, 200240, Shanghai

Abstract

This paper deals with the evolution equation of a curve obtained as the sharp interface limit of a non-linear system of two reaction-diffusion PDEs. This system was introduced as a phase-field model of (crawling) motion of eukaryotic cells on a substrate. The key issue is the evolution of the cell membrane (interface curve) which involves shape change and net motion. This issue can be addressed both qualitatively and quantitatively by studying the evolution equation of the sharp interface limit for this system. However, this equation is non-linear and non-local and existence of solutions presents a significant analytical challenge. We establish existence of solutions for a wide class of initial data in the so-called subcritical regime. Existence is proved in a two step procedure. First, for smooth (H^2) initial data we use a regularization technique. Second, we consider non-smooth initial data that are more relevant from the application point of view. Here, uniform estimates on the time when solution exists rely on a maximum principle type argument. We also explore the long time behavior of the model using both analytical and numerical tools. We prove the nonexistence of traveling wave solutions with nonzero velocity. Numerical experiments show that presence of non-linearity and asymmetry of the initial curve results in a net motion which distinguishes it from classical volume preserving curvature motion. This is done by developing an algorithm for efficient numerical resolution

^{*}Corresponding author

Email addresses: msm3440psu.edu (Matthew S. Mizuhara), lvb20psu.edu (Leonid Berlyand), vrybalko@ilt.kharkov.ua (Volodymyr Rybalko), lzhang20120sjtu.edu.cn (Lei Zhang)

¹This author was supported by the Department of Defense (DoD) through the National Defense Science & Engineering Graduate Fellowship (NDSEG) Program. He also received partial support from NSF grants DMS-1106666 and DMS-1405769.

 $^{^2\}mathrm{This}$ author was supported by NSF grants DMS-1106666 and DMS-1405769.

 $^{^3 {\}rm The}$ work of this author was supported by NSFC grant 11471214 and 1000 Plan for Young Scientists of China.

of the non-local term in the evolution equation.

Keywords: sharp interface limit equation, existence, non-linear and non-local evolution equation, eukaryotic cell motility 2010 MSC: 35Q92, 35K55, 65-04, 92B05

1. Introduction

1.1. Phase field PDE model of cell motility

This work is motivated by a 2D phase field model of crawling cell motility introduced in [21]. This model consists of a system of two PDEs for the phase field function and the orientation vector due to polymerization of actin filaments inside the cell. In addition it obeys a volume preservation constraint. In [1] this system was rewritten in the following simplified form suitable for asymptotic analysis so that all key features of its qualitative behavior are preserved.

Let $\Omega \subset \mathbb{R}^2$ be a smooth bounded domain. Then, consider the following phase field PDE model of cell motility, studied in [1]:

$$\frac{\partial \rho_{\varepsilon}}{\partial t} = \Delta \rho_{\varepsilon} - \frac{1}{\varepsilon^2} W'(\rho_{\varepsilon}) - P_{\varepsilon} \cdot \nabla \rho_{\varepsilon} + \lambda_{\varepsilon}(t) \quad \text{in } \Omega, \tag{1.1}$$

$$\frac{\partial P_{\varepsilon}}{\partial t} = \varepsilon \Delta P_{\varepsilon} - \frac{1}{\varepsilon} P_{\varepsilon} - \beta \nabla \rho_{\varepsilon} \quad \text{in } \Omega,$$
(1.2)

where

$$\lambda_{\varepsilon}(t) = \frac{1}{|\Omega|} \int_{\Omega} \left(\frac{1}{\varepsilon^2} W'(\rho_{\varepsilon}) + P_{\varepsilon} \cdot \nabla \rho_{\varepsilon} \right) \, dx,$$

is a Lagrange multiplier term responsible for total volume preservation of ρ_{ε} , and

$$W(\rho) = \frac{1}{4}\rho^2 (1-\rho)^2$$
(1.3)

is the Allen-Cahn (scalar Ginzburg-Landau) double equal well potential, and $\beta \geq 0$ is a physical parameter (see [21]).

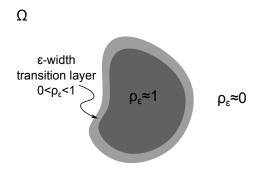


Figure 1: Sketch of phase-field parameter ρ_{ε}

In (1.1)-(1.2), $\rho_{\varepsilon} \colon \Omega \to \mathbb{R}$ is the phase-field parameter that, roughly speaking, takes values 1 and 0 inside and outside, respectively, a subdomain $D(t) \subset \Omega$ occupied by the moving cell. These regions are separated by a thin "interface layer" of width $O(\varepsilon)$ around the boundary $\Gamma(t) := \partial D(t)$, where $\rho_{\varepsilon}(x, t)$ sharply transitions from 1 to 0. The vector valued function $P_{\varepsilon} \colon \Omega \to \mathbb{R}^2$ models the orientation vector due to polymerization of actin filaments inside the cell. On the boundary $\partial\Omega$ Neumann and Dirichlet boundary conditions respectively are imposed: $\partial_{\nu}\rho_{\varepsilon} = 0$ and $P_{\varepsilon} = 0$.

It was shown in [1] that $\rho_{\varepsilon}(x,t)$ converges to a characteristic function $\chi_{D(t)}$ as $\varepsilon \to 0$, where $D(t) \subset \mathbb{R}^2$. Namely, the phase-field parameter $0 \le \rho_{\varepsilon}(x,t) \le 1$ is equal to 1 when $x \in D(t)$ and equal to 0 outside of D(t). This is referred to as the sharp interface limit of ρ_{ε} and we write $\Gamma(t) := \partial D(t)$. More precisely, given a closed non self-intersecting curve $\Gamma(0) \subset \mathbb{R}^2$, consider the initial profile

$$\rho_{\varepsilon}(x,0) = \theta_0 \left(\frac{\operatorname{dist}(x,\Gamma(0))}{\varepsilon} \right)$$

where

$$\theta_0(z) = \frac{1}{2} \left(\tanh\left(\frac{z}{2\sqrt{2}}\right) + 1 \right)$$

is the standing wave solution of the Allen-Cahn equation, and $dist(x, \Gamma(0))$ is the signed distance from the point x to the curve $\Gamma(0)$. Then, $\rho_{\varepsilon}(x,t)$ has the asymptotic form

$$\rho_{\varepsilon}(x,t) = \theta_0 \left(\frac{\operatorname{dist}(x,\Gamma(t))}{\varepsilon} \right) + O(\varepsilon),$$

where $\Gamma(t)$ is a curve which describes the boundary of the cell.

It was formally shown in [1] that the curves $\Gamma(t)$ obey the evolution equation

$$V(s,t) = \kappa(s,t) + \Phi(V(s,t)) - \frac{1}{|\Gamma(t)|} \int_{\Gamma} \kappa(s',t) + \Phi(V(s',t))ds',$$
(1.4)

where s is the arc length parametrization of the curve $\Gamma(t)$, V(s, t) is the normal velocity of curve $\Gamma(t)$ w.r.t. inward normal at location s, $|\Gamma(t)|$ is the length of $\Gamma(t)$, $\kappa(s, t)$ is the signed curvature of $\Gamma(t)$ at location s, and $\Phi(\cdot)$ is a known smooth, non-linear function.

Remark 1. In [1] it was shown that $\Phi(V) = \beta \Phi_0(V)$ where $\Phi_0(V)$ is given by the equation

$$\Phi_0(V) := \int_{\mathbb{R}} \psi(z; V) (\theta'_0)^2 dz \tag{1.5}$$

and $\psi(z) = \psi(z; V)$ is the unique solution of

$$\psi''(z) + V\psi'(z) - \psi(z) + \theta'_0 = 0, \qquad (1.6)$$

with $\psi(\pm \infty) = 0$.

The case $\beta = 0$ in equations (1.1)-(1.2) leads to $\Phi \equiv 0$ in (1.4), thus reducing to a mass preserving analogue of the Allen-Cahn equation. Properties of this equation were studied in [6, 11], and it was shown that the sharp interface limit as $\varepsilon \to 0$ recovers volume preserving mean curvature motion: $V = \kappa - \frac{1}{|\Gamma|} \int_{\Gamma} \kappa ds$.

Equations (1.1)-(1.2) are a singularly perturbed parabolic PDE system in two spatial dimensions. Its sharp interface limit given by (1.4) describes evolution of the curve $\Gamma(t)$ (the sharp interface). Since V(s,t) and $\kappa(s,t)$ are expressed via first and second derivatives of $\Gamma(t)(=\Gamma(s,t))$, equation (1.4) can be viewed as the second order PDE for $\Gamma(s,t)$. Since this PDE has spatial dimension one and it does not contain a singular perturbation, qualitative and numerical analysis of (1.4) is much simpler than that of the system (1.1)-(1.2).

Remark 2. It was observed in [1] that both the analysis and the behavior of solutions of system (1.1)-(1.2) crucially depends on the parameter β . Specifically there is critical value β_{cr} such that for $\beta > \beta_{cr}$ complicated phenomena of non-uniqueness and hysteresis arise. This critical value is defined as the maximum β for which $V - \beta \Phi_0(V)$ is a monotone function of V.

While this supercritical regime is a subject of the ongoing investigation, in this work focus on providing a rigorous analysis of subcritical regime $\beta < \beta_{cr}$. For equation (1.4) the latter regime corresponds to the case of monotone function $V - \Phi(V)$.

1.2. Biological background: cell motility problem

In [21] a phase field model that describes crawling motion of keratocyte cells on substrates was introduced. Keratocyte cells are typically harvested from scales of fish (e.g., cichlids [13]) for *in vitro* experiments. Additionally, humans have keratocyte cells in their corneas. These cells are crucial during wound healing, e.g., after corrective laser surgery [17].

The biological mechanisms which give rise to keratocyte cell motion are complicated and they are an ongoing source of research. Assuming that a directional preference has been established, a keratocyte cell has the ability to maintain self-propagating cell motion via internal forces generated by a protein *actin*. Actin monomers are polarized in such a way that several molecules may join and form filaments. These actin filaments form a dense and rigid network at the leading edge of the cell within the cytoskeleton, known as the lamellipod. The lamellipod forms adhesions to the substrate and by a mechanism known as *actin tread milling* the cell protrudes via formation of new actin filaments at the leading edge.

We may now explain the heuristic idea behind the model. Roughly speaking, cell motility is determined by two (competing) mechanisms: surface tension and protrusion due to actin polymerization. The domain where $\rho_{\varepsilon}(x) \approx 1$ is occupied the cell and P_{ε} as the local averaged orientation of the filament network. Surface tension enters the model (1.1)-(1.2) via the celebrated Allen-Cahn equation with double-well potential (1.3):

$$\frac{\partial \rho_{\varepsilon}}{\partial t} = \Delta \rho_{\varepsilon} - \frac{1}{\varepsilon^2} W'(\rho_{\varepsilon}).$$

In the sharp interface limit ($\varepsilon \to 0$), surface tension leads to the curvature driven motion of the interface. The actin polymerization enters the system (1.1)-(1.2) through the $-P_{\varepsilon} \cdot \nabla \rho_{\varepsilon}$ term. Indeed, recall

$$\frac{D\rho_{\varepsilon}}{Dt} = \frac{\partial\rho_{\varepsilon}}{\partial t} + P_{\varepsilon} \cdot \nabla\rho_{\varepsilon}$$

as the material derivative of ρ_{ε} subject to the velocity field P_{ε} . Thus the term $-P_{\varepsilon} \cdot \nabla \rho_{\varepsilon}$ is an advective term generated by actin polymerization.

The last term of (1.1), $\lambda_{\varepsilon}(t)$ is responsible for volume preservation, which is an important physical condition. The diffusion term $\varepsilon \Delta P_{\varepsilon}$ corresponds to diffusion of actin and does not significantly affect the dynamics of ρ_{ε} . The term $-\beta \nabla \rho_{\varepsilon}$ describes the creation of actin by polymerization, which leads to a protrusion force. It gives the rate of growth of polymerization of actin: $\frac{\partial P_{\varepsilon}}{\partial t} \sim -\beta \nabla \rho_{\varepsilon}$. The $\frac{1}{\varepsilon} P_{\varepsilon}$ term provides decay of P_{ε} away from the interface, for example due to depolymerization.

The system (1.1)-(1.2) is a slightly modified form of the model proposed in [21]. It preserves key features of the qualitative behavior yet is more convenient for mathematical analysis.

1.3. Overview of results and techniques

A main goal of this work is to prove existence of a family of curves which evolve according to the equation (1.4) (that describes evolution of the sharp interface) and investigate their properties. The problem of mean curvature type motion was extensively studied by mathematicians from both PDE and geometry communities for several decades. A review of results on unconstrained motion by mean curvature can be found [3, 10, 12]. Furthermore the viscosity solutions techniques have been efficiently applied in the PDE analysis of such problems. These techniques do not apply to mean curvature motion with volume preservation constraints [9, 5, 7], and the analysis becomes especially difficult in dimensions greater than two [8]. Note that existence in two dimensional mean curvature type motions were recently studied (e.g., [2, 5, 7]) and appropriate techniques of regularization were developed. Recently, analogous issues resurfaced in the novel context of biological cell motility problems, after a phase-field model was introduced in [21].

The problem studied in the present work is two dimensional (motion of a curve on the plane). The distinguished feature of this problem is that the velocity enters the evolution equation implicitly via a *non-linear* function $V - \Phi(V)$. Therefore the time derivative in the corresponding PDE that describes the signed distance, $u(\sigma, t)$ of the curve from a given reference curve also enters the PDE implicitly, which leads to challenges in establishing existence.

The following outlines the basic steps of the analysis. First, we consider smooth (H^2) initial data and generalize the regularization idea from [5] (see also [7]) for the implicit dependence described above. Here, the main difficulty is to establish existence on a time interval that does not depend on the regularization parameter ε . To this end, we derive L^2 (in time and space) a priori estimates independent of ε for third order derivatives and uniform in time L^2 estimates for second order derivatives. These estimates allow us to show existence and to pass to the limit as $\varepsilon \to 0$, and they are derived by considering the equation for $u_{\sigma} = \frac{\partial u}{\partial \sigma}$. We use "nice" properties of this equation to obtain higher order estimates independent of ε (which are not readily available for the equation for u). In particular, it turns out that the equation for u_{σ} can be written as a quasi linear parabolic PDE in divergence form. For such equations quite remarkable classical results establish Holder continuity of solutions for even for discontinuous initial data [14]. This provides a lower bound on the possible blow up time, which does depend on H^2 norm of initial data for u in our problem.

As a result, we establish existence on a time interval that depends on the H^2 norm of initial data.

Second, observe that experiments for cell motility show that the cell shape is not necessarily smooth. Therefore one needs to consider more realistic models where smoothness assumptions on initial conditions are relaxed. In particular, one should allow for corner-type singularities. To this end, we pass to generic $W^{1,\infty}$ initial curves. For the limiting equations for u and u_{σ} , we show existence on a time interval that does not depend on the H^2 (and H^1 for u_{σ}) norms of initial conditions. This is necessary because these norms blow up for non-smooth functions from $W^{1,\infty} \setminus H^2$. The existence is proved by a maximum principle type argument, which is not available for the regularized equations that contain fourth order derivatives. Also it is crucial to establish Hölder continuity results for u_{σ} , rewriting the equation for u_{σ} as a quasilinear divergence form parabolic PDE.

After proving short time existence we address the issues of global existence of such curves. The latter is important for the comparison of theoretical and experimental results on cell motility. We will present an exploratory study which combines analytical and numerical results for the long time behavior of the cell motility model. Analytically, we prove that similarly to the classical curvature driven motion with volume preservation, traveling waves with nonzero velocity do not exist. While through numerical experiments, we observe a nontrivial (transient) net motion resulting from the non-linearity and asymmetry of the initial shape. This observation shows an essential difference from the classical area preserving curvature driven motion.

Numerically solving (1.4) is a nontrivial task due to the non-linearity and non-locality in the formulation of the normal velocity. Classical methods such as level-set methods cannot be readily used here. We introduce an efficient algorithm which separates the difficulties of non-linearity and non-locality and resolves them independently through an iterative scheme. The accuracy of the algorithm is validated by numerical convergence. Our numerical experiments show that both non-linearity and asymmetry of the initial shape (in the form of non-convexity) can introduce a drift of the center of mass of the cell. Increasing the effects of the non-linearity or increasing the asymmetry results in an increase in the drift distance.

2. Existence of solutions to the evolution equation (1.4)

We study curves propagating via the evolution equation (1.4). The case $\Phi \equiv 0$ corresponds to well-studied volume preserving curvature motion (see, e.g., [5, 7, 8, 9]). We emphasize that the presence of $\Phi(V)$ results in an implicit, non-linear and non-local equation for V, which leads to challenges from an analytical and numerical standpoint.

The goal of this section is to prove the following:

Theorem 1. Let $\Phi \in L^{\infty}(\mathbb{R})$ be a Lipschitz function satisfying

$$\|\Phi'\|_{L^{\infty}(\mathbb{R})} < 1. \tag{2.1}$$

Then, given $\Gamma_0 \in W^{1,\infty}$, a closed and non self-intersecting curve on \mathbb{R}^2 , there is a time $T = T(\Gamma_0) > 0$ such that a family of curves $\Gamma(t) \in H^2$ exists for $t \in (0,T]$ which satisfies the evolution equation (1.4) with initial condition $\Gamma(0) = \Gamma_0$.

Remark 3. The classes $W^{1,\infty}$ and H^2 above refer to curves which are parametrized by mappings from Sobolev spaces $W^{1,\infty}$ and H^2 correspondingly.

Remark 4. After time T the curve could self-intersect or blow-up in the parametrization map (e.g., a cusp) could occur.

We first prove the existence for smooth (H^2) initial data. The main effort is to pass to non-smooth initial conditions (e.g., initial curves with corners), see discussion in Section 1.3.

Proof of Theorem 1: The proof of Theorem 1 is split into 4 steps. In Step 1 we present a PDE formulation of the evolution problem (1.4) and introduce its regularization by adding a higher order term with the small parameter $\varepsilon > 0$. In Step 2 we prove a local in time existence result for the regularized problem. In Step 3 we establish a uniform time interval of existence for solutions of the regularized problem via a priori estimates. These estimates allow us to pass to the limit $\varepsilon \to 0$, which leads to existence for (1.4) for smooth initial data. Finally, Step 4 is devoted to the transition from H^2 -smooth initial data to $W^{1,\infty}$ ones. A crucial role here plays derivation of L^{∞} bounds for the solution and its first derivative independent of H^2 norm of the initial data.

Step 1. Parametrization and PDE forms of (1.4).

Let $\tilde{\Gamma}_0$ be a C^4 smooth reference curve in a small neighborhood of Γ_0 and let $\hat{\Gamma}_0$ be parametrized by arc length parameter $\sigma \in I$. Let $\kappa_0(\sigma)$ be the signed curvature of $\tilde{\Gamma}_0$ and $\nu(\sigma)$ be the inward pointing normal vector to $\tilde{\Gamma}_0$. Consider the tubular neighborhood

$$U_{\delta_0} := \{ x \in \mathbb{R}^2 \mid \operatorname{dist}(x, \tilde{\Gamma}_0) < 2\delta_0 \}.$$

One can choose $\tilde{\Gamma}_0$ and δ_0 so that the map

$$Y \colon I \times (-2\delta_0, 2\delta_0) \to U_{\delta_0}, \ Y(\sigma, u) := \tilde{\Gamma}_0(\sigma) + u\nu(\sigma)$$

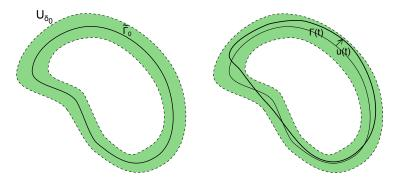


Figure 2: Visualization of \mathbb{B}_{δ_0} and the relation between d(t) and $\Gamma(t)$

is a C^2 diffeomorphism between $I \times (-2\delta_0, 2\delta_0)$ and its image, and $\Gamma_0 \subset Y(I \times (-2\delta_0, 2\delta_0))$. Then Γ_0 can be parametrized by $\Gamma_0 = \tilde{\Gamma}_0(\sigma) + u_0(\sigma)\nu(\sigma), \sigma \in I$, for some periodic function $u_0(\sigma)$. Finally, we can assume that δ_0 is sufficiently small so that

$$\delta_0 \|\kappa_0\|_{L^\infty} < 1, \tag{2.2}$$

where κ_0 denotes the curvature of $\tilde{\Gamma}$.

A continuous function $u: I \times [0,T] \to [-\delta_0, \delta_0]$, periodic in the σ variable, describes a family of closed curves via the mapping

$$\Gamma(\sigma, t) = \Gamma_0(\sigma) + u(\sigma, t)\nu(\sigma).$$
(2.3)

That is, there is a well-defined correspondence between $\Gamma(\sigma, t)$ and $u(\sigma, t)$. Recall the Frenet-Serre formulas applied to $\tilde{\Gamma}_0$:

$$\frac{d\tau}{d\sigma}(\sigma) = \kappa_0(\sigma)\nu(\sigma) \tag{2.4}$$

$$\frac{d\nu}{d\sigma}(\sigma) = -\kappa_0(\sigma)\tau(\sigma) \tag{2.5}$$

where τ is the unit tangent vector. Using (2.3)-(2.5) we express the normal velocity V of Γ as

$$V = \frac{1 - u\kappa_0}{S} u_t \tag{2.6}$$

where $S = S(u) = \sqrt{u_{\sigma}^2 + (1 - u\kappa_0)^2}$. Also, in terms of u, curvature of Γ is given by

$$\kappa(u) = \frac{1}{S^3} \Big((1 - u\kappa_0)u_{\sigma\sigma} + 2\kappa_0 u_{\sigma}^2 + (\kappa_0)_{\sigma} u_{\sigma} u + \kappa_0 (1 - u\kappa_0)^2 \Big).$$
(2.7)

Note that if u is sufficiently smooth [4] one has

$$\int_{I} \kappa(u) S d\sigma = \int_{\Gamma} \kappa ds = 2\pi,$$

in particular this holds for every $u \in H^2_{per}(I)$ such that $|u| \leq \delta_0$ on I. Hereafter, $H^k_{per}(I)$ denote the Sobolev spaces of periodic functions on I with squareintegrable derivatives up to the k-th order and $W^{1,\infty}_{per}(I)$ denotes the space of periodic functions with the first derivative in $L^{\infty}(I)$.

Combining (2.6) and (2.7), we rewrite (1.4) as the following PDE for u:

$$u_t - \frac{S}{1 - u\kappa_0} \Phi\left(\frac{1 - u\kappa_0}{S}u_t\right) = \frac{S}{1 - u\kappa_0}\kappa(u) - \frac{S}{(1 - u\kappa_0)L[u]} \left(\int_I \Phi\left(\frac{1 - u\kappa_0}{S}u_t\right)Sd\sigma + 2\pi\right),$$
(2.8)

where

$$L[u] = \int_{I} S(u) d\sigma$$

is the total length of the curve.

The initial condition $u(\sigma, 0) = u_0(\sigma)$ corresponds to the initial profile $\Gamma(0) = \Gamma_0$. Since (2.8) is not resolved with respect to the time derivative u_t , it is natural to resolve (1.4) with respect to V to convert (2.8) into a parabolic type PDE where the time derivative u_t is expressed as a function of u, u_{σ} , $u_{\sigma\sigma}$. The following lemma shows how to rewrite (2.8) in such a form. This is done by resolving (1.4) with respect to V to get a Lipschitz continuous resolving map, provided that $\Phi \in L^{\infty}(\mathbb{R})$ and $\|\Phi'\|_{L^{\infty}(\mathbb{R})} < 1$.

It is convenient to rewrite in the form (1.4)

$$V = \kappa(u) + \Phi(V) - \lambda, \quad \int_{I} VS(u)d\sigma = 0, \tag{2.9}$$

where both normal velocity V and constant λ are considered as unknowns.

Lemma 1. Suppose that $\Phi \in L^{\infty}(\mathbb{R})$ and $\|\Phi'\|_{L^{\infty}(\mathbb{R})} < 1$. Then for any $u(\sigma) \in H^2_{per}(I)$, such that $|u(\sigma)| \leq \delta_0$, there exists a unique solution $(V(\sigma), \lambda) \in L^2(I) \times \mathbb{R}$ of (2.9). Moreover, the resolving map \mathcal{F} assigning to a given $u \in H^2_{per}(I) \cap \{u; |u| \leq \delta_0\}$ the solution $V = \mathcal{F}(u) \in L^2(I)$ of (2.9) is locally Lipschitz continuous.

Proof. Let $J := \|\Phi'\|_{L^{\infty}(\mathbb{R})}$. Fix $\kappa \in C_{per}(I)$, a positive function $S \in C_{per}(I)$ and $\lambda \in \mathbb{R}$, and consider the equation

$$V = \kappa + \Phi(V) - \lambda. \tag{2.10}$$

It is immediate that the unique solution of (2.10) is given by $V = \Psi(\kappa - \lambda)$, where Ψ is the inverse map to $V - \Phi(V)$. Note that $\frac{1}{1+J} \leq \Psi' \leq \frac{1}{1-J}$, therefore Ψ is strictly increasing function and $\Psi(\kappa - \lambda) \to \pm \infty$ uniformly as $\lambda \to \pm \infty$. It follows that there exists a unique $\lambda \in \mathbb{R}$ such that $V = \Psi(\kappa - \lambda)$ is a solution of (2.10) satisfying

$$\int_{I} VSd\sigma = 0. \tag{2.11}$$

Next we establish the Lipschitz continuity of the resolving map $(\kappa, S) \mapsto V \in L^2(I)$ as a function of $\kappa \in L^2(I)$ and $S \in L_{per}^{\infty}(I)$, $S \ge 1 - \delta_0 \|\kappa_0\|_{L^{\infty}(I)} > 0$ (cf. (2.2)), still assuming that $\kappa, S \in C_{per}(I)$. Multiply (2.10) by VS and integrate over I to find with the help of the Cauchy-Schwarz inequality,

$$\int_{I} V^{2}Sd\sigma = \int_{I} \kappa VSd\sigma + \int_{I} \Phi(V)VSd\sigma$$
$$\leq \|S\|_{L^{\infty}(I)} \left(\|\kappa\|_{L^{2}(I)} + (|I|\|\Phi\|_{L^{\infty}(\mathbb{R})})^{1/2}\right) \left(\int_{I} V^{2}Sd\sigma\right)^{1/2}.$$

Recalling that $S \ge \omega := 1 - \delta_0 \|\kappa_0\|_{L^{\infty}(I)} > 0$, we then obtain

$$\|V\|_{L^{2}(I)} \leq \frac{\|S\|_{L^{\infty}(I)}}{\omega^{1/2}} \left(\|\kappa\|_{L^{2}(I)} + (|I|\|\Phi\|_{L^{\infty}(\mathbb{R})})^{1/2}\right).$$
(2.12)

To see that $\kappa \mapsto V$ (for fixed S) is Lipschitz continuous, consider solutions V_1 , V_2 of (2.10)-(2.11) with $\kappa = \kappa_1$ and $\kappa = \kappa_2$. Subtract the equation for V_2 from that for V_1 multiply by $S(V_1 - V_2)$ and integrate over I,

$$\int_{I} ((V_1 - V_2)^2 - (\Phi(V_1) - \Phi(V_2))(V_1 - V_2)) S d\sigma = \int_{I} (\kappa_1 - \kappa_2)(V_1 - V_2) S d\sigma.$$

Then, since $|\Phi(V_1) - \Phi(V_2)| \le J|V_1 - V_2|$ we derive that

$$\|V_1 - V_2\|_{L^2(I)} \le \frac{\|S\|_{L^{\infty}(I)}}{\omega^{1/2}(1-J)} \|\kappa_1 - \kappa_2\|_{L^2(I)}.$$

Next consider solutions of (2.10)-(2.11), still denoted V_1 and V_2 , which correspond now $S = S_1$ and $S = S_2$ with the same κ . Subtract the equation for V_2 from that for V_1 multiply by $S_1(V_1 - V_2) + V_2(S_1 - S_2)$ and integrate over I to find

$$\begin{split} \int_{I} \big((V_1 - V_2)^2 - (\Phi(V_1) - \Phi(V_2))(V_1 - V_2) \big) S_1 d\sigma \\ &= \int_{I} V_2 (S_1 - S_2) \big(\Phi(V_1) - \Phi(V_2) - (V_1 - V_2) \big) d\sigma. \end{split}$$

Then applying the Cauchy-Schwarz inequality we derive

$$\|V_1 - V_2\|_{L^2(I)} \le \frac{1+J}{\omega(1-J)} \|V_2\|_{L^2(I)} \|S_1 - S_2\|_{L^{\infty}(I)}.$$

Thanks to (2.12) this completes the proof of local Lipschitz continuity of the resolving map on the dense subset (of continuous functions) in

$$\Theta = \left\{ (\kappa, S) \in L^2(I) \times \{ S \in L^\infty_{per}(I); S \ge \omega \} \right\}$$

and thus on the whole set Θ . It remains to note that the map $u \mapsto (\kappa(u), S(u))$ is locally Lipschitz on $\{u \in H^2_{per}(I); |u| \leq \delta_0 \text{ on } I\}$, which completes the proof of the Lemma.

Remark 5. The parameter $\lambda \in \mathbb{R}$ with the property that the solution V of (2.10) satisfies $\int_{I} VSd\sigma = 0$ is easily seen to be

$$\lambda = \frac{1}{L[u]} \int_{I} (\kappa(u) + \Phi(V)Sd\sigma = \frac{\pi}{L[u]} + \frac{1}{L[u]} \int_{I} \Phi(V)Sd\sigma.$$
(2.13)

Remark 6. Under conditions of Lemma 1, if $\kappa(u) \in H^1_{per}(I)$ $(u \in H^3_{per}(I))$ then it holds that $V = \mathcal{F}(u) \in H^1_{per}(I)$.

Equation (1.4) is equivalently rewritten in terms of the resolving operator \mathcal{F} as

$$u_t = \frac{S(u)}{1 - u\kappa_0} \mathcal{F}(u), \text{ or } u_t = \tilde{\mathcal{F}}(u),$$
(2.14)

where $\tilde{\mathcal{F}}(u) := S(u)\mathcal{F}(u)/(1-u\kappa_0).$

Step 2. Introduction and analysis of regularized PDE.

We now introduce a small parameter regularization term to (2.8) which allows us to apply standard existence results. To this end, let $u^{\varepsilon} = u^{\varepsilon}(\sigma, t)$ solve the following regularization of equation (2.14) for $0 < \varepsilon \leq 1$,

$$u_t^{\varepsilon} + \varepsilon u_{\sigma\sigma\sigma\sigma}^{\varepsilon} = \mathcal{F}(u^{\varepsilon}), \qquad (2.15)$$

with $u^{\varepsilon}(\sigma, 0) = u_0$. Define

$$V^{\varepsilon} := \frac{1 - u^{\varepsilon} \kappa_0}{S^{\varepsilon}} \left(u_t^{\varepsilon} + \varepsilon u_{\sigma\sigma\sigma\sigma}^{\varepsilon} \right),$$

where $S^{\varepsilon} = S(u^{\varepsilon})$. Since $V^{\varepsilon} = \mathcal{F}(u^{\varepsilon})$, then by definition of the resolving map \mathcal{F} we have that u^{ε} satisfies the following equation:

$$u_t^{\varepsilon} + \varepsilon u_{\sigma\sigma\sigma\sigma}^{\varepsilon} - \frac{S^{\varepsilon}}{1 - u\kappa_0} \Phi(V^{\varepsilon}) = \frac{S^{\varepsilon}}{1 - u^{\varepsilon}\kappa_0} \kappa(u^{\varepsilon}) - \frac{S^{\varepsilon}}{(1 - u^{\varepsilon}\kappa_0)L[u^{\varepsilon}]} \Big(\int_I \Phi(V^{\varepsilon}) S^{\varepsilon} d\sigma + 2\pi \Big).$$
(2.16)

Hereafter we consider $H^2_{per}(I)$ equipped with the norm

$$||u||_{H^{2}(I)}^{2} := ||u||_{L^{2}(I)}^{2} + ||u_{\sigma\sigma}||_{L^{2}(I)}^{2}$$

Proposition 1. Let Γ_0 and $\Phi(\cdot)$ satisfy the conditions of Theorem 1. Assume that $u_0 \in H^2_{per}$ and $\max |u_0| < \delta_0$. Then there exists a non-empty interval $[0, T^{\varepsilon}]$ such that a solution u^{ε} of (2.16) with initial data $u^{\varepsilon}(\eta, 0) = u_0(\eta)$ exists and

$$u^{\varepsilon} \in L^{2}(0, T^{\varepsilon}; H^{4}_{per}(I)) \cap H^{1}(0, T^{\varepsilon}; L^{2}(I)) \cap L^{\infty}(0, T^{\varepsilon}; H^{2}_{per})$$

and
$$\sup_{t \in [0, T]} \|u^{\varepsilon}(t)\|_{L^{\infty}(I)} \leq \delta_{0}.$$
 (2.17)

Furthermore, this solution can be extended on a bigger time interval $[0, T^{\varepsilon} + \Delta_t]$ so long as $\delta_0 - \max u(\sigma, T^{\varepsilon}) \ge \alpha$ and $\|u(T^{\varepsilon})\|_{H^2(I)} \le M$ for some $\alpha > 0$ and $M < \infty$, where Δ_t depend on ε , α and M, $\Delta_t := \Delta_t(\alpha, M, \varepsilon) > 0$. *Proof.* Choose $T^{\varepsilon} > 0$ and $M > ||u_0||_{H^2(I)}$, and introduce the set

$$K := \{ u : \|u\|_{H^2} \le M, \, |u| \le \delta_0 \text{ in } I \}$$

Given $\tilde{u} \in L^{\infty}(0, T^{\varepsilon}; K)$, consider the following auxiliary problem

$$u_t + \varepsilon u_{\sigma\sigma\sigma\sigma\sigma} = \tilde{\mathcal{F}}(\tilde{u}) \tag{2.18}$$

with $u(\sigma, 0) = u_0(\sigma)$. Classical results (e.g., [15]) yield existence of a unique solution u of (2.18) which possesses the following regularity

$$u \in L^2(0, T^{\varepsilon}; H^4_{per}(I)) \cap H^1(0, T^{\varepsilon}; L^2(I)) \cap L^{\infty}(0, T^{\varepsilon}; H^2_{per}(I)).$$

That is, a resolving operator

$$\mathcal{T}: L^{\infty}(0, T^{\varepsilon}; K) \to L^{\infty}(0, T^{\varepsilon}; H^{2}(I))$$

which maps \tilde{u} to the solution u is well defined. Next we show that \mathcal{T} is a contraction in K, provided that T^{ε} is chosen sufficiently small.

Consider $\tilde{u}_1, \tilde{u}_2 \in L^{\infty}(0, T^{\varepsilon}; K)$ satisfying the initial condition $\tilde{u}_1(\sigma, 0) = \tilde{u}_2(\sigma, 0) = u_0(\sigma)$ and define $u_1 := \mathcal{T}(\tilde{u}_1), u_2 := \mathcal{T}(\tilde{u}_2)$. Let $\bar{u} := u_1 - u_2$. Then multiply the equality $\bar{u}_t + \varepsilon \bar{u}_{\sigma\sigma\sigma\sigma} = \tilde{\mathcal{F}}(\tilde{u}_1) - \tilde{\mathcal{F}}(\tilde{u}_2)$ by $(\bar{u}_{\sigma\sigma\sigma\sigma} + \bar{u})$ and integrate. Integrating by parts and using the Cauchy-Schwarz inequality yields

$$\frac{1}{2} \frac{d}{dt} \int_{I} (\bar{u}_{\sigma\sigma}^{2} + \bar{u}^{2}) d\sigma + \varepsilon \|\bar{u}_{\sigma\sigma\sigma\sigma}\|_{L^{2}(I)}^{2} + \varepsilon \|\bar{u}_{\sigma\sigma}\|_{L^{2}(I)}^{2} \\
\leq \|\tilde{\mathcal{F}}(\tilde{u}_{1}) - \tilde{\mathcal{F}}(\tilde{u}_{2})\|_{L^{2}(I)} (\|\bar{u}_{\sigma\sigma\sigma\sigma}\|_{L^{2}(I)} + \|\bar{u}\|_{L^{2}(I)}).$$

Note that by Lemma 1 the map $\mathcal{F}(u)$ with values in $L^2(I)$ is Lipschitz on K; since $\tilde{\mathcal{F}}(u) = S(u)\mathcal{F}(u)/(1-u\kappa_0)$ it is not hard to see that $\tilde{\mathcal{F}}(u)$ is also Lipschitz. Using this and applying Young's inequality to the right work obtain

$$\frac{1}{2}\frac{d}{dt}\|\bar{u}\|_{H^2(I)}^2 \le C\|\tilde{u}_1 - \tilde{u}_2\|_{H^2(I)}^2 + \frac{1}{2}\|\bar{u}\|_{H^2(I)}^2$$
(2.19)

with a constant C independent of \tilde{u}_1 and \tilde{u}_2 and T_{ε} . Applying the Grönwall inequality on (2.19) we get

$$\sup_{0 \le t \le T^{\varepsilon}} \|\mathcal{T}(\tilde{u}_1) - \mathcal{T}(\tilde{u}_2)\|_{H^2(I)}^2 \le 2(e^{T^{\varepsilon}} - 1)C\|\tilde{u}_1 - \tilde{u}_2\|_{L^{\infty}(0,T^{\varepsilon};H^2(I))}$$
(2.20)

Similar arguments additionally yield the following bound for $u = \mathcal{T}(\tilde{u})$,

$$\sup_{0 \le t \le T^{\varepsilon}} \|u(t)\|_{H^{2}(I)}^{2} \le (e^{T^{\varepsilon}} - 1)C_{1} + e^{T^{\varepsilon}} \|u_{0}\|_{H^{2}(I)}^{2},$$
(2.21)

with C_1 independent of $\tilde{u} \in L^{\infty}(0, T^{\varepsilon}; K)$. Choosing T^{ε} sufficiently small we get that $\|u(t)\|_{H^2(I)} \leq M$ for $0 < t < T^{\varepsilon}$.

Finally, multiply (2.18) by $(u - u_0)$ and integrate. After integrating by parts and using the fact that $||u||_{H^2(I)} \leq M$ we obtain

$$\sup_{0 \le t \le T^{\varepsilon}} \|u(t) - u_0\|_{L^2(I)}^2 \le C_3(e^{T^{\varepsilon}} - 1).$$

Then using the interpolation inequality

$$||u - u_0||_{C(I)}^2 \le C ||u - u_0||_{H^2(I)} ||u - u_0||_{L^2(I)}$$

we get the bound

$$\sup_{0 \le t \le T^{\varepsilon}} \|u(t) - u_0\|_{C(I)}^4 \le C_4 \|u(t) - u_0\|_{L^2(I)}^2 \le C_5 (e^{T^{\varepsilon}} - 1).$$
(2.22)

Now by (2.20) and (2.22) we see that, possibly after passing to a smaller T^{ε} , \mathcal{T} maps K into K and it is a contraction on K.

Step 3. Regularized equation: a priori estimates, existence on time interval independent of ε , and limit as $\varepsilon \to 0$.

In this step we derive a priori estimates which imply existence of a solution of (2.16) on a time interval independent of ε . These estimates are also used to pass to the $\varepsilon \to 0$ limit.

Lemma 2. Assume that $u_0 \in H^2_{per}$ and $||u_0||_{L^{\infty}(I)} < \delta_0$. Let u^{ε} solve (2.16) on a time interval $[0, T^{\varepsilon}]$ with initial data $u^{\varepsilon}(0) = u_0$, and let u^{ε} satisfy $|u^{\varepsilon}(\sigma, t)| \leq \delta_0$ on $I \times T^{\varepsilon}$. Then

$$\|u_{\sigma\sigma}^{\varepsilon}\|_{L^{2}(I)}^{2} \le a(t), \qquad (2.23)$$

where a(t) is the solution of

$$\dot{a} = 2Pa^3 + 2Q, \quad a(0) = \|(u_0)_{\sigma\sigma}\|_{L^2}^2$$
 (2.24)

(continued by $+\infty$ after the blow up time), and $0 < P < \infty$, $0 < Q < \infty$ are independent of ε and u_0 .

Proof. For brevity we adopt the notation $u := u^{\varepsilon}$, $V := V^{\varepsilon}$, $S := S^{\varepsilon}$. Differentiate equation (2.16) in σ to find that

$$u_{\sigma t} + \varepsilon \frac{\partial^5 u}{\partial \sigma^5} - \frac{S}{1 - u\kappa_0} \Phi'(V) V_{\sigma} = \frac{S}{1 - u\kappa_0} (\kappa(u))_{\sigma} + \left(\frac{S}{1 - u\kappa_0}\right)_{\sigma} \left(\kappa(u) - \Phi(V) - \frac{2\pi}{L[u]} - \frac{1}{L[u]} \int_I \Phi(V) S d\sigma\right).$$
(2.25)

Next we rewrite (2.16) in the form $V = \Phi(V) + \kappa - \lambda$ to calculate V_{σ} ,

$$(1 - \Phi'(V))V_{\sigma} = \kappa_{\sigma}$$

whence

$$V_{\sigma} = \frac{1}{1 - \Phi'(V)} \kappa_{\sigma}.$$

Now we substitute this in (2.25) to find that

$$u_{\sigma t} + \varepsilon \frac{\partial^5 u}{\partial \sigma^5} = \frac{u_{\sigma \sigma \sigma}}{S^2 (1 - \Phi'(V))} - \frac{\Phi'(V) + 2}{(1 - \Phi'(V))S^4} u_\sigma u_{\sigma \sigma}^2 + A(\sigma, V, u, u_\sigma) u_{\sigma \sigma} + B(\sigma, V, u, u_\sigma) + \left(\frac{S}{1 - u\kappa_0}\right)_\sigma \left(\Phi(V) - \frac{2\pi}{L[u]} - \frac{1}{L[u]}\int_I \Phi(V)Sd\sigma\right),$$
(2.26)

where $A(\sigma, V, u, p)$ and $B(\sigma, V, u, p)$ are bounded continuous functions on $I \times \mathbb{R} \times [-\delta_0, \delta_0] \times \mathbb{R}$.

Multiply (2.26) by $u_{\sigma\sigma\sigma}$ and integrate over *I*, integrating by parts on the left hand side. We find after rearranging terms and setting $\gamma := \sup(1 - \Phi'(V))$ $(0 < \gamma < \infty)$,

$$\frac{1}{2} \frac{d}{dt} \|u_{\sigma\sigma}\|_{L^{2}(I)}^{2} + \varepsilon \|u_{\sigma\sigma\sigma\sigma}\|_{L^{2}(I)}^{2} + \frac{1}{\gamma} \int_{I} |u_{\sigma\sigma\sigma}|^{2} \frac{d\sigma}{S^{2}} \leq C \int_{I} |u_{\sigma\sigma}|^{2} |u_{\sigma\sigma\sigma}| \frac{d\sigma}{S^{3}} \\
+ C_{1} (\|u_{\sigma\sigma}\|_{L^{2}(I)}^{3} + 1) \left(\int_{I} |u_{\sigma\sigma\sigma}|^{2} \frac{d\sigma}{S^{2}} \right)^{1/2},$$
(2.27)

where we have also used the inequality $||u_{\sigma}||^{2}_{L^{\infty}(I)} \leq |I|| ||u_{\sigma\sigma}||^{2}_{L^{2}(I)}$ and estimated various terms with the help of the Cauchy-Schwarz inequality. Next we estimate the first term in the right hand side of (2.27) as follows

$$\int_{I} |u_{\sigma\sigma}|^{2} |u_{\sigma\sigma\sigma}| \frac{d\sigma}{S^{3}} \le C_{\gamma} \int_{I} |u_{\sigma\sigma}|^{4} \frac{d\sigma}{S^{4}} + \frac{1}{4C_{\gamma}} \int_{I} |u_{\sigma\sigma\sigma}|^{2} \frac{d\sigma}{S^{2}}$$
(2.28)

and apply the following interpolation type inequality, whose proof is given in Lemma 3: for all $u \in H^3_{per}(I)$ such that $|u| \leq \delta_0$ it holds that

$$\int_{I} |u_{\sigma\sigma}|^4 \frac{d\sigma}{S^4} \le \mu \int_{I} |u_{\sigma\sigma\sigma}|^2 \frac{d\sigma}{S^2} + C_2 \left(\int u_{\sigma\sigma}^2 d\sigma\right)^3 + C_3 \quad \forall \mu > 0, \qquad (2.29)$$

where C_2 and C_3 depend only on μ . Now we use (2.28) and (2.29) in (2.27), and estimate the last term of (2.27) with the help of Young's inequality to derive that

$$\frac{1}{2}\frac{d}{dt}\|u_{\sigma\sigma}\|_{L^{2}(I)}^{2} + \varepsilon\|u_{\sigma\sigma\sigma\sigma}\|_{L^{2}(I)}^{2} + \frac{1}{4\gamma}\int_{I}|u_{\sigma\sigma\sigma}|^{2}\frac{d\sigma}{S^{2}} \le P\|u_{\sigma\sigma}\|_{L^{2}(I)}^{6} + Q.$$
(2.30)

Then by a standard comparison argument for ODEs $||u_{\sigma\sigma}||^2_{L^2(I)} \leq a(t)$, where a solves (2.24). The Lemma is proved.

Lemma 3. Assume that $u \in H^3_{per}(I)$ and $|u| \leq \delta_0$ on I. Then (2.29) holds with C_2 and C_3 depending on μ only.

Proof. The following straightforward bounds will be used throughout the proof,

$$\frac{1}{\sqrt{2}}(|u_{\sigma}| + (1 - \delta_0 \|\kappa_0\|_{L^{\infty}(I)})) \le S(u) \le |u_{\sigma}| + 1,$$
(2.31)

$$|(S(u))_{\sigma}| \le \frac{1}{S}(|u_{\sigma}||u_{\sigma\sigma}| + C|u_{\sigma}| + C_1).$$
(2.32)

Note that

$$\int_{I} u_{\sigma\sigma}^{4} \frac{d\sigma}{S^{4}} \le C \left\| u_{\sigma\sigma}^{2} / S \right\|_{L^{\infty}(I)} \int_{I} u_{\sigma\sigma}^{2} d\sigma, \qquad (2.33)$$

where C > 0 is independent of u. Since $\int_{I} u_{\sigma\sigma} d\sigma = 0$ we have

$$\|u_{\sigma\sigma}^2/S\|_{L^{\infty}(I)} \le \int_I |(u_{\sigma\sigma}^2/S)_{\sigma}| d\sigma.$$
(2.34)

Next we use (2.31), (2.32) to estimate the right hand side of (2.34) with the help of the Cauchy-Schwarz inequality,

$$\int_{I} |(u_{\sigma\sigma}^{2}/S)_{\sigma}| d\sigma \leq 2 \int_{I} |u_{\sigma\sigma\sigma}u_{\sigma\sigma}| \frac{d\sigma}{S} + C \left(\int_{I} |u_{\sigma\sigma}|^{3} \frac{d\sigma}{S^{2}} + \int_{I} u_{\sigma\sigma}^{2} d\sigma \right) \\
\leq 2 \left(\int_{I} u_{\sigma\sigma\sigma}^{2} \frac{d\sigma}{S^{2}} \right)^{1/2} \left(\int_{I} u_{\sigma\sigma}^{2} d\sigma \right)^{1/2} \\
+ C \left(\int_{I} u_{\sigma\sigma}^{4} \frac{d\sigma}{S^{4}} \right)^{1/2} \left(\int_{I} u_{\sigma\sigma}^{2} d\sigma \right)^{1/2} + C \int_{I} u_{\sigma\sigma}^{2} d\sigma.$$
(2.35)

Plugging (2.34)-(2.35) into (2.33) and using Young's inequality yields

$$\begin{split} \int_{I} u_{\sigma\sigma}^{4} \frac{d\sigma}{S^{4}} \leq & 2 \left(\int_{I} u_{\sigma\sigma\sigma}^{2} \frac{d\sigma}{S^{2}} \right)^{1/2} \left(\int_{I} u_{\sigma\sigma}^{2} d\sigma \right)^{3/2} \\ & + \frac{1}{2} \int_{I} u_{\sigma\sigma}^{4} \frac{d\sigma}{S^{4}} + C \left(\int_{I} u_{\sigma\sigma}^{2} d\sigma \right)^{3} + C. \end{split}$$

Finally, using here Young's inequality once more time we deduce (2.29).

Consider a time interval $[0, T^*]$ with $T^* > 0$ slightly smaller than the blow up time T^{bu} of (2.24). As a byproduct of Lemma 2 (cf. (2.30)) we then have for any $0 < T \le \min\{T^{\varepsilon}, T^*\}$

$$\sup_{t \in [0,T]} \|u_{\sigma\sigma}\|_{L^{2}(I)}^{2} + \varepsilon \int_{0}^{T} \|u_{\sigma\sigma\sigma\sigma}\|_{L^{2}(I)}^{2} dt + \int_{0}^{T} \int_{I} \|u_{\sigma\sigma\sigma}\|_{L^{2}(I)}^{2} dt \le C \quad (2.36)$$

where $u := u^{\varepsilon}(\sigma, t)$ is the solution of (2.16) described in Proposition 1, and *C* is independent of ε and *T*. In order to show that the solution of (2.16) exists on a time interval independent of ε , it remains to obtain a uniform in ε estimate on the growth of $||u^{\varepsilon} - u_0||_{C(I)}$ in time. Arguing as in the end of the proof of Proposition 1 and using (2.36) one can prove

Lemma 4. Assume that $u_0 \in H^2_{per}(I)$, $||u_0||_{L^{\infty}(I)} < \delta_0$ and assume that the solution u^{ε} of (2.16) satisfies $|u^{\varepsilon}(\sigma, t)| \leq \delta_0$ on $I \times [0, T^{\varepsilon}]$. Then for all $0 < t \leq \min\{T^{\varepsilon}, T^*\}$,

$$\|u^{\varepsilon} - u_0\|_{C(I)}^4 \le C(e^t - 1) \tag{2.37}$$

where C is independent of ε . In particular, there exists $0 < T^{**} \leq T^*$, independent of ε , such that $\sup\{\|u^{\varepsilon}(t)\|_{L^{\infty}(I)}; 0 \leq t \leq \min\{T^{\varepsilon}, T^{**}\}\} < \delta_0$.

Combining Proposition 1 with Lemma 2 and Lemma 4 we see that the solution u^{ε} of (2.16) exists on the time interval $[0, T^{**}]$ and (2.36) holds with $\begin{array}{l} T=T^{**}. \mbox{ Now, it is not hard to pass to the limit } \varepsilon \to 0 \mbox{ in (2.16). Indeed,} \\ \mbox{exploiting (2.36) we see that, up to extracting a subsequence, } u^{\varepsilon} \rightharpoonup u \mbox{ weak star in } L^{\infty}(0,T^{**};H^2_{per}(I)) \mbox{ as } \varepsilon \to 0. \mbox{ Using (2.36) in (2.15) we also conclude that the family } \{u^{\varepsilon}_t\}_{0<\varepsilon\leq 1} \mbox{ is bounded in } L^2(I\times[0,T^{**}]). \mbox{ Combining uniform estimates on } \|u^{\varepsilon}_{\sigma\sigma\sigma}\|_{L^2(I\times[0,T])} \mbox{ (from (2.36)) and } \|u^{\varepsilon}_t\|_{L^2(I\times[0,T^{**}])} \mbox{ weak star in } L^{\infty}(0,T^{**};H^2_{per}(I))\cap C(0,T^{**};H^1_{per}(I)). \mbox{ Moreover, } u^{\varepsilon}_t+\varepsilon u^{\varepsilon}_{\sigma\sigma\sigma\sigma}\rightharpoonup u_t \mbox{ weak star in } L^{\infty}(0,T^{**};L^2(I)) \mbox{ a solution } u \mbox{ of (2.8). That is we have proved} \end{array}$

Theorem 2. (Existence for smooth initial data) For any $u_0 \in H^2_{per}(I)$ such that $||u_0||_{L^{\infty}(I)} < \delta_0$ there exists a solution u of (2.8) on a time interval [0,T], with T > 0 depending on u_0 .

Remark 7. Note that the time interval in Theorem 2 can by chosen universally for all u_0 such that $||u_0||_{L^{\infty}(I)} \leq \alpha < \delta_0$ and $||u_0||_{H^2(I)} \leq M < \infty$, that is $T = T(M, \alpha) > 0$.

Step 4. Passing to $W^{1,\infty}$ initial data

In this step we consider a solution u of (2.8) granted by Theorem 2 and show that the requirement on H^2 smoothness of the initial data can be weakened to $W^{1,\infty}$. To this end we pass to the limit in (2.8) with an approximating sequence of smooth initial data.

The following result establishes a bound on $||u||_{L^{\infty}(I)}$ independent of the H^2 -norm of initial data (unlike in Lemma 4) and provides also an estimate for $||u||_{W^{1,\infty}(I)}$.

Lemma 5. Let u be a solution of (2.8) (with initial value u_0) on the interval [0,T] satisfying $||u(t)||_{L^{\infty}(I)} \leq \delta_0$ for all t < T. Then

$$\|u(t)\|_{L^{\infty}(I)} \le \|u_0\|_{L^{\infty}(I)} + Rt \tag{2.38}$$

where $R \ge 0$ is a constant independent of u_0 . Furthermore, the following inequality holds

$$\|u_{\sigma}\|_{L^{\infty}(I)} \le a_1(t), \tag{2.39}$$

where $a_1(t)$ is the solution of

$$\frac{da_1}{dt} = P_1 a_1^2 + Q_1 a_1 + R_1, \quad a(0) = \|(u_0)_\sigma\|_{L^\infty(I)}$$
(2.40)

(continued by $+\infty$ after the blow up time) and P_1 , Q_1 , R_1 are positive constants independent of u_0 .

Proof. Both bounds (2.38) and (2.38) are established by using the maximum principle.

Consider $g(\sigma, t) = g(t) := ||u_0||_{L^{\infty}(I)} + Rt$, where R > 0 is to be specified. Since Φ is bounded it holds that $g_t - \Phi(g_t) \ge R - \sup \Phi$. Assuming that u - g attains its maximum on $(0, t] \times I$, say at (σ_0, t_0) , we have $u_{\sigma}(\sigma_0, t_0) = 0$, $u_{\sigma\sigma}(\sigma_0, t_0) \leq 0, \ g_t(\sigma_0, t_0) \leq u_t(\sigma_0, t_0) \text{ and } S/(1 - u\kappa_0) = 1.$ Using (2.8) and monotonicity of the function $V - \Phi(V)$ we also get for $t = t_0, \ \sigma = \sigma_0$

$$\begin{aligned} R - \sup \Phi &\leq g_t - \Phi(g_t) \leq u_t - \frac{S}{1 - u\kappa_0} \Phi\Big(\frac{1 - u\kappa_0}{S}u_t\Big) \\ &\leq \frac{\kappa_0}{1 - u\kappa_0} - \frac{1}{L[u]} \Big(\int_I \Phi\left(\frac{1 - u\kappa_0}{S}u_t\right) S d\sigma + 2\pi\Big). \end{aligned}$$

The last term in this inequality is uniformly bounded for all functions u satisfying $|u| \leq \delta_0$, and therefore u - g cannot attain its maximum on $(0, t] \times I$ when R is sufficiently large, hence $u(\sigma, t) \leq ||u_0||_{L^{\infty}(I)} + Rt$. Similarly one proves that $u(\sigma, t) \geq -||u_0||_{L^{\infty}(I)} - Rt$.

To prove (2.39) we write down the equation obtained by differentiating (2.8) in σ (cf. (2.26)),

$$u_{\sigma t} - \frac{u_{\sigma \sigma \sigma}}{S^{2}(1 - \Phi'(V))} + \frac{\Phi'(V) + 2}{(1 - \Phi'(V))S^{4}}u_{\sigma}u_{\sigma\sigma}^{2} = Au_{\sigma\sigma} + B + \left(\frac{S}{1 - u\kappa_{0}}\right)_{\sigma} \left(\Phi(V) - \frac{2\pi}{L[u]} - \frac{1}{L[u]}\int_{I} \Phi(V)Sd\sigma\right),$$
(2.41)

where we recall that $A(\sigma, V, u, p)$ and $B(\sigma, V, u, p)$ are bounded continuous functions on $I \times \mathbb{R} \times [-\delta_0, \delta_0] \times \mathbb{R}$. Consider the function $u_{\sigma}(\sigma, t) - a_1(t)$, with $a_1(t)$ satisfying $a_1(0) = ||u_{\sigma}(0)||_{L^{\infty}(I)}$. If this function attains its maximum over $I \times (0, t]$ at a point (σ_0, t_0) with $t_0 > 0$, we have at this point

$$\frac{da_1}{dt} \le u_{\sigma t} \le B + \left(\frac{S}{1 - u\kappa_0}\right)_{\sigma} \left(\Phi(V) - \frac{2\pi}{L[u]} - \frac{1}{L[u]} \int_I \Phi(V) S d\sigma\right) < C_1 + C_2 u_{\sigma}^2 + C_3 u_{\sigma},$$
(2.42)

where C_1 , C_2 , C_3 are some positive constants independent of u. We see now that for $P_1 \ge C_2$, $Q_1 \ge C_3$ and $R_1 \ge C_1$, either $u_{\sigma}(\sigma_0, t_0) \le a_1(t_0)$ or inequality (2.42) contradicts (2.40). This yields that for all $\sigma \in I$ and all $t < \sup\{\tau; a_1(\tau) \text{ is finite}\},$

$$u_{\sigma}(\sigma, t) - a_1(t) \le \max\{0, \max_{\sigma \in I} u_{\sigma}(\sigma, 0) - a_1(0)\} = 0.$$

The lower bound for $u_{\sigma}(\sigma, t)$ is proved similarly.

Lemma 5 shows that for some $T_1 > 0$ the solution u of (2.8) satisfies

$$||u||_{L^{\infty}(I)} < \delta_0 \text{ and } ||u_{\sigma}||_{L^{\infty}(I)} \le M_1,$$
(2.43)

when $0 < t \leq \min\{T, T_1\}$, where T is the maximal time of existence of u. Moreover, T_1 and constant M_1 in (2.43) depend only on the choice of constants $0 < \alpha < 1$ and M > 0 in the bounds for the initial data $|u_0| \leq \alpha$ and $||(u_0)_{\sigma}||_{L^{\infty}(I)} \leq M$. We prove next that actually $T \geq T_1$.

Lemma 6. Let u solve (2.8) and let (2.43) hold on $0 \le t \le T_2$, where $0 < T_2 \le T_1$. Then for any $\delta > 0$

$$|u_{\sigma}(\sigma',t) - u_{\sigma}(\sigma'',t)| \le C_{\delta}|\sigma' - \sigma''|^{\vartheta} \text{ when } \delta \le t \le T_2,$$
(2.44)

where $0 < \vartheta < 1$ and C_{δ} depend only on δ and constant M_1 in (2.43).

Proof. Recall from Lemma 1 that Ψ denotes the inverse function of $V - \Phi(V)$, and that

$$\lambda(t) := \frac{1}{L[u]} \Big(2\pi + \int_I \Phi(V) S d\sigma \Big),$$

so that the solution V of the equation $V = \Phi(V) + \kappa - \lambda$ is given by $\Psi(\kappa - \lambda)$. This allows us to write the equation (2.41) for $v := u_{\sigma}$ in the form of a quasilinear parabolic equation,

$$v_t = \left(a(v_\sigma, \sigma, t)\right)_\sigma - \frac{\lambda(t)u_\sigma}{S(u)(1 - u\kappa_0)}v_\sigma - \lambda(t)(u\kappa_0)_\sigma \frac{u_\sigma^2}{S(u)(1 - u\kappa_0)^2}, \quad (2.45)$$

where

$$a(p,\sigma,t) = \frac{S(u)}{1-u\kappa_0} \Big(\Phi \big(\Psi[\bar{\kappa}(p,\sigma,t) - \lambda(t)] \big) + \bar{\kappa}(p,\sigma,t) \Big)$$

with

$$\bar{\kappa}(p,\sigma,t) = \frac{1}{S^3(u)} \Big((1-u\kappa_0)p + 2\kappa_0 u_\sigma^2 + (\kappa_0)_\sigma u_\sigma u + \kappa_0 (1-u\kappa_0)^2 \Big).$$

Note that setting $V := \Psi[\bar{\kappa}(p,\sigma,t) - \lambda(t)]$ we have

$$\frac{\partial a}{\partial p}(p,\sigma,t) = \frac{S(u)}{1-u\kappa_0} \Big(\frac{\Phi'(V)}{1-\Phi'(V)} + 1\Big) \frac{\partial \bar{\kappa}}{\partial p}(p,\sigma,t) = \frac{1}{S^2(u)(1-\Phi'(V))}.$$

It follows that if (2.43) holds then the quasilinear divergence form parabolic equation (2.45) satisfies all necessary conditions to apply classical results on Hölder continuity of bounded solutions, see e.g. [14] [Chapter V, Theorem 1.1]; this completes the proof.

The property of Hölder continuity established in Lemma 6 allows us to prove the following important result

Lemma 7. Let u solve (2.8) and assume that (2.43) holds then for any $\tau \ge \delta > 0$

$$\|u_{\sigma\sigma}(t)\|_{L^{2}(I)}^{2} \leq (\|u_{\sigma\sigma}(\tau)\|_{L^{2}(I)}^{2} + 1)e^{P_{2}(t-\tau)} \quad when \quad t \geq \tau,$$
(2.46)

where P_2 depends only on δ and constant C in (2.43) (the latter constant depend not on the H^2 norm of u_0 but on its norm in the space $W^{1,\infty}(I)$). *Proof.* Introduce smooth cutoff functions $\phi_n(\sigma)$ satisfying

$$\begin{cases} \phi_n(\sigma) = 1 \text{ on } [1/n, 2/n] \\ 0 \le \phi_n(\sigma) \le 1 \text{ on } [0, 1/n] \cup [2/n, 3/n] \quad \text{and} \quad |(\phi_n)_{\sigma}| \le Cn. \quad (2.47) \\ \phi_n(\sigma) = 0 \text{ otherwise}, \end{cases}$$

Consider $t \geq \delta$. Multiply (2.41) by $-(\phi_n^2 u_{\sigma\sigma})_{\sigma}$ and integrate in σ , integrating by parts in the first term. We obtain

$$\frac{1}{2}\frac{d}{dt}\int_{I}\phi_{n}^{2}u_{\sigma\sigma}^{2}d\sigma + \frac{1}{\gamma'}\int_{I}\phi_{n}^{2}u_{\sigma\sigma\sigma}^{2}d\sigma \leq C\int_{I}\phi_{n}^{2}(u_{\sigma\sigma}^{2} + |u_{\sigma\sigma}|)|u_{\sigma\sigma\sigma}|d\sigma + Cn\int_{I}\phi_{n}\left(|u_{\sigma\sigma\sigma}||u_{\sigma\sigma}| + |u_{\sigma\sigma}|^{2} + |u_{\sigma\sigma}|^{3}\right)d\sigma$$

$$(2.48)$$

where $\gamma' > 0$ and C are independent of u and n. Applying the Cauchy-Schwarz and Young's inequalities to various terms in the right hand side of (2.48) leads to

$$\frac{1}{2}\frac{d}{dt}\int_{I}\phi_{n}^{2}u_{\sigma\sigma}^{2}d\sigma + \frac{1}{2\gamma'}\int_{I}\phi_{n}^{2}u_{\sigma\sigma\sigma}^{2}d\sigma \leq C_{1}\int_{I}\phi_{n}^{2}u_{\sigma\sigma}^{4}d\sigma + C_{2}n^{2}\int_{\mathbf{s}(\phi_{n})}(|u_{\sigma\sigma}|^{2}+1)d\sigma,$$
(2.49)

where C_1 , C_2 are independent of u and n and $s(\phi_n)$ denotes the support of ϕ_n . Next we apply the following interpolation type inequality (see, e.g., [14], Chapter II, Lemma 5.4) to the first term in the right hand side of (2.49):

$$\int_{I} \phi_{n}^{2} u_{\sigma\sigma}^{4} d\sigma \leq C_{3} \big(\sup\{|u_{\sigma}(\sigma') - u_{\sigma}(\sigma'')|; \sigma', \sigma'' \in \mathbf{s}(\phi_{n})\} \big)^{2} \\ \times \Big(\int_{I} \phi_{n}^{2} u_{\sigma\sigma\sigma}^{2} d\sigma + \int_{\mathbf{s}(\phi_{n})} |u_{\sigma\sigma}|^{2} |(\phi_{n})_{\sigma}|^{2} d\sigma \Big).$$

$$(2.50)$$

Now we use (2.44) in (2.50) to bound $\sup\{|u_{\sigma}(\sigma') - u_{\sigma}(\sigma'')|; \sigma', \sigma'' \in s(\phi_n)\}$ by $C_{\delta}(1/n)^{\vartheta}$ and choose *n* so large that $C_2C_3C_{\delta}^2(1/n)^{2\vartheta} \leq 1/4\gamma'$, then (2.49) becomes

$$\frac{1}{2}\frac{d}{dt}\int_{I}\phi_{n}^{2}u_{\sigma\sigma}^{2}d\sigma + \frac{1}{4\gamma'}\int_{I}\phi_{n}^{2}u_{\sigma\sigma\sigma}^{2}d\sigma \leq C_{4}n^{2}\int_{\mathbf{s}(\phi_{n})}(|u_{\sigma\sigma}|^{2}+1)d\sigma.$$
(2.51)

It is clear that we can replace $\phi_n(\sigma)$ in (2.51) by its translations $\phi_n(\sigma + k/n)$, $k \in \mathbb{Z}$, then taking the sum of obtained inequalities we derive

$$\frac{1}{2}\frac{d}{dt}\int_{I}\overline{\phi}_{n}u_{\sigma\sigma}^{2}d\sigma + \frac{1}{4\gamma'}\int_{I}\overline{\phi}_{n}u_{\sigma\sigma\sigma}^{2}d\sigma \leq C_{5}\Big(\int_{I}|u_{\sigma\sigma}|^{2}d\sigma + 1\Big), \qquad (2.52)$$

where C_5 is independent of u, and $\overline{\phi}_n = \sum_k \phi_n^2(\sigma + k/n)$. Note that $1 \leq \overline{\phi}_n \leq 3$, therefore applying Grönwall's inequality to (2.52) we obtain (2.46).

Corollary 1. Assume that a solution u of (2.8) exists on [0,T] for some T > 0, and (2.43) holds. Then, given an arbitrary positive $\delta < T$, we have

$$\int_{\tau}^{T} \int_{I} |u_{\sigma\sigma\sigma}|^2 d\sigma dt \le \tilde{C}_{\delta} ||u_{\sigma\sigma}(\tau)||^2_{L^2(I)}, \qquad (2.53)$$

for all $\delta \leq \tau \leq T$, where \tilde{C}_{δ} depends only on δ .

Proof. The bound follows by integrating (2.52) in time and using (2.46).

Using Lemma 7 and Lemma 5, taking into account also Remark 7, we see that solutions in Theorem 2 exist on a common interval $T = T(\alpha, M)$, provided that $||u_0|| \leq \alpha < 1$ and $||(u_0)_{\sigma}||_{L^{\infty}(I)} \leq M$.

In the following Lemma we establish an integral bound for $||u_{\sigma\sigma}||_{L^2(I)}$.

Lemma 8. Let u be a solution (2.8) on [0,T] satisfying (2.43). Then

$$\|u_{\sigma\sigma}\|_{L^2(I\times[0,T])}^2 \le C,\tag{2.54}$$

where C depends only on the constants in (2.43).

Proof. To obtain (2.54) one multiplies (2.8) by $u_{\sigma\sigma}$ integrates in σ , integrating by parts in the first term. Then applying the Cauchy-Schwarz and Young's inequalities and integrating in t one derives (2.54), details are left to the reader.

Various estimates obtained in Lemmas 5, 7, and Corollary 1 as well as Lemma 8 make it possible to pass to general initial data $u_0 \in W_{per}^{1,\infty}(I)$. Indeed, assume $\alpha := \|u_0\|_{L^{\infty}(I)} < 1$ and let $M := \|(u_0)_{\sigma}\|_{L^{\infty}(I)}$. Construct a sequence $u_0^k \rightarrow u_0$ converging weak star in $W_{per}^{1,\infty}(I)$ as $k \rightarrow \infty$, where $u_0^k \in H_{per}^2(I)$. This can be done in a standard way by taking convolutions with mollifiers so that $||u_0^k||_{L^{\infty}(I)} \leq \alpha$ and $||(u_0^k)_{\sigma}||_{L^{\infty}(I)} \leq M$. Let $u^k(\sigma, t)$ be solutions of (2.8) corresponding to the initial data $u_0^{(i)}(\sigma)$. We know that all these solutions exist on a common time interval [0,T] and that we can choose T > 0 such that (2.43) holds with a constant C independent of k. By Lemma 8 the sequence $u^k(\sigma,t)$ is bounded in $L^2(0,T;H^2(I))$. Therefore, up to a subsequence, $u^k(\sigma,t)$ weakly converges to some function $u(\sigma,t) \in L^2(0,T; H^2(I))$. Using (2.8) we conclude that $u_t^k(\sigma, t)$ converge to $u_t(\sigma, t)$ weakly in $L^2(0, T; L^2(I))$. It follows, in particular, that $u(\sigma, 0) = u_0(\sigma)$. Next, let $\delta > 0$ be sufficiently small. It follows from Lemma 8 that there exists $\tau \in [\delta, 2\delta]$ such that $||u_{\sigma\sigma}^k(\tau)|| \leq C/\delta$. Then by Lemma 7 and Corollary 1 norms of u^k in $L^{\infty}(2\delta, T; H_{per}^{2}(I))$ and $L^2(2\delta,T;H^3_{ner}(I))$ are uniformly bounded. Thus $u^k(\sigma,t)$ converge to $u(\sigma,t)$ strongly in $L^2(2\delta, T; H^2_{per}(I))$. This in turn implies that $u_t^k(\sigma, t)$ converge to $u_t(\sigma, t)$ strongly in $L^2(0, T; L^2(I))$. Therefore the function $u(\sigma, t)$ solves (2.8) on $[2\delta, T]$. Since $\delta > 0$ can be chosen arbitrarily small, Theorem 1 is completely proved.

3. Non-existence of traveling wave solutions

The following result proves that smooth (H^2) non-trivial traveling wave solutions of (1.4) do not exist. The idea of the proof is to write equations of motion of the front and back parts of a curve, which is supposed to be a traveling wave solution, using a Cartesian parametrization. Next we show that it is not possible to form a closed, H^2 -smooth curve from these two parts. We note that every traveling wave curve is always H^2 smooth since it is the same profile for all times up to translations.

Theorem 3. Let Φ satisfy conditions of Theorem 1. If $\Gamma(\sigma, t)$ is a family of closed curves which are a traveling wave solution of (1.4), that is $\Gamma(\sigma, t) = \Gamma(\sigma, 0) + vt$, then v = 0 and $\Gamma(\sigma, 0)$ is a circle.

Proof. It is clear that if v = 0 then a circle is the unique solution of (1.4). Let $\Gamma(\sigma, t)$ be a traveling wave solution of (1.4) with non-zero velocity v. By Theorem 1, $\Gamma(\cdot, t)$ is smooth (H^2) for all t > 0. By rotation and translation, we may assume without loss of generality that $v_x = 0$, $v_y = c$ with c > 0 and that $\Gamma(\sigma, t)$ is contained in the upper half plane for all $t \ge 0$. Let $\Gamma(\sigma_0, 0)$ be a point of $\Gamma(\sigma, 0)$ which is closest to the x-axis. Without loss of generality we assume that $\Gamma(\sigma_0, 0) = 0$. Locally, we can represent $\Gamma(\sigma, t)$ as a graph over the x-axis, y = y(x) + ct. Observe that the normal velocity is given by

$$V = \frac{c}{\sqrt{1 + (y'(x)^2)}}$$
(3.1)

and the curvature κ is expressed as

$$\kappa(x) = \frac{y''(x)}{(1 + (y'(x))^2)^{3/2}}.$$
(3.2)

Adopting the notation

$$f_{\lambda}^{c}(z) := \left(\frac{c}{\sqrt{1+z^{2}}} - \Phi\left(\frac{c}{\sqrt{1+z^{2}}}\right) + \lambda\right) (1+z^{2})^{3/2}, \tag{3.3}$$

it follows that y solves the equation

$$y'' = f_{\lambda}^c(y') \tag{3.4}$$

where, by construction,

$$y(0) = y'(0) = 0. (3.5)$$

Observe that (3.4) is a second order equation for y which depends only on y'. Thus, we may equivalently study w := y' which solves

$$w' = f_{\lambda}^{c}(w), \quad w(0) = 0.$$
 (3.6)

Note that (3.6) is uniquely solvable on its interval of existence by Lipschitz continuity of f_{λ}^c . Further, the definition of f_{λ}^c guarantees that w has reflectional symmetry over the y-axis.

If (3.6) has a global solution, w, then it is immediate that $y(x) := \int_0^x w(s) ds$ cannot describe part of a closed curve. As such we restrict to the case where w has finite blow-up.

Assume the solution w_B of (3.6) has finite blow-up, $w_B(x) \to +\infty$ as $x \to x_B^*$ for some $0 < x_B^* < \infty$. Then $y_B(x) := \int_0^x w_B(s) ds$ has a vertical tangent vector at $\pm x_B^*$. To extend the solution beyond the point x_B^* , we consider w_F , the solution of (3.6) with right hand side f_{λ}^{-c} . As above we assume that w_F has a finite blow-up at $x_F^* > 0$. Defining $y_F(x) := \int_0^x w_F(s) ds$, we have the following natural transformation,

$$\hat{y}_F(x) := -y_F(x - (x_B^* - x_F^*)) + y_B(x_B^*) + y_B(x_F^*).$$
(3.7)

Note that gluing \hat{y}_F to y_B forms an H^2 smooth curve at the point $(x_B^*, y_B(x_B^*))$ if and only if $w_F(x) \to +\infty$ as $x \to x_F^*$. We claim that this is the unique, smooth extension of y_B at x_B^* . To that end, consider the rotated coordinate system $(x, y) \mapsto (y, -x)$. In this frame, the traveling wave moves with velocity $v_x = c, v_y = 0$, and can be locally represented as the graph x = x(y) + ct, x(y)solving

$$x'' = g_{\lambda}^c(x') \tag{3.8}$$

with

$$g_{\lambda}^{c}(z) := \left(\frac{-cz}{\sqrt{1+z^{2}}} - \Phi\left(\frac{-cz}{\sqrt{1+z^{2}}}\right) + \lambda\right) (1+z^{2})^{3/2}.$$
 (3.9)

As before, g_{λ}^{c} is Lipschitz and so solutions of (3.8) are unique, establishing the claim.

To complete the proof, we prove that $x_F^r > x_B^*$, which guarantees that the graphs of $y_B(x)$ and $\hat{y}_F(x)$ can not smoothly meet at $-x_B^*$. Due to the monotonicity of $V - \Phi(V)$ we have that for any w, $f_{\lambda}^c(w) > f_{\lambda}^{-c}(w)$. Thus $w'_B >$ w'_F for any fixed w. Since $w_B(0) = w_F(0)$, we deduce that $w_B(x) > w_F(x)$ for all x > 0. It follows that $x_F^* \ge x_B^*$. Let $x_2 \in (0, x_B^*)$ and observe by continuity of w_B that there exists $x_1 \in (0, x_2)$ such that $w_B(x_1) = w_F(x_2)$. Consider the solution \tilde{w} of

$$\tilde{w}' = f_{\lambda}^{c}(\tilde{w}) \quad \tilde{w}(x_{2}) = w_{F}(x_{2}).$$
 (3.10)

Note that $\tilde{w}(x) = w_B(x - (x_2 - x_1))$ and so the blow-up of $\tilde{w}(x)$ occurs at $x_B^* + x_2 - x_1$. Since $\tilde{w}(x) \ge w_F(x)$ for all $x \in (x_2, x_B^* + x_2 - x_1)$ it follows that $x_F^* \ge x_B^* + x_2 - x_1 > x_B^*$.

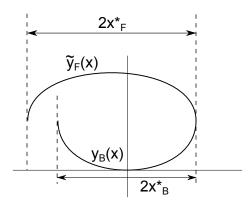


Figure 3: A closed curve cannot be a traveling wave solution

4. Numerical simulation; comparison with volume preserving curvature motion

The preceding Section 2 proves short time existence of curves propagating via (1.4), and Section 3 shows the nonexistence of traveling wave solution. In this section we will numerically solve (1.4) and for that purpose we will introduce a new splitting algorithm. Using this algorithm, we will be able to study the long time behavior of the cell motion by numerical experiments, in particular, we find that both non-linearity and asymmetry of the initial shape will result in a net motion of the cell.

Specifically we numerically solve the equation (1.4) written so that the dependence on β is explicit ($\beta \Phi_0(V) = \Phi(V)$, see remark 1):

$$V(s,t) = \kappa(s,t) + \beta \Phi_0(V(s,t)) - \frac{1}{|\Gamma(t)|} \int (\kappa(s',t) + \beta \Phi_0(V(s',t))) ds', \quad (4.1)$$

We propose an algorithm and use it to compare curves evolving by (4.1) with $0 < \beta < \beta_{cr}$, with curves evolving by volume preserving curvature motion $(\beta = 0)$.

For simplicity, we assume that $\Phi_0(V)$ defined via (1.5) has a Gaussian shape $\Phi_1(V) := e^{-|V|^2}$ (see Figure 4) which agrees well with the actual graph of Φ_0 . This significantly decreases computational time in numerical simulations.

4.1. Algorithm to solve (4.1)

In the case $\beta = 0$ (corresponding to volume preserving curvature motion), efficient techniques such as level-set methods [18, 20] and diffusion generated motion methods [16, 19] can be used to accurately simulate the evolution of curves by (4.1). There is no straightforward way to implement these methods when $\beta > 0$ since V enters equation (4.1) implicitly.

Moreover, due to the non-local term, a naive discrete approximation of (4.1) leads to a system of non-linear equations. Instead of using a non-linear root

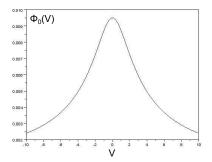


Figure 4: Graph of Φ_0

solver, we introduce a *splitting scheme* which resolves the two main computational difficulties (non-linearity and volume preservation) separately.

In particular, we decouple the system by solving the N local equations

$$V_i = \kappa_i + \beta \Phi_1(V_i) - C, \qquad (4.2)$$

where C is a constant representing the volume preservation constraint which must be determined. For $\beta < \beta_{cr}$, (4.2) can be solved using an iterative method which (experimentally) converges quickly. The volume constraint can be enforced by properly changing the value of C.

We recall the following standard notations. Let $p_i = (x_i, y_i), i = 1, ..., N$ be a discretization of a curve. Then h := 1/N is the grid spacing and

$$Dp_i := \frac{p_{i+1} - p_{i-1}}{2h}$$
 and $D^2 p_i := \frac{p_{i+1} - 2p_i + p_{i-1}}{h^2}$ $(h = 1/N)$ (4.3)

are the second-order centered approximations of the first and second derivatives, respectively. Additionally, $(a, b)^{\perp} = (-b, a)$.

We introduce the following algorithm for a numerical solution of (4.1).

Algorithm 1. To solve (4.1) up to time T > 0 given the initial shape $\Gamma(0)$.

Step 1: (Initialization) Given a closed curve $\Gamma(0)$, discretize it by N points $p_i^0 = (x_i^0, y_i^0)$.

Use the shoelace formula to calculate the area of $\Gamma(0)$:

$$A^{o} = \frac{1}{2} \left| \sum_{i=1}^{n-1} x_{i}^{0} y_{i+1}^{0} + x_{n}^{0} y_{1}^{0} - \sum_{i=1}^{n-1} x_{i+1}^{0} y_{i}^{0} - x_{1}^{0} y_{n}^{0} \right|.$$
(4.4)

Set time t := 0, time step $\Delta t > 0$, and the auxiliary parameter C := 0.

Step 2: (time evolution) If t < T, calculate the curvature at each point, κ_i using the formula

$$\kappa_i = \frac{\det(Dp_i^t, D^2p_i^t)}{\|Dp_i^t\|^3},\tag{4.5}$$

where $\|\cdot\|$ is the standard Euclidean norm. Use an iteration method to solve

$$V_i^t = \kappa_i + \beta \Phi_1(V_i^t) - C \tag{4.6}$$

to within a fixed tolerance $\varepsilon > 0$. Define the temporary curve

$$p_i^{temp} := p_i^t + V_i^t \nu_i \Delta t,$$

where $\nu_i = (Dp_i^0)^{\perp} / ||Dp_i^0||$ is the inward pointing normal vector. Calculate the area of the temporary curve A^{temp} using the shoelace formula (4.4) and compute the discrepancy

$$\Delta A := (A^{temp} - A^o) \cdot (A^o)^{-1}$$

If $|\Delta A|$ is larger than a fixed tolerance ε , adjust $C \mapsto C + \Delta A$ and return to solve (4.6) with updated C. Otherwise define $p_i^{t+\Delta t} := p_i^{temp}$ and

$$\Gamma(t + \Delta t) := \{ p_i^{t + \Delta t} \},\$$

Let $t = t + \Delta t$, if t < T iterate Step 2; else, stop.

In practice, we additionally reparametrize the curve by arc length after a fixed number of time steps in order to prevent regions with high density of points p_i which could lead to potential numerical instability and blow-up.

Remark 8. In Step 2, for $\beta \leq 1$, the right hand side of (4.6) is contractive and thus we may guarantee convergence of the iterative solver to the solution of (4.6).

We implement the above algorithm in C++ and visualize the data using Scilab. We choose the time step Δt and spatial discretization step $h = \frac{1}{N}$ so that

$$\frac{\Delta t}{h^2} \le \frac{1}{2}$$

in order to ensure convergence. Further, we take an error tolerance

$$\varepsilon = .0001$$

in Step 2 for both iteration in (4.6) and iteration in C.

4.2. Convergence of numerical algorithm

To validate results, we check convergence of the numerical scheme in the following way: taking a fixed initial curve $\Gamma(0)$, we discretize it with varying numbers of points: $N = 2^m$ for $m = 5, \ldots, 8$, and fix a final time step sufficiently large so that $\Gamma(k\Delta t)$ reaches a steady state circle. Since there is no analytic solution to (1.4), there is no absolute measure of the error. Rather, we define the error between successive approximations N and 2N.

To this end, we calculate the center location, $C_N = (C_N^1, C_N^2)$, of each steady

state circle as the arithmetic mean of the data points. Define the error between circles as

$$err_N = ||C_N - C_{2N}||_{\ell^2}.$$

Then, the convergence rate can be expressed as

$$\rho := \lim_{N \to \infty} \rho_N = \lim_{N \to \infty} \log_2 \frac{err_N}{err_{2N}}.$$

We record our results in Table 1, as well as in Figure 5. Note that $\rho \approx 1$, namely our numerical method is first-order.

N	err_N	$ ho_N$
32	.2381754	.9141615
64	.1263883	.9776830
128	.0641793	1.0019052
256	.0320473	-

Table 1: Table for convergence of numerical simulations

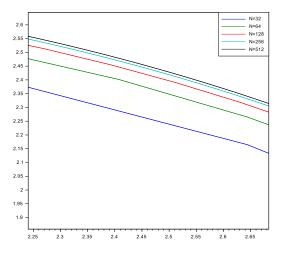


Figure 5: Convergence of numerical simulation for decreasing mesh size h = 1/N (zoomed in)

4.3. Numerical experiments for the long time behavior of cell motion We next present two numerical observations for the subcritical case $\beta < \beta_{cr}$.

1. If a curve globally exists in time, then it tends to a circle.

That is, in the subcritical β regime, curvature motion dominates non-linearity due to $\Phi(V)$. This is natural, since for small β the equation (4.1) can be viewed as a perturbation of volume preserving curvature motion, and it has been proved (under certain hypotheses) that curves evolving via volume preserving curvature motion converge to circles [8].

In contrast, the second observation distinguishes the evolution of (4.1) from volume preserving curvature motion.

2. There exist curves whose centers of mass exhibit net motion on a finite time interval (transient motion).

The key issue in cell motility is (persistent) net motion of the cell. Although Theorem 3 implies that no non-trivial traveling wave solution of (1.4) exists, observation 2 implies that curves propagating via (4.1) may still experience a transient net motion compared to the evolution of curves propagating via volume preserving curvature motion. We investigate this transient motion quantitatively with respect to the non-linear parameter β and the initial geometry of the curve.

4.3.1. Quantitative investigation of observation 2

Given an initial curve $\Gamma(0)$ discretized into N points p_i^0 and given $0 \leq \beta < \beta_{cr}$, we let $\Gamma_{\beta}(k\Delta t) := \{p_i^k\}$ be the curve at time $k\Delta t$, propagating by (4.1). In particular, $\Gamma_0(k\Delta t)$ corresponds to the evolution of the curve by volume preserving curvature motion.

Our prototypical initial curve $\Gamma(0)$ is parametrized by four ellipses and is sketched in Figure 6.

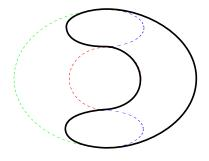


Figure 6: Initial curve

$$(4\cos(\theta), 3\sin(\theta))$$
 for $-\frac{\pi}{2} \le \theta \le \frac{\pi}{2}$ (4.7)

$$(2\cos(\theta), \frac{3}{4}\sin(\theta) + \frac{9}{4}) \text{ for } \frac{\pi}{2} \le \theta \le \frac{3\pi}{2}$$

$$(4.8)$$

$$(\zeta \cos(\theta), \frac{3}{2}\sin(\theta)) \text{ for } -\frac{\pi}{2} \le \theta \le \frac{\pi}{2}$$
 (4.9)

$$(2\cos(\theta), \frac{3}{4}\sin(\theta) - \frac{9}{4})$$
 for $\frac{\pi}{2} \le \theta \le \frac{3\pi}{2}$. (4.10)

The parameter ζ determines the depth of the non-convex well and is used as our measure of initial asymmetry of the curve.

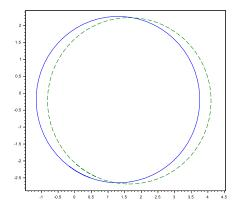


Figure 7: Overall drift of curve with $\beta = 1$ (blue, solid) compared to $\beta = 0$ (green, dashed), starting from initial data (4.7)-(4.10) with $\zeta = 2$

To study the effect of β and asymmetry on the overall motion of the curve, we measure the total transient motion by the following notion of the *drift of* Γ_{β} . First fix $\Gamma(0)$. Note that observation 1 implies that for sufficiently large time $k\Delta t$, $\Gamma_{\beta}(k\Delta t)$ and $\Gamma_{0}(k\Delta t)$ will both be steady state circles. Define the *drift of* Γ_{β} to be the distance between the centers of these two circles.

Remark 9. Note that this definition is used in order to account for numerical errors which may accumulate over time. Numerical drift of the center of mass of the curve caused by errors/approximations is offset by "calibrating" to the $\beta = 0$ case.

We consider the following two numerical tests:

1. Dependence of drift on β : Starting with the initial profile (4.7)-(4.10) with $\zeta = 1$, compute the drift of Γ_{β} for various values of β .

2. Dependence of drift on initial asymmetry: Starting with the initial curve (4.7)-(4.10) with $\beta = 1$, compute the drift of Γ_{β} for various values of ζ .

Taking T = 20 is sufficient for simulations to reach circular steady state. We observe that drift increases with respect to ζ and increases linearly with respect to β . These data are recorded in Figure 8.

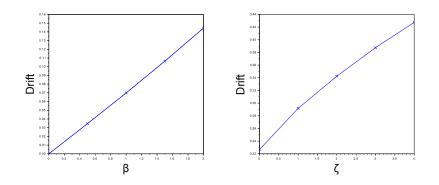


Figure 8: Dependence of drift on the parameters β and ζ

References

- L. BERLYAND, M. POTOMKIN, AND V. RYBALKO, Non-uniqueness in a nonlinear sharp interface model of cell motility, arXiv:1409.5925v1, (2014).
- [2] A. BONAMI, D. HILHORST, AND E. LOGAK, Modified motion by mean curvature: local existence and uniqueness and qualitative properties, Differential Integral Equations, 13 (2000), pp. 1371–1392.
- [3] K. A. BRAKKE, *The motion of a surface by its mean curvature*, Princeton University Press and University of Tokyo Press, 1978.
- [4] M. P. D. CARMO, Differential geometry of curves and surfaces, Pearson, 1976.
- [5] X. CHEN, The Hele-Shaw problem and area-preserving curve-shortening motions, Arch. Rational Mech. Anal., 123 (1993), pp. 117–151.
- [6] X. CHEN, D. HILHORST, AND E. LOGAK, Mass conserving Allen-Cahn equation and volume preserving mean curvature flow, Interfaces Free Bound., 12 (2010), pp. 527–549.
- [7] C. M. ELLIOTT AND H. GARCKE, Existence results for diffusive surface motion laws, Adv. Math. Sci. Appl., 7 (1997), pp. 467–490.

- [8] J. ESCHER AND G. SIMONETT, The volume preserving mean curvature flow near spheres, Proc. Amer. Math. Soc., 126 (1998), pp. 2789–2796.
- [9] M. GAGE, On an area-preserving evolution equation for plane curves, Contemp. Math., 51 (1986), pp. 51–62.
- [10] M. GAGE AND R. S. HAMILTON, The heat equation shrinking convex plane curves, J. Differential Geom., 23 (1986), pp. 69–96.
- [11] D. GOLOVATY, The volume-preserving motion by mean curvature as an asymptotic limit of reaction-diffusion equations, Quart. Appl. Math, 55 (1997), pp. 243–298.
- [12] M. A. GRAYSON, The heat equation shrinks embedded plane curves to round points, J. Differential Geom., 26 (1987), pp. 285–314.
- [13] K. KEREN, Z. PINCUS, G. M. ALLEN, E. L. BARNHART, G. MARRIOTT, A. MOGILNER, AND J. A. THERIOT, Mechanism of shape determination in motile cells, Nature, 453 (2008), pp. 475–480.
- [14] O. A. LADYZENSKAJA, V. A. SOLONNIKOV, AND N. N. URAL'CEVA, Linear and quasi-linear equations of parabolic type, The American Mathematical Society, 1968.
- [15] J. L. LIONS AND E. MAGENES, Non-homogeneous boundary value problems and applications, Springer-Verlag, 1972.
- [16] B. MERRIMAN, J. BENCE, AND S. OSHER, Diffusion generated motion by mean curvature motion, in AMS Select Lectures in Mathematics: The Computational Crystal Grower's Workshop, J. Taylor, ed., Am. Math. Soc., 1993.
- [17] R. R. MOHAN, A. E. K. HUTCHEON, R. CHOI, J. HONG, J. LEE, R. R. MOHAN, R. A. JR., J. D. ZIESKE, AND S. E. WILSON, Apoptosis, necrosis, proliferation, and myofibroblast generation in the stroma following LASIK and PRK, Exp. Eye. Res., 76 (2003), pp. 71–87.
- [18] S. OSHER AND J. A. SETHIAN, Fronts propagating with curvature dependent speed: algorithms based on Hamilton-Jacobi formulations, J. Comput. Phys., 79 (1988), pp. 12–49.
- [19] S. J. RUUTH AND B. T. R. WETTON, A simple scheme for volumepreserving motion by mean curvature, J. Sci. Comput., 19 (2003), pp. 373– 284.
- [20] P. SMEREKA, Semi-implicit level set methods for curvature and surface diffusion motion, J. Sci. Comput., 19 (2003), pp. 439–456.
- [21] F. ZIEBERT, S. SWAMINATHAN, AND I. ARANSON, Model for selfpolarization and motility of keratocyte fragments, J. R. Soc. Interface, 9 (2012), pp. 1084–1092.