Giant planets around two intermediate-mass evolved stars and confirmation of the planetary nature of HIP 67851c *

M. I. Jones¹, J. S. Jenkins², P. Rojo², and C. H. F. Melo³

Department of Electrical Engineering and Center of Astro-Engineering UC, Pontificia Universidad Católica de Chile, Av. Vicuña Mackenna 4860, 782-0436 Macul, Santiago, Chile

e-mail: mjones@aiuc.puc.cl

Departamento de Astronomía, Universidad de Chile, Camino El Observatorio 1515, Las Condes, Santiago, Chile

ABSTRACT

Context. Precision radial velocities are required to discover and characterize planets orbiting nearby stars. Optical and near infrared spectra that exhibit many hundreds of absorption lines can allow the $m s^{-1}$ precision levels required for such work. However, this means that studies have generally focused on solar-type dwarf stars. After the main-sequence, intermediate-mass stars (former A-F stars) expand and rotate slower than their progenitors, thus thousands of narrow absorption lines appear in the optical region, permitting the search for planetary Doppler signals in the data for these types of stars.

Aims. In 2009, we began the EXPRESS program, aimed at detecting substellar objects around evolved stars, and to study the effects of the mass and evolution of the host star on their orbital and physical properties.

Methods. We have obtained precision radial velocity measurements for the giant stars HIP 65891 and HIP 107773, from CHIRON and FEROS spectra. Also, we obtained new radial velocity epochs for the star HIP 67851, which is known to host a planetary system. Results. We present the discovery of two giant planets around the intermediate-mass evolved star HIP 65891 and HIP 107773. The best Keplerian fit to the HIP 65891 and HIP 107773 radial velocities leads to the following orbital parameters: P=1084.5 d; $m_b \sin i =$ 6.0 M_{J} ; e=0.13 and P=144.3 d; m_b sini= 2.0 M_J; e=0.09, respectively. In addition, we confirm the planetary nature of the outer object orbiting the giant star HIP 67851. The orbital parameters of HIP 67851 c are: P=2131.8 d, $m_c \sin i = 6.0 M_J$ and e=0.17.

Conclusions. With masses of 2.5 M_{\odot} and 2.4 M_{\odot} , HIP 65891 and HIP 107773 are two of the most massive stars known to host planets. Additionally, HIP 67851 is one of five giant stars that are known to host a planetary system having a close-in planet (a < b0.7 AU). Based on the evolutionary states of those five stars, we conclude that close-in planets do exist in multiple systems around subgiants and slightly evolved giants stars, but probably they are subsequently destroyed by the stellar envelope during the ascent of the red giant branch phase. As a consequence, planetary systems with close-in objects are not found around horizontal branch stars.

Key words. techniques: radial velocities - Planet-star interactions - (stars:) brown dwarfs

 ¹ Department of Electrical Engineering and Center of Astro-Enginackena 4860, 782-0436 Macul, Santiago, Chile
 e-mail: njones@aiuc.puc.cl
 ² Departamento de Astronomía, Universidad de Chile, Camino El
 ³ European Southern Observatory, Casilla 19001, Santiago, Chile
 ³ European Southern Observatory, Casilla 19001, Santiago, Chile
 ³ European Southern Observatory, Casilla 19001, Santiago, Chile
 ³ Context. Precision radial velocities are required to discover and cl
 spectra that exhibit many hundreds of absorption lines can allow
 means that studies have generally focused on solar-type dwarf sta
 F stars) expand and rotate slower than their progenitors, thus th
 permitting the search for planetary Doppler signals in the data for 1
 Aims. In 2009, we began the EXPRESS program, aimed at detect
 of the mass and evolution of the host star on their orbital and physi
 Methods. We have obtained precision radial velocity peoks.
 Results. We present the discovery of two giant planets around the
 best Keplerian fit to the HIP 65891 and HIP 107773 radial velociti
 6.0 M₁; e=0.13 and P=144.3 d; m_b sini=2.0 M₁; e=0.09, respectiv
 orbiting the giant star HIP 67851. The orbital parameters of HIP66
 Conclusions. With masses of 2.5 M_☉ and 2.4 M_☉, HIP 65891 a
 planets. Additionally, HIP 67851 is one of five giant stars that ar
 0.7 AU). Based on the evolutionary states of those five stars, we o
 subgiants and slightly evolved giants stars, but probably they are s
 the red giant branch phase. As a consequence, planetary systems w
 Key words. techniques: radial velocities - Planet-star interactions
 1. Introduction
 Since the discovery of the first planetary system around the pulsar PSR 1257+12 (Wolszczan & Frail 1992) and the Jupiter mass companion to the solar-type star 51 Pegasi (Mayor &
 Queloz 1995), the e galaxy.

Although only a small fraction of exoplanets have been found around intermediate-mass stars (IMS; $M_{\star} \ge 1.5 M_{\odot}$), they are of great importance, since they allow us to understand the role of stellar mass on the orbital properties and formation efficiency, and to test the validity of planet formation models.

Bowler et al. (2010) investigated the period-mass distribution of planets orbiting IMS with $M_{\star} \sim 1.5$ -2.0 M_{\odot} , from a uniform sample of 31 subgiants observed by the Lick program (Johnson et al. 2006). They found that their properties are different compared to solar-type host stars at the 4 σ level. Moreover, they found that the fraction of planets orbiting those stars is \sim 26%, compared to only ~ 10 % for solar-type hosts. In addition, based on a much larger sample of 1266 stars observed by the California Planet Survey (Howard et al. 2010), Johnson et al. (2010) showed that there is a linear increase in the fraction of planets, from f = 0.03 to f = 0.14, in the mass range between ~ 0.5 - 2.0 M_{\odot}. These observational results tells us that planet formation efficiency is strongly dependent on the stellar mass. However, the reliability of the derived masses of subgiant host stars has been recently called into question. Lloyd (2011; 2013) showed that the mass distribution of the planet-hosting subgiants is incompatible with the distribution derived from integrating isochrones, concluding that these stars have masses of ~ 1.0 - 1.2 M_{\odot} . Similarly, based on Galactic kinematics, Schlaufman & Winn (2013) concluded that the subgiant host stars are similar in mass to solar-type host stars. However, if this is the case, then the planetary systems around them should exhibit the same orbital properties and detection fraction as for planets around less massive stars.

Finally, based on a sample of 373 giant stars targeted by the

Based on observations collected at La Silla - Paranal Observa-× tory under programs ID's 085.C-0557, 087.C.0476, 089.C-0524, 090.C-0345 and through the Chilean Telescope Time under programs ID's CN 12A-073, CN 12B-047, CN 13A-111, CN-14A-128 and CN-15A-48.

¹ http://exoplanet.eu

Lick radial velocity (RV) survey (Frink et al. 2002), Reffert et al. (2015) studied the occurrence rate of planets around stars with masses between ~ 1.0 - 3.0 M_{\odot} . They showed that the fraction of exoplanets increases with increasing stellar mass, with a peak at $\sim 1.9~M_{\odot}$, and that there is a rapid drop in the occurrence rate for stars more massive than $\sim 2.5~M_{\odot}$.

In this paper we present the discovery of two planets orbiting the intermediate-mass giant stars HIP 65891 and HIP 107773. These are two of the most massive stars that are known to host substellar companions. HIP 65891 b and HIP 107773 b are the sixth and seventh substellar objects discovered by the EXPRESS RV survey (Jones et al. 2011; 2015). Additionally, we present new RV epochs of the giant star HIP 67851. These velocities allowed us to confirm the planetary nature of the outer object in the system, as suggested by Jones et al. (2015). The paper is organized as follows. In Sect. 2, we briefly present the observations, data reduction and the calculation methods to obtain the radial velocities. In Sect. 3, we summarize the properties of the host stars. In Sect. 4, we present the orbital parameters of HIP 65891 b, HIP 107773 b and HIP 67851 c, as well as improved orbital parameters for HIP 67851 b. In Sect. 5 the stellar activity analysis is presented. Finally, in Sect. 6, we present the summary and discussion.

2. Observations and data reduction

We have collected a total of 26 spectra of HIP 65891 and 36 spectra of HIP 107773 using CHIRON (Tokovinin et al. 2013), a high-resolution stable spectrograph installed in the 1.5m telescope at Cerro Tololo Inter-American Observatory. Using the image slicer mode ($R \sim 80'000$), we typically obtained a signalto-noise-ratio (S/N) of ~ 100 with 400 s of integration for HIP 65891 and ~ 150 s for HIP 107773. The data reduction was performed using the CHIRON data reduction system. The pipeline does a standard echelle reduction, i.e., bias subtraction, flat field correction, order tracing, extraction and wavelength calibration. Additionally, we use an iodine cell in the 'IN' position, meaning that it is placed in the light path, at the fiber exit. The cell contains molecular iodine (I_2) , which superimpose a forest of absorption lines in the region between $\sim 5000-6000$ Å. These lines are used as precise wavelength markers against which the doppler shift of the stellar spectrum is measured. The radial velocity variations were calculated according to the method described in Butler et al. (1996) and Jones et al. (2014; 2015). We achieve a mean RV precision of $\sim 5 \text{ m s}^{-1}$ from CHIRON spectra using this method.

In addition, we took 24 spectra of HIP 65891 and 28 spectra of HIP 107773 using the Fiber-fed Extended Range Optical Spectrograph (FEROS; Kaufer et al. 1999) mounted at the 2.2m telescope at La Silla Observatory. We discarded one FEROS spectrum of HIP 65891 since there was a problem with a folding mirror in the calibration unit. The typical observing time was ~ 60 s and ~ 180 s (for HIP 65891 and HIP 107773, respectively), leading to a S/N ~ 100 per pixel. The data reduction of the spectra was performed with the FEROS pipeline. The radial velocities were computed using the simultaneous calibration method (Baranne et al. 1996), according to the method described in Jones et al. (2013) and Jones & Jenkins (2014).

3. Stellar properties

The stellar parameters of HIP 65891 and HIP 107773 are summarized in Table 1. The spectral types, V magnitudes, B - V

Table 1. Stellar properties

	HIP 65891	HIP 107773	HIP 67851
Spectral Type	K0III	K1III	K0III
B-V (mag)	1.00	1.02	1.01
V (mag)	6.75	5.62	6.17
Parallax (mas)	7.35 ± 0.60	9.65 ± 0.40	15.16 ± 0.39
$T_{eff}(K)$	5000 ± 100	4945 ± 100	4890 ± 100
$L(L_{\odot})$	44.8 ± 9.6	74.0 ± 9.2	17.55 ± 2.64
$\log g (\mathrm{cm}\mathrm{s}^{-2})$	2.9 ± 0.2	2.6 ± 0.2	3.15 ± 0.20
[Fe/H] (dex)	0.16 ± 0.10	0.03 ± 0.10	0.00 ± 0.10
$v \sin i$ (km s ⁻¹)	2.5 ± 0.9	2.0 ± 0.9	1.8 ± 0.9
M_{\star} (M_{\odot})	2.50 ± 0.21	2.42 ± 0.27	1.63 ± 0.22
R_{\star} (R_{\odot})	8.93 ± 1.02	11.6 ± 1.4	5.92 ± 0.44

colors and parallaxes were taken from the *Hipparcos* catalog (Van Leeuwen 2007). The atmospheric parameters were retrieved from Jones et al. (2011). For each star we created 100 synthetic datasets for Teff, logL and [Fe/H], assuming Gaussian distributed errors. Then we compared these synthetic datasets with Salasnich et al. (2000; S00 hereafter) models, following the method presented in Jones et al. (2011). The resulting values for M_{\star} and R_{\star} correspond to the mean and the RMS of the two resulting distributions.

Figure 1 shows a HR diagram with the positions of HIP 65891 (open square) and HIP 107773 (filled circle). For comparison, two S00 models with solar metallicity are overplotted. As can be seen, HIP 65891 is most likely at the base of the Red Giant Branch (RGB) phase, since no Horizontal Branch (HB) model intersects its position. The small panel shows a zoomed region of the HIP 107773 position and its closest evolutionary track in the grid ($M_{\star} = 2.5 M_{\odot}$ and [Fe/H] = 0.0). The blue solid and red dashed lines correspond to the RGB and HB phase, respectively. The dots are the points in the grid. As can be seen, it is not clear whether the star is ascending the RGB or has already reached the He-core burning phase. However, according to these evolutionary models, the timescales between point A and B is \sim 200 times shorter than between C and D. Therefore, based on the ratio of these timescales, we conclude that HIP 107773 is most likely a HB star.

The stellar properties of HIP 67851 (retrieved from Jones et al. 2015) are also summarized in Table 1.

4. Orbital parameters

4.1. HIP 65891 b

The RVs of HIP 65891 are listed in Tables A.1 and A.2. A Lomb-Scargle (LS) periodogram (Scargle 1982) of the data revealed a strong peak around ~ 1019 days with a false alarm probability (FAP) of ~ 10^{-7} . Starting from this period we use the Systemic Console 2.17 (Meschiari et al. 2009) and we obtained a singleplanet solution with the following orbital parameters: P = 1084.5 \pm 21.5 d, K = 64.9 \pm 2.4 m s⁻¹ (corresponding to m_b sini= 6.0 M_J) and $e = 0.13 \pm 0.05$. The uncertainties were obtained using the bootstrap tool provided by the Systemic Console. The uncertainties in the semimajor axis and planet mass were computed by error propagation of these values, also including the uncertainty in the stellar mass². The full set of orbital parameters are listed in Table 2. Figure 2 shows the radial velocity curve. The red

 $^{^{2}\,}$ The Systemic Console does not include the contribution from the uncertainty in the stellar mass

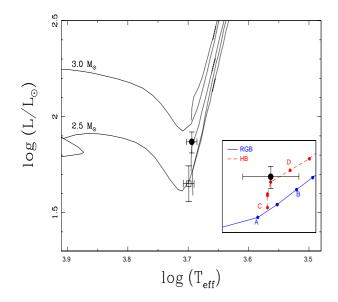


Fig. 1. Position of HIP 65891 (open square) and HIP 107773 (filled circle) in the HR diagram. Different S00 evolutionary tracks with solar metallicity are overplotted. The small panel shows a zoomed region of the HIP 107773 position and its closest isomass track in the grid.

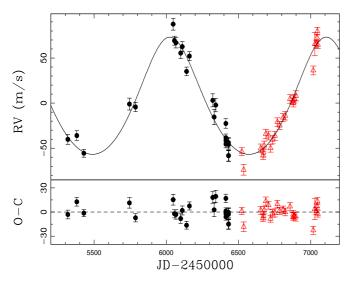


Fig. 2. Upper panel: Radial velocity variations of HIP 65891. The red triangles and black circles correspond to CHIRON and FEROS velocities, respectively. The best Keplerian solution is overplotted (black solid line). Lower panel: Residuals from the Keplerian fit. The RMS of the fit is 9.3 m s^{-1} .

triangles and black circles correspond to CHIRON and FEROS data, respectively. The Keplerian fit is overplotted (solid line), leading to a RMS of 9.3 m s^{-1} .

4.2. HIP 107773b

The radial velocity measurements of HIP 107773 computed from CHIRON and FEROS spectra are listed in Tables A.3 and A.4, respectively. A periodogram analysis of the data revealed a 144.3-days signal with a FAP of $\sim 10^{-7}$. The best Keplerian fit of the data leads to a one-planet system plus a linear trend

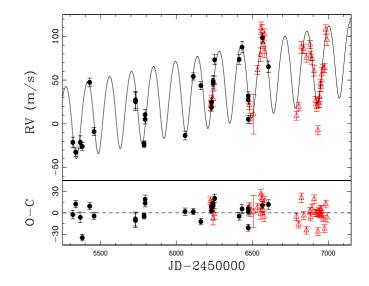


Fig. 3. Upper panel: Radial velocities measurements of HIP 107773. The red triangles and black circles correspond to CHIRON and FEROS velocities, respectively. The best Keplerian solution, including a linear trend is overplotted (black solid line). Lower panel: Residuals from the Keplerian fit. The RMS around the fit is 11.9 m s^{-1} .

with the following parameters: $P = 144.3 \pm 0.4 \text{ d}$, $K=42.7 \pm 2.2 \text{ m s}^{-1}$ (corresponding to $m_b \sin i = 2.0 \text{ M}_J$), $e=0.09 \pm 0.08$ and $\dot{\gamma}=14.6 \pm 1.8 \text{ m s}^{-1}\text{yr}^{-1}$. The solution with a linear trend significantly improves the RMS of the fit (from 17.8 m s⁻¹ to 12.0 m s⁻¹). The *F* value computed from the ratio of the χ^2_{red} with 7 and 8 parameters is 2.1. The probability of exceeding such value (assuming an *F*-distribution; see Bevington & Robinson 2003) is 0.16. From $\dot{\gamma}$ and using the relation given in Winn et al. (2009), we derived the minimum mass and orbital distance of the second planet in the system of $m_c \ge 2.8 \text{ M}_J$ and $a_c \ge 5.9 \text{ AU}$. The orbital parameters are also listed in Table 2. Figure 3 shows the RV measurements from CHIRON and FEROS spectra (red triangles and black circles, respectively) and the Keplerian fit (solid black line). The RMS of the post-fit residuals is 11.9 m s^{-1}.

4.3. HIP 67851 c

We have obtained new CHIRON RV epochs which allowed us to fully cover the orbital period of HIP 67851 c, and thus to confirm its planetary nature, as proposed by Jones et al. (2015). In addition, we found two FEROS spectra of HIP 67851 in the ESO archive, that were taken in 2004. Figure 4 shows the RV curve of HIP 67851. The red triangles and black circles, correspond to CHIRON and FEROS data, respectively. The best two-planets solution is overplotted (black solid line). The orbital parameters of HIP 67851 c are: $P = 2131.8 \pm 43.5 d$, K = 69.0 \pm 1.9 m s⁻¹ (corresponding to m_c sini = 6.0 M_J) and e = 0.17 ± 0.04. These values as well as the refined orbital parameters of HIP 67851 b are listed in Table 2. We note that Wittenmyer et al. (2015) recently presented RV measurements of HIP 67851 from the Pan-Pacific Planet Search (PPPS; Wittenmyer et al. 2011). They recovered the signal of HIP 67851 b and confirmed the presence of an outer planet in the system. However, they obtained an orbital period of $1626 \pm 26 d$ and minimum mass of the planet of $3.6 \pm 0.6 \text{ M}_{\text{J}}$ (assuming a stellar mass of 1.3 M_{\odot}),

	HIP 65891 <i>b</i>	HIP 107773 <i>b</i>	HIP 67851 <i>b</i>	HIP 67851 c
P (days)	1084.5 ± 23.2	144.3 ± 0.5	88.9 ± 0.1	2131.8 ± 88.3
$K (m s^{-1})$	64.9 ± 2.4	42.7 ± 2.7	45.5 ± 1.6	69.0 ± 3.3
a (AU)	2.81 ± 0.09	0.72 ± 0.03	0.46 ± 0.02	3.82 ± 0.23
е	0.13 ± 0.05	0.09 ± 0.06	0.05 ± 0.04	0.17 ± 0.06
m sin <i>i</i> (M _J)	6.00 ± 0.49	1.98 ± 0.21	1.38 ± 0.15	5.98 ± 0.76
ω (deg)	355.5 ± 15.5	166.0 ± 32.6	138.1 ± 60.0	166.5 ± 20.5
T _P -2450000	6014.8 ± 49.3	6202.3 ± 12.8	2997.8 ± 16.7	2684.1 ± 235.7
$\gamma_1 (m s^{-1})$ (CHIRON)	7.9 ± 4.7	-18.4 ± 4.6	29.0 ± 3.8	29.0 ± 3.8
$\gamma_2 (m s^{-1}) (FEROS)$	2.5 ± 3.2	14.1 ± 2.5	-31.5 ± 4.3	-31.5 ± 4.3
$\dot{\gamma} (m s^{-1} yr^{-1})$		14.6 ± 2.5		
RMS $(m s^{-1})$	9.3	12.0	8.9	8.9
$\chi^2_{\rm red}$	3.5	5.7	3.1	3.1

which is incompatible with our solution. The reason for this discrepancy is because their orbital solution of HIP 67851 *c* relies on one RV data-point, which is most likely an outlier. In fact, a new reduction of the PPPS dataset, including new RV epochs, is soon to be published, and the new solution is in good agreement with the solution presented here (Wittenmyer; private communication).

5. Intrinsic stellar phenomena

To test the nature of the RV signals detected in HIP 65891 and HIP 107773, we analyzed the Hipparcos photometric data of these two stars. The HIP 65891 dataset is comprised of 123 high quality epochs, spanning 3.2 years. The photometric variability is less than 0.01 mag and a periodogram analysis revealed no significant periodicity in the data. Similarly, the photometric data of HIP 107773 is comprised of 221 high quality measurements, with a baseline of 3.2 years. This dataset revealed a photometric variability of $\sigma = 0.007$ mag and no periodicity is observed in a LS periodogram. Also, from the projected rotational velocity and the stellar radius, we can put an upper limit on the stellar rotational period. In the case of HIP 65891, we obtained a value of 179 d, meaning that we can discard the hypothesis that the observed RV variation is related to the rotation of star. In the case of HIP 107773, we computed a maximum rotational period of 293 d, which is more than 2 times larger than RV period. We note that an inclination angle of $i \sim 29$ degrees would be required so that the rotational period would match the RV period.

Additionally, we analyzed the line profile variations, by computing the bisector velocity span (BVS) and full width at half maximum (FWHM) variations of the cross-correlation function (CCF), in a similar way as presented in Jones et al. (2014). Also, we computed the chromospheric activity indexes from integrating the flux in the core of the Ca II HK lines, in the same manner as described in Jenkins et al. (2008; 2011). Only FEROS spectra were used since CHIRON does not cover the spectral region where these lines are located. These results are shown in Figures 5 and 6. The Pearson correlation coefficients are also labelled. Clearly there is no significant correlation between these quantities and the radial velocities of any of the two stars. Also, a LS periodogram analysis revelead no significant peak in these quantities, with the exception of a peak (FAP ~ 0.009) in the FWHM variations of HIP 107773, around ~ 183 d. This value is significantly longer than the 144-days period observed in the RV data.

Lastly, most giant stars bluer than B - V < 1.2 exhibit pulsation-induced RV variability at the 10-20 m s⁻¹ (Sato et al.

2005; Hekker et al. 2006), which is well below the amplitudes observed in these stars. In fact, the Kjeldsen & Bedding (1995) scaling relations predict RV amplitudes of ~ 4 and 7 m s⁻¹ for HIP 65891 and HIP 107773, respectively. The corresponding lifetimes of the maximum power oscillations $(1/v_{max})$ are 2.7 and 4.7 hrs, respectively.

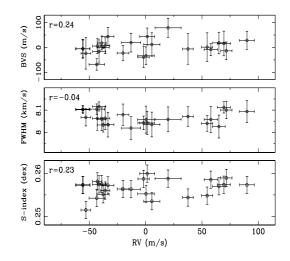


Fig. 5. BVS, FWHM and S-index variations versus FEROS radial velocities of HIP 65891 (upper, middle and lower panel, respectively).

6. Summary and discussion

In this work we present precision radial velocities for the giant stars HIP 65891 and HIP 107773. The two datasets revealed periodic signals, which are most likely explained by the presence of giant planets orbiting these two stars. The best Keplerian fit to the HIP 65891 data leads to the following orbital parameters: $P = 1084.5 \pm 21.5 \text{ d}$, $m_b \sin i = 6.0 \pm 0.5 \text{ m s}^{-1}$ and $e = 0.13 \pm 0.05$. Similarly, the orbital solution for HIP 107773*b* is: $P = 144.3 \text{ d} \pm 0.4$, $m_b \sin i = 2.0 \pm 0.2 \text{ M}_J$ and $e = 0.09 \pm 0.08$ plus a linear trend of $\dot{\gamma}$ =14.6 ± 1.8 m s⁻¹yr⁻¹. We derived a mass of 2.5 M_☉ and 2.4 M_☉ for HIP 65891 and HIP 107773, respectively, meaning that they are amongst the most massive stars that are known to host planets. Although there relatively few known planets around stars more massive than ~ 2.0 M_☉, they are fairly common and are of great interest, since they allow us to under-

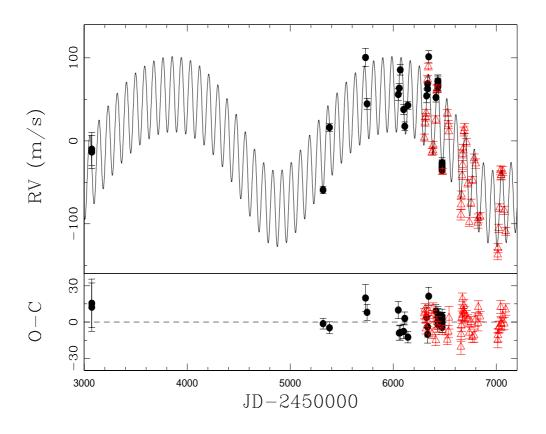


Fig. 4. Upper panel: Radial velocity variations of HIP 67851. The red triangles and black circles correspond to CHIRON and FEROS velocities, respectively. The best two-planet solution is overplotted (black solid line). Lower panel: Residuals from the Keplerian fit. The RMS around the fit is 8.9 m s^{-1} .

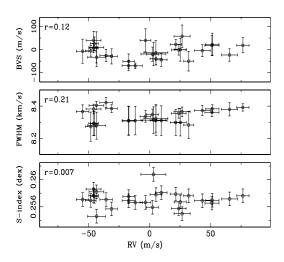


Fig. 6. BVS, FWHM and S-index variations versus FEROS radial velocities of HIP 107773 (upper, middle and lower panel, respectively).

stand the role of the stellar mass in the formation and characteristics of planetary systems.

So far, we have discovered seven sub-stellar objects around six giant stars. Interestingly, all of these host stars are intermediate-mass stars, despite the fact that $\sim 25\%$ of our targets are low-mass stars. This result confirms that the frequency of planets increases with the stellar mass (e.g. Bowler et al. 2010; Johnson et al. 2010; Reffert et al. 2015). A detailed statistical analysis of the occurrence rate from the EXPRESS program will be presented soon (Jones et al. in preparation).

Finally, we present new radial velocity epochs of the giant star HIP 67851, confirming the presence of an outer planet in the system. We obtained the following orbital parameter for HIP 67851 c: P = 2131.8 \pm 43.5 d, m_c sini = 6.0 \pm 0.7 M_J and $e = 0.17 \pm 0.04$. Apart from HIP 67851 there are eight giant stars (logg \leq 3.6) that are known to host multi-planet systems³, namely 24 Sextantis and HD 200964 (Johnson et al. 2011), HD 4732 (Sato et al. 2013), Kepler 56 (Huber et al. 2013), Kepler 432 (Quinn et al. 2015), Kepler 391 (Rowe et al. 2014), η Ceti (Trifonov et al. 2014) and TYC 1422-614-1 (Niedzielski et al. 2015). Interestingly, η Ceti is the only one that is located in the clump region, although according to Trifonov et al. (2014) it is most likely a RGB star instead of a HB star. The rest of them are very close to the base of the RGB phase, therefore they still have relatively small radii. Moreover, Kepler 56 b, Kepler 391 b, Kepler 432 b, HIP 67851 b and TYC-1422-614-1b are located in close-in orbits (a < 0.7 AU), a region where planets are rare around post-MS stars. This observational result suggests that systems with short period planets do exist around slightly evolved stars, but they are destroyed by the stel-

 $^{^3}$ The outer planet around HD 47536 (Setiawan et al. 2008) was shown likely not to be real (Soto et al. 2015). Also, the proposed system around BD+202457 (Niedzielski et al. 2009) was shown to be dynamically unstable (see Horner et al. 2014)

lar envelope during the late stage of the RGB phase, when the stellar radius grows sufficiently large ($R_{\star} \sim a$). This could explain why these kind of systems are not found around HB giants and therefore why close-in planets are not found around such evolved stars. However, the stellar mass might be playing an important role on shaping the inner regions of planetary systems, particularly since the aforementioned stars are on average less massive than the bulk of planet-hosting giant stars.

Acknowledgements. M.J. acknowledges financial support from Fondecyt project #3140607 and FONDEF project CA13I10203. J.J. and P.R. acknowledge funding by the CATA-Basal grant (PB06, Conicyt). P.R. acknowledges support from Fondecyt project #1120299. We acknowledge the anonymous referee for very useful comments, that helped to improve the quality of this work. This research has made use of the SIMBAD database and the VizieR catalogue access tool, operated at CDS, Strasbourg, France,

References

- Baranne, A., Queloz, D., Mayor, M. et al. 1996, A&A, 119, 373
- Bevington, P. R. & Robinson, D. K. 2003. Data Reduction and Error Analysis for the Physical Sciences, 3rd Ed. (McGraw-Hill)
- Borucki, W. J., Koch, D., Basri, G. et al. 2010, Science, 327, 977
- Bowler, B. P., Johnson, J. A., Marcy, G. W. et al. 2010, A&A, 709, 396
- Butler, R. P., Marcy, G. W., Williams, E. et al. 1996, PASP, 108, 500
- Frink, S., Mitchell, D. S., Quirrenbach, A. et al. 2002, ApJ, 576, 478
- Hekker, S., Reffert, S., Quirrenbach, A. et al. 2006, A&A, 454, 943
- Howard, A. W., Johnson, J. A., Marcy, G. W. et al. 2010, ApJ, 721, 1467
- Horner, J., Wittenmyer, R. A., Hinse, T. C. & Marshall, J. P. 2014, MNRAS, 439, 1176
- Huber, D., Carter, J. A., Barbieri, M. et al. 2013, Science, 342, 331
- Jenkins, J. S., Jones, H. R. A., Pavlenko, Y. et al. 2008, A&A, 485, 571
- Jenkins, J. S., Murgas, F., Rojo, P. et al. 2011, A&A, 531, 8
- Johnson, J. A., Marcy, G. W., Fischer, D. A. et al. 2006, ApJ, 652, 1724
- Johnson, J. A., Aller, K. M., Howard, A. W. & Krupp, J. R. 2010, PASP, 122, 905
- Johnson, J. A., Johnson, John A., Payne, M., Howard, A. W. et al. AJ, 141, 16
- Jones, M. I., Jenkins, J. S., Rojo, P. & Melo, C. H. F. 2011, A&A, 536, 71
- Jones, M. I., Jenkins, J. S., Rojo, P., Melo, C. H. F. & Bluhm, P. 2013, A&A, 556, 78
- Jones, M. I & Jenkins, J. S. 2014, A&A, 562, 129
- Jones, M. I., Jenkins, J. S., Bluhm, P., Rojo, P. & Melo, C. H. F. 2014, A&A, 566, 113
- Jones, M. I., Jenkins, J. S., Rojo, P., Melo, C. H. F. & Bluhm, P. 2015, A&A, 573.3
- Kaufer, A., Stahl, O., Tubbesing, S. et al. 1999, The Messenger 95, 8
- Kjeldsen, H. & Bedding, T. R. 1995, A&A, 293, 87
- Lloyd, J. P. 2011, ApJ, 739, 49
- Lloyd, J. P. 2013, ApJ, 774, 2
- Mayor, M. & Queloz, D. 1995, Nature, 378, 355
- Meschiari, S., Wolf, A. S., Rivera, E. et al. 2009, PASJ, 121, 1016
- Niedzielski, A., Nowak, G., Adamów, M. & Wolszczan, A. 2009, ApJ, 707, 768
- Niedzielski, A., Villaver, E., Adamów, M. et al. 2015, A&A, 573, 36
- Quinn, S. N., White, T. R., Latham, D. W. et al. 2015, ApJ, 803, 49
- Reffert, S., Bergmann, C., Quirrenbach, A. et al. 2015, A&A, 574, 116
- Rowe, J. F., Bryson, S. T., Marcy, G. W. et al. 2014, ApJ, 784, 45 Salasnich, B., Girardi, L., Weiss, A. & Chiosi, C. 2000, A&A, 361, 1023
- Sato, B., Eiji, K., Yoichi, T. et al. 2005, PASJ, 57, 97
- Sato, B., Omiya, M., Wittenmyer, R. A., et al. 2013, ApJ, 762, 9
- Setiawan, J., Weise, P., Henning, Th. et al. 2008, arXiv:0704.2145
- Scargle, J. D. 1982, ApJ, 263, 835
- Schlaufman, K. & Winn, J. 2013, ApJ, 772, 143
- Soto, M., Jenkins, J. S. & Jones, M. I. 2015, arXiv:1505.04796
- Tokovinin, A., Fischer, D. A., Bonati, M. et al. 2013, PASP, 125, 1336
- Trifonov, T., Reffert, S., Tan, X., Lee M. H., & Quirrenbach, A. 2014, A&A, 568, 64
- Van Leeuwen, F. 2007, A&A, 474, 653
- Winn, J. N., Johnson, J. A., Albrecht, S. et al. 2009, ApJ, 703, 99
- Wittenmyer, R. A., Endl, M., Wang, L. et al. 2011, ApJ, 743, 184
- Wittenmyer, R. A., Wang, L., Liu, F. et al. 2015, ApJ, 800, 74
- Wolszczan, A. & Frail, D. A. 1992, Nature, 355, 14 1992, Nature, 355, 1455

Table A.1. CHIRON radial velocity variations of HIP 65891

JD - 2450000	RV	error
	$(m s^{-1})$	$(m s^{-1})$
6523.4823	-45.9	4.4
6536.4923	-66.1	5.9
6654.7915	-42.3	4.8
6670.8031	-50.2	4.4
6673.8555	-47.0	4.9
6678.8188	-39.1	4.8
6689.8292	-26.3	5.1
6708.8389	-28.1	4.9
6722.6806	-42.1	4.3
6736.6035	-32.7	4.6
6752.6675	-28.3	5.0
6769.6338	-13.1	4.6
6785.6895	-16.9	4.4
6809.5599	-8.1	4.4
6824.5449	-6.0	4.8
6857.4830	12.5	4.7
6879.5110	11.0	5.1
6880.4898	8.6	5.0
6888.4805	12.6	4.6
6898.4812	15.9	5.6
7018.8291	44.1	4.9
7028.8280	73.2	12.9
7038.8417	73.4	4.3
7044.8105	80.5	3.8
7046.7597	87.6	4.2
7050.7543	72.6	4.1

JD - 2450000	RV	error
	$(m s^{-1})$	$(m s^{-1})$
5317.6274	-37.7	5.4
5379.5439	-33.5	5.3
5428.5059	-53.1	4.3
5744.5713	1.4	6.6
5786.5649	-1.8	5.1
6047.5977	90.0	6.6
6056.5850	71.7	5.0
6066.5972	69.5	5.8
6099.5825	57.9	5.9
6110.5620	65.1	5.6
6140.6284	37.6	4.8
6160.5493	54.6	5.0
6321.7749	5.5	7.2
6331.8145	-13.0	8.5
6342.7432	0.3	7.4
6412.6270	-20.1	5.2
6412.7261	-35.9	4.1
6412.7520	-42.9	4.2
6412.8042	-39.0	4.0
6431.5796	-55.8	6.4
6431.6436	-55.7	6.1
6431.6802	-41.4	5.8
6431.7441	-43.4	6.9

Appendix A: Radial velocity tables.

Table A.3. CHIRON radial velocity variations of HIP 107773

Table A.4. FEROS radial velocity variations of HIP 107773

JD - 2450000	RV	error
	$(m s^{-1})$	$(m s^{-1})$
6223.5346	-34.0	5.4
6230.5344	-27.5	5.6
6241.5757	-26.3	9.0
6248.5202	-8.1	7.9
6480.8846	-33.5	4.6
6485.8048	-48.7	5.5
6507.7828	-43.8	22.7
6533.7565	6.9	5.1
6552.5484	24.4	7.8
6556.5333	54.7	7.2
6563.4964	51.5	7.6
6569.5599	38.7	7.1
6577.5286	27.4	6.6
6581.5111	47.6	6.4
6790.7998	-45.5	5.0
6805.8595	-35.1	4.8
6822.8399	32.9	6.7
6838.8336	31.1	5.4
6855.7274	21.0	5.1
6879.6707	36.1	4.7
6882.7526	23.1	5.0
6892.6339	19.3	5.9
6906.6214	5.8	5.9
6915.5634	-28.3	5.0
6922.6643	-35.6	4.8
6931.5519	-62.2	5.2
6936.6461	-30.1	5.5
6939.5186	-31.1	5.3
6943.4909	-23.7	5.4
6949.5001	-9.0	5.0
6951.4918	-12.2	5.3
6957.5240	1.9	8.4
6966.5438	8.8	4.2
6975.5073	9.0	5.4
6983.5068	53.2	5.4
6991.5867	41.5	6.6

JD - 2450000	RV	error
	$(m s^{-1})$	$(m s^{-1})$
5317.8306	-43.5	6.0
5336.9233	-54.8	5.1
5366.9185	-43.4	7.4
5379.8804	-48.1	4.4
5428.7285	25.2	5.0
5457.6816	-31.1	4.8
5729.8501	3.2	10.2
5729.8511	5.2	9.8
5786.8003	-45.2	3.2
5786.8018	-45.9	3.9
5793.7930	-17.1	5.3
5793.7944	-11.7	5.9
6056.8149	-35.6	5.1
6110.8545	32.0	4.1
6160.7500	21.5	4.5
6230.5386	2.4	5.0
6230.5396	-3.3	4.4
6241.5571	26.7	6.6
6241.5586	23.9	6.1
6251.5811	51.1	5.8
6412.8145	51.4	5.5
6431.8267	65.5	6.6
6472.8037	9.6	4.8
6472.8442	5.3	4.8
6472.8892	-17.1	4.7
6565.6064	76.4	5.1
6605.6260	43.2	6.5

Table A.5. CHIRON radial velocity variations of HIP 67851

Table A.6. FEROS radial velocity variations of HIP 67851

JD - 2450000	RV	error
	$(m s^{-1})$	$(m s^{-1})$
6299.8433	32.9	4.3
6307.8349	51.0	4.3
6312.8003	57.4	4.4
6317.7840	62.6	4.5
6331.8972	103.1	4.6
6338.8048	118.5	4.1
6374.7829	15.6	4.0
6384.6852	17.3	4.4
6385.6451	24.1	4.3
6411.5294	54.3	4.7
6422.6922	92.1	4.4
6426.5948	91.5	4.3
6476.6536	-7.9	3.7
6523.4691	62.5	4.0
6533.4833	48.6	5.1
6539.4800	40.3	9.4
6654.8190	-60.1	6.2
6656.8146	-47.7	5.7
6659.8055	-35.9	4.5
6666.8582	-12.8	5.0
6670.8156	13.2	4.9
6670.8601	-0.0	5.1
6676.7602	19.6	5.0
6683.8870	40.3	5.4
6690.8914	44.1	6.0
6708.8282	27.3	4.5
6722.6914	-22.3	4.3
6736.6157	-68.8	5.2
6752.6791	-45.7	4.5
6767.5400	-18.3	4.5
6783.7508	7.8	5.4
6798.6158	1.6	5.6
6819.5626	-69.7	6.5
6823.5774	-64.4	5.4 4.3
6840.5507	-61.8	4.3 6.3
7012.8699	-108.0	6.3 5.5
7014.8328	-100.3	
7021.8543	-76.4	5.1
7029.8454	-51.5	4.6 5.3
7040.8343 7044.7997	-6.6 -12.8	5.3
7044.7997 7045.7595	-12.8 -12.4	5.3 5.2
7060.8255	-12.4 -7.5	5.2 5.3
7060.8255	-7.5 -54.9	5.3 5.1
7073.7198	-34.9	4.7
1007.0392	-80.0	4./

JD - 2450000	RV	error
	$(m s^{-1})$	$(m s^{-1})$
3072.8628	-41.5	20.0
3072.8843	-45.0	20.0
5317.6470	-90.7	4.5
5379.6509	-15.4	5.0
5729.6318	68.9	11.1
5744.6021	13.1	6.6
6047.6216	24.4	7.0
6056.6094	31.9	5.9
6066.6245	54.0	6.3
6099.6104	6.3	6.1
6110.5845	-14.0	5.3
6140.6074	11.3	4.7
6321.7993	22.7	8.4
6331.7339	37.2	8.3
6331.8057	31.3	7.3
6342.7798	69.8	7.3
6412.5737	20.7	5.4
6431.5400	33.3	6.4
6431.5869	39.8	6.8
6431.6401	36.8	7.2
6431.6855	35.6	6.3
6431.7495	40.7	7.3
6472.6060	-59.7	5.2
6472.6099	-60.5	5.5
6472.6274	-57.9	5.9
6472.6431	-67.1	4.4
6472.6572	-63.1	4.3
6472.7119	-63.0	5.7