LTL Fragments are Hard for Standard Parameterisations

Martin Lück and Arne Meier Institut für Theoretische Informatik Leibniz Universität Hannover Appelstr. 4, 30176 Hannover, Germany Email: {lueck,meier}@thi.uni-hannover.de

Abstract—We classify the complexity of the LTL satisfiability and model checking problems for several standard parameterisations. The investigated parameters are temporal depth, number of propositional variables and formula treewidth, resp., pathwidth. We show that all operator fragments of LTL under the investigated parameterisations are intractable in the sense of parameterised complexity.

I. INTRODUCTION

In the last decade the research on parameterised complexity of problems increased significantly. Beyond the foundations by Downey and Fellows [6] until today several deep algorithmic techniques have been introduced and new approaches have been made; so it really is a highly prospering area of research (e.g., see for an overview of the current evolution the recent book of Downey and Fellows [7]). Essentially the main approach is to detect a parameterisation for a given problem and achieve a runtime which is independent of the parameter. For instance, given the problem of propositional satisfiability a quite naïve parameterisation is the number of variables (of the given formula ϕ). Then one can easily construct a deterministic algorithm solving the problem in time $2^k \cdot |\phi|$ where k is the number of variables in ϕ . If k is assumed to be fixed then this yields a polynomial runtime wherefore one says that this problem is *fixed-parameter tractable* (FPT). In general, a problem is in FPT if there exists a deterministic algorithm solving the problem for any instance in $f(k) \cdot poly(n)$ steps where k is the parameter, n is the input length, and f is an arbitrary computable function; another name for this class is para-P. In contrast with this, runtimes of the form $n^{f(k)}$ are highly undesirable as the runtime depends on the parameter's value—this is the runtime of algorithms in the class XP. Further some kind of parameterised intractability hierarchy is built between FPT and XP, namely the W-hierarchy. It is known that FPT \subseteq W[1] \subseteq W[2] \subseteq ··· \subseteq XP but not if any of these inclusions is strict. For proving hardness results with respect to the classes of the W-hierarchy one usually uses fpt-reductions which translate, informally speaking, the instances in the usual sense from one parameterised problem to another but also take care of maintaining the parameter's value. Hence showing W[1]-hardness of a problem yields the unlikeliness of it to be fixed-parameter tractable. Also classes like para-NP-similarly to para-P but using non-deterministic algorithms instead—or para-PSPACE have been introduced.

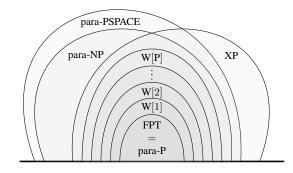


Figure 1. Parameterised complexity classes.

The first contains the W-hierarchy and is by itself contained in para-PSPACE. Further they are incomparable to XP—under reasonable complexity class inclusion assumptions.

While the parameterised complexity theory is heavily built on top of logic, its application is relatively new in the context of logic itself. Not many significant parameterisations are known yet. Recent approaches were modal, resp., temporal operator nesting depth [12, 16] or various types of treewidth, like primal or incidence treewidth of CNF formulas [18]. Our treewidth parameter is a further generalisation and can be measured on general syntax trees of formulas and not only on CNFs.

Temporal logic is a well-known and very important area relevant in many fields of research, e.g., program verification and artificial intelligence. Its origins are traceable even to greek philosophers yet it founds its introduction by Arthur Prior in the 1960s [17]. Conceptually its main ingredients are combinations of a universal or existential path quantifier together with temporal operators referring to specific or vague moments of time, e.g., next, globally, future, until. Depending on how these quantifiers and operators may be combined the three most important logics have been defined. In Computation Tree Logic (or short CTL) one is allowed to use only pairs of a single path quantifier and a single temporal operator; in Linear Temporal Logic (LTL) one uses only temporal operators and has a single existential (or universal, depending on the definition of the logic) path quantifier in front of the formula; in the Full Branching Time Logic (CTL*) any arbitrary combination is allowed. After a decade of seminal

work from Allen Emerson, Clarke, Halpern, Schnoebelen, and Sistla [4, 8, 19, 20]—to name only a few—the most important concepts, e.g., satisfiability and model checking have been well understood and classified with respect to their computational complexity. Recently the mentioned decision problems have been investigated in the light of a study which considers fragments of the logics in the sense of allowed operators [1, 14].

In this paper we focus on the logic LTL and its PSPACEcomplete model checking. We want to investigate its parameterised complexity under the mentioned parameterisations of operator fragments.

A. Related Work

The parameterised complexity of modal logic satisfiability has been investigated by Praveen recently [16]. He considered treewidth of some CNF-centered graph representation structure. In a work of Szeider from 2004 he discusses different parameterisation approaches with respect to propositional satisfiability [22]. In particular, he explains how to obtain primal graphs and other structural parameterisations. Recently, Lück et al. classified the parameterised complexity of satisfiability for the computation tree logic CTL [12]. Essentially we follow the used parameterisations from Lück et al. in this paper. The results comply with the results of Bauland et al. who investigated the existential version of LTL [1]. Outside the context of parameterised complexity theory, many simple cases of LTL were studied by Demri and Schnoebelen [5].

B. Organization of this paper

At first we will define the relevant notions and terms around temporal logic, parameterised complexity, and our used structural parameterisations. Then in Section III we will present our classification for the different parameterisations and decision problems. We start with satisfiability and the main part is about model checking. Finally in Section IV we will conclude and give an outlook on further steps.

II. PRELIMINARIES

A. Temporal Logic

Usually temporal logic is defined through Kripke semantics. In the following we will briefly introduce the notion around it. For a deeper introduction, we refer the reader to the survey article from Meier et al. [15]. Formally a *Kripke structure* $\mathcal{A} = (W, R, V)$ is a finite set W of worlds (or states), $R: W \times W$ is a total transition relation (i.e., for every $w \in W$ there exists a $w' \in W$ such that wRw' holds), and $V: W \to 2^{\mathsf{PROP}}$ is a valuation function assigning sets of propositions to states, where PROP is a finite set of propositions. A path $\pi = p_0 p_1 \dots$ is an infinite sequence of states such that $p_i R p_{i+1}$ holds for $i \in \mathbb{N}$. A path starting at the root of a model is also called a *run*. For $w \in W$ write $\Pi(w)$ for the set of all paths starting in w. Write $\pi[i]$ for the world p_i and π^i for the suffix path $p_i p_{i+1} \dots$ of π . The set of

all well formed linear temporal logic formulas \mathcal{LTL} is defined inductively via the following grammar in BNF

$$\varphi ::= p \mid \neg \varphi \mid \varphi \land \varphi \mid \mathsf{X}\varphi \mid \mathsf{F}\varphi \mid \varphi \mathsf{U}\varphi,$$

where $p \in \mathsf{PROP}$.

Now let $\mathcal{A} = (W, R, V)$ be a Kripke structure, φ, ψ be two \mathcal{LTL} -formulas, and π be a path in \mathcal{A} . Then it holds that

$(\mathcal{A},\pi)\models p$	iff	$p \in V(\pi[0]),$
$(\mathcal{A},\pi)\models\neg\varphi$	iff	$(\mathcal{A},\pi) \not\models \varphi,$
$(\mathcal{A},\pi)\models\varphi\wedge\psi$	iff	$(\mathcal{A},\pi)\models\varphi$ and $(\mathcal{A},\pi)\models\psi$,
$(\mathcal{A},\pi)\modelsX\varphi$	iff	$(\mathcal{A},\pi^1)\models\varphi,$
$(\mathcal{A},\pi)\modelsF\varphi$	iff	$\exists k \ge 0 : (\mathcal{A}, \pi^k) \models \varphi,$
$(\mathcal{A},\pi)\models\varphiU\psi$	iff	$\exists k \ge 0$ such that $\forall j < k$:
		$(\mathcal{A}, \pi^j) \models \varphi \text{ and } (\mathcal{A}, \pi^k) \models \psi.$

The usual shortcuts are obtained by combinations of these operators, e.g., $G\varphi \equiv \neg F \neg \varphi$, or $\varphi \rightarrow \psi \equiv \neg \varphi \lor \psi$. If $T \subseteq \{X, F, G, U\}$ is a set of temporal operators, then $\mathcal{LTL}(T)$ is the restriction of \mathcal{LTL} to formulas containing only temporal operators from T. In the following we consider the relevant decision problems with respect to a fix set of temporal operators T for this paper.

Problem: Input: Question:	
Problem: Input:	LTL-MC(T) A Kripke structure \mathcal{A} , a world $w \in W$ and $\mathcal{LTL}(T)$ -formula φ
Question:	

Note that the model checking problem is also sometimes defined with *existential* semantics, i.e., at least one path has to satisfy the formula, which leads to complementary complexity results.

Definition 1. The *temporal depth* $td(\cdot)$ of an LTL formula is defined recursively:

$\operatorname{td}(x)$	$:= 0$ if $x \in PROF$	р,	$\operatorname{td}(\neg\varphi)$	$:= \operatorname{td}(\varphi),$
$\operatorname{td}(\varphi \wedge \psi)$	$:= \max\{td(\varphi),td$	$(\psi)\},$		
$\operatorname{td}(T\varphi)$	$:= \operatorname{td}(\varphi) + 1$	for $T \in \{X,$	$F,G\},$	
$\operatorname{td}(\varphiU\psi)$	$:= \max\{td(\varphi),td$	$(\psi)\} + 1.$		

Definition 2. Define $\mathcal{LTL}_c(T)$ as the fragment of $\mathcal{LTL}(T)$ which has temporal depth at most *c*. Define $\text{LTL}_c\text{-MC}(T)$, resp., $\text{LTL}_c\text{-SAT}(T)$ as the model checking, resp., satisfiability problem restricted to formulas in $\mathcal{LTL}_c(T)$.

B. Parameterised Complexity

Definition 3 (Parameterised problem). Let $Q \subseteq \Sigma^*$ be a decision problem and let $\kappa \colon \Sigma^* \to \mathbb{N}$ be a computable function. Then we call κ a *parameterisation of* Q and the pair $\Pi = (Q, \kappa)$ a *parameterised problem*.

Definition 4 (Fixed-parameter tractable). Let $\Pi = (Q, \kappa)$ be a parameterised problem. If there is a deterministic Turing machine M and a computable function $f \colon \mathbb{N} \to \mathbb{N}$ s.t. for every instance $x \in \Sigma^*$

- M decides correctly if $x \in Q$, and
- *M* has a runtime bounded by $f(\kappa(x)) \cdot |x|^{\mathcal{O}(1)}$

then we say that M is an *fpt-algorithm for* Π and that Π is *fixed-parameter tractable*. We define FPT as the class of all parameterised problems that are fixed-parameter tractable.

Similarly, we refer to a function f as *fpt-computable w.r.t.* a parameter κ if there is another computable function h such that f(x) can be computed in time $h(\kappa(x)) \cdot |x|^{\mathcal{O}(1)}$.

Definition 5 (fpt-reduction). Let (P, κ) and (Q, λ) be parameterised problems over alphabets Σ , resp., Δ . Then a function $f: \Sigma^* \to \Delta^*$ is an *fpt-reduction* if it is fpt-computable w.r.t. κ and there is a computable function $h: \mathbb{N} \to \mathbb{N}$ s.t. the following holds f.a. $x \in \Sigma^*$:

- $x \in P \iff f(x) \in Q$ and
- $\lambda(f(x)) \leq h(\kappa(x))$, i.e., λ is bounded by κ .

If there is an fpt-reduction from (P, κ) to (Q, λ) for parameterised problems (P, κ) and (Q, λ) then we call (P, κ) *fpt-reducible to* (Q, λ) , denoted by $(P, \kappa) \leq^{\text{fpt}} (Q, \lambda)$.

Definition 6 (W[1]). The class W[1] is the class of parameterised problems (Q, κ) such that (Q, κ) can be fpt-reduced to the *Short Single-Tape Turing Machine Halting Problem*:

Problem:	SSTMH
Input:	Non-deterministic single-tape Turing ma-
	chine M , Integer k
Question:	Does M accept the empty string in at most
	k steps?
Parameter:	k

Definition 7 (Parameterised hardness). A problem (P, κ) is *C*-hard under fpt-reductions for a parameterised complexity class C if $(Q, \lambda) \in C$ implies $(Q, \lambda) \leq^{\text{fpt}} (P, \kappa)$. If additionally $(P, \kappa) \in C$, we say that (P, κ) is *C*-complete under fpt-reductions.

Definition 8 (W[P]). The class W[P] contains the parameterised problems (Q, κ) for which there is a computable function f and an NTM deciding if $x \in Q$ holds in time $f(\kappa(x)) \cdot |x|^{\mathcal{O}(1)}$ with at most $\mathcal{O}(\kappa(x) \cdot \log |x|)$ non-deterministic steps.

Flum and Grohe state how to obtain parameterised variants of classical complexity classes [9]. They define for "standard" complexity classes C the corresponding parameterised versions para-C. Here, "standard" means that the class C is defined via usual resource-restricted Turing machines. For most such classes C we obtain para-C by simply appending an additional factor $f(\kappa)$ to the resource bound, as done for P leading to FPT. This is possible for certain classes that Flum and Grohe call *robust*, such as NP and PSPACE. This allows the following definitions: **Definition 9** (para-NP). The class para-NP contains the parameterised problems (Q, κ) for which there is a computable function f and an non-deterministic Turing machine deciding if $x \in Q$ holds in time $f(\kappa(x)) \cdot |x|^{\mathcal{O}(1)}$.

Definition 10 (para-PSPACE). The class para-PSPACE contains the parameterised problems (Q, κ) for which there is a computable function f and a deterministic Turing machine deciding if $x \in Q$ holds in space $f(\kappa(x)) \cdot |x|^{\mathcal{O}(1)}$.

Definition 11 (Slice). The ℓ -th *slice* of a parameterised problem (Q, κ) is denoted with $(Q, \kappa)_{\ell}$ and defined as:

$$(Q,\kappa)_{\ell} := \{ x \mid x \in Q \text{ and } \kappa(x) = \ell \}$$

Proposition 12 ([9]). For $C \in \{NP, coNP, PSPACE\}$ it holds that a parameterised problem (Q, κ) is hard for para-C if and only if a finite union of slices of (Q, κ) is hard for C.

Definition 13 (Complement Class). For a complexity class C, define coC as the class of problems for which their complement is in C.

C. Structural Treewidth and Pathwidth

The *treewidth* of a graph is a parameter that leads to FPT algorithms for a wide range of otherwise intractable graph problems. In fact, only few known graph problems stay hard on trees. The treewidth of a graph is in this sense a measure of its "tree-alikeness".

A path-decomposition P of a structure A is similarly defined to tree-decompositions however P has to be a path. Here pw(A) denotes the *pathwidth* of A. Likewise the size of the pathwidth describes the similarity of a structure to a path. Observe that pathwidth bounds treewidth from above.

Given a structure \mathcal{A} we define a *tree-decomposition of* \mathcal{A} (with universe A) to be a pair (T, X) where $X = \{B_1, \ldots, B_r\}$ is a family of subsets of A (the set of *bags*), and T is a tree whose nodes are the bags B_i satisfying the following conditions:

- Every element of the universe appears in at least one bag: ∪ X = A.
- 2) Every Tuple is contained in a bag: for each (a₁,..., a_k) ∈ R where R is a relation in A, there exists a B ∈ X such that {a₁,..., a_k} ∈ B.
- For every element a the set of bags containing a is connected: for all a ∈ A the set {B | a ∈ B} forms a connected subtree in T. (For path-decompositions is has to form a connected path.)

Definition 14 (Graph treewidth and pathwidth). The *width* of a tree-decomposition \mathcal{T} is its maximal bag size minus one. The *treewidth* of a graph G is the minimal width of a tree-decomposition of G, and its *pathwidth* is the minimal width of a path-decomposition.

Definition 15 (Syntactical structure of formulas). We associate a formula φ with a graph $S(\varphi)$, resp., S_{φ} which represents the formula. The map S is defined as follows: Let $S(\varphi) :=$ (SF^{*}(φ), E). The set SF(φ) is the set of all syntactically valid subformulas of φ (counting equal subformulas multiple times if necessary). $SF^*(\varphi)$ is then obtained from $SF(\varphi)$ by identifying nodes which represent the same propositional variable inside φ . The edge set E is obtained from φ by connecting each pair $(\psi, \psi') \in SF^*(\varphi) \times SF^*(\varphi)$ for which ψ' is a maximal strict subformula inside ψ .

We assume a well-defined association with parentheses s.t. every node of $S(\varphi)$ represents exactly one Boolean function or temporal operator and its children represent its arguments. Then S can be interpreted as a "graphical" representation of φ in the sense of a syntax tree. Merging the leaves with the same propositional variables then leads to a cyclic graph. The motivation of using the "syntax graph" treewidth is that independent subformulas, i.e., subformulas without common variables, intuitively can be handled independently of each other. If many subformulas are connected by common variables this is reflected by a high treewidth.

Definition 16 (Formula treewidth and pathwidth). For a formula φ its treewidth tw(φ), resp., pathwidth pw(φ) is simply defined as tw(S_{φ}), resp., pw(S_{φ}).

The syntax graph as defined above is a generalisation of the *incidence graph* of a CNF formula, and the incidence graph of a CNF is contained as a graph minor in its syntax graph: Simply merge all propositional variables with its negations, then for every clause contract all edges that belong to it. Then delete the disjunction nodes above the clauses. Therefore the structural treewidth is an upper bound for the incidence treewidth, the same holds for the pathwidth. This implies that all hardness results regarding the structural treewidth or pathwidth also hold for the incidence treewidth or pathwidth.

III. PARAMETERISED COMPLEXITY RESULTS

A. Satisfiability

Theorem 17. For $F \in T$, $G \in T$ or $U \in T$, the problems $(LTL-SAT(T), td + pw_{\varphi})$ and $(LTL-SAT(T), td + tw_{\varphi})$ are W[1]-hard, i.e., LTL-SAT(T) parameterised by temporal depth together with syntactical pathwidth, resp., treewidth.

Proof. The result is proven by an fpt-reduction from the parameterised problem p-PW-SAT which was shown to be W[1]hard by Praveen [16]. An instance of p-PW-SAT is a tuple $I = (\varphi, k, (Q_i)_{i \in [k]}, (C_i)_{i \in [k]})$ where φ is a propositional formula in CNF with variables $\{q_1, \ldots, q_n\}$. The variables are partitioned into pairwise disjoint subsets $\{Q_1, \ldots, Q_k\}$. The values $C_i \in \mathbb{N}$ are the *capacities* of the partitions, i.e., the exact number of variables in Q_i that must be set to true which is the weight of the partition. An assignment is called saturated if every partition has weight equal to its capacity. For an instance I we say that $I \in p$ -PW-SAT if φ has an assignment that is both satisfying and saturated. The parameter of p-PW-SAT is $\kappa(I) := k + pw(G_{\varphi})$ where G_{φ} is the primal graph of the CNF φ . The primal graph of a CNF is the graph that contains all propositions as vertices and edges for those variables that occur together in a clause. For the reduction, we consider an LTL formula $\psi(I) \in \mathcal{LTL}(\mathsf{F},\mathsf{G})$ that has constant temporal depth and κ -bounded pathwidth (and therefore treewidth). The formula $\psi(I)$ is a conjunction of the following subformulas:

$$\begin{split} \psi[\text{formula}] &:= \varphi, \\ \psi[\text{depth}] &:= \mathsf{G} \bigwedge_{i=0}^{n-1} \Big[(d_i \wedge \neg d_{i+1}) \to (m_{i \mod 2} \\ & \wedge \neg m_{1-(i \mod 2)} \wedge \mathsf{F}(d_{i+1} \wedge \neg d_{i+2})) \Big], \end{split}$$

$$\begin{split} \psi[\text{fixed-}Q] &:= \bigwedge_{i=1}^{n} \left[(q_i \to \mathsf{G}q_i) \land (\neg q_i \to \mathsf{G}\neg q_i) \right], \\ \psi[\text{signal}] &:= \mathsf{G} \bigwedge_{i=1}^{n} \left[\left(d_i \land \neg d_{i+1} \right) \to \\ \left(\left(q_i \to \top_{p(i)}^{\uparrow} \right) \land \left(\neg q_i \to \bot_{p(i)}^{\uparrow} \right) \right) \right] \end{split}$$

$$\psi[\operatorname{init}] \qquad := d_0 \wedge \neg d_1 \wedge \mathsf{G} \bigwedge_{p=1}^k \left[\top_p^0 \wedge \bot_p^0 \right],$$

$$\begin{split} \psi[\text{count}] & \coloneqq \mathsf{G} \bigwedge_{p=1}^{k} \bigwedge_{j=0}^{|Q_p|} \bigwedge_{m=0}^{1} \bigg[\\ & \left(\left(\top_p^{\uparrow} \wedge \top_p^{j} \wedge m_i \right) \to \mathsf{G} \left(m_{1-i} \to \mathsf{G} \top_p^{j+1} \right) \right) \\ & \left(\left(\bot_p^{\uparrow} \wedge \bot_p^{j} \wedge m_i \right) \to \mathsf{G} \left(m_{1-i} \to \mathsf{G} \bot_p^{j+1} \right) \right) \bigg], \\ \psi[\text{monotone}] & \coloneqq \mathsf{G} \bigg[\bigwedge_{i=1}^{n} \left(d_i \to d_{i-1} \right) \\ & \wedge \bigwedge_{p=1}^{k} \bigwedge_{j=1}^{|Q_p|+1} \left(\top_p^{j} \to \top_p^{j-1} \right) \wedge \left(\bot_p^{j} \to \bot_p^{j-1} \right) \bigg], \end{split}$$

$$\psi[\text{target}] \qquad := \mathsf{G} \bigwedge_{p=1}^{k} \left[\neg \top^{C_p+1} \land \neg \bot_p^{n(p)-C_p+1} \right].$$

The idea of the reduction is as follows. Let \mathcal{M} be a model of $\psi(I)$. For each proposition q_i of $\{q_1, \ldots, q_n\}$ a world w_i is contained in \mathcal{M} which has d_i labeled. If q_i is in partition p(i), then in w_i the "signal" proposition $\top_p^{\uparrow}(i)$, resp., $\bot_p^{\uparrow}(i)$ indicates that the weight counter of this partition should be increased, where for each partition the ones and zeros are counted separately. ψ [count] implements the counting, whereas ψ [target] ensures that every partition has exactly the desired weight (neither ones nor zeros are too many).

The exact proof of correctness and of the κ -boundedness of the pathwidth is omitted. The reader is instead referred to the thesis of Lück [11]. Using the equivalences $F\alpha \equiv \neg G \neg \alpha$, $G\alpha \equiv \neg F \neg \alpha$ and $F\alpha \equiv \top U\alpha$, the reduction is possible with any temporal operator except X.

The next theorems were originally shown by Demri and Schnoebelen. Proposition 12 directly translates this into the world of parameterised complexity.

Theorem 18 ([5]). If $T \subseteq \{X\}$ or $T \subseteq \{F, G\}$, then the problem (LTL-SAT(T), td) is para-NP-complete.

Theorem 19 ([5]). *If* $\{F, X\} \subseteq T$, $\{G, X\} \subseteq T$ or $U \in T$, then the problem (LTL-SAT(T), td) is para-PSPACE-complete.

Theorem 20. For $T \subseteq \{X\}$, the problems $(LTL-SAT(T), tw_{\varphi})$ and $(LTL-SAT(T), pw_{\varphi})$ are in FPT.

Proof. It holds due to the path semantics of LTL that $X(\phi \land \psi) \equiv X\phi \land X\psi$, $X(\phi \lor \psi) \equiv X\phi \lor X\psi$ and $X\neg\phi \equiv \neg X\phi$ for $\phi, \psi \in \mathcal{LTL}$. Hence every LTL formula with only X-operators can efficiently be converted to an equivalent Boolean combination β of X-preceded variables:

$$\varphi \equiv \beta(\mathsf{X}^{n_1}q_1,\ldots,\mathsf{X}^{n_m}q_m), \quad \mathsf{X}^i := \underbrace{\mathsf{X}\ldots\mathsf{X}}_{i \text{ times}},$$

where the q_i are propositional variables. Inconsistent literals can only occur inside the same world and therefore at the same nesting depth of X. Hence the above formula φ is satisfiable if and only if it is satisfiable as a purely propositional formula where the expression $X^{n_i}q_i$ is interpreted as an atomic formula (i.e., a variable).

Formally we have $(LTL-SAT(X), tw_{\varphi}) \leq^{fpt} (SAT, tw_{\varphi})$. Note that $(SAT, tw_{\varphi}) \in FPT$ as a special case of CTL was shown by Lück et al. [12]. As pathwidth is an upper bound for treewidth, $(LTL-SAT(X), pw_{\varphi})$ is in FPT as well.

Unsurprisingly, all hard LTL fragments correspond to hard CTL fragments if we just supplement the operators with path quantifiers [12]. For the fragment CTL(AX) (or equivalently modal logic on serial frames) being in FPT [16] we however need the temporal depth as an additional parameter. As satisfiable LTL formulas are already satisfied on paths and less expressive than modal logic, this extra parameter is not required for the $\mathcal{LTL}(X)$ fragment.

In the next part we turn from satisfiability to model checking.

B. Model checking

It turns out that LTL model checking is surprisingly hard for almost all studied parameterisations. This is already the case in classical complexity theory. While model checking for CTL is P-complete, it is PSPACE-complete for LTL and CTL*, and is in fact NP-hard for every fragment with a non-empty operator set [1]. This inherent hardness is due to the different semantics of CTL and LTL: In CTL, every subformula of a formula is what is called state formula. A polynomial time algorithm is obtained by recursively determining fulfilled subformulas in every world of the model. LTL is built from path formulas which have no truth value w.r.t. to states but only to paths from the root of the model. This forbids P algorithms in the CTL style: hardness reductions to LTL model checking usually construct Kripke structures with few worlds and (exponentially) many paths between them. In fact, LTL model checking on non-branching structures is in P [13]. The reductions in this section follow this scheme and in general produce branching Kripke structures with certain properties.

Long before the introduction of parameterised complexity theory, statements as early as from Lichtenstein and Pnueli already distinguished between *program complexity*, the runtime dependent on the length of the formula φ , and *structure complexity*, the runtime dependent on the length of the structure \mathcal{A} to be checked [10]. They stated that the runtime factor $2^{|\varphi|}$ in their algorithm does not prohibit efficient model checking as the size of the structure is clearly dominant in practice.

In the context of parameterised complexity, this automatically yields nice fixed-parameter tractable problems:

Corollary 21. Let $\kappa(\varphi, \mathcal{A}, w) := |\varphi|$. Then $(\text{LTL-MC}, \kappa) \in \text{FPT.}$

The next logical step is to study the influence of more parameterisations on the model checking complexity: Define tw_A as the treewidth of the input structure, i.e., tw_A(φ , A, w) := tw(A). Define tw_{φ} as the structural treewidth of the input formula, i.e., tw_{φ}(φ , A, w) := tw(S_{φ}). Similarly define pw_A and pw_{φ}.

Proposition 22 ([5, 19, 21]). LTL-MC(X, F, G, U) \in PSPACE.

Proposition 23 ([5, 19, 21]). *For* $T \subseteq \{X\}$ *or* $T \subseteq \{F, G\}$ *it holds* LTL-MC(T) \in coNP.

Definition 24 (Maximum branching degree). Let \mathcal{A} be a Kripke structure. Then write $\Delta(\mathcal{A})$ for the maximum branching degree in \mathcal{A} , i.e., the smallest number Δ s.t. every world in \mathcal{A} has at most Δ successors.

Theorem 25. (LTL-MC(F), $td + \Delta$) is complete for paracoNP.

Proof. We follow Sistla and Clarke who showed that LTL_1 -MC(F) (i.e., only F-operators without nesting) is coNP-hard. This is done by a reduction from the complement of the NP-complete 3SAT problem: Given a propositional formula φ in 3CNF, is it satisfiable?

For this we construct a formula $\psi \in \mathcal{LTL}_1(\mathsf{F})$ and a structure S with constant branching such that $(S, w_0) \models \psi$ if and only if φ is unsatisfiable. First assume $\varphi = \bigwedge_{i=1}^m (L_{i,1} \lor L_{i,2} \lor L_{i,3})$ where $L_{i,j}$ is a literal, i.e., a propositional variable or its negation. Then simply define $\psi := \bigvee_{i=1}^m (\mathsf{F} \neg L_{i,1} \land \mathsf{F} \neg L_{i,2} \land \mathsf{F} \neg L_{i,3})$, so ψ is basically the negation of φ supplemented with F operators in front of the literals.

Assume that φ contains variables $\{x_1, \ldots, x_n\}$. For a correct reduction the structure S is now required to allow either Fx_i or $F\neg x_i$ to hold for $1 \leq i \leq n$, but not both. Also, for every subset $X \subseteq \{x_1, \ldots, x_n\}$ of variables (which can be interpreted as the assignment that sets exactly the variables in X to true) there should be a path through S and vice versa. The structure depicted in Figure 2 has these property and therefore models propositional assignments as runs from its initial world w_0 . This means that all runs in S fulfill the path formula ψ if and only if $\neg \varphi$ is satisfied by all Boolean assignments. Hence $\varphi \notin 3SAT \Leftrightarrow (\psi, S, w_0) \in LTL_1-MC(F)$. ψ and S are both constructible in linear time. The para-coNP-completeness follows from Proposition 12 and Proposition 23.

This results may be surprising at first sight. As LTL is easy on non-branching structures, one could expect that bounding

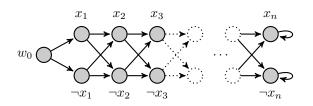


Figure 2. Structure that models propositional assignment as runs.

the branching degree leads to an easy problem as well, but in fact already a branching of degree two is sufficient to express coNP-hard model properties.

Theorem 26. Let $T \subseteq \{X\}$. Then $(LTL-MC(T), td) \in coW[P]$.

Proof. Let a formula $\varphi \in \mathcal{LTL}(X)$ and a structure \mathcal{A} with root w be given. Now it holds that $(\mathcal{A}, w) \not\models \varphi$ if and only if there is a path $\pi \in \Pi(w)$ s.t. $(\mathcal{A}, \pi) \not\models \varphi$. But this depends only on a finite prefix of π that has length $td(\varphi)$. So to determine if the given formula is not satisfied by the structure, simply guess a finite path of length $td(\varphi)$ through \mathcal{A} and verify the formula. This requires at most $\mathcal{O}(td(\varphi) \cdot \log |\mathcal{A}|)$ non-deterministic steps (using pointers to denote worlds) and leads to coW[P] according to 8.

Theorem 27. $(LTL-MC(T), td + \Delta) \in FPT$ for $T \subseteq \{X\}$.

Proof. Instead of guessing a path of length $td(\varphi)$ for given φ as in Theorem 26 do an exhaustive search by iterating the successors of each world. This leads to a runtime of $|\varphi|^{\mathcal{O}(1)}$.

Note that this tractability result differs from the intractability result of Theorem 25 only in the allowed temporal operator. This shows that the expressive power of X is (obviously) tightly bounded to its allowed nesting depth.

Theorem 28. For any non-empty set T of temporal operators $(LTL-MC(T), pw_{\mathcal{A}}+\Delta)$ and $(LTL-MC(T), tw_{\mathcal{A}}+\Delta)$ are hard for para-coNP.

Proof. This is shown using the same argument as in Theorem 25. The structure S used there has a constant pathwidth (and therefore treewidth) of at most three: One bag B_0 contains the worlds w_0, w_1^+, w_1^- , where w_i^+ (w_i^-) is the unique world in S that has x_i ($\neg x_i$) labeled. Further bags B_i contain w_i^+, w_{i+1}^+, w_i^- and w_{i+1}^- for $1 \le i < n$. Connecting the bags B_i and B_{i+1} for $0 \le i < n$ results in a path-decomposition of S with width at most three. The maximum branching of the structure is as well constant. For $X \in T$ we modify the reduction given in the proof of Theorem 25. Simply replace the subformula FL_i by X^iL_i in the formula and the reduction stays valid. This substitution leads only to polynomial blowup. \Box

Corollary 29. If $F \in T$ or $G \in T$, then $(LTL-MC(T), pw_{\mathcal{A}} + \Delta + td)$ and $(LTL-MC(T), tw_{\mathcal{A}} + \Delta + td)$ are hard for paracoNP.

Theorem 30. If $U \in T$ or $\{X, F\} \subseteq T$ or $\{X, G\} \subseteq T$, then $(LTL-MC(T), pw_{\mathcal{A}} + \Delta + td)$ and $(LTL-MC(T), tw_{\mathcal{A}} + \Delta + td)$ are complete for para-PSPACE.

Proof. The hardness is shown similar to the reductions in Section 5 and 6 of [5]. To obtain a constant out-degree, resp., pathwidth in the structure, the problem 3QBF instead of QBF must be used which is also PSPACE-complete. 3QBF is defined like QBF but has a matrix in 3CNF. The final world shown in Figure 5 of [5] has still a larger out-degree, but it can be cloned to a binary tree with out-degree two. This does not influence the satisfaction of the U formula as U is stutter-invariant.

The presented results imply that even very simple Kripke structures are hard to check for certain properties. This is consistent to usual LTL model checking algorithms since they already have runtime exponential in $|\varphi|$ but only linear in $|\mathcal{A}|$. Therefore we now turn to more parameterisations of the LTL formula itself.

Let denote with $\#Var(\varphi)$ the number of distinct propositional variables occurring in φ .

Theorem 31. *The parameterised problems* $(LTL-MC(X), tw_{\varphi})$, (LTL-MC(X), #Var), $(LTL-MC(F), tw_{\varphi})$ and (LTL-MC(F), #Var) are complete for para-coNP.

Proof. The hardness is shown by Demri and Schnoebelen by reduction to a formula with constant number of propositions. This also leads to a formula with a constant structural treewidth as every syntax graph without variables already is a tree (i.e., has treewidth one) and every proportion increases the treewidth only at most one.

Theorem 32. (LTL-MC(F), tw_{φ}) and (LTL-MC(F), #Var) are complete for para-coNP. (LTL-MC(F, X), tw_{φ}) and (LTL-MC(F, X), #Var) are complete for para-PSPACE.

Proof. Shown in [5]. X, F can encode the PSPACE-hard QBF problem in a model checking instance using only a single proposition, but label this proposition in worlds of different depth. If the only operator is F, then propositional satisfiability can be simulated. However then two variables are required, as a world of certain depth can only be exactly reached by F using a certain form of alternation. This "alternation" trick is necessary since future is reflexive (like in most temporal logics) and hence the present is a part of the future.

It seems that in the reductions a large temporal depth can neither be avoided for F nor for X. Therefore it is unlikely that para-coNP-hardness or para-PSPACE-hardness for model checking stays w.r.t. the parameterisation $td + tw_{\varphi}$. Therefore we now consider variants of the *Tiling* problem for alternative reductions.

Definition 33 (Tiling). Let C be a finite set of colors and $D \subseteq C^4$ a set of *tiles*. Every tile has four sides, namely up, down, left and right, which each have a color $c \in C$. Use the quadruple notation to explicitly write the colors of a tile:

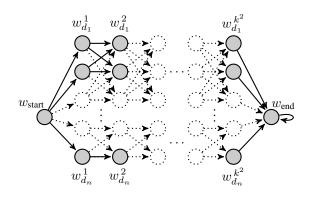


Figure 3. Structure that models square tilings as runs.

 $d = \langle c_u, c_d, c_l, c_r \rangle$. A *D*-tiling for a discrete area $R \subseteq \mathbb{N} \times \mathbb{N}$ is a function $\gamma: R \to D$.

Write $\gamma(x,y) = \langle (x,y)_u, (x,y)_d, (x,y)_l, (x,y)_r \rangle$. Then γ is a valid tiling if for every $(x, y), (x', y') \in R$ holds:

- if x' = x and y' = y + 1, then $(x, y)_d = (x', y')_u$,
- if x' = x + 1 and y' = y, then $(x, y)_r = (x', y')_l$.

Definition 34. The problem SQUARETILING contains the instances $(C, D, \langle k \rangle_1)$ for which the $k \times k$ -grid has a valid *D*-tiling. Here, $\langle \cdot \rangle_1$ denotes a unary encoding.

Proposition 35 ([2]). Let $\kappa(C, D, \langle k \rangle_1) := k$. Then the parameterised problem (SQUARETILING, κ) is W[1]-complete.

Theorem 36. $(LTL-MC(X), td + pw_{\omega})$ and $(LTL-MC(X), td + pw_{\omega})$ $\operatorname{tw}_{\varphi}$) are $\operatorname{coW}[1]$ -hard.

Proof. The idea of the proof, a reduction from SOUARETIL-ING to the complement of the problems in the theorem, is to use the path semantics of LTL to describe a valid tiling of the $k \times k$ grid: For every SQUARETILING instance $(C, D, \langle k \rangle_1)$ we construct a formula ψ and structure S. ψ will have kbounded temporal depth and structural pathwidth. The Kripke structure S however will have unbounded branching degree Δ (which is unlikely to be avoided as LTL-MC(X) is already in FPT with parameter $td + \Delta$).

Construct S as follows:

- Add worlds w_{start} and w_{end} with the proposition q_{end} labeled in w_{end} .
- For every tile $d \in D$ and for every $i \in [k^2]$ add a world w_d^i .
- Connect w_{start} to w_d^1 for every $d \in D$.
- Connect $w_d^{k^2}$ to w_{end}^{n} for every $d \in D$. Connect w_d^i to $w_{d'}^{i+1}$ for every $d, d' \in D$ and $1 \le i < k^2$.
- Connect w_{end} to itself.
- In every world wⁱ_d with d = ⟨c_u, c_d, c_l, c_r⟩ label propositional variables cⁱ_u, cⁱ_d, cⁱ_l, cⁱ_r.
 In every world wⁱ_d where i = k ⋅ j for j ∈ [k] label a
- propositional variable q_{border} .

The structure S is illustrated in Figure 3. It models (not necessarily valid) tilings γ as runs from w_{start} by "serializing" the square into a path: It contains k worlds for the first row, another k worlds for the second row appended to the first w

worlds, and so on to the k-th row, resulting in a total of k^2 worlds on each path (besides w_{start} and w_{end}). At the same time, there are |D| successors that a path can use to select the next tile in the current (or next) row: For every place $(i, j) \in$ $[k] \times [k]$ a tile d is selected by visiting the corresponding world $w_d^{(i-1)\cdot k+j}$.

Now we give the path formulas that verify that the tiling γ described by a run $\pi \in \Pi(w_{\text{start}})$ is valid.

$$\begin{split} \psi_{c,r}^{i} &:= \left[q_{\text{border}} \lor \left(c_{r}^{i} \to \mathsf{X}(q_{\text{end}} \lor c_{l}^{i+1}) \right) \right] \\ \psi_{c,d}^{i} &:= \left[c_{d}^{i} \to \mathsf{X}^{k} \left(q_{\text{end}} \lor c_{u}^{i+k} \right) \right] \end{split}$$

The formula $\psi_{c,r}^i$ is true in a path π starting in a world w_d^i (which has color c to the right) if π chooses a matching successor: Either w_d^i is a *border* and the color to the right is not relevant, or w_d^i has w_{end} as immediate successor and the tiling is complete, or the color matches the *left* color of the next tile.

Similar, the formula $\psi_{c,d}^i$ ensures that the tile directly below the current one (which lies in distance exactly k in the structure) has the matching up color or is already beyond the last row.

We form the conjunction over every color c and every i:

$$\boldsymbol{\psi} \coloneqq \bigwedge_{i=1}^{k^2} \left[\mathsf{X}^i \bigwedge_{c \in C} \left(\psi^i_{c,r} \wedge \psi^i_{c,d} \right) \right]$$

Claim. S and ψ can be constructed in fpt-time.

Proof of claim. The structure S can be constructed in time $\mathcal{O}(|D|^2 \cdot k^2)$ and the formula ψ can be constructed in time $\mathcal{O}(|C| \cdot k^3)$, which is both polynomial since k is encoded unary in SQUARETILING.

Claim. Let $\pi = (w_{start}, w_{f(1)}^1, w_{f(2)}^2, \dots, w_{f(k^2)}^{k^2}, w_{end}, \dots)$ be a run through S, where $f: [k^2] \to D$ selects the tile at each step. Then $\pi \models \psi$ if and only if $f(1), f(2), \ldots, f(k^2)$ form a valid tiling of $[k] \times [k]$.

Proof of claim. " \Rightarrow ": Assume there are (x, y) and (x', y') such that the tiling conditions are violated.

- Case 1: x' = x + 1 and y' = y. Then $x \neq k$, (x, y)has right color c and (x + 1, y) has left color $c' \neq c$. Let $i := (x - 1) \cdot k + y$. By definition of π it holds that $\pi[1] = w_{\text{start}}$ and $\pi[i+1] = w_{f(i)}^i$. But as $w_{f(i)}^i$ is not a border and $\pi_{\geq i+1} \models \psi_{c,r}^i$, so the successor has c as left color. But this means that c_r^i is labeled in $w_{f(i)}^i$ and c_l^{i+1} is labeled in $w_{f(i+1)}^{i+1}$, contradiction to $c' \neq c$.
- Case 2: x' = x and y' = y + 1 which is similar proven as Case 1.

" \Leftarrow ": Let $f(1), f(2), \ldots, f(k^2)$ be a valid tiling γ of $[k] \times$ [k]. Assume that $\neg \psi$ holds, i.e., there is a color c and an i s.t. $\pi_{\geq i+1}$ does not satisfy $\psi_{c,r}^i \wedge \psi_{c,d}^i$. If $\psi_{c,r}^i$ is false, then $w_{f(i)}^{i}$ is not a border but also has a different *right* color than its successor on π has as *left* color. But then γ would not be a valid tiling. The case that $\psi^i_{c,d}$ is false can be handled analogously.

It is easy to see that every run π through Sfrom w_{start} has the form as in the above claim, i.e., $\pi = (w_{\text{start}}, w_{f(1)}^1, w_{f(2)}^2, \dots, w_{f(k^2)}^2, w_{\text{end}}, \dots)$. Hence we get $(C, D, k) \in$ SQUARETILING if and only if $\exists \pi \in \Pi(w_{\text{start}})$: $(\mathcal{S}, \pi) \models \psi$ if and only if $(\neg \psi, \mathcal{S}, w_{\text{start}}) \notin \text{LTL-MC}(X)$.

Claim. The formula ψ has temporal depth $k^2 + k$ and structural pathwidth at most $2k^2 + k + 15$.

Proof of claim. The temporal depth of $k^2 + k$ is the nesting depth of X operators in ψ .

For the pathwidth we construct a path-decomposition \mathcal{P} of ψ as follows: For every $i \in [k^2]$ and every color $c \in C$ we create an isolated bag B_c^i . The bag B_c^i contains the nodes representing

- the Boolean connectives \lor, \to and \lor in $\psi_{c,r}^i$,
- the Boolean connectives ightarrow and \lor in $\psi^i_{c,d},$
- the variables q_{border} , q_{end} , c_r^i , c_l^{i+1} , c_d^i and c_u^{i+k} ,
- the single X-operator in $\psi_{c,r}^i$,
- the k X-operators in $\psi_{c,d}^i$.

The isolated bag covers every edge between nodes representing subformulas of $\psi^i_{c,r}$ and $\psi^i_{c,d}$ with a width of $|B_{c}^{i}| = 3 + 2 + 6 + 1 + k = k + 12$. Also every subformula of $\psi_{c,r}^i$ and $\psi_{c,d}^i$ except q_{border} and q_{end} occurs exactly once in ψ , hence every such subformula of ψ trivially induces a connected path in \mathcal{P} . But as q_{border} and q_{end} are added into every bag B_c^i they also induce a connected path as soon as the bags are connected.

To handle the remaining connectives including the "big conjunctions" of size |C|, proceed as follows: First for every formula $\xi_c^i := \left(\psi_{c,r}^i \wedge \psi_{c,d}^i\right)$, add ξ_c^i to B_c^i .

Assume that the colors are ordered as $c_1, c_2, \ldots, c_{|C|}$, and that the big conjunctions have the structure $(((\xi_1 \land \xi_2) \land$ ξ_3)...) $\wedge \xi_{|C|}$). For every $j, 1 \leq j < |C|$ then connect the bags $B_{c_i}^i$ and $B_{c_{i+1}}^i$ by inserting an edge in \mathcal{P} , and add the *j*-th \wedge node into both bags. Then after inserting the last conjunction, add the *i* nodes for X^i to $B^i_{c_{|C|}}$, and finally add the nodes for the conjunction of size k^2 to every bag. These steps increase the size of every bag by at most $2k^2 + 3$.

As \mathcal{P} now consists of k^2 disconnected sequences of |C|bags each, concatenate them into a path in arbitrary order. This leads to \mathcal{P} being a connected path; and the variables q_{border} and q_{end} as well as the nodes of the k^2 -conjunction now induce connected subpaths.

From the claims a valid fpt-reduction follows and thereby we conclude the theorem.

Note that with only X the temporal depth of k^2 again is unlikely to be avoided, as for fixed temporal depth the problem LTL-MC(X) is already solvable in logspace and in fact equivalent to checking assignments of propositional formulas [5].

Theorem 37. Let $F \in T$, $G \in T$ or $U \in T$. Then $(LTL-MC(T), td + pw_{\omega})$ and $(LTL-MC(T), td + tw_{\omega})$ are coW[1]-hard.

Proof. We adapt the reduction given in the proof of Theorem 36. First label a new depth proposition d_i in every world w_d^i for $d \in D$, $1 \leq i \leq k^2$. Then change the formulas as follows:

$$\begin{split} \psi_{c,r}^{i} &\coloneqq \left[q_{\text{border}} \vee \left(c_{r}^{i} \to \mathsf{F}(c_{l}^{i+1}) \right) \right] \\ \psi_{c,d}^{i} &\coloneqq \left\{ \begin{bmatrix} c_{d}^{i} \to \mathsf{F}\left(c_{u}^{i+k} \right) \end{bmatrix} \text{ if } i+k \leq k^{2} \\ \top & \text{otherwise} \\ \psi &\coloneqq \bigwedge_{i=1}^{k^{2}-1} \left[\mathsf{F} \left(d_{i} \wedge \bigwedge_{c \in C} \left(\psi_{c,r}^{i} \wedge \psi_{c,d}^{i} \right) \right) \right] \end{split}$$

This does increase the pathwidth at most by k^2 for d_1,\ldots,d_{k^2} . Also $F\alpha$ can be replaced by $\neg \mathsf{G}\neg \alpha$ and $\top \mathsf{U}\alpha$ for the remaining cases.

Definition 38. The problem RECTANGLETILING contains the tuples (C, c_0, c_1, D) for which there is an $m \in \mathbb{N}$ such that the $|D| \times m$ -grid has a valid D-tiling γ with the color c_0 at the top edge and c_1 at the bottom edge.

Proposition 39 ([3]). The problem RECTANGLETILING is PSPACE-complete.

Theorem 40. If $\{X, F\} \subseteq T$ or $\{X, G\} \subseteq T$, then the prob*lems* (LTL-MC(T), pw_{α}) and (LTL-MC(T), tw_{ω}) are para-**PSPACE**-complete.

Proof. We consider a \leq_{m}^{P} -reduction from RECTANGLETILING to LTL-MC(X, F) such that only LTL formulas with constant pathwidth (and therefore constant treewidth) are produced. This proves the theorem according to Proposition 12 and Proposition 22. This reduction originally from Sistla and Clarke is to show the PSPACE-hardness of general LTL model checking. We modify it to obtain a constant pathwidth.

Write the shortcut n := |D|. Then similar to the proof of Theorem 36 we construct a Kripke structure S that models $n \times m$ -tilings as runs:

- Add worlds w_{left} , w_{right} and w_{end} which each have only one proposition labeled, namely q_{left} , q_{right} , and q_{end} .
- For every tile d ∈ D and every i ∈ [n] add a world wⁱ_d.
- Connect w_{left} to w_d^1 for every $d \in D$.
- Connect w_d^k to w_{right}^i for every $d \in D$. Connect w_d^i to $w_{d'}^{i+1}$ for every $d, d' \in D$ and $1 \le i < n$.
- Connect w_{right} to w_{end} , w_{right} to w_{left} and w_{end} to itself.
- In every world w_d^i with $d = \langle c_u, c_d, c_l, c_r \rangle$ label propositional variables c_u , c_d , c_l , c_r .

The structure S is shown in Figure 4 and models tilings as follows: A run π starts in w_{left} and visits a row of n worlds w_d^i . These worlds are the first row of the tiling. In every of the n steps, π may decide for any of the |D| possible successors (which correspond to tiles). The back edge from w_{right} to w_{left} may be used then an arbitrary number of times, constructing a tiling consisting of many rows. The path may then enter the state w_{end} and stay there forever.

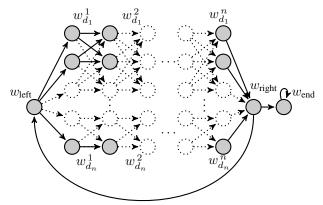


Figure 4. Structure that models rectangle tilings as runs.

We use the following formulas to check if the tiling is valid. First ensure that the complete first row has up color c_0 :

$$\psi_{\text{first}} := \bigwedge_{i=1}^{n} \mathsf{X}^{i}(c_{0})_{u}$$

Check the neighbor to the right and below (if it is not the border):

$$\psi_{c,r} \coloneqq [c_r \to \mathsf{X} (q_{\text{right}} \lor c_l)]$$

$$\psi_{c,d} \coloneqq [c_d \to \mathsf{X}^{n+2} (q_{\text{end}} \lor c_u)]$$

The last row must exist and have *down* color c_1 :

$$\psi_{\text{last}} := \mathsf{F}\left[q_{\text{left}} \wedge \left(\mathsf{X}^{n+2}q_{\text{end}}\right) \wedge \bigwedge_{i=1}^{n} \mathsf{X}^{i}(c_{1})_{d}\right]$$

The whole tiling is expressed by ψ :

$$\psi := \psi_{\text{first}} \wedge \psi_{\text{last}} \wedge \neg \mathsf{F} \neg \bigwedge_{c \in C} \left(\psi_{c,r} \wedge \psi_{c,d} \right)$$

Similar to Theorem 36 is the case that there is a valid $n \times m$ tiling if and only if a path starts in w_{left} and satisfies ψ .

Claim. The formula ψ has constant structural pathwidth.

Proof of claim. We construct a path-decomposition \mathcal{P} of ψ as follows. Ignore the variables $(c_0)_u, (c_1)_d, q_{\text{left}}, q_{\text{right}}$ and q_{end} as they can be added to every bag at the end, increasing every bag size only by five.

Now first process the formula ψ_{first} . It contains *n* "chains" of X-operators. For each such chain create a row of bags. For $j = 1, \ldots, n-1$ then add the *j*-th and the (j+1)-th X-operator node to the *j*-th bag, so the edge in the syntactical structure between them is covered. Then the big conjunction is handled as in the proof of Theorem 36, connecting the *n* rows of bags to a single path, increasing the width by at most two.

The formulas $\psi_{c,r}$ have each constant length, so for every $c \in C$ put all of the nodes of subformulas of $\psi_{c,r}$ into a single bag and append it to \mathcal{P} . This does not violate the pathdecomposition rules as every variable c_r, c_l appears only once in the whole formula ψ .

The length of $\psi_{c,d}$ depends on n, but the chain of n+2X-operators can be decomposed like in ψ_{first} , leading to n+2new bags with each constant size. The length of ψ_{last} is again not constant; it contains a big conjunction of chains of X-operators as well as another single chain with q_{end} inside. Decompose the chains and the big conjunction as in ψ_{first} . The edges connecting them to the remaining number of constantly many \wedge -nodes and the F node can then be covered by adding the nodes to every bag, increasing the size only by a constant.

Finally for covering the whole formula ψ in \mathcal{P} , we need to insert the remaining small \wedge -operators, negations, and the F into every bag; and to decompose the big conjunction for every color *c* append the bags of the $\psi_{c,d}$ formulas in the right order, again adding the small conjunction parts of the big conjunction.

From the above claims and Proposition 22 the para-PSPACE-completeness follows.

Theorem 41. (LTL-MC(U), $td + pw_{\varphi}$) and (LTL-MC(U), $td + tw_{\varphi}$) are para-PSPACE-complete.

Proof. For the Until operator the reduction from the proof of Theorem 40 is possible in constant temporal depth. Similar to the proof of Theorem 37 adapt the structure S and supplement the labeled color variables c_u, c_d, c_l, c_r by their depth-aware versions, i.e., c_u^i, c_d^i, c_l^i and c_r^i for $1 \le i \le n$.

Modify the formulas as follows:

$$\begin{split} \psi_{\text{first}} &:= \left[q_{\text{left}} \lor (c_0)_u \right] \mathsf{U} q_{\text{right}} \\ \psi_{\text{last}} &:= \top \mathsf{U} \left[q_{\text{left}} \land \left[(q_{\text{left}} \lor (c_1)_d) \: \mathsf{U} q_{\text{right}} \right] \right] \\ \psi_{c,r}^i &:= c_r^i \to \left[c_r^i \mathsf{U} c_l^{i+1} \right] \\ \psi_{c,d}^i &:= c_d^i \to \left[c_d^i \mathsf{U} \left(\neg c_d^i \mathsf{U} (q_{\text{end}} \lor c_u^i) \right) \right] \\ \psi &:= \psi_{\text{first}} \land \psi_{\text{last}} \land \neg \left[\top \mathsf{U} \neg \bigwedge_{i=1}^n \bigwedge_{c \in C} \left(\psi_{c,r}^i \land \psi_{c,d}^i \right) \right] \end{split}$$

The variables $(c_0)_u$, $(c_1)_d$, q_{left} , and q_{right} can again be added to every bag of a path-decomposition \mathcal{P} of ψ . The only part of ψ that is not constant is the conjunction over the $n \cdot |C|$ subformulas $\psi_{c,r}^i$ and $\psi_{c,d}^i$. But each such subformula $\psi_{c,r}^i$, resp., $\psi_{c,d}^i$ can be covered by a single isolated bag: It has only a constant number of nodes and every occurring variable is either subformula-local or is already added to every bag.

Then it remains to decompose the big conjunctions which can be done in two steps. First connect the isolated bags for the inner conjunction and add the small conjunction nodes as needed. Then connect the resulting chains of length |C| to finalize the path-decomposition \mathcal{P} that has a constant width.

IV. CONCLUSION

We showed that the intractable satisfiability and model checking problems of LTL cannot be tamed by applying the toolbox of parameterised complexity theory, at least not for the chosen well-known parameters. The model checking hardness is solely caused by the path semantics of LTL in branching Kripke structures. This conclusion holds both for the full set of LTL operators and for every operator fragment; the

Problem Q	Parameter κ	
$\text{LTL-SAT}(\cdot)$	td	$(td +)tw_{arphi}/pw_{arphi}$
∅ or X F other	para-NP-c. para-NP-c. para-PSPACE-c.	FPT W[1]-h. W[1]-h.
$\text{LTL-MC}(\cdot)$	td	$td + \Delta(+tw_\mathcal{A}/pw_\mathcal{A})$
X F other	coW[P], coW[1]-h. para-coNP-c. para-PSPACE-c.	FPT para-coNP-c. para-PSPACE-c.
	tw $_{\varphi}$ / #Var	$\mathrm{td} + \mathrm{tw}_\varphi/\mathrm{pw}_\varphi$
X F F, X other	para-coNP-c. para-coNP-c. para-PSPACE-c. para-PSPACE-c.	coW[P], coW[1]-h. coW[1]-h. coW[1]-h. para-PSPACE-c.
	arphi	
all	FPT	

Figure 5. Overview over LTL parameterisations with their complexity.

only exception is the case with only the X operator and a special parameterisation that allows a depth-bounded search tree algorithm. As LTL is a special case of CTL*, the hardness results immediately hold for CTL* as well.

A future research possibility is to continue the search for tractable parameters of LTL. The ultimate goal is to find a nontrivial parameter, i.e., lower than the one of Lichtenstein and Pnueli, that allows fixed-parameter tractability for all LTL operators. A first step could be LTL instances of simultaneously bounded formula treewidth and input structure treewidth.

ACKNOWLEDGMENT

The authors acknowledge the support by DFG grant ME 4279/1-1. Also the authors thank the anonymous referees for their helpful comments and hints regarding existing work, as well as colleagues for useful suggestions.

REFERENCES

- M. Bauland, M. Mundhenk, T. Schneider, H. Schnoor, I. Schnoor, and H. Vollmer. The tractability of model checking for LTL: the good, the bad, and the ugly fragments. *ACM Transaction of Computational Logic*, 12(2):13:1–13:28, January 2011.
- [2] L. Cai, J. Chen, R. G. Downey, and M. R. Fellows. On the parameterized complexity of short computation and factorization. *Archive for Mathematical Logic*, 36:321– 337, 1997.
- [3] B. S. Chlebus. Domino-tiling games. *JCSS*, 32(3):374– 392, 1986.
- [4] E. M. Clarke and E. A. Emerson. Desing and synthesis of synchronisation skeletons using branching time temporal logic. In *Logic of Programs*, volume 131 of *LNCS*, pages 52–71. Springer Verlag, 1981.
- [5] Stéphane Demri and Philippe Schnoebelen. The Complexity of Propositional Linear Temporal Logics in

Simple Cases. *Information and Computation*, 174(1): 84–103, April 2002.

- [6] R. G. Downey and M. R. Fellows. *Parameterized Complexity*. Springer-Verlag, 1999.
- [7] R. G. Downey and M. R. Fellows. Fundamentals of Parameterized Complexity. Springer, 2013.
- [8] E. Allen Emerson and J. Y. Halpern. Decision procedures and expressiveness in the temporal logic of branching time. *Journal of Computer and System Sciences*, 30(1): 1–24, 1985.
- [9] J. Flum and M. Grohe. Describing Parameterized Complexity Classes. In Helmut Alt and Afonso Ferreira, editors, *STACS 2002*, volume 2285 of *LNCS*, pages 359– 371. Springer Berlin Heidelberg, 2002.
- [10] O. Lichtenstein and A. Pnueli. Checking That Finite State Concurrent Programs Satisfy Their Linear Specification. In *Proc. ACM SIGACT-SIGPLAN*, pages 97–107, New York, NY, USA, 1985.
- [11] M. Lück. Parameterized Complexity of Temporal Logics. Master's thesis, Leibniz Universität Hannover, 2015.
- [12] M. Lück, A. Meier, and I. Schindler. Parameterized Complexity of CTL: A Generalization of Courcelle's Theorem. In *Proc. LATA*, volume 8977 of *LNCS*, pages 549–560. Springer, 2015.
- [13] Nicolas Markey and Philippe Schnoebelen. Model checking a path. In *CONCUR 2003-concurrency theory*, pages 251–265. Springer Berlin Heidelberg, 2003.
- [14] A. Meier, M. Mundhenk, M. Thomas, and H. Vollmer. The Complexity of Satisfiability for Fragments of CTL and CTL*. *International Journal of Foundations of Computer Science*, 20(5):901–918, 2009.
- [15] A. Meier, J.-S. Müller, M. Mundhenk, and H. Vollmer. Complexity of Model Checking for Logics over Kripke models. *Bulletin of the EATCS*, 108, 2012.
- [16] M. Praveen. Does Treewidth Help in Modal Satisfiability? ACM Transactions on Computational Logic, 14(3): 18:1–18:32, 2013.
- [17] A. N. Prior. *Time and Modality*. Clarendon Press, Oxford, 1957.
- [18] M. Samer and S. Szeider. A Fixed-Parameter Algorithm for #SAT with Parameter Incidence Treewidth. *CoRR*, abs/cs/0610174, 2006.
- [19] P. Schnoebelen. The Complexity of Temporal Logic Model Checking. In Philippe Balbiani, Nobu-Yuki Suzuki, Frank Wolter, and Michael Zakharyaschev, editors, *Proc. AiML*, pages 393–436. King's College Publications, 2002.
- [20] A. Sistla and E. Clarke. The complexity of propositional linear temporal logics. *Journal of the ACM*, 32(3):733– 749, 1985.
- [21] A. P. Sistla and E. M. Clarke. The complexity of propositional linear temporal logics. *Journal of the ACM*, 32(3):733–749, 1985.
- [22] S. Szeider. On fixed-parameter tractable parameterizations of SAT. In *Proc. SAT*, volume 2919 of *LNCS*, pages 188–202, 2004.