Cross sections for the exclusive photon electroproduction on the proton and Generalized Parton Distributions

H.S. Jo,^{1,*} F.X. Girod,^{2,3} H. Avakian,² V.D. Burkert,² M. Garçon,³ M. Guidal,¹ V. Kubarovsky,^{2,4} S. Niccolai,¹ P. Stoler,⁴ K.P. Adhikari,²⁸ D. Adikaram,^{28, †} M.D. Anderson,³⁵ S. Anefalos Pereira,¹⁸ J. Ball,³ N.A. Baltzell,^{5,31} M. Battaglieri,¹⁹ V. Batourine,^{2,24} I. Bedlinskiy,²² A.S. Biselli,¹² S. Boiarinov,² W.J. Briscoe,¹⁵ D.S. Carman,² A. Celentano,¹⁹ G. Charles,¹ L. Colaneri,^{20,29} P.L. Cole,¹⁶ M. Contalbrigo,¹⁷ V. Crede,¹⁴ A. D'Angelo,^{20, 29} N. Dashyan,³⁹ R. De Vita,¹⁹ A. Deur,² C. Djalali,³¹ A. El Alaoui,³³ L. El Fassi,²⁸ L. Elouadrhiri,² G. Fedotov,^{31,30} S. Fegan,¹⁹ A. Filippi,²¹ J.A. Fleming,³⁴ B. Garillon,¹ N. Gevorgyan,³⁹ Y. Ghandilyan,³⁹ K.L. Giovanetti,²³ J.T. Goetz,²⁷ E. Golovatch,³⁰ R.W. Gothe,³¹ K.A. Griffioen,³⁸ B. Guegan,¹ H. Hakobyan,^{33,39} M. Hattawy,¹ K. Hicks,²⁷ N. Hirlinger Saylor,⁴ D. Ho,⁹ M. Holtrop,²⁵ S.M. Hughes,³⁴ D.G. Ireland,³⁵ B.S. Ishkhanov,³⁰ D. Jenkins,³⁶ K. Joo,¹¹ S. Joosten,³² D. Keller,³⁷ G. Khachatryan,³⁹ W. Kim,²⁴ F.J. Klein,¹⁰ S.E. Kuhn,²⁸ S.V. Kuleshov,^{33,22} K. Livingston,³⁵ H.Y. Lu,³¹ I.J.D. MacGregor,³⁵ M. Mirazita,¹⁸ V. Mokeev,^{2, 30} R.A. Montgomery,¹⁸ H. Moutarde,³ A Movsisyan,¹⁷ E. Munevar,² C. Munoz Camacho,¹ L.A. Net,³¹ G. Niculescu,²³ M. Osipenko,¹⁹ A.I. Ostrovidov,¹⁴ K. Park,^{2, 24, ‡} E. Pasyuk,^{2, 6} J.J. Phillips,³⁵ S. Pisano,¹⁸ O. Pogorelko,²² J.W. Price,⁷ B.A. Raue,^{13, 2} M. Ripani,¹⁹ A. Rizzo,^{20, 29} G. Rosner,³⁵ P. Rossi,^{2, 18} P. Roy,¹⁴ F. Sabatié,³ C. Salgado,²⁶ D. Schott,¹⁵ R.A. Schumacher,⁹ E. Seder,¹¹ Iu. Skorodumina,^{31,30} D. Sokhan,³⁵ N. Sparveris,³² S. Stepanyan,² S. Strauch,³¹ V. Sytnik,³³ S. Tkachenko,³⁷ E. Voutier,¹ N.K. Walford,¹⁰ X. Wei,² L.B. Weinstein,²⁸ M.H. Wood,^{8,31} N. Zachariou,³¹ L. Zana,^{34,25} and I. Zonta^{20,29} (The CLAS Collaboration) ¹Institut de Physique Nucléaire, CNRS/IN2P3 and Université Paris Sud, Orsay, France ² Thomas Jefferson National Accelerator Facility, Newport News, Virginia 23606 ³CEA, Centre de Saclay, Irfu/Service de Physique Nucléaire, 91191 Gif-sur-Yvette, France ⁴Rensselaer Polytechnic Institute, Troy, New York 12180-3590 ⁵Argonne National Laboratory, Argonne, Illinois 60439 ⁶Arizona State University, Tempe, Arizona 85287-1504 ⁷California State University, Dominguez Hills, Carson, CA 90747 ⁸Canisius College, Buffalo, NY ⁹Carnegie Mellon University, Pittsburgh, Pennsylvania 15213 ¹⁰Catholic University of America, Washington, D.C. 20064 ¹¹University of Connecticut, Storrs, Connecticut 06269 ¹²Fairfield University, Fairfield CT 06824 ¹³Florida International University, Miami, Florida 33199 ¹⁴Florida State University, Tallahassee, Florida 32306 ¹⁵ The George Washington University, Washington, DC 20052 ¹⁶Idaho State University, Pocatello, Idaho 83209 ¹⁷ INFN, Sezione di Ferrara, 44100 Ferrara, Italy ¹⁸ INFN, Laboratori Nazionali di Frascati, 00044 Frascati, Italy ¹⁹INFN, Sezione di Genova, 16146 Genova, Italy ²⁰INFN, Sezione di Roma Tor Vergata, 00133 Rome, Italy

²¹INFN, Sezione di Torino, 10125 Torino, Italy

²²Institute of Theoretical and Experimental Physics, Moscow, 117259, Russia

²³ James Madison University, Harrisonburg, Virginia 22807

²⁴Kyungpook National University, Daegu 702-701, Republic of Korea

²⁵ University of New Hampshire, Durham, New Hampshire 03824-3568

²⁶Norfolk State University, Norfolk, Virginia 23504

²⁷Ohio University, Athens, Ohio 45701

²⁸Old Dominion University, Norfolk, Virginia 23529

²⁹ Università di Roma Tor Vergata, 00133 Rome Italy

³⁰Skobeltsyn Institute of Nuclear Physics, Lomonosov Moscow State University, 119234 Moscow, Russia

³¹University of South Carolina, Columbia, South Carolina 29208

³² Temple University, Philadelphia, PA 19122

³³ Universidad Técnica Federico Santa María, Casilla 110-V Valparaíso, Chile

³⁴Edinburgh University, Edinburgh EH9 3JZ, United Kingdom

³⁵ University of Glasgow, Glasgow G12 8QQ, United Kingdom

³⁶ Virginia Tech, Blacksburg, Virginia 24061-0435

³⁷University of Virginia, Charlottesville, Virginia 22901

³⁸College of William and Mary, Williamsburg, Virginia 23187-8795

³⁹ Yerevan Physics Institute, 375036 Yerevan, Armenia

Unpolarized and beam-polarized four-fold cross sections $\frac{d^4\sigma}{dQ^2dx_Bdtd\phi}$ for the $ep \rightarrow e'p'\gamma$ reaction were measured using the CLAS detector and the 5.75-GeV polarized electron beam of the Jefferson Lab accelerator, for 110 (Q^2, x_B, t) bins over the widest phase space ever explored in the valencequark region. Several models of Generalized Parton Distributions (GPDs) describe the data well at most of our kinematics. This increases our confidence that we understand the GPD H, expected to be the dominant contributor to these observables. Through a leading-twist extraction of Compton Form Factors, these results reveal a tomographic image of the nucleon.

PACS numbers: 12.38.-t, 13.40.Gp, 13.60.Fz, 13.60.Hb, 14.20.Dh, 24.85.+p

The internal structure and dynamics of the proton, the nucleus of the most abundant chemical element in the visible universe, still remain a mystery in many respects, more than 40 years after the evidence for its quark and gluon substructure. How are the spatial and momentum distributions of the quarks and gluons (*i.e.*, the partons) correlated inside the nucleon? How do the partons contribute to the bulk properties of the proton (mass, spin, charge,...)? These are some fundamental questions at the intersection of nuclear and particle physics which are still to be resolved.

In order to tackle these essential issues, a large experimental program was launched worldwide at Jefferson Lab (JLab), COMPASS and HERA, facilities using multi-GeV electromagnetic probes, to study deeply virtual Compton scattering (DVCS). In the valence-quark region, this corresponds to Compton scattering at the quark level, with the incoming photon radiated from the lepton beam. As in the study of atomic or nuclear structure, the energy and angular distributions of the scattered photon reflect the distribution in momentum and/or space of the targets, which in our case are the quarks inside the proton. At JLab, electron beams are used and the reaction to study proton structure is $ep \rightarrow e'p'\gamma$. It was shown [1–5] that this process, at sufficiently large squared electron momentum transfer $Q^2 = -(e - e')^2$ and small squared proton momentum transfer $t = (p - p')^2$ (in terms of the electron and proton four-vectors), could be interpreted in the framework of Quantum Chromodynamics (QCD), the fundamental theory governing the interaction of quarks and gluons, as the product of the elementary Compton scattering at the quark level $\gamma^* q \to \gamma q$ with factorizable structure functions called Generalized Parton Distributions (GPDs).

Figure 1 (left) illustrates GPD QCD factorization for the DVCS process. In a frame where the nucleon moves at the speed of light in a given direction, a quark with longitudinal momentum fraction $x + \xi$ absorbs the virtual photon and, after radiating the final-state photon,

 $e \xrightarrow{e'} t \xrightarrow{\gamma} e \xrightarrow{e'} f_{i}(t)$ $p \xrightarrow{H(x,\xi,t), E(x,\xi,t)} p \xrightarrow{P'} p$

DVCS

FIG. 1. Left: the dominant mechanism for the DVCS process at sufficiently large Q^2 and small |t|, as predicted by the QCD factorization theorem. Right: the Bethe-Heitler (BH) process, which interferes with the DVCS process in the $ep \rightarrow e'p'\gamma$ reaction.

the same quark returns into the nucleon with a longitudinal momentum fraction $x - \xi$, plus some transverse kick included in t. The GPDs are functions of x, ξ , and t, and represent the probability amplitude of such a process. The variable ξ is related to the Bjorken variable x_B : $\xi \approx \frac{x_B}{2-x_B}$, where $x_B = \frac{Q^2}{2M\nu}$ with the proton mass M and $\nu = E_e - E_{e'}$. Thus, it is determined by the scatteredelectron kinematics. The quantity x is not measurable in the DVCS process. At leading-order QCD, GPDs do not depend on Q^2 . At leading-twist QCD, four GPDs enter the description of the DVCS process: H, H, E and E, representing the four independent helicity-spin transitions of the quark-nucleon system between the initial and final states. The GPDs are QCD matrix elements that integrate and project on a few variables the full complexity of the quarks' and gluons' dynamics within the nucleon.

The GPDs embody the longitudinal momentum distribution of the quarks in the nucleon, their transverse spatial distribution, and the correlation between these two distributions. One uses the term *nucleon tomography* as one can probe the transverse size of the nucleon for different quark longitudinal-momentum slices. For details on the GPD formalism, see the reviews [6–11].

In the $ep \rightarrow e'p'\gamma$ reaction, the DVCS process interferes with the well-known Bethe-Heitler (BH) process, illustrated in Fig. 1 (right), where the final-state photon is radiated by the incoming or scattered electron.

Extracting the GPDs from the DVCS process requires

BH

^{*} corresponding author: jo@ipno.in2p3.fr

[†] Current address: Thomas Jefferson National Accelerator Facility, Newport News, Virginia 23606

[‡] Current address: Old Dominion University, Norfolk, Virginia 23529

measuring a series of observables for the $ep \rightarrow e'p'\gamma$ reaction over the broadest kinematic domain possible. Several observables, such as the unpolarized cross section and polarized beam or/and target asymmetries, are necessary in order to separate the four GPDs. Each observable is sensitive to a particular combination of GPDs.

This paper presents a major contribution to this global and long-term endeavour: the extraction of the $ep \rightarrow$ $e'p'\gamma$ (*i.e.*, DVCS+BH) unpolarized and beam-polarized cross sections over the widest phase space ever explored in the valence-quark region, with 110 (Q^2, x_B, t) bins covering: $1.0 < Q^2 < 4.6 \text{ GeV}^2$, $0.10 < x_B < 0.58$, and 0.09 < -t < 0.52 GeV². In this kinematic domain, our results strongly enhance the existing set of measurements of the $ep \rightarrow e'p'\gamma$ reaction which consists of: four (Q^2, x_B, t) bins of unpolarized cross sections and 12 bins of beam-polarized cross sections measured by the JLab Hall A collaboration [12], 57 bins of beam-spin asymmetries measured by the CLAS collaboration [13], and 18 bins of longitudinal target- and beamtarget double-spin asymmetries measured by the CLAS collaboration [14, 15] (in addition to the handful of CLAS pioneering data points of Refs [16–18]).

The experiment took place at JLab during three months in 2005, using the 5.75-GeV polarized electron beam (79.4% polarization), a 2.5-cm-long liquidhydrogen target, and the Hall B large-acceptance CLAS spectrometer [19], operating at a luminosity of 2×10^{34} cm⁻²s⁻¹. A specially designed electromagnetic calorimeter ("inner calorimeter", IC [13]) was added to the CLAS detector and allowed the detection of photons for polar angles from about 5° to 16°, with full azimuthal coverage. A solenoid magnet was installed around the target in order to magnetically shield the IC from the copious Møller background stemming from the target.

The first step of the data analysis was to select events with at least one electron, one proton, and one photon in the final state. Electrons were identified by signals in the CLAS drift chambers, scintillators, Cherenkov counters, and the standard CLAS electromagnetic calorimeters. Protons were identified by the correlation between their measured momentum and velocity. The highestenergy particle detected in the IC was considered as a photon candidate. Once these three final-state particles were selected and their 3-momenta determined, the exclusivity of the $ep \rightarrow e'p'\gamma$ reaction was ensured by applying 3σ cuts on the following four variables: the squared missing mass $MM_{e'p'}^2$ of the (e'p'X) system, the coplanarity angle $\Delta \phi$, *i.e.*, the angle between the (γ^*, p') and (γ^*, γ) planes, the missing transverse momentum of the $(e'p'\gamma)$ system, and the angle $\theta_{\gamma X}$ between the measured photon and that predicted by the kinematics of the (e'p'X) system. We also selected the particular kinematics: W > 2 GeV, where $W^2 = s = (\gamma^* + p)^2$, to minimize contributions from radiative decay of baryonic resonances, and $Q^2 > 1 \text{ GeV}^2$ in order to be in the deep

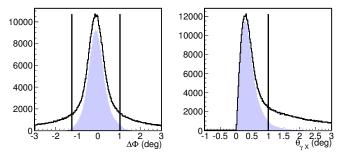


FIG. 2. (Color online) Two of the four variables on which 3σ exclusivity cuts (vertical lines) were applied to select the $ep \rightarrow e'p'\gamma$ reaction: $\Delta\phi$ (left) and $\theta_{\gamma X}$ (right). Black solid distributions correspond to the events with at least one electron and one proton detected in CLAS, and one photon detected in the IC, after applying the exclusivity cuts on $MM_{e'p'}^{2}$. Each blue shaded distribution corresponds to the events remaining after applying the exclusivity cuts on all the variables except for the plotted one.

virtual regime. As an example, Figure 2 shows the effect of two of the four exclusivity cuts.

Under these conditions, we ended up with about 300,000 events. Figure 3 shows the resulting (Q^2, x_B) and $(-t, x_B)$ kinematic coverages of the data and the adopted binning [21 (Q^2, x_B) bins and 6 t bins], which is finer than the one used in Ref. [13]. Note that the bins and results presented here are limited to the |t| region below 0.52 GeV² while the actual coverage of the data goes beyond 1 GeV². The $ep \rightarrow e'p'\gamma$ cross sections vary very rapidly with kinematics, primarily due to the BH process. In order to minimize the uncertainties related to the knowledge of the kinematics, we chose to minimize the size of our bins, while keeping comparable statistics in each bin.

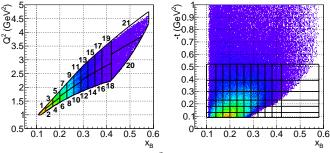


FIG. 3. (Color online) The (Q^2, x_B) (left) and $(-t, x_B)$ (right) kinematic coverages of this experiment, with the corresponding binning.

Due to the azimuthal symmetry when using an unpolarized target, the $ep \rightarrow e'p'\gamma$ reaction depends on four independent variables. For the study of GPDs, the most appropriate ones are Q^2 , x_B , t and ϕ , where ϕ is the azimuthal angle between the (e, e') and (γ^*, p') planes around the virtual photon direction. We have thus extracted four-fold cross sections as follows:

$$\frac{d^4\sigma_{ep\to e'p'\gamma}}{dQ^2dx_Bdtd\phi} = \frac{N_{ep\to e'p'\gamma}}{\mathcal{L}_{int}\Delta Q^2\Delta x_B\Delta t\Delta\phi \ Acc \ F_{rad}}.$$
 (1)

In Eq. 1, $N_{ep \to e'p'\gamma}$ is the number of $ep \to e'p'\gamma$ events in the (Q^2, x_B, t, ϕ) bin. The aforementioned exclusivity cuts do not fully select a pure sample of DVCS+BH events. We evaluated the contamination from the $ep \rightarrow$ $e'p'\pi^0$ channel where one photon of the π^0 decay can escape detection, using a combination of $ep \rightarrow e'p'\pi^0$ measurements and Monte-Carlo simulations. On average, this contamination is less than 9% and was subtracted The four-dimensional accepon a bin-by-bin basis. tance/efficiency of the CLAS detector, Acc, for the $ep \rightarrow$ $e'p'\gamma$ reaction was determined for each (Q^2, x_B, t, ϕ) bin by generating more than 200 million DVCS+BH events, using a realistic Monte-Carlo generator. The events were processed through the GEANT simulation of the CLAS detector, and the same reconstruction and analysis codes that were used for the data. The event generator includes radiative effects so that Acc also corrects for a part of the real internal radiative effects. The factor F_{rad} corrects, for each (Q^2, x_B, t, ϕ) bin, for the virtual internal radiative effects and the remainder of the real internal radiative effects, which can be both calculated theoretically [20]. The product $(\Delta Q^2 \Delta x_B \Delta t \Delta \phi)$ corresponds to the effective hypervolume of each bin. Finally, \mathcal{L}_{int} is the effective integrated luminosity, corrected for the data acquisition dead time, which was deduced from the integrated charge of the beam measured by a Faraday cup. In addition, we applied a global renormalization factor of 12.3%, determined from the analysis of the elastic scattering $ep \rightarrow e'p'$, by comparing the experimental cross section to the well-known theoretical one. This factor compensates for various kinematic-independent inefficiencies, not well reproduced by the simulations.

Figure 4 shows, for two selected (Q^2, x_B) bins in different parts of the phase space, the ϕ -dependence of the $ep \rightarrow e'p'\gamma$ unpolarized cross section and beam-polarized cross-section difference. The latter of these two observables is defined as follows:

$$\Delta(d^4\sigma) = \frac{1}{2} \left[\frac{d^4\overrightarrow{\sigma}_{ep \to e'p'\gamma}}{dQ^2 dx_B dt d\phi} - \frac{d^4\overleftarrow{\sigma}_{ep \to e'p'\gamma}}{dQ^2 dx_B dt d\phi} \right], \qquad (2)$$

where the arrows correspond to beam helicity states + and -. For each of these (Q^2, x_B) bins, three selected t bins are shown. In Fig. 4, the black error bars show the statistical uncertainties of the data [13.9% on the unpolarized cross section on average, over the 110 (Q^2, x_B, t) bins] and the blue bands show the systematic uncertainties [14% on the unpolarized cross section on average]. The contributions to the latter include the uncertainties on the beam energy and therefore the kinematics and associated corrections (5.7% on average), the acceptance correction (5.3%), the global renormalization factor

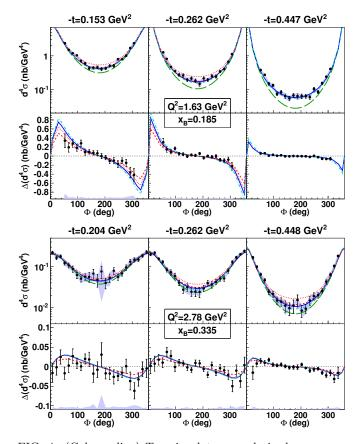


FIG. 4. (Color online) Top six plots: unpolarized cross section $\frac{d^4\sigma_{ep\to e'p'\gamma}}{dQ^2dx_Bdtd\phi}$ (top row) and beam-polarized cross-section difference $\Delta(d^4\sigma)$ for the $ep \to e'p'\gamma$ reaction, as a function of ϕ , for $(Q^2, x_B) = (1.63 \text{ GeV}^2, 0.185)$ and for 3 - t values: 0.153, 0.262 and 0.447 GeV². Bottom six plots: same observables for $(Q^2, x_B) = (2.78 \text{ GeV}^2, 0.335)$ and -t = 0.204, 0.262 and 0.448 GeV². The green long-dashed curves show the BH contribution only. The other curves correspond to the predictions of four GPD models: VGG [6, 21, 22] (blue solid curves), KMS [23] (cyan dash-dotted curves), and two versions of the KM model [24, 25], KM10 (red dotted curves) and KM10a (red short-dashed curves). The blue bands show the systematic uncertainties.

(5%), the exclusivity cuts (3.5%), the radiative corrections (2.2%), the particle selection (1.6%), and the π^0 background subtraction (1%).

The unpolarized cross sections peak towards $\phi=0^{\circ}$ and 360° due to the BH process for which the final-state photon is predominantly emitted in the direction of the initial or scattered electron. This is quantitatively confirmed by the calculations shown in Fig. 4, where the green curves show the BH contribution only. The difference between the BH curves and the data can thus be attributed to the DVCS process, and therefore linked to GPDs. We display in Fig. 4 calculations of four GPD models, listed in the caption. The modeling of the GPDs in the VGG and KMS models is based on the Double-Distribution representation [1, 26, 27]. The VGG calculations in Fig. 4

only include the contribution of the GPD H as the inclusion of the other GPDs barely changes the results. The KM model is based on the Mellin-Barnes representation [24, 28]. The KM10 version of the model includes contributions from all four GPDs for which the free parameters were fitted to the JLab [12, 13], HERMES [29] and ZEUS/H1 [30, 31] data. In that work, it was found that it is possible to fit the JLab Hall A unpolarized cross sections only at the price of the introduction of a very strong \tilde{H} contribution [32]. The KM10a version is based on a fit which excludes the JLab Hall A unpolarized cross sections [12] and sets \tilde{H} to zero. Note that none of these four models has been tuned to our data.

Figure 4 shows that the predictions of standard GPD models like VGG, KMS, and KM10a, whose compatibility is remarkable in spite of their different approaches, are in good agreement with our unpolarized cross-section data. In contrast, we see that the KM10 version, which includes the strong H contribution, tends to overestimate our data. Over our 110 (Q^2, x_B, t) bins, the average χ^2 value per degree of freedom [33] is 1.91 for VGG, 1.85 for KMS, 1.46 for KM10a, and 3.94 for KM10. We can therefore conclude that standard GPD models with a dominant contribution of the GPD H to the unpolarized cross section, *i.e.*, without the introduction of a strong Hcontribution, describe the data well. Moreover, the disagreement between our data and the KM10 model, which instead matches the Hall A results, might reveal an inconsistency between the two sets of data. As a check, we performed a dedicated data analysis using the exact same (Q^2, x_B, t) bin limits as those used for the Hall A analysis $(Q^2=2.3 \text{ GeV}^2, x_B=0.36, \text{ and } -t =0.17, 0.23,$ 0.28 and 0.33 GeV²). However, in this limited and particular (Q^2, x_B, t) region, the comparison is hampered by our large statistical uncertainties and lack of ϕ -coverage around $\phi = 180^{\circ}$. Thus no conclusion can be drawn from this comparison. The Hall A experiment was run at a luminosity almost three orders of magnitude larger than ours, but in a much more limited phase space.

In general, the four models, including KM10, give a good description of the beam-polarized cross-section difference and the data barely allow one to distinguish one model from another. Over our 110 (Q^2, x_B, t) bins, the average χ^2 value per degree of freedom [33] is 1.40 for VGG, 1.84 for KMS, 1.06 for KM10a, and 1.20 for KM10.

Finally, we attempted to extract directly some GPD information from these two sets of observables. We used the local-fitting procedure developed in Refs. [34–37]. At leading-twist and leading-order, this procedure uses wellestablished DVCS amplitudes and does not depend on model parametrizations of the GPDs. We fit simultaneously the ϕ -distributions of our unpolarized and beampolarized cross sections at a given (Q^2, x_B, t) kinematic 5

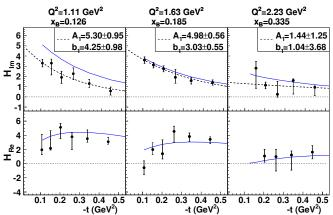


FIG. 5. (Color online) Results of the CFF fit of our data for H_{Im} (upper panel) and H_{Re} (lower panel), with only the GPDs H and \tilde{H} , for three of our (Q^2, x_B) bins, as a function of t. The blue solid curves are the predictions of the VGG model. The black dashed curves show the fit of the results by the function Ae^{bt} .

point by the eight (real) quantities:

$$F_{Re}(\xi, t) = \mathcal{P} \int_{-1}^{1} dx \left[\frac{1}{x - \xi} \mp \frac{1}{x + \xi} \right] F(x, \xi, t),$$
$$F_{Im}(\xi, t) = F(\xi, \xi, t) \mp F(-\xi, \xi, t).$$
(3)

In Eq. 3, $F = H, \tilde{H}, E, \tilde{E}$, the top and bottom signs apply to the unpolarized (H, E) and polarized (\tilde{H}, \tilde{E}) GPDs respectively, and \mathcal{P} is the principal value integral. These quantities are called Compton Form Factors (CFFs) [38] in Refs. [34–37] and "sub-CFFs" in Ref. [39]. The only model-dependent input in the procedure is that the CFFs are allowed to vary in a very conservative limited range, ± 5 times the CFFs from the VGG model [22]. In spite of the underconstrained nature of the problem, *i.e.*, fitting two observables with eight free parameters, the algorithm manages in general to find well-defined minimizing values for H_{Im} and H_{Re} . The reason is that the two observables that we fit are dominated by the contribution of the GPD H.

Ideally, one would like to fit all CFFs. However, with only two observables in this case, this leads to too large uncertainties. We therefore present in Figure 5, for a selection of three of our 21 (Q^2, x_B) bins, the *t*-distribution of the fitted H_{Im} and H_{Re} , computed neglecting the contributions associated with E and \tilde{E} . Fig. 5 also shows the predictions of the VGG model, which overestimates the fitted H_{Im} at the smallest values of x_B .

We have fitted, in Fig. 5, the *t*-dependence of H_{Im} by the function Ae^{bt} with the normalization A and the slope b as free parameters. Keeping in mind that the Q^2 values are different for the three x_B bins, the results of these fits show that A and b increase, in a systematic way, with decreasing x_B . Under the hypothesis of neglecting Q^2 higher-twist and evolution effects as well as *deskew*ing effects [40], these behaviors might reveal tomographic features of the quark content of the nucleon. Under the mentioned conditions, b is related to the transverse size of the nucleon. Our data therefore suggest, over the x_B range explored in this experiment, that the size of the nucleon increases as lower momentum fractions (proportional to x_B) are probed. The rising of A reflects the increase of the partonic content of the nucleon as lower x_B values are probed. H_{Re} does not lend itself easily to a simple interpretation as it involves a weighted-integration of the GPD H over x. Nevertheless, its extraction is of great use to constrain models.

In conclusion, we have measured the unpolarized and beam-polarized four-fold cross sections $\frac{d^4\sigma}{dQ^2 dx_B dt d\phi}$ for the $ep \rightarrow e'p'\gamma$ reaction, for 110 (Q^2, x_B, t) bins, over the widest phase space ever covered in the valence-quark region. This large set of new data will provide stringent constraints on GPD models. We have shown that three well-known GPD models, VGG, KMS, and the KM10a version of the KM model, describe the data well without additional inputs. The model interpretation of the present results favors a smaller deviation from the pure BH process around $\phi = 180^{\circ}$ than suggested by the Hall A data. Within such models, this reinforces the expectation of the H-dominance in the unpolarized cross section. We have also extracted the H_{Im} and H_{Re} CFFs from our data, fitting simultaneously both cross-section observables. Under some assumptions, our results tend to show that the nucleon size increases at lower partonmomentum values, thus revealing a first tomographic image of the nucleon.

The full data set is available at [41]. A long article is in preparation and will include the results for all our (Q^2, x_B, t) bins and a more detailed description of the data analysis.

We thank the staff of the Accelerator and Physics Divisions at Jefferson Lab for making this experiment possible. We also thank I. Akushevich, K. Kumerički and D. Mueller for informative discussions and making available their calculations. This work was supported in part by the U.S. National Science Foundation, the Chilean Comisión Nacional de Investigación Científica y Tecnológica (CONICYT), the French Centre National de la Recherche Scientifique (CNRS), the French Commissariat à l'Energie Atomique (CEA), the French-American Cultural Exchange (FACE), the Italian Istituto Nazionale di Fisica Nucleare (INFN), the National Research Foundation of Korea (NRF), the Scottish Universities Physics Alliance (SUPA), and the United Kingdom's Science and Technology Facilities Council (STFC). This work benefited from the support of the French Agence Nationale de la Recherche (contract ANR-12-MONU-0008-01 PARTONS) and the Joint Research Activity GPDex of the European program Hadron Physics 3 under the Seventh Framework Programme of the European Community. This material is based upon work supported by the U.S. Department of Energy, Office of Science, Office of Nuclear Physics under contract DE-AC05-06OR23177.

- D. Mueller, D. Robaschik, B. Geyer, F.M. Dittes and J. Horejsi, Fortsch. Phys. 42, 101 (1994).
- [2] X.D. Ji, Phys. Rev. Lett. 78, 610 (1997).
- [3] X.D. Ji, Phys. Rev. D 55, 7114 (1997).
- [4] A.V. Radyushkin, Phys. Lett. B 380, 417 (1996).
- [5] A.V. Radyushkin, Phys. Rev. D 56, 5524 (1997).
- [6] K. Goeke, M.V. Polyakov and M. Vanderhaeghen, Prog. Part. Nucl. Phys. 47, 401 (2001).
- [7] M. Diehl, Phys. Rept. 388, 41 (2003).
- [8] X.D. Ji, Ann. Rev. Nucl. Part. Sci. 54, 413 (2004).
- [9] A.V. Belitsky and A.V. Radyushkin, Phys. Rept. 418, 1 (2005).
- [10] S. Boffi and B. Pasquini, Riv. Nuovo Cim. 30, 387 (2007).
- [11] M. Guidal, H. Moutarde and M. Vanderhaeghen, Rept. Prog. Phys. 76, 066202 (2013).
- [12] C. Muñoz Camacho *et al.* [Jefferson Lab Hall A Collaboration], Phys. Rev. Lett. **97**, 262002 (2006).
- [13] F.X. Girod *et al.* [CLAS Collaboration], Phys. Rev. Lett. 100, 162002 (2008). These beam-spin asymmetries were obtained with the same data set as in the present work.
- [14] E. Seder *et al.* [CLAS Collaboration], Phys. Rev. Lett. 114, 032001 (2015).
- [15] S. Pisano *et al.* [CLAS Collaboration], Phys. Rev. D **91**, 052014 (2015).
- [16] S. Stepanyan *et al.* [CLAS Collaboration], Phys. Rev. Lett. 87, 182002 (2001).
- [17] S. Chen *et al.* [CLAS Collaboration], Phys. Rev. Lett. 97, 072002 (2006).
- [18] G. Gavalian *et al.* [CLAS Collaboration], Phys. Rev. C 80, 035206 (2009).
- [19] B.A. Mecking *et al.*, Nucl. Instrum. Meth. A **503**, 513 (2003).
- [20] I. Akushevich and A. Ilyichev, Phys. Rev. D 85, 053008 (2012).
- [21] M. Vanderhaeghen, P.A.M. Guichon and M. Guidal, Phys. Rev. Lett. 80, 5064 (1998); Phys. Rev. D 60, 094017 (1999).
- [22] M. Guidal, M.V. Polyakov, A.V. Radyushkin and M. Vanderhaeghen, Phys. Rev. D 72, 054013 (2005).
- [23] P. Kroll, H. Moutarde, and F. Sabatié, Eur. Phys. J. C 73, 2278 (2013).
- [24] K. Kumerički and D. Mueller, Nucl. Phys. B 841, 1 (2010).
- [25] K. Kumerički et al., arXiv:1105.0899 [hep-ph].
- [26] A.V. Radyushkin, Phys. Rev. D 59, 014030 (1999).
- [27] A.V. Radyushkin, Phys. Lett. B 449, 81 (1999).
- [28] D. Mueller and A. Schafer, Nucl. Phys. B 739, 1 (2006).
- [29] A. Airapetian *et al.* [HERMES Collaboration], Phys. Rev. Lett. **87**, 182001 (2001); JHEP **1207**, 032 (2012); JHEP **1006**, 019 (2010); JHEP **0806**, 066 (2008); Phys. Lett. B **704**, 15 (2011); Phys. Rev. D **75**, 011103 (2007); JHEP **0911**, 083 (2009); Phys. Rev. C **81**, 035202 (2010); JHEP **1210**, 042 (2012).
- [30] S. Chekanov *et al.* [ZEUS Collaboration], Phys. Lett. B 573, 46 (2003).
- [31] A. Aktas et al. [H1 Collaboration], Eur. Phys. J. C 44,

1 (2005).

- [32] The introduced \tilde{H} contribution is about a factor 3 larger than values given by standard parametrizations, such as in VGG, or inferred from simple relations to polarized Parton Distribution Functions.
- [33] The χ^2 values, integrated over all the bins, give a general indication but the level of agreement or disagreement between each GPD model's predictions and the data varies as a function of the kinematics.
- [34] M. Guidal, Eur. Phys. J. A 37, 319 (2008) [Erratum-ibid. A 40, 119 (2009)].
- [35] M. Guidal and H. Moutarde, Eur. Phys. J. A 42, 71 (2009).

- [36] M. Guidal, Phys. Lett. B 689, 156 (2010).
- [37] M. Guidal, Phys. Lett. B 693, 17 (2010).
- [38] The CFFs are alternatively defined as four complex quantities whose real and imaginary parts are respectively as: $\Re e \mathcal{F}(\xi, t) = F_{Re}(\xi, t)$ and $\Im m \mathcal{F}(\xi, t) = -\pi F_{Im}(\xi, t)$.
- [39] K. Kumerički, D. Mueller and M. Murray, Nuovo Cim. C 036, 159-165 (2013).
- [40] The transition $H(\xi, \xi, t) \to H(\xi, 0, t)$ was estimated in a model-dependent fashion to be of the order of 20% in Ref. [11].
- [41] CLAS Physics Database, http://clasweb.jlab.org/ physicsdb/