# From Data Fusion to Knowledge Fusion

Xin Luna Dong, Evgeniy Gabrilovich, Geremy Heitz, Wilko Horn, Kevin Murphy, Shaohua Sun, Wei Zhang Google Inc.

{lunadong|gabr|geremy|wilko|kpmurphy|sunsh|weizh}@google.com

### ABSTRACT

The task of *data fusion* is to identify the true values of data items (e.g., the true date of birth for Tom Cruise) among multiple observed values drawn from different sources (e.g., Web sites) of varying (and unknown) reliability. A recent survey [20] has provided a detailed comparison of various fusion methods on Deep Web data. In this paper, we study the applicability and limitations of different fusion techniques on a more challenging problem: knowledge fusion. Knowledge fusion identifies true subject-predicateobject triples extracted by multiple information extractors from multiple information sources. These extractors perform the tasks of entity linkage and schema alignment, thus introducing an additional source of noise that is quite different from that traditionally considered in the data fusion literature, which only focuses on factual errors in the original sources. We adapt state-of-the-art data fusion techniques and apply them to a knowledge base with 1.6B unique knowledge triples extracted by 12 extractors from over 1B Web pages, which is three orders of magnitude larger than the data sets used in previous data fusion papers. We show great promise of the data fusion approaches in solving the knowledge fusion problem, and suggest interesting research directions through a detailed error analysis of the methods.

#### 1. INTRODUCTION

Extracting information from multiple, possibly conflicting, data sources, and reconciling the values so the true values can be stored in a central data repository, is a problem of vital importance to the database and knowledge management communities. A common way to formalize the problem is to assume we have M data items, each describing a particular aspect of an entity (e.g., the date of birth of Tom Cruise), and N data sources (e.g., Web sites); we can visualize the raw data as an  $M \times N$  data matrix, where each cell represents the values provided by a source on a data item, although many cells may be empty, representing missing data (see Figure 1(a)). The goal is to infer the true latent value for each of the data items (rows), given the noisy observed values in the matrix, while simultaneously estimating the unknown quality and interdependence of the data sources (columns). This problem is called data fusion, and has received a lot of attention in recent years (see [3, 20] for recent surveys).

Copyright 2014 VLDB Endowment 2150-8097/14/06.

In this paper, we study how we can adapt existing data fusion techniques to the more challenging area of automatically constructing large-scale knowledge bases (KBs). To build a knowledge base, we employ multiple knowledge extractors to extract (possibly conflicting) values from each data source for each data item; we then need to decide the degree of correctness of the extracted knowledge. We call this new problem knowledge fusion. We can visualize it as adding a third dimension to the aforementioned data matrix (see Figure 1(b)). This third dimension corresponds to different information extractors applied to each data source. These extractors must convert raw data, often expressed in unstructured text format, into structured knowledge that can be integrated into a knowledge base. This involves three key steps: identifying which parts of the data indicate a data item and its value; linking any entities that are mentioned to the corresponding entity identifier; and linking any relations that are mentioned to the corresponding knowledge base schema. All three steps are error prone. Furthermore, the errors introduced by these steps are quite different from what has been considered in data fusion, which has focussed on factual errors in the original sources. To handle the increased level of noise in the data, we compute a calibrated probability distribution over values for each data item, rather than just returning a single "best guess" as in data fusion.

We make three contributions in this paper. The first contribution is to define the knowledge fusion problem, and to adapt existing data fusion techniques to solve this problem. We select three such techniques and devise efficient MapReduce based implementations for them. We evaluate the performance of these techniques on a knowledge base that contains 1.6B RDF triples in the form of (subject, predicate, object), extracted by 12 extractors from over 1 billion Web pages; the size of the data is 1000 times larger than any data set used in previous data fusion experiments.

The second contribution is to suggest some simple improvements to existing methods that substantially improve their quality, especially in terms of the quality of the calibration of the estimated probabilities. The result of these improvements is a fairly well calibrated system: when we predict a probability above 0.9, the real accuracy of the triples is indeed high (0.94); when we predict a probability below 0.1, the real accuracy is fairly low (0.2); and when we predict a medium probability in [0.4, 0.6), the real accuracy also matches well (0.6).

The third contribution is a detailed error analysis of our methods, and a list of suggested directions for future research to address some of the new problems raised by knowledge fusion.

**Related work:** There are two main bodies of related work. The first concerns data fusion, surveyed in [20]. As discussed above, the current paper adapts those approaches to solve the more challenging problem of knowledge fusion by considering a third source

This work is licensed under the Creative Commons Attribution-NonCommercial-NoDerivs 3.0 Unported License. To view a copy of this license, visit http://creativecommons.org/licenses/by-nc-nd/3.0/. Obtain permission prior to any use beyond those covered by the license. Contact copyright holder by emailing info@vldb.org. Articles from this volume were invited to present their results at the 40th International Conference on Very Large Data Bases, September 1st - 5th 2014, Hangzhou, China. *Proceedings of the VLDB Endowment*, Vol. 7, No. 10

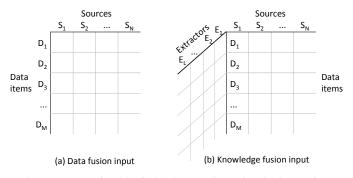


Figure 1: Input for data fusion is two-dimensional whereas input for knowledge fusion is three-dimensional.

of noise from the use of multiple information extractors. The second main body of work is related to knowledge base construction, such as YAGO [32], NELL [7], and DeepDive [24]. Prior work in this literature focuses on applying (semi-)supervised machine learning methods to improve extraction quality, while we focus on resolving conflicts from different systems using an unsupervised approach, treating the extractors themselves as black boxes.

Finally, we note the difference of our work from the domaincentric approach that extracts and integrates structured data in a particular domain. Dalvi et al. [8] studied distribution of structured data in particular domains to evaluate the feasibility and efficacy of such an approach, whereas we focus on detecting errors from knowledge extracted from various types of data in domains of a large variety.

The rest of the paper is structured as follows. Section 2 briefly surveys the state-of-the-art methods in data fusion. Section 3 describes knowledge extraction and formally defines knowledge fusion. Section 4 evaluates the performance of data fusion techniques on knowledge fusion and presents a detailed error analysis. Section 5 suggests future research directions and Section 6 concludes.

## 2. STATE OF THE ART IN DATA FUSION

Data fusion is the problem of resolving conflicting values from different sources, and finding the underlying true values. In this section, we provide a brief summary of existing approaches to this problem; this will set the stage for our later discussion of knowledge fusion.

We can consider the input of data fusion as a two-dimensional data matrix (Figure 1(a)). Each row represents a data item that describes a particular aspect of an entity, such as the *birth date* of *Tom Cruise*. Each column represents a data source. Each cell represents the value (or values) provided by the corresponding source on the corresponding data item. The matrix can be sparse, since a source may provide values on only a subset of the data items. Erroneous values may be provided and conflicts may exist for the same data item. Data fusion aims at finding the one true value (or sometimes the set of true values) for each data item. Note that for this paper we consider only a snapshot of data rather than temporally evolving data from data sources that are frequently updated.

Early approaches to data fusion methods were typically rulebased, such as using the observed value from the most recently updated source, or taking the average/maximum/minimum for numerical values. They focus on improving efficiency with the use of database queries (surveyed in [3, 13]). Recently many advanced solutions have been proposed that apply unsupervised learning or semi-supervised learning to find the truths (see [20] for a recent survey and [27, 29] for works thereafter). We can roughly classify these methods into three classes. **Voting:** *Voting* is a baseline strategy. Among conflicting values, each value has one vote from each data source, and we take the value with the highest vote count (*i.e.*, the value provided by the largest number of sources).

**Quality-based:** *Quality-based methods* evaluate the trustworthiness of data sources and accordingly compute a higher vote count for a high-quality source. We can further divide them into four subcategories according to how they measure source trustworthiness.

- Web-link based methods [19, 25, 26, 35] measure source trustworthiness and value correctness using PageRank [5]: a source providing a value is considered as a link between the source and the value.
- *IR-based methods* [17] measure source trustworthiness as the *similarity* between the provided values and the true values. They use similarity metrics that are widely accepted in information retrieval, such as cosine similarity. Value correctness is decided by the accumulated source trustworthiness.
- *Bayesian methods* [11, 14, 34] measure the trustworthiness of a source by its *accuracy*, which essentially indicates the probability of each of its values being true. They apply Bayesian analysis to compute the *maximum a posteriori* or MAP value for each data item.
- *Graphical-model methods* [27, 36, 37] apply probabilistic graphical models to jointly reason about source trustworthiness and value correctness.

**Relation-based:** *Relation-based methods* extend quality-based methods by additionally considering the relationships between the sources. The relationship can be that of copying between a pair of sources [2, 10, 11, 12, 21]; in this case, a copier has a discounted vote count for its copied values. The relationship can also be correlation among a subset of sources [28, 29]; sources in such a subset may be considered as one in trustworthiness evaluation.

Most of the advanced methods take an iterative approach to truth finding, quality evaluation, and relationship detection when applicable. They do not use training data and are unsupervised. A few of them assume the existence of labeled data, which can be used to estimate source accuracy without the need for iterative algorithms [14], or can be used in conjunction with unlabeled data for optimization purpose [35]; such methods are semi-supervised.

# 3. FUSING EXTRACTED KNOWLEDGE

Our goal is to build a high-quality Web-scale knowledge base. Figure 2 depicts the architecture of our system; we describe each component of this system in Section 3.1. In Section 3.2 we analyze the quality of the collected knowledge, which motivates our formal definition of the knowledge fusion problem. While our statistical analysis is conducted on the knowledge that we extracted using our system, we expect that similar properties will apply to data extracted by other similar KB construction methods.

## 3.1 Knowledge extraction

### 3.1.1 Knowledge base

We follow the data format and ontology in *Freebase*, which contains a large number of manually verified triples [4]. We store the knowledge as (subject, predicate, object) *triples*; an example triple is (*Tom Cruise, birth\_date, 7/3/1962*). Each *subject* is an *entity* represented by its ID in *Freebase*, and it belongs to one or several types; here, we use pre-defined *Freebase types*, organized in a shallow 2-level hierarchy (*e.g.*, people/person and



TXT 110M DOM (1280M) 1.1M 0.3M 1.5M 1.7M TBL 1.7M (10M) 13K ANO (145M)

Figure 3: Contributions and overlaps between different types of Web contents.

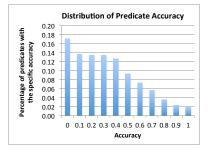


Figure 4: The accuracy of extracted triples can vary a lot for different predicates.

for 30% types we know only up to 100 entities. As another example, for 5 entities our knowledge consists of over 1M triples (they are all locations: *USA, UK, CA, NYC, TX,* although many triples are due to wrong extractions), while for 56% entities we extract no more than 10 triples.

#### 3.1.2 Web sources

We crawl a large set of Web pages and extract knowledge from four types of Web contents. *Text documents (TXT)* contain texts from Web pages; knowledge triples are typically hidden in the sentences and phrases. For example, the sentence "*Tom Cruise is an American film actor and producer*" (from *Wikipedia*) yields three knowledge triples: (*Tom Cruise, nationality, USA*), (*Tom Cruise, profession, film actor*), and (*Tom Cruise, profession, film producer*).

DOM trees (DOM) contain information organized in DOM-tree format, which can be found either in Web pages (*e.g.*, Web lists, Web tables), or in deep-Web sources [22]. The structure of a DOM tree hints at the relations between the entities. As an example, consider the following DOM tree snippet (from a Wikipedia infobox). 

Born <span>Thomas Cruise Mapother IV</span><br/><span>1962-07-03</span><br/><span><br/>

It contains two knowledge triples: (*Tom Cruise, birth\_date, 7/3/1962*) and (*Tom Cruise, birth\_place, Syracuse NY*).

Web tables (TBL) contain tabular data on the Web with essentially relational data (as opposed to visual formatting) [6]. Typically each row in the table represents an entity (*i.e.*, subject) and each column represents an attribute of the entity (*i.e.*, predicate), and the corresponding cell represents the value of the attribute for the entity (*i.e.*, object). Consider the following example table.

Movie	Release year	Actor
Top Gun	1986	Tom Cruise

It contains two triples: (Top Gun, release\_year, 1986) and (Top Gun, actor, Tom Cruise).

Finally, *Web annotations (ANO)* contain annotations manually created by Webmasters using ontologies defined by *schema.org*, *microformats.org* etc. The annotations provide rich evidence for extracting knowledge. Consider the following annotations according to *schema.org*:

<h1 itemprop="name">Tom Cruise</h1>

<span itemprop="birthDate">7/3/1962</span>

<span itemprop="gender">Male</span>

The annotation indicates two knowledge triples: (*Tom Cruise, birth-date, 7/3/1962*) and (*Tom Cruise, gender, male*).

**Statistics:** We crawled the Web and extracted triples from over 1B Web pages. Figure 3 shows the number of triples we extracted from each type of Web contents. *DOM* is the largest contributor

Figure 2: Architecture of knowledge extraction and fusion.

Table 1: O	verview of	knowledge	extracted of	n 10/2/2013.	The size
of the data	is huge and	l the distrib	oution is high	nly skewed in	general.

#Triples	1.6B			
#Subjects (Entities)	43M			
#Predicates	4.5K			
#Objects	102M			
#Data-items (#(sub, pred))	337M			
#Types	1.1K			
	Mean	Median	Min	3.4
	witcan	wieuran	IVIIII	Max
#Triples/type	77K	465	1	Max 14M
#Triples/type #Triples/entity			1 1	
1 21	77K	465	1 1 1	14M
#Triples/entity	77K 38	465 8	1 1 1 1	14M 2M

people/profession). Each *predicate* is chosen from the set of predefined predicates in *Freebase*. Typically a predicate is associated with a single type and can be considered as the attribute of entities in that type. Some predicates are *functional*; that is, there is a single truth for a data item (*e.g.*, a person has a single date of birth). Other predicates are *non-functional*; for example, a person can have several children. Each *object* can be an entity in *Freebase*, a string, or a number. Note that in each triple the (subject, predicate) pair corresponds to a "data item" in data fusion, and the object can be considered as a "value" provided for the data item.

In this paper we focus on triples whose subjects and predicates already exist in *Freebase*. Our goal is to extract new facts about these subjects and predicates. As we show shortly, this already raises many challenges. We note that identifying new types, new entities and new predicates are interesting research topics and we briefly discuss these challenges in Section 5.

For each extracted triple, we keep rich provenance information, including which extractor was used to extract it, which URL the triple is extracted from, what is the context for each extraction, and so on. Some extractors provide a confidence for each extraction, which is kept as well. This provenance information is much richer than that in data fusion, which is simply the identity of the source.

**Statistics:** Table 1 lists basic counts for the extracted triples. There are in total 1.6B unique triples; together they present knowledge about 43M unique entities from 1.1K types. The types are in various domains including geography, business, book, music, sports, people, biology, etc. In total there are 4.5K unique predicates and over 300M data items. There are many more unique objects (102M) than subjects; among them 23M are entities, 80M are raw strings (*e.g.*, names, descriptions, addresses), and 1M are numbers. Among the extracted triples, 83% are not included in *Freebase*.

Most distributions (*e.g.*, #triples per type, #predicates per entity) are highly skewed, which means they have a heavy head and a long tail; indeed, we observe that the median is typically much smaller than the mean. For example, 11 types contain millions of entities (the top 3 types are location, organization, and business), while

and contributes 80% of the triples, while *TXT* comes next and contributes 19% of the triples. Note however that the contribution is also bounded by the capability of our extractors, thus only partially reflects the amount of knowledge in a particular type of Web contents. We may extract the same triple from different types of Web contents; but interestingly, the overlap is rather small. Contributions from Web sources are highly skewed: the largest Web pages each contributes 50K triples (again, some are due to wrong extractions), while half of the Web pages each contributes a single triple.

#### 3.1.3 Extractors

We employ a variety of extractors that extract knowledge triples from the Web. There are three tasks in knowledge extraction. The first is triple identification; that is, deciding which words or phrases describe a triple. This is easy for certain types of Web contents such as Web tables, but can be harder for other types of Web contents, as shown in the example text and DOM snippet above. The second task is entity linkage; that is, deciding which Freebase entity a word or phrase refers to. For example, we need to decide that "Thomas Cruise Mapother IV" refers to the actor Tom Cruise with Freebase ID /m/07r1h. The third task is predicate linkage; that is, to decide which Freebase predicate is expressed in the given piece of text. Sometimes the predicates are explicitly specified such as in the annotation *itemprop="birthDate"*. However, more commonly, the predicates are implicit; for example, in sentence "Tom Cruise is an American film actor and producer", the predicate of the triple (Tom Cruise, nationality, USA) is implicit.

Our extractors apply different techniques for different types of Web contents. For texts, we first run standard natural language processing tools for named entity recognition, parsing, co-reference resolution, etc. We then apply distant supervision [23] using Freebase triples as training data. Since there can be many ways for expressing a given predicate in natural language, an extractor can learn many different patterns (or templates) for each predicate. For DOM trees, we apply distant supervision in a similar way except that we derive features from the DOM-tree structure. For Web tables, we apply state-of-the-art schema mapping techniques as described in [1] to map table columns to Freebase predicates. For annotations we rely on semi-automatically defined mappings from the ontology in schema.org to that in Freebase. For entity linkage, we use techniques similar to [30]. Some extractors may extract triples from multiple types of Web contents; for example, an extractor targeted at DOM can also extract from TBL since Web tables are in DOM-tree format. We omit the details for these techniques as they are not the focus of this paper.

We note that different extractors may perform the three basic tasks in different order; for example, some extractors first perform entity linkage and use the results for triple identification, while others first identify the triples and then reconcile the entities. The three tasks may be combined; for example, some natural language processing tools may perform triple identification and predicate linkage at the same time. Finally, we note that the extractors can be correlated: some may apply the same underlying techniques and differ only in the features selected for learning; multiple extractors may use the same entity linkage tool.

**Statistics:** We used 12 extractors: 4 for TXT, 5 for DOM, 2 for TBL, and 1 for ANO (Table 2); each extractor is a rather complex system, so we skip the details. Different extractors for the same type of Web contents often use broadly similar methods, but differ in terms of their implementation details, signals used in training, and the set of Webpages they are designed to operate on. Specifically, TXT2-TXT4 use the same framework but run on normal Webpages, newswire, and *Wikipedia* correspondingly, whereas TXT1

Table 2: Extractors vary a lot in the number of triples they extract and extraction quality.

	#Triples	#Webpages	#Patterns	Accu	Accu (conf $\geq$ .7)
TXT1	274M	202M	4.8M	0.36	0.52
TXT2	31M	46M	3.7M	0.18	0.80
TXT3	8.8M	16M	1.5M	0.25	0.81
TXT4	2.9M	1.2M	0.1M	0.78	0.91
DOM1	804M	344M	25.7M	0.43	0.63
DOM2	431M	925M	No pat.	0.09	0.62
DOM3	45M	N/A	No pat.	0.58	0.93
DOM4	52M	7.8M	No pat.	0.26	0.34
DOM5	0.7M	0.5M	No pat.	0.13	No conf.
TBL1	3.1M	0.4M	No pat.	0.24	0.24
TBL2	7.4M	0.1M	No pat.	0.69	No conf.
ANO	145M	53M	No pat.	0.28	0.30

has a different implementation and runs on all Webpages. On the other hand, DOM1 and DOM2 run on all Webpages but differ in implementation details, DOM3 and DOM4 focus on identifying entity types, and DOM5 runs only on *Wikipedia*. Finally, TBL1 and TBL2 use different schema mapping techniques. We observe a high variety in the number of unique triples extracted by each extractor, and in the number of the Webpages each extractor extracts triples from. Some of the extractors have trained millions of patterns, while others (*e.g.*, extractors for Web tables) do not involve any pattern. As we elaborate soon, we also observe a high variety in the extraction quality of the extractors.

## **3.2 Knowledge fusion**

#### 3.2.1 Quality of extracted knowledge

Evaluating the quality of the extracted triples requires a gold standard that contains true triples and false triples. We use *Freebase* for this purpose, since its triples are manually verified and thus highly reliable. If a triple (s, p, o) occurs in *Freebase*, we consider it as true. If a triple does not occur in *Freebase*, we could assume it is false; this would be equivalent to making the closed-world assumption. However, we know that this assumption is not valid, since for tail entities, many facts are missing. Instead, we make a slightly more refined assumption, which we call the *local closed-world assumption (LCWA)*. Under LCWA, if a triple (s, p, o) does not occur in *Freebase* but the pair (s, p) does, we consider it as false; but if (s, p) does not occur in *Freebase*, we abstain from labeling the triple, and exclude it from the gold standard. In other words, we assume once *Freebase* has knowledge about a particular data item, it has complete knowledge, so it is locally complete.

This assumption is valid for functional predicates, but not for non-functional ones. This is because *Freebase* may only contain a subset of true triples for a data item, and hence we could wrongly label the extra true triples we have extracted as false. For example, the set of actors in a movie is often incomplete in *Freebase*. Nevertheless, in practice we observe that most predicates have only 1 or 2 true values, so the LCWA assumption works well. Note also that [16] has shown the effectiveness of LCWA in data extraction.

Among the 1.6B triples, 650M (40%) have gold standard labels, of which 200M are labeled as correct (*i.e.*, included in *Freebase*); in other words, the accuracy of the extracted triples is estimated to be about 30% (assuming the accuracy of triples not in the gold standard is similar to those in the gold standard). Note that this includes triples of different extraction confidence; as we show shortly, oftentimes triples with a lower confidence have lower accuracy, but the correlation can be different for different extractors. Figure 4 shows that the accuracy varies from predicate to predicate: 44% of the predicates have very low accuracy (below 0.3), while 13% of the predicates have fairly high accuracy (above 0.7).

Some of the erroreous triples are due to wrong information provided by Web sources whereas others are due to mistakes in extractions. Unfortunately, it is hard to distinguish them, unless we can automatically decide whether a source indeed claims a particular knowledge triple. A random sampling of 25 false triples shows that 44% have triple-identification errors, such as taking part of the album name as the artist for the album; 44% have entity-linkage errors, such as wrongly reconciling the Broadway show *Les Miserables* to the novel of the same name; 20% have predicate-linkage errors, such as mistaking the book author as the book editor; and only 4% are indeed provided by the Web sources (some triples are due to multiple errors). Thus, extractions are responsible for the majority of the errors.

As shown in Table 2, the accuracy of the extractors ranges from 0.09 to 0.78 (again, some errors are due to wrong information provided by the Web sources). Within each extractor, we observe high variance of extraction quality among different patterns, and on different Web pages; in most cases the accuracy ranges from nearly 0 to nearly 1 under the same extractor. For extractors that attach a confidence to each extraction, typically we observe a higher accuracy for triples with a high confidence (*i.e.*, normalized confidence above .7); however, the variance differs for different extractors.

It is hard to evaluate the trustworthiness of a Web source, since many errors from the Web source are actually introduced by the extractors. We measure each Web source by the quality of triples extracted by a particular extractor; it turns out we often obtain very different quality measures when we use different extractors. (Here we consider an extractor for a Web source only if it extracts at least 5 triples from that source.) As shown in Figure 5, for a Web page the difference between the accuracy of the best extractor and that of the worst one is 0.32 on average, and above 0.5 for 21% of the Web pages.

Finally, as shown in Figures 6-7, the more Web sources from which we extract a triple, or the more extractors that extract a triple, the more likely the triple is true. But there can be exceptions: in Figure 6 there is a big drop when the number of extractors increases from 8 to 9, mainly because of correlations between the extractors; in Figure 7 the curve fluctuates and there is a big drop when the number of sources is in [1K, 1.1K), mainly because of common errors by the same extractor on many different sources. On the other hand, triples that lack significant support can still have a good chance to be true: the majority of the triples (75%) are extracted by a single extractor and their accuracy is nearly 30%; half of the triples (51%) are extracted from a single Web page and their accuracy is also nearly 30%.

#### 3.2.2 Knowledge fusion

The many errors in the extracted candidate triples call for a strategy that can automatically decide the correctness for each triple; that is, whether the triple is consistent with the real world. Instead of making binary decisions and discarding the triples that are determined to be false, we wish to output for each triple a truthfulness probability between 0 and 1. We can use such probabilistic knowledge in three ways. For the triples with very high probabilities, we can trust them and use them directly in applications. For the triples with very low probabilities, we can feed them to extraction systems as negative training examples. The triples with medium probabilities can be used as input to active learning strategies. Motivated by this, we now formally define the knowledge fusion problem.

DEFINITION 3.1 (KNOWLEDGE FUSION). Given a set of extracted knowledge triples, each associated with provenance information such as the extractor and the Web source, knowledge fusion computes for each unique triple the probability that it is true.

Compared with data fusion, knowledge fusion raises three challenges. First, recall that data fusion takes as input a two-dimensional data matrix; in contrast, the input of knowledge fusion is threedimensional (Figure 1(b)). The additional dimension represents extractors, so each cell in the matrix represents what the corresponding extractor extracts from the corresponding Web source on the corresponding data item. In other words, a triple is not necessarily what is provided by a source, but what is extracted by an extractor from the source. Errors can creep in at every stage in this process, not only from the Web sources, but also from triple identification, entity linkage, and predicate linkage by the extractors.

Second, recall that data fusion makes a binary decision on which value is true for a data item; in contrast, the output of knowledge fusion is a truthfulness probability for each triple. We wish the predicted probability to truly reflect the likelihood that the triple is true. A basic requirement is *monotonicity*: a triple with a higher predicted probability should be more likely to be true than a triple with a lower predicted probability. A more demanding requirement is *calibration*: among all triples predicted with a certain probability p, ideally a p fraction of them are indeed true.

Third, the scale of knowledge is typically huge. Currently the largest data sets used in data fusion experiments contain up to 170K data sources [27], up to 400K data items, and up to 18M provided triples [20]. Knowledge fusion often needs to handle data that is orders of magnitude larger in every aspect. The overall size of our data is 1.1TB; there are 12 extractors, 1B+ Web sources, 375M data items, 1.6B unique triples, and 6.4B extracted triples.

## 4. APPLYING DATA FUSION METHODS TO KNOWLEDGE FUSION

We apply existing data fusion (DF) methods to solve the knowledge fusion (KF) problem. In Section 4.1 we describe our adaptations. In Section 4.2, we evaluate the quality of these methods, and note several problems. In Section 4.3, we suggest some simple improvements that improve the quality considerably. Finally, in Section 4.4, we analyze the remaining errors made by our system.

#### 4.1 Adapting data fusion techniques

To select from existing DF methods, we adopted three criteria. First, since the goal of KF is to compute for each triple a truthfulness probability, we select DF methods that can easily derive a meaningful probability. This rules out methods such as [34], which computes a probability close to 1 for every triple, as well as Weblink based methods and IR-based methods, which compute correctness scores that do not have a probabilistic interpretation.

Second, since the scale of our data is three orders of magnitude larger than that used in traditional DF, we select methods that can be fairly easily scaled up under a MapReduce based framework [9]. Scaling up some DF methods is non-trivial. For example, relation-based methods reason about every pair or even every subset of data sources; this is prohibitively expensive for the 1B+ Web sources in our data set even with parallelization. Similarly, we have not found an easy way to scale up graphical-model methods.

Third, we focus on methods for which latest studies have shown great promise; for example, [20] has shown the advantages of Bayesian methods over Web-link based and IR-based methods.

This selection process yields three methods: VOTE, ACCU, and POPACCU. We describe them briefly, and then describe how we adapt them to the KF problem setting.

VOTE: For each data item, VOTE counts the sources for each value and trusts the value with the largest number of sources. VOTE serves as a baseline in our experiment.

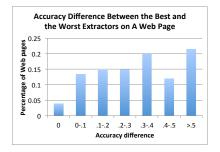


Figure 5: For a lot of Web sources extraction quality varies a lot for different extractors.

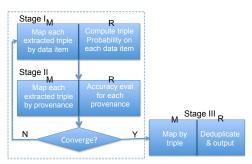


Figure 8: MapReduce implementation of ACCU and POPACCU.

ACCU: ACCU applies Bayesian analysis proposed in [11]. For each source S that provides a set of values  $V_S$ , the accuracy of S is computed as the average probability for values in  $V_S$ . For each data item D and the set of values  $V_D$  provided for D, the probability of a value  $v \in V_D$  is computed as its *a posterior* probability conditioned on the observed data using Bayesian analysis. ACCU assumes that (1) for each D there is a single true value, (2) there are N uniformly distributed false values, and (3) the sources are independent of each other. We start with a default accuracy A for each source and iteratively compute value probability and source accuracy. By default we set N = 100 and A = 0.8. For lack of space, we omit the equations and refer our readers to [11] for details.

POPACCU: POPACCU [14] extends ACCU by removing the assumption that wrong values are uniformly distributed; instead, it computes the distribution from real data and plugs it in to the Bayesian analysis. It is proved in [14] that POPACCU is monotonic in the sense that adding a data source would not decrease the quality of data fusion under the assumption that all sources and data items are independent; it is also empirically shown in [14, 20] that POPACCU is more robust than ACCU in case there exists copying between the sources, because copied false values may be considered as *popular* false values.

Adaptations: We adapt the data fusion methods in three ways to solve the knowledge fusion problem.

First, recall that the input of DF methods is a two-dimensional data matrix with values provided by each source on each data item, whereas the input of KF methods is three-dimensional, containing the values extracted by each extractor from each source on each data item. We reduce the dimension of the KF input by considering each (Extractor, URL) pair as a data source, which we call a *provenance*. Having a large number of provenances indicates either the triple is supported by many Web sources, or the triple is extracted by many different extractors; both presumably would increase our confidence in the correctness of the triple. We describe shortly how we may vary the granularity of the provenance.

Second, recall that the output of the DF methods consists of binary decisions on each provided value, whereas the output of the

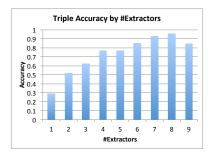


Figure 6: Accuracy of triples increases with #Extractors, but there are drops sometimes.

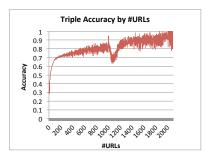


Figure 7: Accuracy of triples increases with #Sources, but there are drops sometimes.

KF methods consists of truthfulness probabilities for each triple. For ACCU and POPACCU, we simply take the probability computed by the Bayesian analysis [14]. For VOTE, we assign a probability as follows: if a data item D = (s, p) has n provenances in total and a triple T = (s, p, o) has m provenances, the probability of T is  $p(T) = \frac{m}{n}$ . Note that all three methods assume single-truth: the probabilities of different triples associated with the same data item sum up to 1. This assumption is theoretically invalid for nonfunctional predicates, but in practice it performs surprisingly well, as we discuss shortly.

Third, we scale up the three methods using a MapReduce-based framework: Figure 8 shows the architecture for knowledge fusion. There are three stages; each stage is a MapReduce process and so is performed in a parallel fashion. In the first stage, the *Map* step takes as input the extracted triples, each being a (triple, provenance) pair, and partitions them by the associated data item; the Reduce step applies Bayesian inference on all triples provided for the same data item and computes the probability for each of them. In the second stage, the Map step partitions each extracted triple, where the triple is already assigned a probability, by its provenance; the Reduce step computes the accuracy of each provenance from its triples. We iterate the first two stages until convergence. The third stage outputs the results: the Map step partitions extracted triples by the triple and the Reduce step removes duplicates from different provenances. Note that VOTE does not need the iterations and has only Stage I and Stage III.

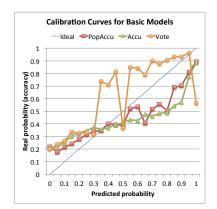
We use two additional strategies to speed up execution. First, recall that we observe a big skew in the data: the number of extracted triples for each data item ranges from 1 to 2.7M, and the number of triples a provenance contributes ranges from 1 to 50K. To speed up computation at each reducer, whenever applicable, we sample Ltriples (by default we set L = 1M) each time instead of using all triples for Bayesian analysis or source accuracy evaluation. Second, there might be many rounds before convergence and even a single round can take a long time. We force termination after Rrounds (by default we set R = 5). We examine the effect of these choices on performance shortly.

#### 4.2 Experimental evaluation

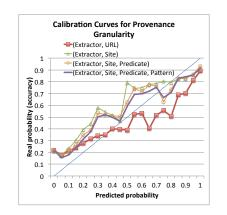
**Metrics:** We use two evaluation metrics: the area under the precisionrecall curve, and a measure of how well-calibrated our probability estimates are. We describe both of these in more detail next.

*PR curve:* We order the triples in decreasing order of the predicted probability. As we gradually add new triples, we plot the precision versus the recall of the considered triples. A good method should have a high precision as we fix recall, and have a high recall as we fix precision. We summarize using the area under the curve, which we call AUC-PR.

Note that PR-curves show whether the predicted probabilities are *monotonic* but cannot show whether they are *calibrated*: if two sys-



	Dev.	WDev.	AUC-PR
VOTE	.047	.061	.489
ACCU	.033	.042	.524
POPACCU	.020	.037	.499
POPACCU (Only ext)	.049	.052	.589
POPACCU (Only src)	.024	.039	.528



	Dev.	WDev.	AUC-PR
(Extractor, URL)	.020	.037	.499
(Extractor, Site)	.023	.042	.514
(Ext, Site, Pred)	.017	.033	.525
(Ext, Site, Pred, Pattern)	.012	.032	.522

Figure 9: Among the three basic fusion methods, POPACCU has the best probability calibration. The best measures are in bold.

Figure 10: The granularity of (Extractor, Site, Predicate, Pattern) for provenances obtains the best probability calibration.

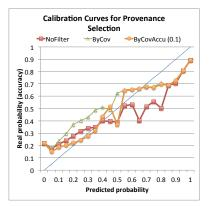
tems order the triples in the same way, even if one predicts probabilities in [0, 0.1] (implying that all triples are likely to be false) and the other predicts probabilities in [0.9, 1] (implying that all triples are likely to be true), we would observe the same PR-curve. For this reason, we also consider an additional metric, described next.

*Calibration curve*: We plot the predicted probability versus the real probability. To compute the real probability, we divide the triples into l + 1 buckets: the *i*-th  $(0 \le i < l)$  bucket contains triples with predicted probability in  $[\frac{i}{l}, \frac{i+1}{l})$ , and the (l + 1)-th bucket contains triples with probability 1. We use l = 20 when we report our results. We compute the real probability for each bucket as the percentage of true triples in the bucket compared with our gold standard. Ideally the predicted probability should match the real probability so the ideal curve is a diagonal line from (0, 0) to (1, 1). Note that such curves have also been plotted in [24, 33].

We summarize the calibration using two measures. The *deviation* computes the average square loss between predicted probabilities and real probabilities for each bucket. The *weighted deviation* is the same except that it weighs each bucket by the number of triples in the bucket, thus essentially computes the average square loss of each predicted probability.

**Results:** We evaluate the three methods on our extracted knowledge. Figure 9 plots the calibration curves and summarizes the deviation, weighted deviation, and AUC-PR for each method. Among them, POPACCU has the lowest weighted deviation, then comes ACCU, and both are much better than VOTE. In terms of PR-curves, ACCU has the highest AUC-PR, while VOTE has the lowest.

VOTE has two inherent problems. First, except a few points, it under-estimates (*i.e.*, the predicted probability is lower than the real probability) most of the time for true triples. To understand why, consider an example data item for which there are four unique triples, one extracted from 7 provenances while each of the others extracted from 1 provenance. VOTE would compute a probability of  $\frac{7}{10} = 0.7$  for the first triple, although intuitively the likelihood for this triple to be true is much higher. Second, VOTE falls short when there is only 1 or 2 provenances for a data item, where it would compute a probability of 1 or 0.5. However, intuitively this is often the case when the extractions go wrongly and as shown in



	Dev.	WDev.	AUC-PR
NOFILTERING	.020	.037	.499
ByCov	.016	.038	.511
BYCOVACCU ( $\theta = .1$ )	.010	.035	.495
BYCOVACCU ( $\theta = .3$ )	.017	.038	.516
BYCOVACCU ( $\theta = .5$ )	.018	.038	.520
BYCOVACCU ( $\theta = .7$ )	.024	.039	.518
ByCovAccu ( $\theta = .9$ )	.042	.038	.510

Figure 11: Filtering sources by coverage and accuracy improves probability calibration.

Figure 9, the real accuracy for triples with predicted probability of 1 or 0.5 is much lower (0.56 and 0.37 respectively).

The calibration curves for ACCU and POPACCU are better, but they reveal two major problems. First, we observe that they overestimate for triples with a high predicted probability ( $\geq 0.4$ ), so there are a lot of false positives; they also underestimate for triples with a low predicted probability, so there are a lot of false negatives.

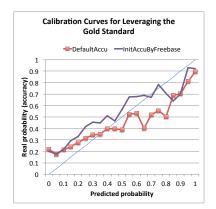
Second, we observe that the calibration curve for POPACCU is not smooth: there are valleys when the predicted probability is 0.8 or 0.5. Such probabilities are mostly predicted when small provenances exist, which is common in practice. As an example, consider the case when a data item is extracted from a single provenance (so there is no conflict) and that provenance contributes a single triple. Recall that initially we assign a default accuracy of 0.8 for each provenance; over the iterations that single triple would carry this default accuracy as its probability, reinforcing the default accuracy for that provenance. Note that ACCU can also be biased in such situations, but we do not observe obvious valleys in its curve. This is because ACCU assumes that there are N false triples in the domain for each data item, so the computed probabilities would not stick to a particular value.

Finally, we also show in Figure 9 the results of applying POPACCU when we consider only extractor patterns or only URLs instead of (Extractor, URL) pairs. Considering only extractor patterns underestimates most of the time as it may compute a low probability for triples extracted by one pattern but from many sources (using extractors instead of patterns exacerbates the problem). Considering only sources over-estimates more when the predicted probability is high, and under-estimates more when the predicted probability is low, as it ignores the supports from different extractors.

#### 4.3 Improving the existing methods

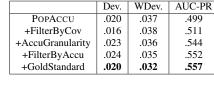
We next describe a set of refinements that improve ACCU and POPACCU. We show our results for POPACCU, since it has a lower deviation than ACCU, but we have similar observations on ACCU. For each refinement, we compare it with the default setting; we show in the end the result of putting all refinements together.

#### 4.3.1 Granularity of provenances



	Dev.	WDev.	AUC-PR
POPACCU	.020	.037	.499
INITACCU (10%)	.018	.036	.511
INITACCU (20%)	.017	.035	.520
INITACCU (50%)	.016	.033	.550
INITACCU (100%)	.015	.029	.589

Figure 12: Leveraging the gold standard for initial accuracy computation improves probability calibration.



Dev.

0.1 0.2 0.3 0.4 0.5 0.6 0.7 0.8 0.9

Predicted probability

Calibration Curves for Cumulative

Improvements

-PonAccu

1

0.9

**B** 0.2

0.1

0

n

+ AccuGranularity

+ FilterBvAccu

+ InitAccuByGS

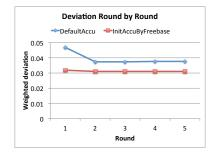
Figure 13: The refinements altogether can significantly improve probability calibration and AUC-PR.

The basic models consider an (Extractor, URL) pair as a provenance. We can vary the granularity. First, recall that half of the provenances each contributes a single triple; thus, we lack support data to evaluate the quality of such provenances. If we consider the Web sources at a coarser level, the Website level (i.e., the prefix of the URL till the first "/"; for example, replacing "en.wikipedia.org/ wiki/Data\_fusion" with just "en.wikipedia.org"), we would have much more support data for quality evaluation. So the first choice is between page-level and site-level. Second, recall that we observe very different quality for different predicates; thus, we may wish to evaluate quality for each predicate instead of the whole Webpage or Website. So the second choice is between predicate-level or all triples. Third, recall that we observe very different quality of different patterns for the same extractor; thus, we may wish to evaluate quality for each pattern instead of the whole extractor. So the third choice is between *pattern-level* and *extractor-level*.

Figure 10 shows the calibration curves and various measures for applying different granularities. We observe that using site-level instead of source-level has two effects. On the one hand, for triples whose predicted probability falls in [.65, 1], the predicted probability is much closer to the real probability; this is because there are much fewer provenances for which we lack extracted triples for accuracy evaluation. On the other hand, for triples whose predicted probability falls between [.05, .65), the predicted probability is farther away from the real probability; this is partially because even triples extracted from the same Website can still vary in quality, but now we cannot distinguish them.

Using the predicate, as well as the extractor and the Website, further improves the calibration (dragging the calibration curve closer to the ideal diagonal line), since the finer-granularity enables distinguishing quality of triples with different predicates from the same Website. We note however that applying predicate-level granularity together with URL-level granularity would hurt the results, because we then have even more provenances that contribute too few triples for effective accuracy evaluation.

Appending the pattern, in addition to site-level and predicatelevel granularity, further improves the results, but only slightly. This is because some extractors only have a single pattern, and often a pattern extracts triples for just a single predicate. Overall, comparing with the (Extractor, URL) granularity, using (Extractor,



	Dev.	WDev.	AUC-PR
L=1M, R=5	.020	.037	.499
L=1K, R=5	.020	.037	.499
L=1M, R=25	.019	.038	.497

Figure 14: Weighted deviation vs number of iterations for two ways of initializing the provenance accuracies. Sampling L = 1Ktriples in each reducer and terminating in R = 5 rounds does not hurt the results.

site, predicate, pattern) reduces weighted deviation by 13% and increases AUC-PR by 5%.

#### 4.3.2 Provenance selection

1

Recent work [14] has shown that ignoring low-quality sources can often obtain better results in data fusion than considering every source. Here we consider filtering provenances by two criteria the coverage and the accuracy - which we define below.

As we have seen, when a provenance contributes a single triple, we cannot effectively evaluate its accuracy and this may hurt the probability we predict. We revise our models in two ways to filter provenances for which we cannot compute an accuracy other than the default accuracy. (1) In the first round, when all provenances have the same default accuracy, we compute triple probabilities for data items where at least one triple is extracted more than once, and then re-evaluate accuracy for each provenance. (2) In later rounds, we ignore provenances for which we still use the default accuracy. Figure 11 shows that this modification considerably smooths the calibration curve; on the other hand, for 8.2% of the triples, we cannot predict a probability because the provenances are filtered.

We also filter provenances of low accuracy and revise our models as follows. (1) Given a threshold on accuracy  $\theta$ , we ignore a provenance if its accuracy is below  $\theta$ . (2) For certain data items we may lose all provenances so cannot predict the probability for any triple; as a compensation, for such cases we set the probability of each triple as the average accuracy of its provenances. In Figure 11 we observe that setting  $\theta = .1$  would significantly improve the calibration curve, reducing the weighted deviation by 5%. Setting a higher  $\theta$  can continue increasing AUC-PR, but may not improve the calibration curve any more, since for more and more triples we compute the probability as the average accuracy of the provenances instead of applying the principled Bayesian analysis. Starting from  $\theta > .5$ , even the AUC-PR measure decreases.

#### 4.3.3 Leveraging the gold standard

There are already high-quality knowledge bases such as Freebase and we can leverage them in predicting the correctness of newly extracted knowledge triples. Recall that we initialize the accuracy of a provenance as a default value .8; instead, we compare its data with the gold standard, created using Freebase under the

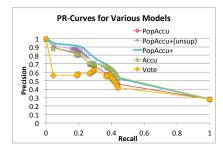


Figure 15: The PR-curve for POPACCU+ has the best shape.

local closed-world assumption, and initialize the accuracy as the percentage of true triples.

Figure 12 shows that this change can improve the results a lot: it decreases the weighted deviation by 21% and increases AUC-PR by 18%. In addition, when we sample only a portion of the gold standard, we observe that the higher sample rate, the better results; we obtain the best results when we use the full gold standard.

#### 4.3.4 Putting them all together

We now apply all the refinements and make the following changes one by one: I. filter provenances by coverage; II. change provenance granularity to (Extractor, pattern, site, predicate); III. filter provenances by accuracy (here we observe the best results when we set  $\theta = .5$ ); and IV. initialize source accuracy by the gold standard. After the first three changes the algorithm is still unsupervised, which we call POPACCU<sup>+</sup><sub>unsup</sub>; with the fourth change the algorithm becomes semi-supervised, which we call POPACCU+.

Figure 13 shows the calibration curve and the measures for each method, and Figure 15 shows the corresponding PR-curves. The changes altogether reduce the weighted deviation by 13%, and increases the AUC-PR by 12%. We observe that Change I can smoothen the calibration curve a lot. Change II not only improves the calibration, but also increases the percentage of the triples for which we predict probabilities from 91.8% to 99.4%. Change III further improves the results, but very slightly. Change IV also further improves the results, mainly for triples of very high ([.85, 1]) or very low ([0, .15)) predicted probabilities, and smoothes out for triples with predicted probabilities in the range of [.45, .6). However, with the improvements from Changes I-III, the help from Change IV is limited. We note that only applying Change IV can obtain a lower deviation and a higher AUC-PR, as it overfits when we have finegrained provenances; however, the calibration curve is not smooth because of the overfitting (see Figure 12).

Figure 16 shows the distribution of the predicted probabilities for POPACCU+. We observe that most of the triples have very high or very low probabilities: 70% triples are predicted with a probability of lower than 0.1, while 10% triples are predicted with a probability of over 0.9.

#### 4.3.5 Speeding up execution

Finally, we evaluate the choices we have made in speeding up execution. Recall that we sample L = 1M triples for each data item in triple-probability computation and for each provenance in accuracy evaluation. Not applying such sampling would cause out-of-memory errors, while sampling L = 1K triples actually leads to very similar performance measures (Figure 14).

Recall also that we force termination after R = 5 rounds. Figure 14 shows that if we set default accuracy initially for each provenance, the predicted triple probabilities would change a lot from the first round to the second, but stay fairly stable afterwards. If we

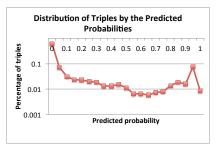


Figure 16: More than 70% of the triples have a very low predicted probability.




Figure 17: Categorization of reasons for the errors by POPACCU+ for a sample of 20 extractions.

initialize provenance accuracy by the gold standard, even the difference from the first two rounds is small. Terminating after R=25 rounds obtains very similar performance measures.

#### 4.4 Error analysis

Although POPACCU+ improves a lot over POPACCU and has reasonably well calibrated curves, there is still a lot of space for improvement. Among the triples that POPACCU+ predicts to be true with a fairly high confidence (predicting a probability above 0.9), the accuracy is 0.94, so there are still quite some false positives. On the other hand, recall that 30% of the extracted triples are correct, but POPACCU+ only predicts a probability over 0.5 for 18% of them, so there are still a lot of false negatives.

To gain insights on how we can further improve knowledge fusion, we next take a closer look at the errors made by POPACCU+. We randomly selected 20 false positives (*i.e.*, triples for which we predict a probability of 1.0 but the gold standard says are false), and 20 false negatives (*i.e.*, triples for which we predict a probability of 0.0 but the gold standard says are true). We manually checked the Webpages from which each triple is extracted and decided the reason for the "mistakes", summarized in Figure 17.

Of the 20 false positives, 8 (40%) are caused by common extraction errors made by one or two extractors on a lot of Webpages: 3 are triple identification errors, 3 are entity linkage errors, and 2 are predicate linkage errors. Of the remaining false positives, 10 (50%) actually are not errors, but are classified as such due to the local closed world assumption. Specifically, for 5 triples POPACCU+ finds additional correct values that were not in *Freebase*; for 3 triples POPACCU+ chooses a more specific (but correct) value (e.g., "*New York City*" is a more specific value than "*USA*"); and for 2 triples POPACCU+ chooses a more general (but correct) value. One false positive is due to *Freebase* having an obviously incorrect value. And finally, one false positive is hard to judge: the extracted value is mentioned on a lot of Webpages but contradicts the value in *Freebase*; both values seem plausible.

There are two major reasons for false negatives. For 13 (65%) triples there are multiple truths for the associated data item; POPACCU+ computes a high probability for only one of them because of its single-truth assumption. For 7 (35%) triples the values are hier-archical; POPACCU+ chooses one value under the single-truth assumption but predicts a low probability for a more specific or a more general value. We note that for some false positives, presumably there can be a false negative if the truth is extracted, since the probabilities for all triples associated with the same data item sum up to 1. None of them appears in our sample though, indicating that the percentage is low.

#### 5. FUTURE DIRECTIONS

Although our experimental results suggest that small modifications to existing DF methods can lead to reasonable results for the

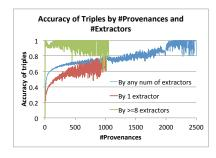


Figure 18: Fixing #provenances, triples from more extractors are more likely to be true.

directions in this section.

KF task, there is still much room for improvement. However, improving the quality will require more radical changes to the basic

#### 1. Distinguishing mistakes from extractors and from sources

assumptions made by DF methods. We sketch some of these future

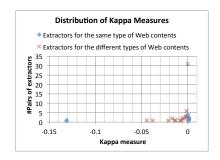
One key assumption that DF techniques make is that a value provided by a large number of data sources is more likely to be true, unless copying exists. This assumption is verified on Deep Web data [20], but breaks on extracted knowledge when we consider an (Extractor, URL) pair (or provenances of different granularities) as a source. Recall that among the 20 randomly selected false positives in our error analysis, 8 of them are genuine errors and they all come from common extraction errors by one or two extractors. POPACCU+ fails to detect such extraction errors when they are prevalent.

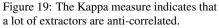
To illustrate this, we plot in Figure 18 the accuracy of triples by the number of provenances. Because of possible common extraction errors, having a lot of provenances is not necessarily a strong signal for correctness: the triples with 100 provenances have an accuracy of only 0.6, and the triples with 1000 provenances have an accuracy of only 0.75. However, for triples with the same number of provenances, those extracted by at least 8 extractors have a much higher accuracy (on average 70% higher) than those extracted by a single extractor. This important signal, unfortunately, is buried when we simply represent the provenance as the cross product of the Web source and the extractor.

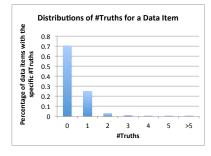
A better approach would be to distinguish mistakes made by extractors and erroneous information provided by Web sources. This would enable us to evaluate the quality of the sources and the quality of the extractors independently. Then, we could identify possible mistakes by the same extractor on many different Web sources. and avoid being biased by a false triple provided by only a couple of sources but extracted by many different extractors.

#### 2. Identifying complex correlations between extractors and between sources

Both ACCU and POPACCU assume independence between data sources. In our adaptations a data source is an (Extractor, URL) pair, so obviously the sources are not independent. Existing DF works have discussed how to detect copying between data sources by finding common mistakes, since independent sources are less likely to make a lot of common mistakes [2, 10, 11, 12, 21]. Such techniques can fall short in KF for two reasons. First and most importantly, we have billions of Web sources, so the proposed techniques that reason about every pair of sources do not scale. Second, for Web sources we have only extracted data instead of knowing the truly provided data, so the proposed models can wrongly consider common extraction errors as evidence of copying.







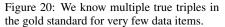


Table 3: The majority of the knowledge triples have non-functional predicates.

Туре	Predicates	Data items	Triples	Accuracy
Functional	28%	24%	32%	0.18
Non-functional	72%	76%	68%	0.25

In addition, for extractors the relationships can be much richer: instead of copying, there can be correlation or anti-correlation. To illustrate such rich relationships, we plot in Figure 19 the distribution of the Kappa measure [15] of every pair of extractors designed for the same type of Web contents (e.g., TXT, DOM) and those for different types of Web contents. The Kappa measure of two sets of extracted triples  $T_1$  and  $T_2$  with respect to the overall set KB is defined as follows.

$$\kappa = \frac{|\mathbf{T}_1 \cap \mathbf{T}_2| \cdot |\mathbf{K}\mathbf{B}| - |\mathbf{T}_1| \cdot |\mathbf{T}_2|}{|\mathbf{K}\mathbf{B}|^2 - |\mathbf{T}_1| \cdot |\mathbf{T}_2|}$$
(1)

The Kappa measure is considered as a more robust measure than merely measuring the intersection, as it takes into account the intersection that can happen even in case of independence. A positive Kappa measure indicates positive correlation; a negative one indicates negative correlation; and one close to 0 indicates independence. Among the 66 pairs of extractors, 53% of them are independent. Five pairs of sources are positively correlated (but the kappa measures are very close to 0), as they apply the same extraction techniques (sometimes only differ in parameter settings) or investigate the same type of Web contents. We observe negative correlation on 40% of the pairs; they are often caused by considering different types of Web contents, but sometimes even extractors on the same type of Web contents can be highly anti-correlated when they apply different techniques. Finally, we point out that since a lot of extractors employ the same entity linkage components, they may make common linkage mistakes, even if the Kappa measure indicates independence or anti-correlation. Finding general correlations has been studied in [28, 29], but again, it is not clear how to scale the reasoning for billions of sources.

We wish to scale up existing methods such that we can reason about copying between Web sources (recall that for one false positive in our error analysis we are not sure if a wrong fact has spread out) and the rich correlations between extractors.

#### 3. Handling non-functional predicates properly

One big limitation of the DF models implemented in this paper is that they all assume predicates being functional; that is, for each data item the probabilities of different triples add up to 1. This assumption is invalid for the majority of the data items in our extracted knowledge: as shown in Table 3, 72% of the predicates are actually non-functional and 76% of the data items have nonfunctional predicates. This assumption is responsible for 65% of the false negatives according to our error analysis.

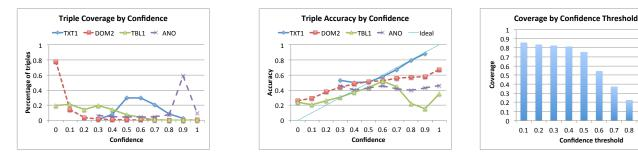


Figure 21: Coverage and accuracy by extraction confidence for four example extractors show big difference among the extractors.

Figure 22: Filtering triples by confidence can significantly drop coverage.

0.9

Despite the invalidity of our assumption, the performance of our methods is not too bad: as shown in Figure 13, when POPACCU+ predicts a probability below 0.1, the real accuracy is 0.2, showing that the functionality assumption does not hurt the results that much. To understand why, we plot in Figure 20 the distribution of the number of truths in the gold standard for each data item. We observe that for 70% of data items, all extracted triples are false; for 25% data items, a single extracted triple is correct; and for only 3% data items are two extracted triples correct. In other words, we do not miss any true triple for 95% of the data items. (We admit that the gold standard may miss true triples because of the local closed world assumption; we discuss that issue below.)

Nevertheless, we should develop methods that can handle functional and non-functional predicates. Zhao et al. [37] proposed a graphical model that can predict truthfulness when there are multiple truths. Instead of reasoning about source accuracy, the model considers *sensitivity* (*i.e.*, recall) and *specificity* of each source when deciding value correctness. An interesting direction for future work is to devise a way to scale up this approach for KF.

An even better approach, inspired by Figure 20, is to learn the degree of functionality for each predicate (*i.e.*, the expected number of values), and to leverage this when performing fusion. For example, most people only have a single spouse, but most actors participate in many movies; thus the spouse predicate is "nearly functional" whereas the acted-in predicate is highly "non-functional".

#### 4. Considering hierarchical value spaces

The current DF implementations treat the objects as categorical values; that is, two object values are considered completely different if they do not match exactly. There are two limitations to this. First, values can be hierarchically structured: for example, North America-USA-CA-San Francisco County-San Francisco forms a chain in the location hierarchy. Because of such value hierarchy, even for data items with functional predicates there can be multiple truths (e.g., the triples (Steve Jobs, birth\_place, USA) and (Steve Jobs, *birth\_place*, *California*) can both be true). Ignoring value hierarchy accounts for 35% of the false negatives in our results. Furthermore, it misses the evidence hidden in the hierarchy. For example, a triple with object CA partially supports that San Francisco is a true object, but does not support NYC as a truth; on the other hand, if several cities in CA are provided as conflicting values for a data item, although we may predict a low probability for each of these cities, we may predict a high probability for CA.

Second, values can be similar to each other; for example, 8849 and 8850 are similar in their numerical value, and the entity referring to *George Bush* and that referring to *George W. Bush* are similar in their representations. A triple with a particular object presumably also partially supports a similar object.

We are not aware of any existing work that considers value hierarchy. Previous works such as [11, 20, 26, 34] have shown that considering value similarity can improve the results; however, they all focus on similarity of values for strings, numbers, etc. We need a strategy that can reason about the hierarchy and similarity of *entities*, where the information is presented by (sometimes wrong) triples in the extracted knowledge.

#### 5. Leveraging confidence of extractions

All of our implemented models assume deterministic data and treat all extracted triples equally. However, for 99.5% of the extracted triples, the extractor provides a confidence indicating how likely the extraction is correct. Note that a confidence is different from a probability in that it may not be calibrated, making it challenging in incorporating them in knowledge fusion.

To illustrate this, we plot in Figure 21 the coverage and the accuracy of the triples by their confidence from four selected extractors. We observe a big difference in the distribution of confidence scores across extractors: some extractors (DOM2 and ANO) tend to assign confidence close to 0 or 1, while some extractors (TXT1) tend to assign confidence close to 0.5. We also observe a big difference in the distribution of accuracy across extractors: some extractors (TXT1 and DOM2) are effective in computing confidence–the accuracy and the confidence are in general correlated; some extractors (TANO) do not give very useful confidence–the accuracy of the triples stays similar when the confidence increases; some extractors (TBL) may be very bad at predicting confidence–the peak of the accuracy occurs when the confidence is medium.

One obvious solution is to filter triples by the confidence; however, as shown in Figure 22, even using a threshold as low as 0.1, we already lose 15% of the extracted triples. Pasternack and Roth [26] considered confidence provided by the sources in fusion, but their usage of confidence is restricted to their Web-link based models. We need a principled way that can incorporate confidence to other types of models and can apply even when confidence assignments from different extractors are of different qualities.

#### 6. Using data from low-coverage sources judiciously

Reliably computing the trustworthiness of data sources requires a sufficient sample size, which is problematic when we start stratifying provenances by extractor, pattern, etc. As we have shown in Figure 11, filtering out provenances with low sample size can significantly improve probability prediction, but this can result in triples without any probability estimate. A more refined approach is called for, perhaps using hierarchical Bayesian analysis to borrow statistical strength from related provenances.

#### 7. Improving the closed world assumption

We used the local closed world assumption when we created the gold standard, which is used in result evaluation and in initializing provenance accuracy in semi-supervised fusion. However, in many cases this assumption is invalid, either because *Freebase* does not

know all of the correct values for a data item with a non-functional predicate, or because Freebase does not know the more specific values for a data item with a functional predicate. As we have seen in our error analysis, 50% of the false positives are actually correct decisions by our models but identified as wrong under the LCWA assumption.

A more creative way is needed to relax this assumption while still being able to produce negatives. One possible solution is to associate a confidence with each ground truth in the gold standard; the confidence can be associated with the functionality of the predicated as we just described. Such a gold standard with uncertainty allows us to give a lower penalty for conflicts with uncertain ground truths. (A related idea is discussed in [31].)

#### 8. Knowledge fusion for an open domain

In this paper we focus on knowledge fusion where the subject and predicate of each triple already exist in a knowledge base such as Freebase. In the future, we also wish to enrich existing knowledge bases by adding new entities, predicates, and types. Discovering new entities can be considered as applying reconciliation on extracted triples; discovering new predicates have been studied in [18]. This process introduces even more types of noise that knowledge fusion needs to be aware of, such as triples that are about the same new entity but fail to be merged, new predicates that might be duplicates of existing ones, and new predicates that are associated with wrong entity types for the subject and object.

#### **CONCLUSIONS** 6.

In this paper we studied how far we can go in applying data fusion techniques to solve the much harder problem of knowledge fusion. We carefully selected and adapted three existing DF techniques, improved them with a series of refinements, and analyzed their performance on the 1.6B unique knowledge triples we have extracted using 12 extractors from 1B+ data sources. Although we show that the existing DF techniques work quite well for solving the KF problem, we also discuss in detail their inherent limitations, and we point out new directions for the research community to improve data fusion techniques to make them more suitable for knowledge fusion.

#### ACKNOWLEDGEMENTS 7.

We thank Fernando Pereira, Divesh Srivastava, and Amar Subramanya for constructive suggestions that helped us improve this paper. We also thank Anish Das Sarma, Alon Halevy, Kevin Lerman, Abhijit Mahabal, and Oksana Yakhnenko for help with the extraction pipeline.

- 8. REFERENCES [1] Z. Bellahsene, A. Bonifati, and E. Rahm. Schema Matching and Mapping. Springer, 2011.
- [2] L. Blanco, V. Crescenzi, P. Merialdo, and P. Papotti. Probabilistic models to reconcile complex data from inaccurate data sources. In CAiSE, 2010.
- [3] J. Bleiholder and F. Naumann. Data fusion. ACM Computing Surveys, 41(1):1-41, 2008.
- [4] K. Bollacker, C. Evans, P. Paritosh, T. Sturge, and J. Taylor. Freebase: a collaboratively created graph database for structuring human knowledge. In SIGMOD, pages 1247-1250, 2008.
- [5] S. Brin and L. Page. The anatomy of a large-scale hypertextual Web search engine. Computer Networks and ISDN Systems, 30(1-7):107-117,1998.
- [6] M. J. Cafarella, A. Y. Halevy, D. Z. Wang, E. Wu, and Y. Zhang. Webtables: exploring the power of tables on the web. In PVLDB, 2008

- [7] A. Carlson, J. Betteridge, B. Kisiel, B. Settles, E. H. Jr., and T. Mitchell. Toward an architecture for never-ending language learning. In AAAI, 2010.
- [8] N. Dalvi, A. Machanavajjhala, and B. Pang. An analysis of structured data on the web. PVLDB, 5(7):680-691, 2012.
- [9] J. Dean and S. Ghemawat. MapReduce: Simplified data processing on large clusters. In OSDI, pages 137-149, 2004.
- [10] X. L. Dong, L. Berti-Equille, Y. Hu, and D. Srivastava. Global detection of complex copying relationships between sources. PVLDB, 2010.
- [11] X. L. Dong, L. Berti-Equille, and D. Srivastava. Integrating conflicting data: the role of source dependence. PVLDB, 2(1), 2009.
- [12] X. L. Dong, L. Berti-Equille, and D. Srivastava. Truth discovery and copying detection in a dynamic world. PVLDB, 2(1), 2009.
- [13] X. L. Dong and F. Naumann. Data fusion-resolving data conflicts for integration. PVLDB, 2009.
- [14] X. L. Dong, B. Saha, and D. Srivastava. Less is more: Selecting sources wisely for integration. PVLDB, 6(2), 2013.
- [15] J. Fleiss. Statistical methods for rates and proportions. John Wiley and Sons, 1981.
- [16] L. A. Galárraga, C. Teflioudi, K. Hose, and F. Suchanek. Amie: association rule mining under incomplete evidence in ontological knowledge bases. In WWW, pages 413-422, 2013.
- [17] A. Galland, S. Abiteboul, A. Marian, and P. Senellart. Corroborating information from disagreeing views. In WSDM, 2010.
- R. Gupta, A. Halevy, X. Wang, S. E. Whang, and F. Wu. Biperpedia: [18] An ontology for search applications. PVLDB, 7(7), 2014.
- [19] J. M. Kleinberg. Authoritative sources in a hyperlinked environment. In SODA, 1998.
- [20] X. Li, X. L. Dong, K. B. Lyons, W. Meng, and D. Srivastava. Truth finding on the deep web: Is the problem solved? PVLDB, 6(2), 2013.
- [21] X. Liu, X. L. Dong, B. chin Ooi, and D. Srivastava. Online data fusion. PVLDB, 4(12), 2011.
- [22] J. Madhavan, D. Ko, L. Kot, V. Ganapathy, A. Rasmussen, and A. Y. Halevy. Google's deep web crawl. In PVLDB, 2008.
- M. Mintz, S. Bills, R. Snow, and D. Jurafksy. Distant supervision for [23] relation extraction without labeled data. In Prof. Conf. Recent Advances in NLP, 2009.
- [24] F. Niu, C. Zhang, and C. Re. Elementary: Large-scale Knowledge-base Construction via Machine Learning and Statistical Inference. Intl. J. on Semantic Web and Information Systems, 2012.
- [25] J. Pasternack and D. Roth. Knowing what to believe (when you already know something). In COLING, pages 877-885, 2010.
- J. Pasternack and D. Roth. Making better informed trust decisions [26] with generalized fact-finding. In IJCAI, pages 2324-2329, 2011.
- [27] J. Pasternack and D. Roth. Latent credibility analysis. In WWW, 2013.
- [28] R. Pochampally, A. D. Sarma, X. L. Dong, A. Meliou, and D. Srivastava. Fusing data with correlations. In Sigmod, 2014.
- [29] G.-J. Qi, C. Aggarwal, J. Han, and T. Huang. Mining collective intelligence in groups. In WWW, 2013.
- [30] L. Ratinov, D. Roth, D. Downey, and M. Anderson. Local and global algorithms for disambiguation to wikipedia. In NAACL, 2011.
- A. Ritter, L. Zettlemoyer, Mausam, and O. Etzioni. Modeling [31] missing data in distant supervision for information extraction. Trans. Assoc. Comp. Linguistics, 1, 2013.
- [32] F. Suchanek, G. Kasneci, and G. Weikum. YAGO A Core of Semantic Knowledge. In WWW, 2007.
- [33] M. Wick, S. Singh, A. Kobren, and A. McCallum. Assessing confidence of knowledge base content with an experimental study in entity resolution. In AKBC workshop, 2013.
- [34] X. Yin, J. Han, and P. S. Yu. Truth discovery with multiple conflicting information providers on the web. In Proc. of SIGKDD, 2007.
- X. Yin and W. Tan. Semi-supervised truth discovery. In WWW, pages [35] 217-226, 2011.
- [36] B. Zhao and J. Han. A probabilistic model for estimating real-valued truth from conflicting sources. In QDB, 2012.
- [37] B. Zhao, B. I. P. Rubinstein, J. Gemmell, and J. Han. A bayesian approach to discovering truth from conflicting sources for data integration. PVLDB, 5(6):550-561, 2012.