ADP-15-6/T908 DESY 15-018 Edinburgh 2015/01 Liverpool LTH 1034

# The electric dipole moment of the neutron from 2 + 1 flavor lattice QCD

F.-K. Guo<sup>a</sup>, R. Horsley<sup>b</sup>, U.-G. Meißner<sup>a,c</sup>, Y. Nakamura<sup>d</sup>, H. Perlt<sup>e</sup>, P. E. L. Rakow<sup>f</sup>, G. Schierholz<sup>g</sup>, A. Schiller<sup>e</sup> and J. M. Zanotti<sup>h</sup>

<sup>a</sup> Helmholtz Institut für Strahlen- und Kernphysik and Bethe Center for Theoretical Physics, Universität Bonn, 53115 Bonn, Germany

<sup>b</sup> School of Physics and Astronomy, University of Edinburgh, Edinburgh EH9 3FD, United Kingdom

<sup>c</sup> Institute for Advanced Simulation, Institut für Kernphysik and Jülich Center for Hadron Physics, JARA-FAME and JARA-HPC, Forschungszentrum Jülich, 52425 Jülich, Germany

<sup>d</sup> RIKEN Advanced Institute for Computational Science, Kobe, Hyogo 650-0047, Japan

<sup>e</sup> Institut für Theoretische Physik, Universität Leipzig, 04103 Leipzig, Germany

f Theoretical Physics Division, Department of Mathematical Sciences, University of Liverpool, Liverpool L69 3BX, United Kingdom

<sup>g</sup> Deutsches Elektronen-Synchrotron DESY,22603 Hamburg, Germany

<sup>h</sup> CSSM, Department of Physics, University of Adelaide, Adelaide SA 5005, Australia

#### **Abstract**

We compute the electric dipole moment  $d_n$  of the neutron from a fully dynamical simulation of lattice QCD with 2+1 flavors of clover fermions and nonvanishing  $\theta$  term. The latter is rotated into a pseudoscalar density in the fermionic action using the axial anomaly. To make the action real, the vacuum angle  $\theta$  is taken to be purely imaginary. The physical value of  $d_n$  is obtained by analytic continuation. We find  $d_n = -3.9(2)(9) \times 10^{-16} \theta e$  cm, which, when combined with the experimental limit on  $d_n$ , leads to the upper bound  $|\theta| \lesssim 7.4 \times 10^{-11}$ .

#### 1 Introduction

The electric dipole moment  $d_n$  of the neutron provides a unique and sensitive probe to physics beyond the Standard Model. It has played an important part over many decades in shaping and constraining numerous models of CP violation. While the CP violation observed in K and B meson decays can be accounted for by the phase of the CKM matrix, the baryon asymmetry of the universe cannot be described by this phase alone, suggesting that there are additional sources of CP violation awaiting discovery.

QCD allows for CP-violating effects that propagate into the hadronic sector via the so-called  $\theta$  term  $S_{\theta}$  in the action,

$$S = S_0 + S_\theta, \quad S_\theta = i\theta Q, \tag{1}$$

where (in lattice notation)

$$Q = -\frac{1}{64\pi^2} \,\epsilon_{\mu\nu\rho\sigma} \,a^4 \sum_{r} F^a_{\mu\nu} F^a_{\rho\sigma} \in \mathbb{Z}$$
 (2)

is the topological charge, and  $S_0$  is the standard CP-preserving QCD action. Thus, there is the possibility of strong CP violation arising from a nonvanishing vacuum angle  $\theta$ . In a wide class of GUTs the diagrams that generate a high baryon to photon asymmetry contribute to the renormalization of  $\theta$ , and hence to the electric dipole moment of the neutron. With the increasingly precise experimental efforts to observe the electric dipole moment [1, 2, 3], it is important to have a rigorous calculation directly from QCD.

It is practically impossible to perform Monte Carlo simulations with the action (1) in four dimensions for any sensible definition of the topological charge and any angle  $|\theta| > 0$ . Absorbing the  $\theta$  term into the observable [4, 5] is not a viable alternative, as  $\langle Q^2 \rangle$  is found not to vanish if one of the quark masses is taken to zero at present values of the coupling. In Fig. 1 we show the

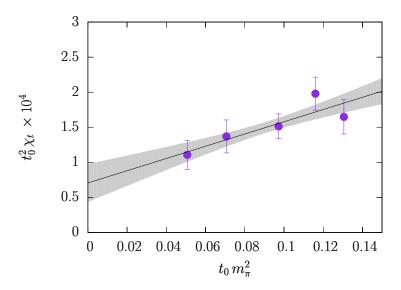


Figure 1: The topological susceptibility on the SU(3) symmetric line  $m_u = m_d = m_s$  as a function of  $m_{\pi}^2$  in units of  $t_0$ .

topological susceptibility  $\chi_t = \langle Q^2 \rangle / V$  on  $32^3 \times 64$  lattices taken from [6] at spacing a = 0.074 fm. The charge Q has been computed from the Wilson flow [7] at flow time  $t_0$ . Similar results have been reported in [8]. As a result,  $d_n$  will not vanish in the limit of zero quark mass either, except perhaps for chiral fermions. Exactly that was found in [9]. This precludes a meaningful extrapolation of  $d_n$  to the physical point. There are indications that the situation will improve for lattice spacings  $a \leq 0.04$  fm only [8].

It so happens that the  $\theta$  term can be chirally rotated into the fermionic part of the action, making use of the axial anomaly [10]. The outcome of that is

$$S_{\theta} = -\frac{i}{3} \theta \, \hat{m} \, a^4 \sum_{r} \left( \bar{u} \gamma_5 u + \bar{d} \gamma_5 d + \bar{s} \gamma_5 s \right), \quad \hat{m}^{-1} = \frac{1}{3} \left( m_u^{-1} + m_d^{-1} + m_s^{-1} \right)$$
(3)

for three quark flavors with nondegenerate masses. This action lends itself to numerical simulations for imaginary values of  $\theta$  [11]. As we are mainly interested in small values of  $\theta$ , the results can be analytically continued to real numbers without difficulties, assuming that the theory is analytic in the vicinity of  $\theta = 0$ .

In this paper we present an entirely dynamical calculation of the electric dipole moment of the neutron on the lattice. This is a challenging task. As  $d_n$  quickly diminishes towards physical quark masses, the angle  $\theta$  has to be chosen increasingly larger to compensate for that. This in turn leads to a substantial increase of zero modes, which slows down the simulations substantially and eventually will result in exceptional configurations [12].

#### 2 The simulation

We follow [13, 6] and start from the SU(3) flavor symmetric point  $m_u = m_d = m_s \equiv m_0$ , where  $m_{\pi} = m_K$ . Our strategy has been to keep the singlet quark mass  $\bar{m} = (m_u + m_d + m_s)/3$  fixed at its physical value, while  $\delta m_q = m_q - \bar{m}$  is varied. As we move from the symmetric point to the physical point along the path  $\bar{m} = \text{constant}$ , the s quark becomes heavier, while the u and d quarks become lighter. These two effects tend to cancel in any flavor singlet quantity, such as the topological susceptibility  $\chi_t = \langle Q^2 \rangle / V$ . The cancellation is perfect at the symmetric point [6].

We assume u and d quarks to be mass degenerate, writing  $m_{\ell} = m_u = m_d$ . The vacuum angle is taken purely imaginary,

$$\theta = i\,\bar{\theta}\,. \tag{4}$$

This leads us to consider the action

$$S_{\theta} = \bar{\theta} \frac{m_{\ell} m_s}{2m_s + m_{\ell}} a^4 \sum_{x} \left( \bar{u} \gamma_5 u + \bar{d} \gamma_5 d + \bar{s} \gamma_5 s \right), \tag{5}$$

which is real and vanishes at  $m_{\ell} = 0$  as well as  $m_s = 0$ .

Our fermion action has single level stout smearing for the hopping terms together with unsmeared links for the clover term. With the (tree level) Symanzik improved gluon action this constitutes the Stout Link Non-perturbative Clover or SLiNC action [14]. To cancel O(a) terms the clover coefficient  $c_{SW}$  has been computed nonperturbatively. For each flavor the fermion

#	$\kappa_\ell$	$K_S$	$am_{\pi}$	$am_K$	$am_N$	λ
			` /	` '	0.4673(27)	
					0.4673(27)	
3	0.12104	0.12062	0.1349(5)	0.1897(4)	0.4267(50)	0.003
4	0.12104	0.12062	0.1349(5)	0.1897(4)	0.4267(50)	0.005

Table 1: The simulation parameters with  $\bar{m} = \text{constant}$ . The hadron masses refer to  $\lambda = 0$ .

action to be simulated reads

$$S^{q} = S_{0}^{q} + S_{\theta}^{q} = a^{4} \sum_{x} \bar{q} \left( D - \frac{1}{4} c_{SW} \sigma_{\mu\nu} F_{\mu\nu} + m_{q} + \frac{\lambda}{2a} \gamma_{5} \right) q, \qquad (6)$$

where *D* is the Wilson Dirac operator and

$$\lambda = \bar{\theta} \, 2a \, \frac{m_\ell \, m_s}{2m_s + m_\ell} \,. \tag{7}$$

The extra term in the action (6) can be treated in a similar way as we treat disconnected diagrams in calculations of singlet hadron matrix elements and renormalization factors [15, 16]. We use BQCD [17] to update the gauge fields. The calculations are done on  $24^3 \times 48$  lattices at  $\beta = 5.50$ . At this coupling the lattice spacing was found to be a = 0.074(2) fm [18], using the center of mass of the nucleon octet to set the scale. The parameters of the simulations are listed in Table 1. Each ensemble consists of O(2000) trajectories. The quark masses on the  $\bar{m} = \text{constant}$  line are given by  $m_q = 1/2\kappa_q - 1/2\kappa_{0,c}$  with  $\kappa_{0,c} = 0.12110$  [6].

We expect our ensembles to carry nonvanishing topological charge,  $\langle Q \rangle \propto -\bar{\theta} \langle Q^2 \rangle_c$ , with  $\langle Q^2 \rangle_c = \langle Q^2 \rangle - \langle Q \rangle^2 \propto \hat{m}$  [19]. In Fig. 2 we show the charge histogram for ensemble 4, together with a Gaussian fit. As before, the topological charge has been computed from the Wilson flow at flow time  $t_0$  [7]. Evidently, Q peaks at negative values. In Fig. 3 we show  $\langle Q \rangle$  as a function of  $\bar{\theta}$  for both sets of quark masses, together with linear plus cubic fits. We find the slopes of the individual curves to be approximately proportional to  $\hat{m}$ , as expected.

### 3 The evaluation

At nonvanishing vacuum angle  $\theta$  the nucleon matrix element of the electromagnetic current reads in Euclidean space

$$\langle p', s'|J_{\mu}|p, s\rangle = \bar{u}_{\theta}(\vec{p}', s') \mathcal{J}_{\mu} u_{\theta}(\vec{p}, s), \qquad (8)$$

where

$$\mathcal{J}_{\mu} = \gamma_{\mu} F_{1}^{\theta}(q^{2}) + \sigma_{\mu\nu} q_{\nu} \frac{F_{2}^{\theta}(q^{2})}{2m_{N}^{\theta}} + (\gamma q \, q_{\mu} - \gamma_{\mu} \, q^{2}) \, \gamma_{5} \, F_{A}^{\theta}(q^{2}) + \sigma_{\mu\nu} q_{\nu} \, \gamma_{5} \frac{F_{3}^{\theta}(q^{2})}{2m_{N}^{\theta}} \tag{9}$$

and q = p' - p,  $q^2 = (\vec{p}' - \vec{p})^2 - (E^{\theta'} - E^{\theta})^2$ . In the  $\theta$  vacuum the Dirac spinors pick up a phase [20],

$$u_{\theta}(\vec{p}, s) = e^{i\alpha(\theta)\gamma_5} u(\vec{p}, s),$$
  

$$\bar{u}_{\theta}(\vec{p}, s) = \bar{u}(\vec{p}, s) e^{i\alpha(\theta)\gamma_5},$$
(10)

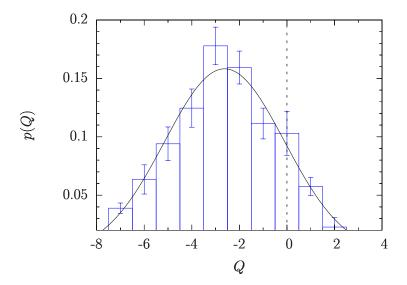


Figure 2: The topological charge distribution p(Q) (with  $\sum_{Q} p(Q) = 1$ ) of ensemble 4 at  $\kappa_{\ell} = 0.12104$ ,  $\kappa_{s} = 0.12062$  and  $\lambda = 0.005$ , together with a Gaussian fit.

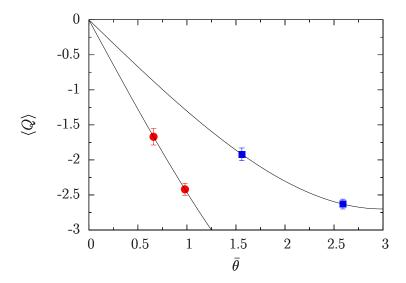


Figure 3: The average charge  $\langle Q \rangle$  as a function of  $\theta$  for ensembles 1 and 2 ( $\bullet$ ) and ensembles 3 and 4 ( $\bullet$ ), together with linear plus cubic fits.

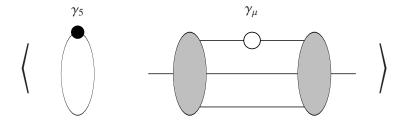


Figure 4: Disconnected insertion of the pseudoscalar density to lowest order. Gluon lines are omitted.

so that

$$\sum_{s} u_{\theta}(\vec{p}, s) \, \bar{u}_{\theta}(\vec{p}, s) = e^{i\alpha(\theta)\gamma_{5}} \left( \frac{-i\gamma p + m_{N}^{\theta}}{2E_{N}^{\theta}} \right) e^{i\alpha(\theta)\gamma_{5}}$$
(11)

with  $\gamma p = \vec{\gamma} \vec{p} + iE\gamma_4$ . The electric dipole moment is given by

$$d_n = \frac{e F_3^{\theta}(0)}{2m_N^{\theta}} \,. \tag{12}$$

The topological  $\theta$  term (1) polarizes the vacuum. Diagrammatically it solely contributes to internal gluon lines. Similarly, the flavor-singlet pseudoscalar density in (5) and (6) interacts with the nucleon through quark-line disconnected diagrams only [21, 22]. This is sketched in Fig. 4. Consequently, the quark propagators in the nucleon matrix element (8) are computed with the action  $S_0^q$ , neglecting the  $S_\theta^q$  term.

We denote the two-point function of a nucleon of momentum  $\vec{p}$  in the  $\theta$  vacuum by  $G_{NN}^{\theta}(t, \vec{p})$ . The phase factor  $\alpha$  is obtained from the ratio of two-point functions

$$\operatorname{Tr}\left[G_{NN}^{\theta}(t;0)\Gamma_{4}\right] = \frac{1+\cos 2\alpha(\theta)}{2} \frac{1}{2} |Z_{N}|^{2} e^{-m_{N}^{\theta}t},$$

$$\operatorname{Tr}\left[G_{NN}^{\theta}(t;0)\Gamma_{4}\gamma_{5}\right] = i \frac{\sin 2\alpha(\theta)}{2} \frac{1}{2} |Z_{N}|^{2} e^{-m_{N}^{\theta}t},$$
(13)

where  $\Gamma_4 = (1 + \gamma_4)/2$ . Equation (13) defines  $m_N^{\theta}$ , the nucleon mass for the action (6), and  $Z_N$ . The form factor  $F_3(q^2)$  can be extracted from the ratio of three-point and two-point functions, generalizing the methods developed in [23]

$$R_{\mu}(t',t;\vec{p}',\vec{p}) = \frac{G_{NJ_{\mu}N}^{\theta\Gamma}(t',t;\vec{p}',\vec{p})}{\operatorname{Tr}\left[G_{NN}^{\theta}(t';\vec{p}')\Gamma_{4}\right]} \times \left\{ \frac{\operatorname{Tr}\left[G_{NN}^{\theta}(t;\vec{p}')\Gamma_{4}\right]\operatorname{Tr}\left[G_{NN}^{\theta}(t';\vec{p}')\Gamma_{4}\right]\operatorname{Tr}\left[G_{NN}^{\theta}(t'-t;\vec{p})\Gamma_{4}\right]}{\operatorname{Tr}\left[G_{NN}^{\theta}(t;\vec{p})\Gamma_{4}\right]\operatorname{Tr}\left[G_{NN}^{\theta}(t';\vec{p})\Gamma_{4}\right]\operatorname{Tr}\left[G_{NN}^{\theta}(t'-t;\vec{p}')\Gamma_{4}\right]} \right\}^{1/2}$$

$$= \sqrt{\frac{E^{\theta'}E^{\theta}}{(E^{\theta'}+m_{N}^{\theta})(E^{\theta}+m_{N}^{\theta})}} F(\Gamma, \mathcal{J}_{\mu}),$$

$$(14)$$

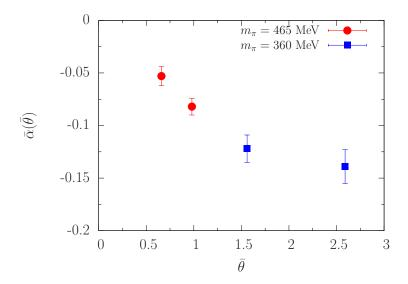


Figure 5: The phase factor  $\bar{\alpha}(\bar{\theta})$  as a function of  $\bar{\theta}$  for our two sets of quark masses.

where  $G_{NJ_{\mu}N}^{\theta\Gamma}(t',t;\vec{p}',\vec{p})$  is the three-point function, with t' being the time location of the nucleon sink and t the time location of the current insertion, and the function  $F(\Gamma,\mathcal{J}_u)$  is

$$F(\Gamma, \mathcal{J}_{\mu}) = \frac{1}{4} \operatorname{Tr} \Gamma \left[ e^{i\alpha(\theta)\gamma_5} \frac{E^{\theta'}\gamma_4 - i\vec{\gamma}\vec{p}' + m_N^{\theta}}{E^{\theta'}} e^{i\alpha(\theta)\gamma_5} \right] \mathcal{J}_{\mu} \left[ e^{i\alpha(\theta)\gamma_5} \frac{E^{\theta}\gamma_4 - i\vec{\gamma}\vec{p} + m_N^{\theta}}{E^{\theta}} e^{i\alpha(\theta)\gamma_5} \right]$$
(15)

with  $\mathcal{J}_{\mu}$  given in (9). The three-point functions are calculated for various choices of nucleon polarization,  $\Gamma = \Gamma_4$ ,  $i\Gamma_4\gamma_5\gamma_1$ ,  $i\Gamma_4\gamma_5\gamma_2$  and  $i\Gamma_4\gamma_5\gamma_3$ . For  $J_{\mu}$  we take the local vector current  $\bar{q}\gamma_{\mu}q$ .

### 4 Results

In physical units, the pion and kaon masses are <sup>1</sup>

To a good approximation  $2m_K^2 + m_\pi^2 = \text{constant}$ , in accord with the leading order chiral expansion  $2m_K^2 + m_\pi^2 = 6 B_0 \bar{m}$ .

At imaginary values of  $\theta$ , both  $\alpha(\theta)$  and  $F_3^{\theta}$  are imaginary. Thus, we can write

$$\alpha(\theta) = i\,\bar{\alpha}(\bar{\theta})\,, \quad F_3^{\theta} = i\,\bar{F}_3^{\bar{\theta}}\,.$$
 (17)

In Fig. 5 we show the results for the phase factor  $\bar{\alpha}(\bar{\theta})$ , and in Fig. 6 we show the form factor  $\bar{F}_3^{\bar{\theta},n}$ 

<sup>&</sup>lt;sup>1</sup>It is to be noted that the pseudoscalar mass at our flavor symmetric point are somewhat larger than the physical value  $\sqrt{(m_{K^0}^2 + m_{K^+}^2 + m_{\pi^+}^2)/3} = 413 \,\text{MeV}.$ 

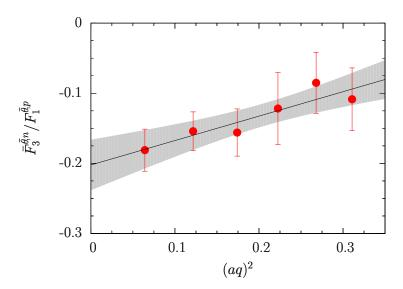


Figure 6: The ratio of form factors  $\bar{F}_3^{\bar{\theta},n}/F_1^{\bar{\theta},p}$  for  $\kappa_\ell=\kappa_s=0.12090$  and  $\lambda=0.005$ .

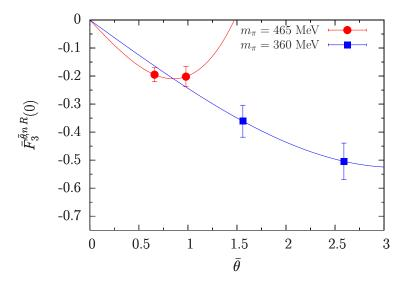


Figure 7: The renormalized form factor  $\bar{F}_3^{\bar{\theta},n\,R}(0)$  as a function of  $\bar{\theta}$ , together with a linear plus cubic extrapolation,  $\bar{F}_3^{\bar{\theta},n\,R}(0) = A\,\bar{\theta} + B\,\bar{\theta}^3$ , to  $\bar{\theta} = 0$ .

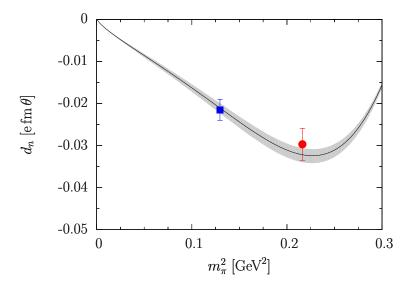


Figure 8: The dipole moment of the neutron extrapolated to the physical point along the path  $\bar{m} = \text{constant}$ .

of the neutron divided by  $F_1^{\bar{\theta},p}$  of the proton for ensemble 2. If the radii of the two form factors are close to one another, the  $q^2$  dependence is largely cancelled out in the ratio. Indeed, the ratio shows only a mild  $q^2$  dependence and thus may be extrapolated linearly to  $q^2=0$ . The extrapolated value is the renormalized form factor  $\bar{F}_3^{\bar{\theta},n}{}^R(0)$ , using the fact that  $\bar{F}_1^{\bar{\theta},p}{}^R(0)=1$ , from which we obtain the electric dipole moment (12). In Fig. 7 we show our results for  $\bar{F}_3^{\bar{\theta},n}{}^R(0)$  as a function of  $\bar{\theta}$  for our two sets of quark masses. It should be noted that the actual expansion parameter is  $\lambda$ , given in (7), which is a very small number.

Ultimately, we are only interested in  $\bar{F}_3^{\bar{\theta}}(0)$  (we drop the superscripts n, R on  $F_3$  from now on) at very small values of  $\bar{\theta}$ . Even so, we do not have sufficient data to constrain the extrapolation of  $\bar{F}_3^{\bar{\theta}}(0)$  to  $\bar{\theta}=0$ . This will result in a systematic error. To estimate the error, we have employed a linear plus cubic fit,  $A\bar{\theta}+B\bar{\theta}^3$ , a Padé fit,  $A\bar{\theta}/(1+B\bar{\theta}^2)$ , allowing for corrections of  $O(\bar{\theta}^5)$  and higher, as well as a linear fit,  $A\bar{\theta}$ , to the lowest  $\bar{\theta}$  point each. We identify the central value of A with the derivative of  $\bar{F}_3^{\bar{\theta}}(0)$  at  $\bar{\theta}=0$ ,  $\bar{F}_3^{(1)}(0)$ . The coefficient A of the linear plus cubic fit shown in Fig. 7 turns out to be close to the central value. The error of  $\bar{F}_3^{(1)}(0)$  is estimated to be the largest deviation of A from the central value. After continuing  $\theta$  and  $F_3^{\theta}(0)$  back to real values, we finally obtain, writing  $d_n=e\,F_3^{(1)}(0)\,\theta/2m_N$ ,

$$\begin{array}{c|cccc}
m_{\pi} [\text{MeV}] & m_{K} [\text{MeV}] & d_{n} [\text{e fm } \theta] \\
\hline
465(13) & 465(13) & -0.0297(38) \\
360(10) & 505(14) & -0.0215(25)
\end{array} \tag{18}$$

To extrapolate (18) to the physical point, we make use of the analytic expressions derived from covariant  $U(3)_L \times U(3)_R$  baryon chiral perturbation theory in [24] to NLO, with the additional constraint  $2m_K^2 + m_\pi^2 = \text{constant} \propto \bar{m}$ . This basically involves one free low-energy constant,  $w_a(\mu)$ , only. A fit to the lattice data gives  $w_a(\mu = 1 \text{ GeV}) = 0.04(1) \text{ GeV}^{-1}$ . The result of the fit is shown in Fig. 8. Note that  $d_n$  vanishes at  $2m_K^2 - m_\pi^2 = 0$  due to the constraint  $\bar{m} = \text{constant}$ . At

the physical point this finally leads to

$$d_n = -0.0039(2)(9) [e \operatorname{fm} \theta]. \tag{19}$$

The first error is purely statistical. The second error is a conservative estimate of NNLO effects. It covers the naive result from a polynomial extrapolation,  $d_n = -0.0043$  [ $e \text{ fm } \theta$ ].

Our result (19) translates into constraints on CP violating contributions to the action at the quark and gluon level. The current experimental bound on the electric dipole moment of the neutron is [25]  $|d_N^n| \le 2.9 \times 10^{-13}$  [e fm]. Combining this bound with (19), we arrive at the upper bound on  $\theta$ ,

$$|\theta| \lesssim 7.4 \times 10^{-11}$$
. (20)

#### 5 Conclusions

It should be noted that in this exploratory work we have not included contributions from disconnected insertions of the electromagnetic current. However, since these contributions vanish exactly at the flavor symmetric point, we do not expect them to have a significant effect to our conclusions. It remains to be seen how big they are at the physical point.

The vacuum angle  $\theta$  renormalizes as  $\theta^R = (Z_S^S/Z_P)\theta$ , where  $Z_S^S$  and  $Z_P$  are the renormalization constants of the flavor-singlet scalar density and the pseudoscalar density, respectively. In the continuum  $Z_S^S/Z_P = 1$ . A caveat of our calculations is that clover fermions, though O(a) improved, break chiral symmetry at finite lattice spacings. On our present lattices  $Z_S^S/Z_P = 0.8 - 0.9$  [26, 6, 16], which might imply a systematic error of O(10%).

To sum up, we have successfully computed the electric dipole moment of the neutron  $d_n$  from simulations of 2+1 flavor lattice QCD at imaginary vacuum angle  $\theta$ , using the axial anomaly to rotate the topological charge density into a flavor singlet pseudoscalar density in the fermionic action. Only disconnected insertions of the pseudoscalar density contribute to the dipole moment, which required the generation of new gauge field ensembles with the modified action (6). Clearly, our results will have to be substantiated by simulations on larger lattices, at smaller pion masses and smaller lattice spacings, as well as for a wider range of  $\lambda$  parameters. This is a challenging task, which we hope to report on in due course.

# Acknowledgements

This work has been partly supported by DFG, Grant Schi 422/9-1, the Australian Research Council, Grants FT100100005 and DP140103067, DFG and NSFC through the Sino-German CRC 110, and NSFC, Grant 11165005. The numerical calculations were carried out on the Blue-GeneQ at FZ Jülich, Germany and on the Blue-GeneQ at EPCC Edinburgh, UK using DIRAC 2 resources.

## References

[1] P. G. Harris, arXiv:0709.3100 [hep-ex].

- [2] S. K. Lamoreaux and R. Golub, J. Phys. G 36 (2009) 104002.
- [3] J. L. Hewett *et al.*, arXiv:1205.2671 [hep-ex].
- [4] F. Berruto, T. Blum, K. Orginos and A. Soni, Phys. Rev. D **73** (2006) 054509 [hep-lat/0512004].
- [5] E. Shintani, S. Aoki and Y. Kuramashi, Phys. Rev. D **78** (2008) 014503 [arXiv:0803.0797 [hep-lat]].
- [6] W. Bietenholz, V. Bornyakov, M. Göckeler, R. Horsley, W. G. Lockhart, Y. Nakamura, H. Perlt and D. Pleiter, P. E. L. Rakow, G. Schierholz, A. Schiller, T. Streuer, H. Stüben, F. Winter and J. M. Zanotti, Phys. Rev. D 84 (2011) 054509 [arXiv:1102.5300 [hep-lat]].
- [7] M. Lüscher, JHEP **1008** (2010) 071 [Erratum-ibid. **1403** (2014) 092] [arXiv:1006.4518 [hep-lat]].
- [8] M. Bruno, S. Schaefer and R. Sommer, JHEP **1408** (2014) 150 [arXiv:1406.5363 [hep-lat]].
- [9] E. Shintani, T. Blum and T. Izubuchi, PoS ConfinementX (2012) 348.
- [10] V. Baluni, Phys. Rev. D **19** (1979) 2227.
- [11] R. Horsley, T. Izubuchi, Y. Nakamura, D. Pleiter, P. E. L. Rakow, G. Schierholz and J. Zanotti, arXiv:0808.1428 [hep-lat].
- [12] G. Schierholz, M. Göckeler, A. Hoferichter, R. Horsley, D. Pleiter, P. E. L. Rakow and P. Stephenson, Nucl. Phys. Proc. Suppl. **73** (1999) 889 [hep-lat/9809165].
- [13] W. Bietenholz, V. Bornyakov, N. Cundy, M. Göckeler, R. Horsley, A. D. Kennedy, W. G. Lockhart and Y. Nakamura, H. Perlt, D. Pleiter, P. E. L. Rakow, A. Schäfer, G. Schierholz, A. Schiller, H. Stüben and J. M. Zanotti, Phys. Lett. B 690 (2010) 436 [arXiv:1003.1114 [hep-lat]].
- [14] N. Cundy, M. Göckeler, R. Horsley, T. Kaltenbrunner, A. D. Kennedy, Y. Nakamura, H. Perlt and D. Pleiter, P. E. L. Rakow, A. Schäfer, G. Schierholz, A. Schiller, H. Stüben and J. M. Zanotti, Phys. Rev. D **79** (2009) 094507 [arXiv:0901.3302 [hep-lat]].
- [15] A. J. Chambers, R. Horsley, Y. Nakamura, H. Perlt, D. Pleiter, P. E. L. Rakow, G. Schierholz, A. Schiller, H. Stüben, R. D. Young and J. M. Zanotti, Phys. Rev. D **90** (2014) 1, 014510 [arXiv:1405.3019 [hep-lat]].
- [16] A. J. Chambers, R. Horsley, Y. Nakamura, H. Perlt, P. E. L. Rakow, G. Schierholz, A. Schiller and J. M. Zanotti, Phys. Lett. B **740** (2015) 30 [arXiv:1410.3078 [hep-lat]].
- [17] Y. Nakamura and H. Stüben, PoS LATTICE **2010** (2010) 040 [arXiv:1011.0199 [hep-lat]].
- [18] R. Horsley, J. Najjar, Y. Nakamura, H. Perlt, D. Pleiter, P. E. L. Rakow, G. Schierholz, A. Schiller, H. Stüben and J. M. Zanotti, PoS LATTICE 2013 (2014) 249 [arXiv:1311.5010 [hep-lat]].

- [19] H. Leutwyler and A. V. Smilga, Phys. Rev. D 46 (1992) 5607.
- [20] E. Shintani, S. Aoki, N. Ishizuka, K. Kanaya, Y. Kikukawa, Y. Kuramashi, M. Okawa, Y. Taniguchi, A. Ukawa and T. Yoshié, Phys. Rev. D **72** (2005) 014504 [hep-lat/0505022].
- [21] S. Aoki, A. Gocksch, A. V. Manohar and S. R. Sharpe, Phys. Rev. Lett. 65 (1990) 1092.
- [22] D. Guadagnoli, V. Lubicz, G. Martinelli and S. Simula, JHEP **0304** (2003) 019 [hep-lat/0210044].
- [23] S. Capitani, M. Göckeler, R. Horsley, B. Klaus, H. Oelrich, H. Perlt, D. Petters and D. Pleiter, P. E. L. Rakow, G. Schierholz, A. Schiller and P. Stephenson, Nucl. Phys. Proc. Suppl. 73 (1999) 294 [hep-lat/9809172].
- [24] F. K. Guo and U. G. Meissner, JHEP **1212** (2012) 097 [arXiv:1210.5887 [hep-ph]].
- [25] C. A. Baker *et al.*, Phys. Rev. Lett. **97** (2006) 131801 [arXiv:hep-ex/0602020];
  C. A. Baker *et al.*, Phys. Rev. Lett. **98** (2007) 149102 [arXiv:0704.1354 [hep-ex]].
- [26] M. Constantinou, R. Horsley, H. Panagopoulos, H. Perlt, P. E. L. Rakow, G. Schierholz, A. Schiller and J. M. Zanotti, Phys. Rev. D 91 (2015) 1, 014502 [arXiv:1408.6047 [hep-lat]].