# Joint Optimization of Radio and Computational Resources for Multicell Mobile-Edge Computing

Stefania Sardellitti, Gesualdo Scutari, and Sergio Barbarossa

Abstract-Migrating computational intensive tasks from mobile devices to more resourceful cloud servers is a promising technique to increase the computational capacity of mobile devices while saving their battery energy. In this paper, we consider a MIMO multicell system where multiple mobile users (MUs) ask for computation offloading to a common cloud server. We formulate the offloading problem as the joint optimization of the radio resources-the transmit precoding matrices of the MUs-and the computational resources-the CPU cycles/second assigned by the cloud to each MU-in order to minimize the overall users' energy consumption, while meeting latency constraints. The resulting optimization problem is nonconvex (in the objective function and constraints). Nevertheless, in the single-user case, we are able to express the global optimal solution in closed form. In the more challenging multiuser scenario, we propose an iterative algorithm, based on a novel successive convex approximation technique, converging to a local optimal solution of the original nonconvex problem. Then, we reformulate the algorithm in a distributed and parallel implementation across the radio access points, requiring only a limited coordination/signaling with the cloud. Numerical results show that the proposed schemes outperform disjoint optimization algorithms.

*Index Terms*—Mobile cloud computing, computation offloading, energy minimization, resources allocation, small cells.

# I. INTRODUCTION

Mobile terminals, such as smartphones, tablets and netbooks, are increasingly penetrating into our everyday lives as convenient tools for communication, entertainment, business, social networking, news, etc. Current predictions foresee a doubling of mobile data traffic every year. However such a growth in mobile wireless traffic is not matched with an equally fast improvement on mobile handsets' batteries, as testified in [3]. The limited battery lifetime is then going to represent the stumbling block to the deployment of computation-intensive applications for mobile devices. At the same time, in the Internet-of-Things (IoT) paradigm, a myriad of heterogeneous devices, with a wide range of computational capabilities, are going to be interconnected. For many of them, the local computation resources are insufficient to run sophisticated applications. In all these cases, a possible strategy to overcome the above energy/computation bottleneck consists in enabling resource-constrained mobile devices to offload their most energy-consuming tasks to nearby more resourceful servers. This strategy has a long history and is reported in the literature under different names, such as *cyber foraging* 

G. Scutari is with the Dept. of Electrical Engineering, State University of New York at Buffalo, Buffalo, USA. Email: gesualdo@buffalo.edu.

The work of Barbarossa and Sardellitti was supported by the European Community 7th Framework Programme Project ICT-TROPIC, under grant nr. 318784. The work of Scutari was supported by the USA NSF under Grants CMS 1218717 and CAREER Award No. 1254739. Part of this work was presented at IEEE SPAWC 2014 [1] and at IEEE CloudNet 2014 [2].

[4], or computation offloading [5]. In recent years, cloud computing (CC) has provided a strong impulse to computation offloading through virtualization, which decouples the application environment from the underlying hardware resources and thus enables an efficient usage of available computing resources. In particular, Mobile Cloud Computing (MCC) [6] makes possible for mobile users to access cloud resources, such as infrastructures, platforms, and software, on-demand. Several works addressed mobile computation offloading, such as [7]-[16]. Recent surveys are [6], [17], and [18]. Some works addressed the problem of program partitioning and offloading the most demanding program tasks, as e.g. in [7]–[10]. Specific examples of mobile computation offloading techniques are: MAUI [19], ThinkAir [20], and Phone2Cloud [21]. The trade-off between the energy spent for computation and communication was studied in [12]-[14], [22]. A dynamic formulation of computation offloading was proposed in [15]. These works optimized offloading strategies, assuming a given radio access, and concentrated on single-user scenarios. In [23], it was proposed a *joint* optimization of radio and computational resources, for the single user case. The joint optimization was then extended to the multiuser case in [24]; see also [25] for a recent survey on joint optimization for computation offloading in a 5G perspective. The optimal joint allocation of radio and computing resources in [24], [25] was assumed to be managed in a centralized way in the cloud. A decentralized solution, based on a game-theoretic formulation of the problem, was recently proposed in [26], [11]. In current cellular networks, the major obstacles limiting an effective deployment of MCC strategies: i) the energy spent by mobile terminals, especially cell edge users, for radio access; and ii) the latency experienced in reaching the (remote) cloud server through a wide area network (WAN). Indeed, in macro-cellular systems, the transmit power necessary for cell edge users to access a remote base station might null all potential benefits coming from offloading. Moreover, in many real-time mobile applications (e.g., online games, speech recognition, Facetime) the user Quality of Experience (QoE) is strongly affected by the system response time. Since controlling latency over a WAN might be very difficult, in many circumstances the QoE associated to MCC could be poor.

1

A possible way to tackle these challenges is to bring *both* radio access and computational resources closer to MUs. This idea was suggested in [17], [27], with the introduction of *cloudlets*, providing proximity radio access to fixed servers through Wi-Fi. However, the lack of available fixed servers could limit the applicability of cloudlets. The European project TROPIC [28] suggested to endow small cell LTE base stations with, albeit limited, cloud functionalities. In this way, one can exploit the potential dense deployment of small cell base stations to facilitate proximity access to computing resources and have advantages over Wi-Fi access in terms of Quality-

S. Sardellitti and S. Barbarossa are with the Dept. of Information Engineering, Electronics and Telecommunications, Sapienza University of Rome, Rome, Italy. Emails: <stefania.sardellitti, sergio.barbarossa>@uniromal.it.

of-Service guarantee and a single technology system (no need for the MUs to switch between cellular and Wi-Fi standards). Very recently, the European Telecommunications Standards Institute (ETSI) launched a new standardization group on the so called *Mobile-Edge Computing* (MEC), whose aim is to provide information technology and cloud-computing capabilities within the Radio Access Network (RAN) in close proximity to mobile subscribers in order to offer a service environment characterized by proximity, low latency, and high rate access [29].

Merging MEC with the dense deployment of (small cell) Base Stations (BSs), as foreseen in the 5G standardization roadmap, makes possible a real proximity, ultra-low latency access to cloud functionalities [25]. However, in a dense deployment scenario, offloading becomes much more complicated because of intercell interference. The goal of this paper is to propose a *joint* optimization of radio and computational resources for computation offloading in a dense deployment scenario, in the presence of intercell interference. More specifically, the offloading problem is formulated as the minimization of the overall energy consumption, at the mobile terminals' side, under transmit power and latency constraints. The optimization variables are the mobile radio resources-the precoding (equivalently, covariance) matrices of the mobile MIMO transmitters-and the computational resources-the CPU cycles/second assigned by the cloud to each MU. The latency constraint is what couples computation and communication optimization variables. This problem is much more challenging than the (special) cases studied in the literature because of the presence of intercell interference, which introduces a coupling among the precoding matrices of all MUs, while making the optimization problem nonconvex. In this context, the main contributions of the paper are the following: i) in the single-user case, we first establish the equivalence between the original nonconvex problem and a convex one, and then derive the closed form of its (global optimal) solution; ii) in the multi-cell case, hinging on recent Successive Convex Approximation (SCA) techniques [30], [31], we devise an iterative algorithm that is proved to converge to local optimal solutions of the original nonconvex problem; and iii) we propose alternative decomposition algorithms to solve the original centralized problem in a distributed form, requiring limited signaling among BSs and cloud; the algorithms differ for convergence speed, computational effort, communication overhead, and a-priori knowledge of system parameters, but they are all convergent under a unified set of conditions. Numerical results show that all the proposed schemes converge quite fast to "good" solutions, yielding a significant energy saving with respect to disjoint optimization procedures, for applications requiring intensive computations and limited exchange of data to enable offloading.

The rest of the paper is organized as follows. In Section II we introduce the system model; Section III formulates the offloading optimization problem in the single user case, whereas Section IV focuses on the multi-cell scenario along with the proposed SCA algorithmic framework. The decentralized implementation is discussed in Section V.

# II. COMPUTATION OFFLOADING

Let us consider a network composed of  $N_c$  cells; in each cell  $n = 1, \ldots, N_c$ , there is one Small Cell enhanced Node B (SCeNB in LTE terminology) serving  $K_n$  MUs. We denote by  $i_n$  the *i*-th user in the cell n, and by  $\mathcal{I} \triangleq \{i_n : i = 1, \ldots, K_n, n = 1, \ldots, N_c\}$  the set of all the users. Each MU  $i_n$  and SCeNB n are equipped with  $n_{T_{i_n}}$  transmit and  $n_{R_n}$  receive antennas, respectively. The SCeNB's are all connected to a common cloud provider, able to serve multiple users concurrently. We assume that MUs in the same cell transmit over orthogonal channels, whereas users of different cells may interfere against each other.

In this scenario, each MU  $i_n$  is willing to run an application within a given maximum time  $T_{i_n}$ , while minimizing the energy consumption at the MU's side. To offload computations to the remote cloud, the MU has to send all the needed information to the server. Each module to be executed is characterized by: the number  $w_{i_n}$  of CPU cycles necessary to run the module itself; the number  $b_{i_n}$  of input bits necessary to transfer the program execution from local to remote sides; and the number  $b_{i_n}^{\circ}$  of output bits encoding the result of the computation, to be sent back from remote to local sides. The MU can perform its computations locally or offload them to the cloud, depending on which strategy requires less energy, while satisfying the latency constraint. In case of offloading, the latency incorporates the time to transmit the input bits to the server, the time necessary for the server to execute the instructions, and the time to send the result back to the MU. More specifically, the overall latency experienced by each MU  $i_n$  can be written as

$$\Delta_{i_n} = \Delta_{i_n}^{\mathsf{t}} + \Delta_{i_n}^{\mathsf{exe}} + \Delta_{i_n}^{\mathsf{tx/rx}} \tag{1}$$

where  $\Delta_{i_n}^{t}$  is the time necessary for the MU  $i_n$  to transfer the input bits  $b_{i_n}$  to its SCeNB;  $\Delta_{i_n}^{exe}$  is the time for the server to execute  $w_{i_n}$  CPU cycles; and  $\Delta_{i_n}^{tx/rx}$  is the time necessary for SCeNB n to send the  $b_{i_n}$  bits to the cloud through the backhaul link plus the time necessary to send back the result (encoded in  $b_{i_n}^{\circ}$  bits) from the server to MU  $i_n$ . We derive next an explicit expression of  $\Delta_{i_n}^{t}$  and  $\Delta_{i_n}^{exe}$  as a function of the radio and computational resources.

**Radio resources**: The optimization variables at radio level are the users' transmit covariance matrices  $\mathbf{Q} \triangleq (\mathbf{Q}_{i_n})_{i_n \in \mathcal{I}}$ , subject to power budget constraints

$$\mathcal{Q}_{i_n} \triangleq \left\{ \mathbf{Q}_{i_n} \in \mathbb{C}^{n_{T_{i_n}} \times n_{T_{i_n}}} : \mathbf{Q}_{i_n} \succeq \mathbf{0}, \ \mathrm{tr}\left(\mathbf{Q}_{i_n}\right) \le P_{i_n} \right\},\tag{2}$$

where  $P_{i_n}$  is the average transmit power of user  $i_n$ . We will denote by Q the joint set  $Q \triangleq \prod_{i_n \in \mathcal{I}} Q_{i_n}$ .

For any given profile  $\mathbf{Q} \triangleq (\mathbf{Q}_{i_n})_{i_n \in \mathcal{I}}$ , the maximum achievable rate of MU  $i_n$  is:

$$r_{i_n}(\mathbf{Q}) = \log_2 \det \left( \mathbf{I} + \mathbf{H}_{i_n n}^H \mathbf{R}_n(\mathbf{Q}_{-n})^{-1} \mathbf{H}_{i_n n} \mathbf{Q}_{i_n} \right) \quad (3)$$

where  

$$\mathbf{R}_{n}(\mathbf{Q}_{-n}) \triangleq \mathbf{R}_{w} + \sum_{j_{m} \in \mathcal{I}, m \neq n} \mathbf{H}_{j_{m}n} \mathbf{Q}_{j_{m}} \mathbf{H}_{j_{m}n}^{H}, \qquad (4)$$

is the covariance matrix of the noise  $\mathbf{R}_w \triangleq \sigma_w^2 \mathbf{I}$  (assumed to be diagonal w.l.o.g, otherwise one can always pre-whitening

the channel matrices) plus the inter-cell interference at the SCeNB n (treated as additive noise);  $\mathbf{H}_{i_n n}$  is the channel matrix of the uplink i in the cell n, whereas  $\mathbf{H}_{j_m n}$  is the cross-channel matrix between the interferer MU j in the cell m and the SCeNB of cell n; and  $\mathbf{Q}_{-n} \triangleq ((\mathbf{Q}_{j_m})_{j=1}^{K_m})_{n \neq m=1}^{N_c}$  denotes the tuple of the covariance matrices of all users interfering with the SCeNB n.

Given each  $r_{i_n}(\mathbf{Q})$ , the time  $\Delta_{i_n}^{t}$  necessary for user *i* in cell *n* to transmit the input bits  $b_{i_n}$  of duration  $T_{b_{i_n}}$  to its SCeNB can be written as

$$\Delta_{i_n}^{\mathsf{t}} = \Delta_{i_n}^{\mathsf{t}} \left( \mathbf{Q} \right) = \frac{c_{i_n}}{r_{i_n}(\mathbf{Q})} \tag{5}$$

where  $c_{i_n} = b_{i_n} T_{b_{i_n}}$ . The energy consumption due to offloading is then

$$E_{i_n}(\mathbf{Q}_{i_n}, \mathbf{Q}_{-n}) = \operatorname{tr}(\mathbf{Q}_{i_n}) \cdot \Delta_{i_n}^{\mathsf{t}}(\mathbf{Q}), \tag{6}$$

which depends also on the covariance matrices  $\mathbf{Q}_{-n}$  of the users in the other cells, due to the intercell interference.

**Computational resources**. The cloud provider is able to serve multiple users concurrently. The computational resources made available by the cloud and shared among the users are quantified in terms of number of CPU cycles/second, set to  $f_T$ ; let  $f_{i_n} \ge 0$  be the fraction of  $f_T$  assigned to each user  $i_n$ . All the  $f_{i_n}$  are thus nonnegative optimization variables to be determined, subject to the computational budget constraint  $\sum_{i_n \in \mathcal{I}} f_{i_n} \le f_T$ . Given the resource assignment  $f_{i_n}$ , the time  $\Delta_{i_n}^{\text{exe}}$  needed to run  $w_{i_n}$  CPU cycles of user  $i_n$ 's instructions remotely is then

$$\Delta_{i_n}^{\text{exe}} = \Delta_{i_n}^{\text{exe}} \left( f_{i_n} \right) = w_{i_n} / f_{i_n}. \tag{7}$$

The expression of the overall latency  $\Delta_{i_n}$  [cf. (1), (5), and (7)] clearly shows the interplay between radio access and computational aspects, which motivates a *joint* optimization of the radio resources, the transmit covariance matrices  $\mathbf{Q} \triangleq (\mathbf{Q}_{i_n})_{i_n \in \mathcal{I}}$  of the MUs, and the computational resources, the computational rate allocation  $\mathbf{f} \triangleq (f_{i_n})_{i_n \in \mathcal{I}}$ .

We are now ready to formulate the offloading problem rigorously. We focus first on the single-user scenario (cf. Sec. III); this will allow us to shed light on the special structure of the optimal solution. Then, we will extend the formulation to the multiple-cells case (cf. Sec. IV).

## III. THE SINGLE-USER CASE

In the single-user case, there is only one active MU having access to the cloud. In such interference-free scenario, the maximum achievable rate on the MU and energy consumption due to offloading reduce to [cf. (3) and (6)]

$$r(\mathbf{Q}) = \log_2 \det \left( \mathbf{I} + \mathbf{H} \mathbf{Q} \mathbf{H}^H \mathbf{R}_w^{-1} \right)$$
(8)

and

$$E(\mathbf{Q}) = c \cdot \frac{\operatorname{tr}(\mathbf{Q})}{r(\mathbf{Q})},\tag{9}$$

respectively, with  $c = b \cdot T_b$  (for notational simplicity, we omit the user index; **Q** denotes now the covariance matrix of the MU).

We formulate the offloading problem as the minimization of the energy spent by the MU to run its application remotely, subject to latency and transmit power constraints, as follows:

$$\begin{array}{l} \min_{\mathbf{Q}, f} & E(\mathbf{Q}) \\ \text{s.t.} & a) \frac{c}{r(\mathbf{Q})} + \frac{w}{f} - \tilde{T} \leq 0 \\ & b) 0 \leq f \leq f_T \\ & c) \operatorname{tr}(\mathbf{Q}) \leq P_T, \quad \mathbf{Q} \succeq \mathbf{0} \end{array} \right\} \triangleq \mathcal{X}_s$$
  $(\mathcal{P}_s)$ 

where a) reflects the user latency constraint  $\Delta \leq T$  [cf. (1)], with  $\tilde{T}$  capturing all the constant terms, i.e.,  $\tilde{T} \triangleq T - \Delta^{\text{tx/rx}}$ ; b) imposes a limit on the cloud computational resources made available to the users; and c) is the power budget constraint on the radio resources.

**Feasibility:** Depending on the system parameters, problem  $\mathcal{P}_s$  may be feasible or not. In the latter case, offloading is not possible and thus the MU will perform its computations locally. It is not difficult to prove that the following condition is *necessary* and *sufficient* for  $\mathcal{X}_s$  to be nonempty and thus for offloading to be feasible:

$$\frac{c}{r^{\max}} + \frac{w}{f_T} - \tilde{T} \le 0 \tag{10}$$

where  $r^{\max}$  is the capacity of the MIMO link of the MU, i.e.,

$$r^{\max} = \operatorname*{argmax}_{\mathbf{Q} \succeq \mathbf{0} : \operatorname{tr}(\mathbf{Q}) \le P_T} r(\mathbf{Q}).$$
(11)

The unique (closed-form) solution of (11) is the well-known MIMO water-filling. Note that condition (10) has an interesting physical interpretation: offloading is feasible if and only if  $\tilde{T} > 0$ , i.e., the delay on the wired network  $\Delta^{tx/rx}$  is less than the maximum tolerable delay, and the overall latency constraint is met (at least) when the wireless and computational resources are fully utilized (i.e.,  $r(\mathbf{Q}) = r^{\max}$ , and  $f = f_T$ ). It is not difficult to check that this worst-case scenario is in fact achieved when (10) is satisfied with equality; in such a case, the (globally optimal) solution  $(\mathbf{Q}^*, f^*)$  to  $\mathcal{P}_s$  is trivially given by  $(\mathbf{Q}^*, f^*) = (\mathbf{Q}^{wf}, f_T)$ , where  $\mathbf{Q}^{wf}$  is the waterfilling solution to (11). Therefore in the following we will focus w.l.o.g. on  $\mathcal{P}_s$  under the tacit assumption of *strict* feasibility [i.e., the inequality in (10) is tight].

**Solution Analysis:** Problem  $\mathcal{P}_s$  is nonconvex due to the nonconvexity of the energy function. A major contribution of this section is to i) cast  $\mathcal{P}_s$  into a convex equivalent problem, and ii) compute its global optimal solution (and thus optimal also to  $\mathcal{P}_s$ ) in closed form. To do so, we introduce first some preliminary definitions.

Let  $Q_s$  be the following auxiliary *convex* problem

$$\begin{array}{l} \min_{\mathbf{Q},f} & \operatorname{tr}(\mathbf{Q}) \\ \text{s.t.} & \operatorname{a}) \frac{c}{r(\mathbf{Q})} + \frac{w}{f} - \tilde{T} \leq 0 \\ & \operatorname{b}) 0 \leq f \leq f_T \\ & \operatorname{c}) \operatorname{tr}(\mathbf{Q}) \leq P_T, \quad \mathbf{Q} \succeq \mathbf{0} \end{array} \right\} = \mathcal{X}_s$$

$$(\mathcal{Q}_s)$$

which corresponds to minimizing the transmit power of the MU under the same latency and power constraints as in  $\mathcal{P}_s$ . Also, let  $\mathbf{H}^H \mathbf{R}_w^{-1} \mathbf{H} = \mathbf{U} \mathbf{D} \mathbf{U}^H$  be the (reduced) eigenvalue decomposition of  $\mathbf{H}^H \mathbf{R}_w^{-1} \mathbf{H}$ , with  $r \triangleq \operatorname{rank}(\mathbf{H}^H \mathbf{R}_w^{-1} \mathbf{H}) = \operatorname{rank}(\mathbf{H})$ , where  $\mathbf{U} \in \mathbb{C}^{n_T \times r}$  is the (semi-)unitary matrix whose columns are the eigenvectors associated with the r positive eigenvalues of  $\mathbf{H}^{H}\mathbf{R}_{w}^{-1}\mathbf{H}$ , and  $\mathbb{R}_{++}^{r\times r} \ni \mathbf{D} \triangleq \text{diag}\{(d_{i})_{i=1}^{r}\}$  is the diagonal matrix, whose diagonal entries are the eigenvalues arranged in decreasing order. We are now ready to establish the connection between  $\mathcal{P}_{s}$  and  $\mathcal{Q}_{s}$ .

**Theorem 1.** Given problems  $\mathcal{P}_s$  and  $\mathcal{Q}_s$  under strict feasibility, the following hold.

(a)  $\mathcal{P}_s$  and  $\mathcal{Q}_s$  are equivalent;

(b) 
$$\mathcal{Q}_s$$
 (and  $\mathcal{P}_s$ ) has a unique solution  $(\mathbf{Q}^*, f^*)$ , given by  
 $f^* = f_T$ , and  $\mathbf{Q}^* = \mathbf{U} (\alpha \mathbf{I} - \mathbf{D}^{-1})^+ \mathbf{U}^H$ , (12)

where  $\alpha > 0$  must be chosen so that the latency constraint (a) in  $\mathcal{X}_s$  is satisfied with equality at  $(\mathbf{Q}^*, f^*)$ , and  $(\mathbf{x})^+ \triangleq \max(\mathbf{0}, \mathbf{x})$  (intended component-wise).

The water-level  $\alpha > 0$  can be efficiently computed using the hypothesis-testing-based algorithm described in Algorithm 1.

Proof. See Appendix A.

**Algorithm 1** Efficient computation of  $\alpha$  in (12)

 $\begin{array}{l} \textbf{Data:} \ (d_i)_{i=1}^r > \mathbf{0} \ (\text{arranged in decreasing order}), \ r = \\ \operatorname{rank}(\mathbf{H}^H \mathbf{R}_w^{-1} \mathbf{H}), \ \text{and} \ L \triangleq \tilde{T} - w/f_T > 0; \\ (\texttt{S.0}): \ \operatorname{Set} \ r_e = r; \\ (\texttt{S.1}): \ \operatorname{Repeat} \\ (\texttt{a}): \ \operatorname{Set} \ \alpha = 2^{\frac{r_e L}{r_e L}} - \frac{1}{r_e} \sum_{i=1}^{r_e} \log_2(d_i) \\ (\texttt{a}): \ \operatorname{Set} \ \alpha = 2^{\frac{r_e L}{r_e L}} - \frac{1}{r_e} \sum_{i=1}^{r_e} \log_2(d_i) \\ (\texttt{b}): \ \operatorname{If} \ p_i \triangleq (\alpha - 1/d_i) \ge 0, \ \forall i = 1, \dots, r_e, \\ \ \text{and} \ \sum_{i=1}^{r_e} p_i \le P_T, \\ \text{then STOP;} \\ \text{else} \ r_e = r_e - 1; \\ \text{until} \ r_e \ge 1. \end{array}$ 

Theorem 1 is the formal proof that, in the single-user case, the latency constraint has to be met with equality and then the offloading strategy minimizing energy consumption coincides with the one minimizing the transmit power. Note also that  $\mathbf{Q}^{\star}$  has a water-filling-like structure: the optimal transmit "directions" are aligned with the eigenvectors Uof the equivalent channel  $\mathbf{H}^{H}\mathbf{R}_{w}^{-1}\mathbf{H}$ . However, differently from the classical waterfilling solution  $\mathbf{Q}^{\text{wf}}$  [cf. (11)], the waterlevel  $\alpha$  is now computed to meet the latency constraints with equality. This means that a transmit strategy using the full power  $P_T$  (like  $\mathbf{Q}^{\text{wf}}$ ) is no longer optimal. The only case in which  $\mathbf{Q}^{\star} \equiv \mathbf{Q}^{\text{wf}}$  is the case where the feasibility condition (10) is satisfied with equality. Note also that the water-level  $\alpha$  depends now on *both* communication and computational parameters (the maximum tolerable delay, size of the program state, CPU cycle budget, etc.).

# IV. COMPUTATION OFFLOADING OVER MULTIPLE-CELLS

In this section we consider the more general multi-cell scenario described in Sec.II. The overall energy spent by the MUs to remotely run their applications is now given by

$$E(\mathbf{Q}) \triangleq \sum_{i_n \in \mathcal{I}} E_{i_n}(\mathbf{Q}), \tag{13}$$

with  $E_{i_n}(\mathbf{Q})$  defined in (6). If some fairness has to be guaranteed among the MUs, other objective functions of the MUs' energies  $E_{i_n}(\mathbf{Q})$  can be used, including the weighted sum, the (weighted) geometric mean, etc.. As a case-study, in the following, we will focus on the minimization of the sumenergy  $E(\mathbf{Q})$ , but the proposed algorithmic framework can be readily applied to the alternative aforementioned functions.

Each MU  $i_n$  is subject to the power budget constraint (2) and, in case of offloading, to an overall latency given by

$$g_{i_n}(\mathbf{Q}, f_{i_n}) \triangleq \frac{c_{i_n}}{r_{i_n}(\mathbf{Q})} + \frac{w_{i_n}}{f_{i_n}} - \tilde{T}_{i_n} \le 0.$$
(14)

The offloading problem in the multi-cell scenario is then formulated as follows:

$$\begin{array}{ll} \min_{\mathbf{Q},\mathbf{f}} & E(\mathbf{Q}) \\ \text{s.t.} & \text{a} ) g_{i_n}(\mathbf{Q}, f_{i_n}) \leq 0, \ \forall i_n \in \mathcal{I}, \\ & \text{b} ) \sum_{i_n \in \mathcal{I}} f_{i_n} \leq f_T, \quad f_{i_n} \geq 0, \quad \forall i_n \in \mathcal{I}, \\ & \text{c} ) \mathbf{Q}_{i_n} \in \mathcal{Q}_{i_n}, \quad \forall i_n \in \mathcal{I}, \end{array} \right\} \triangleq \mathcal{X}$$

$$\begin{array}{l} \mathcal{P} \end{array}$$

where a) represent the users' latency constraints  $\Delta_{i_n} \leq T_{i_n}$ with  $\tilde{T}_{i_n} \triangleq T_{i_n} - \Delta_{i_n}^{tx/rx}$ ; and the constraint in b) is due to the limited cloud computational resources to be allocated among the MUs.

**Feasibility**: The following conditions are sufficient for  $\mathcal{X}$  to be nonempty and thus for offloading to be feasible:  $\tilde{T}_{i_n} > 0$  for all  $i_n \in \mathcal{I}$ , and there exists a  $\bar{\mathbf{Q}} \triangleq (\bar{\mathbf{Q}}_{i_n})_{i_n \in \mathcal{I}} \in \mathcal{Q}$  such that

$$\tilde{T}_{i_n} > \frac{c_{i_n}}{r_{i_n}(\bar{\mathbf{Q}})}, \, \forall i_n \in \mathcal{I}, \quad \text{and} \quad \sum_{i_n \in \mathcal{I}} \frac{w_{i_n}}{\tilde{T}_{i_n} - \frac{c_{i_n}}{r_{i_n}(\bar{\mathbf{Q}})}} \le f_T.$$
(15)

Problem  $\mathcal{P}$  is nonconvex, due to the nonconvexity of the objective function and the constraints a). In what follows we exploit the structure of  $\mathcal{P}$  and, building on some recent Successive Convex Approximation (SCA) techniques proposed in [30], [31], we develop a fairly general class of efficient approximation algorithms, all converging to a local optimal solution of  $\mathcal{P}$ . The numerical results will show that the proposed algorithms converge in a few iterations to "good" locally optimal solutions of  $\mathcal{P}$  (that turn out to be quite insensitive to the initialization). The main algorithmic framework, along with its convergence properties, is introduced in Sec. IV-A; alternative distributed implementations are studied in Sec. V.

# A. Algorithmic design

To solve the non-convex problem  $\mathcal{P}$  efficiently, we develop a SCA-based method where  $\mathcal{P}$  is replaced by a sequence of *strongly convex* problems. At the basis of the proposed technique, there is a suitable *convex* approximation of the nonconvex objective function  $E(\mathbf{Q})$  and the constraints  $g_{i_n}(\mathbf{Q}, f_{i_n})$ around the iterates of the algorithm, which are preliminarily discussed next.

1) Approximant of  $E(\mathbf{Q})$ : Let  $\mathbf{Z} \triangleq (\mathbf{Q}, \mathbf{f})$  and  $\mathbf{Z}^{\nu} \triangleq (\mathbf{Q}^{\nu}, \mathbf{f}^{\nu})$ , with  $\mathbf{f} \triangleq (f_{i_n})_{i_n \in \mathcal{I}}$  and  $\mathbf{f}^{\nu} \triangleq (f_{i_n}^{\nu})_{i_n \in \mathcal{I}}$ . Let  $\mathcal{E} \supseteq \mathcal{X}$  be any closed convex set containing  $\mathcal{X}$  such that  $E(\mathbf{Q})$  is well-defined on it. Note that such a set exits. For instance, noting that at every (feasible)  $(\mathbf{Q}, \mathbf{f}) \in \mathcal{X}$ , it must be  $r_{i_n}(\mathbf{Q}) > 0$ ,

 $f_{i_n} > 0$ , for all i and n. Hence, condition  $g_{i_n}(\mathbf{Q}, f_{i_n}) \le 0$  in sum-energy approximation  $\tilde{E}(\mathbf{Z}; \mathbf{Z}^{\nu})$  as: given  $\mathbf{Z}^{\nu} \in \mathcal{X}$ ,  $\mathcal{P}$  can be equivalently rewritten as

$$r_{i_n}(\mathbf{Q}) \ge \alpha_{i_n}(f_{i_n}) \triangleq \frac{c_{i_n} \cdot f_{i_n}}{f_{i_n} \cdot \tilde{T}_{i_n} - w_{i_n}} > 0.$$

that one can choose  $\mathcal{E} \triangleq$  $\{(\mathbf{Q},\mathbf{f})\}$ so b), c) hold,  $r_{i_n}(\mathbf{Q}_{i_n}, \mathbf{Q}_{-i_n} = \mathbf{0}) \ge \alpha_{i_n}(f_{i_n}), \forall i_n \in \mathcal{I} \}.$ 

Following [30], [31], our goal is to build, at each iteration  $\nu$ , an approximant, say  $E(\mathbf{Z}; \mathbf{Z}^{\nu})$ , of the nonconvex (nonseparable)  $E(\mathbf{Q})$  around the current (feasible) iterate  $\mathbf{Z}^{\nu} \in \mathcal{X}$  that enjoys the following key properties:

**P1:** 
$$\tilde{E}(\bullet; \mathbf{Z}^{\nu})$$
 is uniformly *strongly convex* on  $\mathcal{E} \times \mathbb{R}^{|\mathcal{I}|}_+$ ;  
**P2:**  $\nabla_{\mathbf{Q}^*} \tilde{E}(\mathbf{Z}^{\nu}; \mathbf{Z}^{\nu}) = \nabla_{\mathbf{Q}^*} E(\mathbf{Q}^{\nu}), \forall \mathbf{Z}^{\nu} \in \mathcal{X};$   
**P3:**  $\nabla_{\mathbf{Z}^*} \tilde{E}(\bullet; \bullet)$  is Lipschitz continuous on  $\mathcal{E} \times \mathbb{R}^{|\mathcal{I}|}_+ \times \mathcal{X};$ 

where  $\nabla_{\mathbf{Z}^*} \tilde{E}(\bullet; \bullet)$  denotes the conjugate gradient of  $\tilde{E}$  with respect to Z. Conditions P1-P2 just guarantee that the candidate approximation  $E(\bullet; \mathbf{Z}^{\nu})$  is strongly convex while preserving the same first order behaviour of  $E(\mathbf{Q})$  at any iterate  $\mathbf{Q}^{\nu}$ ; P3 is a standard continuity requirement.

We build next a  $\tilde{E}(\mathbf{Z}; \mathbf{Z}^{\nu})$  satisfying P1-P3. Observe that i) for any given  $\mathbf{Q}_{-n} = \mathbf{Q}_{-n}^{\nu}$ , each term  $E_{i_n}(\mathbf{Q}_{i_n}, \mathbf{Q}_{-n}^{\nu}) =$  $\operatorname{tr}(\mathbf{Q}_{i_n}) \cdot \Delta_{i_n}^{t}(\mathbf{Q}_{i_n}, \mathbf{Q}_{-n}^{\nu})$  of the sum in  $E(\mathbf{Q})$  [cf. (13)] is the product of two convex functions in  $\mathbf{Q}_{i_n}$  [cf. (6)], namely:  $\operatorname{tr}(\mathbf{Q}_{i_n})$  and  $\Delta_{i_n}^{t}(\mathbf{Q}_{i_n},\mathbf{Q}_{-n}^{\nu})$ ; and ii) the other terms of the sum  $\sum_{j_m \in \mathcal{I}, m \neq n} E_{j_m}(\mathbf{Q}_{i_n}, \mathbf{Q}_{-i_n, j_m}^{\nu})$  with  $\mathbf{Q}_{-i_n, j_m}^{\nu} \triangleq (\mathbf{Q}_{j_m}^{\nu}, (\mathbf{Q}_{l_q}^{\nu})_{\forall l, q \neq m, l_q \neq i_n})$ -are not convex in  $\mathbf{Q}_{i_n}$ . Exploiting such a structure, a convex approximation of  $E(\mathbf{Q})$  can be obtained for each MU  $i_n$  by convexifying the term  $\operatorname{tr}(\mathbf{Q}_{i_n}) \cdot \Delta_{i_n}^{t}(\mathbf{Q}_{i_n}, \mathbf{Q}_{-n}^{\nu})$  and linearizing the nonconvex part  $\sum_{j_m \in \mathcal{I}, m \neq n} E_{j_m}(\mathbf{Q}_{i_n}; \mathbf{Q}_{-i_n, j_m}^{\nu})$ . More formally, denoting  $\mathbf{Z}_{i_n} \triangleq (\mathbf{Q}_{i_n}, f_{i_n})$ , for each  $i_n$ , let us introduce the "approximation" function  $E_{i_n}(\mathbf{Z}_{i_n}; \mathbf{Q}^{\nu})$ :

$$\tilde{E}_{i_n}(\mathbf{Z}_{i_n}; \mathbf{Z}^{\nu}) \triangleq \frac{c_{i_n} \cdot \operatorname{tr}(\mathbf{Q}_{i_n})}{r_{i_n}(\mathbf{Q}_{i_n}^{\nu}, \mathbf{Q}_{-n}^{\nu})} + \frac{c_{i_n} \cdot \operatorname{tr}(\mathbf{Q}_{i_n}^{\nu})}{r_{i_n}(\mathbf{Q}_{i_n}, \mathbf{Q}_{-n}^{\nu})} + \sum_{j_m \in \mathcal{I}, m \neq n} \left\langle \nabla_{\mathbf{Q}_{i_n}^*} E_{j_m}(\mathbf{Q}^{\nu}), \mathbf{Q}_{i_n} - \mathbf{Q}_{i_n}^{\nu} \right\rangle + \tau_{i_n} \|\mathbf{Q}_{i_n} - \mathbf{Q}_{i_n}^{\nu}\|^2 + \frac{c_{f_{i_n}}}{2} (f_{i_n} - f_{i_n}^{\nu})^2$$
(16)

the first where: two terms on the right-hand side are the aforementioned convexification of  $\operatorname{tr}(\mathbf{Q}_{i_n}) \cdot \Delta_{i_n}^{t}(\mathbf{Q}_{i_n}, \mathbf{Q}_{-i_n}^{\nu});$  the third term comes from the linearization of  $\sum_{j_m \in \mathcal{I}, m \neq n} E_{j_m}(\mathbf{Q}_{i_n}; \mathbf{Q}_{-i_n, j_m}^{\nu})$ , with  $\langle \mathbf{A}, \mathbf{B} \rangle \triangleq \operatorname{Re}\{\operatorname{tr}(\mathbf{A}^H \mathbf{B})\}$  and  $\nabla_{\mathbf{Q}_{i_n}^*} E_{j_m}(\mathbf{Q}^{\nu})$  denoting the conjugate gradient of  $E_{j_m}(\mathbf{Q})$  with respect to  $\mathbf{Q}_{i_n}$  evaluated at  $\mathbf{Q}^{\nu}$ , and given by

$$\nabla_{\mathbf{Q}_{i_n}^*} E_{j_m}(\mathbf{Q}^{\nu}) = \frac{\operatorname{tr}(\mathbf{Q}_{j_m}^{\nu})\Delta_{j_m}^t(\mathbf{Q}^{\nu})}{\log(2)r_{j_m}(\mathbf{Q}^{\nu})} \cdot \left[\mathbf{H}_{i_nm}^H \left(\mathbf{R}_m(\mathbf{Q}_{-m}^{\nu})^{-1} - (\mathbf{R}_m(\mathbf{Q}_{-m}^{\nu}) + \mathbf{H}_{j_mm}\mathbf{Q}_{j_m}^{\nu}\mathbf{H}_{j_mm}^H)^{-1}\right)\mathbf{H}_{i_nm}\right];$$
(17)

the fourth term in (16) is a quadratic regularization term added to make  $E_{i_n}(\bullet; \mathbf{Z}^{\nu})$  uniformly strongly convex on  $\mathcal{E} \times \mathbb{R}_+$ . Based on each  $E_{i_n}(\mathbf{Z}_{i_n}; \mathbf{Z}^{\nu})$ , we can now define the candidate

$$\tilde{E}(\mathbf{Z};\mathbf{Z}^{\nu}) \triangleq \sum_{i_n \in \mathcal{I}} \tilde{E}_{i_n}(\mathbf{Z}_{i_n};\mathbf{Z}^{\nu}).$$
(18)

It is not difficult to check that  $E(\mathbf{Z}; \mathbf{Z}^{\nu})$  satisfies P1-P3; in particular it is strongly convex on  $\mathcal{E} \times \mathbb{R}_{+}^{|\mathcal{I}|}$  with constant  $c_{\tilde{E}} \geq \min_{i_n \in \mathcal{I}}(\min(\tau_{i_n}, c_{f_{i_n}})) > 0$ . Note that  $\tilde{E}(\mathbf{Z}; \mathbf{Z}^{\nu})$  is also separable in the users variables  $\mathbf{Z}_{i_n}$ , which is instrumental to obtain distributed algorithms across the SCeNBs, see Sec. V.

2) Inner convexification of the constraints  $g_{i_n}(\mathbf{Q}, f_{i_n})$ : We aim at introducing an inner convex approximation, say  $\tilde{g}_{i_n}(\mathbf{Q}, f_{i_n}; \mathbf{Z}^{\nu})$ , of the constraints  $g_{i_n}(\mathbf{Q}, f_{i_n})$  around  $\mathbf{Z}^{\nu} \in$  $\mathcal{X}$ , satisfying the following key properties (the proof is omitted for lack of space and reported in Appendix B in the supporting material) [30], [31]:

- C1:  $\tilde{g}_{i_n}(\bullet; \mathbf{Z}^{\nu})$  is uniformly convex on  $\mathcal{E} \times \mathbb{R}_+$ ;
- C2:  $\nabla_{\mathbf{Z}^*} \tilde{g}_{i_n}(\mathbf{Q}^{\nu}, f_{i_n}^{\nu}; \mathbf{Z}^{\nu}) = \nabla_{\mathbf{Z}^*} g_{i_n}(\mathbf{Q}^{\nu}, f_{i_n}^{\nu}), \forall \mathbf{Z}^{\nu} \in \mathcal{X};$
- C3:  $\nabla_{\mathbf{Z}^*} \tilde{g}_{i_n}(\bullet; \bullet)$  is continuous on  $\mathcal{E} \times \mathbb{R}_+ \times \mathcal{X}$ ;
- C4:  $\tilde{g}_{i_n}(\mathbf{Q}, f_{i_n}; \mathbf{Z}^{\nu}) \ge g_{i_n}(\mathbf{Q}, f_{i_n}), \forall (\mathbf{Q}, f_{i_n}) \in \mathcal{E} \times \mathbb{R}_+$  and  $\forall \mathbf{Z}^{\nu} \in \mathcal{X}:$
- C5:  $\tilde{g}_{i_n}(\mathbf{Q}^{\nu}, f_{i_n}^{\nu}; \mathbf{Z}^{\nu}) = g_{i_n}(\mathbf{Q}^{\nu}, f_{i_n}^{\nu}), \forall \mathbf{Z}^{\nu} \in \mathcal{X};$
- C6:  $\tilde{g}_{i_n}(\bullet; \bullet)$  is Lipschitz continuous on  $\mathcal{E} \times \mathbb{R}_+ \times \mathcal{X}$ .

Conditions C1-C3 are the counterparts of P1-P3 on  $\tilde{g}_{i_n}$ ; the extra condition C4-C5 guarantee that  $\tilde{g}_{i_n}$  is an inner approximation of  $g_{i_n}$ , implying that any  $(\mathbf{Q}, f_{i_n})$  satisfying  $\tilde{g}_{i_n}(\mathbf{Q}, f_{i_n}; \mathbf{Z}^{\nu}) \leq 0$  is feasible also for the original nonconvex problem  $\mathcal{P}$ .

To build a  $\tilde{g}_{i_n}$  satisfying C1-C6, let us exploit first the concave-convex structure of the rate functions  $r_{i_n}(\mathbf{Q})$  [cf. (3)]:

$$r_{i_n}(\mathbf{Q}) = r_{i_n}^+(\mathbf{Q}) + r_n^-(\mathbf{Q}_{-n}),$$
 (19)

where

$$r_{i_{n}}^{+}(\mathbf{Q}) \triangleq \log_{2} \det \left( \mathbf{R}_{n}(\mathbf{Q}_{-n}) + \mathbf{H}_{i_{n}n} \mathbf{Q}_{i_{n}} \mathbf{H}_{i_{n}n}^{H} \right)$$
  
$$r_{n}^{-}(\mathbf{Q}_{-n}) \triangleq -\log_{2} \det \left( \mathbf{R}_{n}(\mathbf{Q}_{-n}) \right)$$
(20)

with  $\mathbf{R}_n(\mathbf{Q}_{-n})$  defined in (4). Note that  $r_{i_n}^+(\bullet)$  and  $r_n^-(\bullet)$  are concave on  $\mathcal{Q}$  and convex on  $\mathcal{Q}_{-n} \triangleq \prod_{m \neq n} \mathcal{Q}_m$ , respectively. Using (19), and observing that at any (feasible)  $(\mathbf{Q}, \mathbf{f}) \in \mathcal{X}$ , it must be  $r_{i_n}(\mathbf{Q}) > 0$  and  $f_{i_n} > 0$  for all *i* and *n*, the constraints  $g_{i_n}(\mathbf{Q}, f_{i_n}) \leq 0$  in  $\mathcal{P}$  can be equivalently rewritten as

$$g_{i_n}(\mathbf{Q}, f_{i_n}) = -r_{i_n}^+(\mathbf{Q}) - r_n^-(\mathbf{Q}_{-n}) + \frac{c_{i_n} \cdot f_{i_n}}{f_{i_n} \cdot \tilde{T}_{i_n} - w_{i_n}} \le 0,$$
(21)

where with a slight abuse of notation we used the same symbol  $g_{i_n}(\mathbf{Q}, f_{i_n})$  to denote the constraint in the equivalent form.

The desired inner convex approximation  $\tilde{g}_{i_n}(\mathbf{Q}, f_{i_n}; \mathbf{Z}^{\nu})$  is obtained from  $g_{i_n}(\mathbf{Q}, f_{i_n})$  by retaining the convex part in (21) and linearizing the concave term  $-r_n(\mathbf{Q}_{-n})$ , resulting in:

$$\tilde{g}_{i_n}(\mathbf{Q}, f_{i_n}; \mathbf{Z}^{\nu}) \triangleq -r_{i_n}^+(\mathbf{Q}) + \frac{c_{i_n} \cdot f_{i_n}}{f_{i_n} \cdot \tilde{T}_{i_n} - w_{i_n}} -r_n^-(\mathbf{Q}_{-n}^{\nu}) - \sum_{j_m \in \mathcal{I}} \left\langle \mathbf{\Pi}_{j_m, n}^-(\mathbf{Q}^{\nu}), \mathbf{Q}_{j_m} - \mathbf{Q}_{j_m}^{\nu} \right\rangle$$
(22)

where each  $\Pi_{i_m,n}^{-}(\mathbf{Q}^{\nu})$  is defined as

$$\mathbf{\Pi}_{j_m,n}^{-}(\mathbf{Q}^{\nu}) \triangleq \begin{cases} \nabla_{\mathbf{Q}_{j_m}^{*}} r_n^{-}(\mathbf{Q}_{-n}^{\nu}), & \text{if } m \neq n; \\ \mathbf{0}, & \text{otherwise;} \end{cases}$$
(23)

and  $\nabla_{\mathbf{Q}_{j_m}^*} r_n(\mathbf{Q}_{-n}^{\nu}) = -\mathbf{H}_{j_m n}^H \mathbf{R}_n(\mathbf{Q}_{-n}^{\nu})^{-1} \mathbf{H}_{j_m n}.$ 

3) Inner SCA algorithm: centralized implementation: We are now ready to introduce the proposed inner convex approximation of the nonconvex problem  $\mathcal{P}$ , which consists in replacing the nonconvex objective function  $E(\mathbf{Q})$  and constraints  $g_{i_n}(\mathbf{Q}, f_{i_n}) \leq 0$  in  $\mathcal{P}$  with the approximations  $\tilde{E}(\mathbf{Z}; \mathbf{Z}^{\nu})$  and  $\tilde{g}_{i_n}(\mathbf{Q}, f_{i_n}; \mathbf{Z}^{\nu}) \leq 0$ , respectively. More formally, given the feasible point  $\mathbf{Z}^{\nu}$ , we have

$$\begin{split} \widehat{\mathbf{Z}}(\mathbf{Z}^{\nu}) &\triangleq \operatorname{argmin}_{\mathbf{Q},\mathbf{f}} \quad \widetilde{E}(\mathbf{Q};\mathbf{Q}^{\nu}) \\ \text{s.t.} \quad \text{a)} \quad \widetilde{g}_{i_n}(\mathbf{Q}, f_{i_n}; \mathbf{Z}^{\nu}) \leq 0, \ \forall i_n \in \mathcal{I}, \\ \text{b)} \quad \sum_{i_n \in \mathcal{I}} f_{i_n} \leq f_T, \quad f_{i_n} \geq 0, \ \forall i_n \in \mathcal{I}, \\ \text{c)} \quad \mathbf{Q}_{i_n} \in \mathcal{Q}_{i_n}, \quad \forall i_n \in \mathcal{I}, \end{split}$$

where we denoted by  $\widehat{\mathbf{Z}}(\mathbf{Z}^{\nu}) \triangleq (\widehat{\mathbf{Q}}(\mathbf{Z}^{\nu}), \widehat{\mathbf{f}}(\mathbf{Z}^{\nu}))$  the unique solution of the strongly convex optimization problem.

The proposed solution consists in solving the sequence of problems  $\mathcal{P}^{\nu}$ , starting from a feasible  $\mathbf{Z}^{0} \triangleq (\mathbf{Q}^{0}, \mathbf{f}^{0})$ . The formal description of the method is given in Algorithm 2, which is proved to converge to local optimal solutions of the original nonconvex problem  $\mathcal{P}$  in Theorem 2. Note that in Step 3 of the algorithm we include a memory in the update of the iterate  $\mathbf{Z}^{\nu} \triangleq (\mathbf{Q}^{\nu}, \mathbf{f}^{\nu})$ . A practical termination criterion in Step 1 is  $|E(\mathbf{Q}^{\nu+1}) - E(\mathbf{Q}^{\nu})| \leq \delta$ , where  $\delta > 0$  is the prescribed accuracy.

Algorithm 2 : Inner SCA Algorithm for  $\mathcal{P}$ Initial data:  $\mathbf{Z}^{0} \triangleq (\mathbf{Q}^{0}, \mathbf{f}^{0}) \in \mathcal{X}; \{\gamma^{\nu}\}_{\nu} \in (0, 1];$ (S.1): If  $\mathbf{Z}^{\nu}$  satisfies a suitable termination criterion, STOP (S.2): Compute  $\hat{\mathbf{Z}}(\mathbf{Z}^{\nu}) \triangleq (\hat{\mathbf{Q}}(\mathbf{Z}^{\nu}), \hat{\mathbf{f}}(\mathbf{Z}^{\nu}))$  [cf.  $\mathcal{P}^{\nu}$ ]; (S.3): Set  $\mathbf{Z}^{\nu+1} = \mathbf{Z}^{\nu} + \gamma^{\nu} (\hat{\mathbf{Z}}(\mathbf{Z}^{\nu}) - \mathbf{Z}^{\nu});$ (S.4):  $\nu \leftarrow \nu + 1$  and go to (S.1).

**Theorem 2.** Given the nonconvex problem  $\mathcal{P}$ , choose  $c_{\tilde{E}} > 0$ and  $\{\gamma^{\nu}\}_{\nu}$  such that

$$(0,1] \ni \gamma^{\nu} \to 0, \, \forall \nu \ge 0, \quad and \quad \sum_{\nu} \gamma^{\nu} = +\infty.$$
 (24)

Then every limit point of  $\{\mathbf{Z}^{\nu}\}$  (at least one of such points exists) is a stationary solution of  $\mathcal{P}$ . Furthermore, none of such points is a local maximum of the energy function E.

*Proof.* The proof is omitted for lack of space and reported in Appendix B of the supporting material.  $\Box$ 

Theorem 2 offers some flexibility in the choice of the free parameters  $c_{\tilde{E}}$  and  $\{\gamma^{\nu}\}_{\nu}$  while guaranteeing convergence of Algorithm 2. For instance,  $c_{\tilde{E}}$  is positive if all  $\tau_{i_n}$  and  $c_{f_{i_n}}$ are positive (but arbitrary); in the case of full-column rank matrices  $\mathbf{H}_{i_n n}$ , one can also set  $\tau_{i_n} = 0$  (still resulting in  $c_{\tilde{E}} > 0$ ). Many choices are possible for the step-size  $\gamma^{\nu}$ ; a practical rule satisfying (24) that we found effective in our experiments is [32]:

$$\gamma^{\nu+1} = \gamma^{\nu} (1 - \alpha \gamma^{\nu}), \quad \gamma^0 \in (0, 1],$$
 (25)

with  $\alpha \in (0, 1/\gamma^0)$ .

On the implementation of Algorithm 2: Since the base stations are connected to the cloud throughout high speed wired links, a good candidate place to run Algorithm 2 is the cloud itself: The cloud collects first all system parameters needed to run the algorithm from the SCeNBs (MUs' channel state information, maximum tolerable latency, etc.); then, if the feasibility conditions (15) are satisfied, the cloud solves the strongly convex problems  $\mathcal{P}^{\nu}$  (using any standard nonlinear programming solver), and sends the solutions  $\mathbf{Q}_n$  back to the corresponding SCeNBs; finally, each SCeNB communicates the optimal transmit parameters to the MUs it is serving.

Related works: Algorithm 2 hinges on the idea of successive convex programming, which aims at computing stationary solutions of some classes of nonconvex problems by solving a sequence of convexified subproblems. Some relevant instances of this method that have attracted significant interest in recent years are: i) the basic DCA (Difference-of-Convex Algorithm) [33], [34]; ii) the M(ajorization)-M(inimization) algorithm [35], [36]; iii) alternating/successive minimization methods [37]–[39]; and iv) partial linearization methods [32], [40], [41]. The aforementioned methods identify classes of "favorable" nonconvex functions, for which a suitable convex approximation can be obtained and convergence of the associated sequential convex programming method can be proved. However, the sum-energy function  $E(\mathbf{Q})$  in (13) and the resulting nonconvex optimization problem  $\mathcal{P}$  do not belong to any of the above classes. More specifically, what makes current algorithms not readily applicable to Problem  $\mathcal{P}$  is the lack in the objective function  $E(\mathbf{Q})$  of a(n additively) separable convex and nonconvex part [each  $E_{i_n}(\mathbf{Q})$  in (13) is in fact the ratio of two functions,  $tr(\mathbf{Q}_{i_n})$  and  $\Delta_{i_n}^{t}(\mathbf{Q}_{i_n}, \mathbf{Q}_{-n}^{\nu})$ , of the same set of variables]. Therefore, the proposed approximation function  $E(\mathbf{Z}; \mathbf{Z}^{\nu})$ , along with the resulting SCA-algorithm, i.e., Algorithm 2, are an innovative contribution of this work.

## V. DISTRIBUTED IMPLEMENTATION

To alleviate the communication overhead of a centralized implementation (Algorithm 2), in this section we devise *distributed* algorithms converging to local optimal solutions of  $\mathcal{P}$ . Following [31], the main idea is to choose the approximation functions  $\tilde{E}$  and  $\tilde{g}_{in}$  so that (on top of satisfying conditions P.1-P.3 and C.1-C.6, needed for convergence) the resulting convexified problems  $\mathcal{P}^{\nu}$  can be decomposed into (smaller) subproblems solvable in parallel across the SCeNBs, with limited signaling between the SCeNBs and the cloud.

Since the approximation function  $\tilde{E}$  introduced in (18) is (sum) separable in the optimization variables of the MUs in each cell, any choice of  $\tilde{g}_{i_n}$ 's enjoying the same decomposability structure leads naturally to convexified problems  $\mathcal{P}^{\nu}$ that can be readily decomposed across the SCeNBs by using standard primal or dual decomposition techniques. Of course there is more than one choice of  $\tilde{g}_{i_n}$  meeting the above requirements; all of them lead to *convergent* algorithms that however differ for convergence speed, complexity, communication overhead, and a-priori knowledge of the system parameters. As case study, in the following, we consider two representative valid approximants. The first candidate  $\tilde{g}_{i_n}$  is obtained exploiting the Lipschitz property of the gradient of the rate functions  $r_{i_n}$ , whereas the second one is based on an equivalent reformulation of  $\mathcal{P}$  introducing proper slack variables. The first choice offers a lot of flexibility in the design of distributed algorithms—both primal and dual-based schemes can be invoked—but it requires knowledge of all the Lipschitz constants. The second choice does not need this knowledge, but it involves a higher computational cost at the SCeNBs side, due to the presence of the slack variables.

# A. Per-cell distributed dual and primal decompositions

The approximation function  $\tilde{g}_{i_n}$  in (22) has the desired property of preserving the structure of the original constraint function  $g_{i_n}$  "as much as possible" by keeping the convex part  $r_{i_n}^+(\mathbf{Q})$  of  $r_{i_n}(\mathbf{Q})$  unaltered. Numerical results show that this choice leads to fast convergence schemes, see Sec. VI. However the structure of  $\tilde{g}_{i_n}$  prevents  $\mathcal{P}^{\nu}$  to be decomposed across the SCeNBs due to the *nonadditive* coupling among the variables  $\mathbf{Q}_n$  in  $r_{i_n}^+(\mathbf{Q})$ . To cope with this issue, we lower bound  $r_{i_n}^+(\mathbf{Q})$  [and thus upper bound  $\tilde{g}_{i_n}$  in (22)], so that we obtain an alternative approximation of  $g_{i_n}$  that is *separable in all* the  $\mathbf{Q}_n$ 's, while still satisfying C.1-C.6. Invoking the Lipschitz property of the (conjugate) gradients  $\nabla_{\mathbf{Q}_{i_n}^*} r_{i_n}^+(\bullet)$  on  $\mathcal{Q}$ , with constant  $L_{j_l,i_n}$  [given in (19) in Appendix B of the supporting material], we have

$$r_{i_n}^+(\mathbf{Q}) \ge \tilde{r}_{i_n}^+(\mathbf{Q}; \mathbf{Q}^{\nu}) \triangleq r_{i_n}^+(\mathbf{Q}^{\nu}) + \sum_{j_l \in \mathcal{I}} \left( \left\langle \mathbf{\Pi}_{j_l, i_n}^+(\mathbf{Q}^{\nu}), \mathbf{Q}_{j_l} - \mathbf{Q}_{j_l}^{\nu} \right\rangle - c_{j_l, i_n} \parallel \mathbf{Q}_{j_l} - \mathbf{Q}_{j_l}^{\nu} \parallel^2 \right),$$

for all  $\mathbf{Q}, \mathbf{Q}^{\nu} \in \mathcal{Q}$ , where each  $\mathbf{\Pi}_{j_l,i_n}^+(\mathbf{Q}^{\nu})$  and  $c_{j_l,i_n}$  are defined respectively as

$$\mathbf{\Pi}_{j_l,i_n}^+(\mathbf{Q}^{\nu}) \triangleq \begin{cases} \nabla_{\mathbf{Q}_{j_l}^*} r_{i_n}^+(\mathbf{Q}^{\nu}), & \text{if } l \neq n \text{ or } j_l = i_n, \\ \mathbf{0}, & \text{otherwise} \end{cases}$$
(26)

with  $\nabla_{\mathbf{Q}_{j_{l}}^{*}} r_{i_{n}}^{+}(\mathbf{Q}^{\nu}) = \mathbf{H}_{j_{l}n}^{H}(\mathbf{R}_{n}(\mathbf{Q}_{-n}^{\nu}) + \mathbf{H}_{i_{n}n}\mathbf{Q}_{i_{n}}^{\nu}\mathbf{H}_{i_{n}n}^{H})^{-1}\mathbf{H}_{j_{l}n}$ and

$$c_{j_l,i_n} \triangleq \begin{cases} L_{j_l,i_n}, & \text{if } l \neq n \text{ or } j_l = i_n, \\ 0, & \text{otherwise.} \end{cases}$$
(27)

Note that  $\tilde{r}_{i_n}^+(\mathbf{Q}; \mathbf{Q}^{\nu})$  is (sum) separable in the MUs' covariance matrices  $\mathbf{Q}_{i_n}$ 's. The desired approximant of  $g_{i_n}$  can be then obtained just replacing  $r_{i_n}^+(\mathbf{Q})$  in  $\tilde{g}_{i_n}$  with  $\tilde{r}_{i_n}^+(\mathbf{Q}; \mathbf{Q}^{\nu})$  [cf. (22)], resulting in

$$\tilde{q}_{i_n}(\mathbf{Q}, f_{i_n}; \mathbf{Q}^{\nu}) \triangleq -\tilde{r}_{i_n}^+(\mathbf{Q}; \mathbf{Q}^{\nu}) + \frac{c_{i_n} \cdot f_{i_n}}{f_{i_n} \cdot \tilde{T}_{i_n} - w_{i_n}} \\ -r_n^-(\mathbf{Q}_{-n}^{\nu}) - \sum_{j_l \in \mathcal{I}} \langle \mathbf{\Pi}_{j_l,n}^-(\mathbf{Q}^{\nu}), \mathbf{Q}_{j_l} - \mathbf{Q}_{j_l}^{\nu} \rangle \\ \triangleq \sum_{j_l \in \mathcal{I}} \tilde{q}_{j_l,i_n}(\mathbf{Q}_{j_l}; \mathbf{Q}^{\nu}) + \bar{q}_{i_n}(f_{i_n}; \mathbf{Q}^{\nu})$$
(28)

with  $\tilde{q}_{j_l,i_n}(\mathbf{Q}_{j_l};\mathbf{Q}^{\nu})$  and  $\bar{q}_{i_n}(f_{i_n};\mathbf{Q}^{\nu})$  given by

$$\begin{split} \tilde{q}_{j_l,i_n}(\mathbf{Q}_{j_l};\mathbf{Q}^{\nu}) &\triangleq c_{j_l,i_n} \parallel \mathbf{Q}_{j_l} - \mathbf{Q}_{j_l}^{\nu} \parallel^2 \\ - \left\langle \mathbf{\Pi}_{j_l,i_n}^+(\mathbf{Q}^{\nu}) + \mathbf{\Pi}_{j_l,n}^-(\mathbf{Q}^{\nu}), \mathbf{Q}_{j_l} - \mathbf{Q}_{j_l}^{\nu} \right\rangle, \\ \bar{q}_{i_n}(f_{i_n};\mathbf{Q}^{\nu}) &\triangleq \frac{c_{i_n} \cdot f_{i_n}}{f_{i_n} \cdot \tilde{T}_{i_n} - w_{i_n}} - r_{i_n}(\mathbf{Q}^{\nu}). \end{split}$$

It is not difficult to check that  $\tilde{q}_{i_n}(\mathbf{Q}, f_{i_n}; \mathbf{Q}^{\nu})$ , on top of being separable in the MUs' covariance matrices, also satisfies the required conditions C.1-C.6. Using  $\tilde{q}_{i_n}(\mathbf{Q}, f_{i_n}; \mathbf{Q}^{\nu})$  instead of  $\tilde{g}_{i_n}(\mathbf{Q}, f_{i_n}; \mathbf{Q}^{\nu})$ , the convexified subproblem replacing  $\mathcal{P}^{\nu}$  is: given  $\mathbf{Z}^{\nu} \in \mathcal{X}$ ,

$$\begin{split} \widehat{\mathbf{Z}}(\mathbf{Z}^{\nu}) &\triangleq \underset{\mathbf{Q},\mathbf{f}}{\operatorname{argmin}} \sum_{i_n \in \mathcal{I}} \widetilde{E}_{i_n}(\mathbf{Z}_{i_n}; \mathbf{Z}^{\nu}) \\ \text{s.t.} \quad \mathsf{a}) \sum_{j_l \in \mathcal{I}} \widetilde{q}_{j_l,i_n}(\mathbf{Q}_{j_l}; \mathbf{Q}^{\nu}) + \overline{q}_{i_n}(f_{i_n}; \mathbf{Q}^{\nu}) \leq 0, \\ \forall i_n \in \mathcal{I}, \\ \mathsf{b}) \sum_{i_n \in \mathcal{I}} f_{i_n} \leq f_T, \quad f_{i_n} \geq 0, \ \forall i_n \in \mathcal{I}, \\ \mathsf{c}) \mathbf{Q}_{i_n} \in \mathcal{Q}_{i_n}, \quad \forall i_n \in \mathcal{I}, \end{split}$$

where with a slight abuse of notation we still use  $\mathbf{Z}(\mathbf{Z}^{\nu}) \triangleq (\widehat{\mathbf{Q}}(\mathbf{Z}^{\nu}), \widehat{\mathbf{f}}(\mathbf{Z}^{\nu}))$  to denote the unique solution of  $\mathcal{P}_{d}^{\nu}$ .

Problem  $\mathcal{P}_d^{\nu}$  is now (sum) separable in the MUs' covariance matrices; it can be solved in a distributed way using standard primal or dual decomposition techniques. We briefly show next how to customize standard dual algorithms to  $\mathcal{P}_d^{\nu}$ .

1) Per-cell optimization via dual decomposition: The subproblems  $\mathcal{P}_d^{\nu}$  can be solved in a distributed way if the side constraints  $\tilde{q}_{in}(\mathbf{Q}, f_{in}; \mathbf{Q}^{\nu}) \leq 0$  are dualized (note that there is zero duality gap). The dual problem associated with  $\mathcal{P}_d^{\nu}$  is: given  $\mathbf{Z}^{\nu} \triangleq (\mathbf{Q}^{\nu}, \mathbf{f}^{\nu}) \in \mathcal{X}$ ,

$$\max_{\boldsymbol{\lambda} \triangleq ((\lambda_{i_n})_{i_n \in \mathcal{I}}, \lambda_f) \ge \mathbf{0}} D\left(\hat{\mathbf{Z}}(\boldsymbol{\lambda}; \mathbf{Z}^{\nu}), \boldsymbol{\lambda}; \mathbf{Z}^{\nu}\right)$$
(29)

where  $\hat{\mathbf{Z}}(\boldsymbol{\lambda}; \mathbf{Z}^{\nu}) \triangleq (\hat{\mathbf{Z}}_n(\boldsymbol{\lambda}; \mathbf{Z}^{\nu}))_{n=1}^{N_c}$ , with each  $\hat{\mathbf{Z}}_n(\boldsymbol{\lambda}; \mathbf{Z}^{\nu}) \triangleq (\hat{\mathbf{Q}}_n(\boldsymbol{\lambda}; \mathbf{Z}^{\nu}), \hat{\mathbf{f}}_n(\boldsymbol{\lambda}; \mathbf{Z}^{\nu})) = (\hat{\mathbf{Q}}_{i_n}(\boldsymbol{\lambda}; \mathbf{Z}^{\nu}), \hat{\mathbf{f}}_{i_n}(\boldsymbol{\lambda}; \mathbf{Z}^{\nu}))_{i=1}^{K_n}$ , is the unique minimizer of the Lagrangian function associated with  $\mathcal{P}_d^{\nu}$ , which after reorganizing terms can be written as

$$\hat{\mathbf{Z}}(\boldsymbol{\lambda};\mathbf{Z}^{\nu}) \triangleq \underset{\mathbf{Q}\in\mathcal{Q},\mathbf{f}\in\mathbb{R}_{+}^{|\mathcal{I}|}}{\operatorname{argmin}} \sum_{n=1}^{N_{c}} \left(\mathcal{L}_{\mathbf{Q}_{n}}(\mathbf{Q}_{n},\boldsymbol{\lambda};\mathbf{Q}^{\nu}) + \mathcal{L}_{\mathbf{f}_{n}}(\mathbf{f}_{n},\boldsymbol{\lambda};\mathbf{f}_{n}^{\nu})\right)$$
(30)

where 
$$\mathbf{Q}_n \triangleq (\mathbf{Q}_{i_n})_{i=1}^{K_n}$$
,  $\mathbf{f}_n \triangleq (f_{i_n})_{i=1}^{K_n}$ , and

$$\mathcal{L}_{\mathbf{Q}_{n}}(\mathbf{Q}_{n},\boldsymbol{\lambda};\mathbf{Q}^{\nu}) = \sum_{i=1}^{K_{n}} \left\{ \tilde{E}_{i_{n}}(\mathbf{Q}_{i_{n}},f_{i_{n}}^{\nu};\mathbf{Z}^{\nu}) + \sum_{j_{l}\in\mathcal{I}}\lambda_{j_{l}}\tilde{q}_{i_{n},j_{l}}(\mathbf{Q}_{i_{n}};\mathbf{Q}^{\nu}) \right\},$$
$$\mathcal{L}_{\mathbf{f}_{n}}(\mathbf{f}_{n},\boldsymbol{\lambda};\mathbf{f}_{n}^{\nu}) = \sum_{i=1}^{K_{n}} \left\{ \frac{c_{f}}{2} (f_{i_{n}} - f_{i_{n}}^{\nu})^{2} + \frac{\lambda_{i_{n}}\cdot c_{i_{n}}\cdot f_{i_{n}}}{f_{i_{n}}\cdot \tilde{T}_{i_{n}} - \omega_{i_{n}}} + \lambda_{f}f_{i_{n}} \right\}$$
(31)

Note that, thanks to the separability structure of the Lagrangian function, the optimal solutions  $\hat{\mathbf{Z}}_n(\boldsymbol{\lambda}; \mathbf{Z}^{\nu}) =$ 

Algorithm 3 : Distributed implementation of S.2 in Alg. 2.

**Initial data:**  $\lambda^0 \ge 0$ ,  $\mathbf{Z}^{\nu} = (\mathbf{Q}^{\nu}, \mathbf{f}^{\nu})$ ,  $\{\beta_k\} > 0$ . Set k = 0, (S.1): If  $\lambda^k$  satisfies a suitable termination criterion:STOP; (S.2): For each SCeNB *n*, compute in parallel  $\mathbf{Q}_n^{k+1}(\lambda^k; \mathbf{z}^{\nu})$ and  $\mathbf{f}_n^{k+1}(\lambda^k; \mathbf{z}^{\nu})$  [cf. (32)];

(S.3): Update at the master node  $\lambda^{k+1}$  according to

$$\lambda_{i_n}^{k+1} \triangleq \left[ \lambda_{i_n}^k + \beta_k \left( \sum_{j_l \in \mathcal{I}} \tilde{q}_{j_l, i_n} (\mathbf{Q}_{j_l}; \mathbf{Q}^{\nu}) + \bar{q}_{i_n} (f_{i_n}; \mathbf{Q}^{\nu}) \right) \right]^\top$$
$$\forall i_n \in \mathcal{I}$$
$$\lambda_f^{k+1} \triangleq \left[ \lambda_f^k + \beta_k \left( \sum_{j_l \in \mathcal{I}} f_{i_n}^{k+1} - f_T \right) \right]^+$$

(S.4):  $k \leftarrow k+1$  and go back to (S.1).

 $(\hat{\mathbf{Q}}_n(\boldsymbol{\lambda}; \mathbf{Q}^{\nu}), \hat{\mathbf{f}}_n(\boldsymbol{\lambda}; \mathbf{f}^{\nu}))$  of (30) can be computed in parallel across the SCeNBs, solving each SCeNBs *n* the following strongly convex problems: given  $\boldsymbol{\lambda} \ge \mathbf{0}$ ,

$$\hat{\mathbf{Q}}_{n}(\boldsymbol{\lambda}; \mathbf{Q}^{\nu}) \triangleq \operatorname{argmin}_{\mathbf{Q}_{n} \in \Pi_{i=1}^{K_{n}} \mathcal{Q}_{i_{n}}} \{ \mathcal{L}_{\mathbf{Q}_{n}}(\mathbf{Q}_{n}, \boldsymbol{\lambda}; \mathbf{Q}^{\nu}) \}$$

$$\hat{\mathbf{f}}_{n}(\boldsymbol{\lambda}; \mathbf{f}^{\nu}) \triangleq \operatorname{argmin}_{\mathbf{f}_{n} \in \mathbb{R}^{K_{n}}_{+}} \{ \mathcal{L}_{\mathbf{f}_{n}}(\mathbf{f}_{n}, \boldsymbol{\lambda}; \mathbf{f}^{\nu}_{n}) \}.$$
(32)

The solution of  $\mathcal{P}_d^{\nu}$  can be then computed solving the dual problem (29). It is not difficult to prove that the dual function D is differentiable with Lipschitz gradient. One can then solve (29) using, e.g., the gradient-based algorithm with diminishing step-size described in Algorithm 3, whose convergence is stated in Theorem 3 (the proof follows standard arguments and thus is omitted, because of space limitations).

**Theorem 3.** Given  $\mathcal{P}_d^{\nu}$ , choose  $\{\beta_k\}$  so that  $\beta_k > 0$ ,  $\beta_k \rightarrow 0$ ,  $\sum_k \beta_k = +\infty$ , and  $\sum_k (\beta_k)^2 < \infty$ . Then, the sequence  $\{\lambda_k\}$  generated by Algorithm 3 converges to a solution of (29). Therefore, the sequence  $\{\hat{\mathbf{Z}}^k(\lambda_k; \mathbf{Z}^{\nu})\}_k$  converges to the unique solution of  $\mathcal{P}_d^{\nu}$ .

## B. Alternative decomposition via slack variables

In this section we present an alternative decomposition strategy of problem  $\mathcal{P}$  that does not require the knowledge of the Lipschitz constants  $L_{j_l,i_n}$ . At the basis of our approach there is an equivalent reformulation of  $\mathcal{P}$  based on the introduction of proper slack variables that are instrumental to decouple in each  $r_{i_n}^+(\mathbf{Q})$  [cf. (20)] the covariance matrix  $\mathbf{Q}_{i_n}$  of user  $i_n$ from those of the MUs in the other cells-the interference term  $\mathbf{R}_n(\mathbf{Q}_{-n})$  [cf. (4)]. More specifically, introducing the slack variables  $\mathbf{Y}_{i_n}$ , and

$$\mathbf{I}_{i_n}(\mathbf{Q}) \triangleq \sum_{j_m \in \mathcal{I}, m \neq n} \mathbf{H}_{j_m n} \mathbf{Q}_{j_m} \mathbf{H}_{j_m n}^H + \mathbf{H}_{i_n n} \mathbf{Q}_{i_n} \mathbf{H}_{i_n n}^H,$$
(33)

we can write

$$r_{i_n}^+(\mathbf{Q}) = \overline{r}_{i_n}^+(\mathbf{Y}),\tag{34}$$

with

$$\overline{r}_{i_n}^+(\mathbf{Y}) \triangleq \log_2 \det \left( \mathbf{R}_w + \mathbf{Y}_{i_n} \right) \text{ and } \mathbf{Y}_{i_n} = \mathbf{I}_{i_n}(\mathbf{Q}).$$
 (35)

Using (34), (35), and  $g_{i_n}(\mathbf{Q}, f_{i_n})$  written as in (21), the original offloading problem  $\mathcal{P}$  can be rewritten in the following equivalent form: denoting  $\mathbf{Y} \triangleq (\mathbf{Y}_{i_n})_{i_n \in \mathcal{I}}$ ,

$$\min_{\mathbf{Q}, \mathbf{f}, \mathbf{Y}} E(\mathbf{Q})$$
s.t. a)  $-\overline{r}_{i_n}^+(\mathbf{Y}_{i_n}) - r_n^-(\mathbf{Q}_{-n}) + \frac{c_{i_n} \cdot f_{i_n}}{f_{i_n} \cdot T_{i_n} - w_{i_n}} \leq 0, \forall i_n \in \mathcal{I}$ 
b)  $\sum_{i_n \in \mathcal{I}} f_{i_n} \leq f_T, \quad f_{i_n} \geq 0, \quad \forall i_n \in \mathcal{I},$ 
c)  $\mathbf{Q}_{i_n} \in \mathcal{Q}_{i_n}, \qquad \forall i_n \in \mathcal{I},$ 
d)  $\mathbf{0} \leq \mathbf{Y}_{i_n} \leq \mathbf{I}_{i_n}(\mathbf{Q}), \qquad \forall i_n \in \mathcal{I}.$ 
 $(\tilde{\mathcal{P}})$ 

We denote by  $\hat{\mathcal{X}}$  the feasible set of  $\hat{\mathcal{P}}$ . The equivalence between  $\mathcal{P}$  and  $\tilde{\mathcal{P}}$  is stated next.

**Lemma 4.** Given the nonconvex problems  $\mathcal{P}$  and  $\tilde{\mathcal{P}}$ , the following hold:

(a): Every feasible point of  $\tilde{\mathcal{P}}$  (or  $\mathcal{P}$ ) is regular (i.e., satisfies the Mangasarian-Fromovits Constraint Qualification [42]);

(b):  $\mathcal{P}$  and  $\mathcal{P}$  are equivalent in the following sense. If  $(\bar{\mathbf{Q}}, \bar{\mathbf{f}})$  is a stationary solution of  $\mathcal{P}$ , then there exists a  $\bar{\mathbf{Y}}$  such that  $(\bar{\mathbf{Q}}, \bar{\mathbf{f}}, \bar{\mathbf{Y}})$  is a stationary solution of  $\tilde{\mathcal{P}}$ ; and viceversa.  $\Box$ 

Condition (a) in the lemma guarantees the existence of stationary points of  $\tilde{\mathcal{P}}$ , whereas (b) allows us to compute (stationary) solutions of  $\mathcal{P}$  solving  $\tilde{\mathcal{P}}$ .

We convexify next  $\tilde{\mathcal{P}}$  following the same guidelines as in Sec. IV [see P.1-P.3 and C.1-C.6]. Introducing

$$\tilde{g}_{i_n}(\mathbf{Q}, f_{i_n}, \mathbf{Y}_{i_n}; \mathbf{Q}^{\nu}) \triangleq -\overline{r}_{i_n}^+(\mathbf{Y}_{i_n}) + \frac{c_{i_n} \cdot f_{i_n}}{f_{i_n} \cdot \widetilde{T}_{i_n} - w_{i_n}} - r_n^-(\mathbf{Q}_{-n}^{\nu}) - \sum_{j_m \in \mathcal{I}} \left\langle \mathbf{\Pi}_{j_m, n}^-(\mathbf{Q}^{\nu}), \mathbf{Q}_{j_m} - \mathbf{Q}_{j_m}^{\nu} \right\rangle,$$
(36)

and using the same approximant  $\tilde{E}(\mathbf{Z}; \mathbf{Z}^{\nu})$  as defined in (16), we have: given a feasible  $\mathbf{W}^{\nu} \triangleq (\mathbf{Z}^{\nu}, \mathbf{Y}^{\nu})$ ,

$$\begin{split} \hat{\mathbf{W}}(\mathbf{W}^{\nu}) &\triangleq \underset{\mathbf{Q}, \mathbf{f}, \mathbf{Y}}{\operatorname{argmin}} \quad \tilde{E}(\mathbf{Z}; \mathbf{Z}^{\nu}) + \frac{c_{\mathbf{Y}}}{2} \|\mathbf{Y} - \mathbf{Y}^{\nu}\|^{2} \\ \text{s.t. a)} \quad \tilde{g}_{i_{n}}(\mathbf{Q}, , f_{i_{n}}, \mathbf{Y}_{i_{n}}; \mathbf{Q}^{\nu}) \leq 0, \ \forall i_{n} \in \mathcal{I}, \\ \text{b)} \sum_{i_{n} \in \mathcal{I}} f_{i_{n}} \leq f_{T}, \quad f_{i_{n}} \geq 0, \quad \forall i_{n} \in \mathcal{I}, \\ \text{c)} \quad \mathbf{Q}_{i_{n}} \in \mathcal{Q}_{i_{n}}, \quad \forall i_{n} \in \mathcal{I}, \\ \text{d}) \quad \mathbf{0} \preceq \mathbf{Y}_{i_{n}} \preceq \mathbf{I}_{i_{n}}(\mathbf{Q}), \forall i_{n} \in \mathcal{I} \\ (\widetilde{P}^{\nu}) \end{split}$$

where  $\hat{\mathbf{W}}(\mathbf{W}^{\nu}) = (\hat{\mathbf{Q}}(\mathbf{W}^{\nu}), \hat{\mathbf{f}}(\mathbf{W}^{\nu}), \hat{\mathbf{Y}}(\mathbf{W}^{\nu}))$  denotes the unique solution of  $\widetilde{P}^{\nu}$ , and  $c_{\mathbf{Y}}$  is an arbitrary positive constant.

The stationary solutions of  $\tilde{\mathcal{P}}$  (and thus  $\mathcal{P}$ ) can be computed solving the sequence of strongly convex problems  $\tilde{P}^{\nu}$ . The formal description of the scheme is still given by Algorithm 2 wherein in Step 2,  $\hat{\mathbf{Z}}(\mathbf{Z}^{\nu})$  is replaced by  $\hat{\mathbf{W}}(\mathbf{W}^{\nu})$ ; convergence is guaranteed under conditions in Theorem 2.

The last thing left is showing how to solve each subproblem  $\widetilde{P}^{\nu}$  in a distributed way. Problem  $\widetilde{P}^{\nu}$  can be decoupled across the SCeNB's in the dual domain (note that there is zero duality gap). Indeed, denoting by  $\mathbf{W} \triangleq (\mathbf{Q}, \mathbf{f}, \mathbf{Y})$ , and  $\boldsymbol{\lambda} \triangleq ((\lambda_{i_n})_{i_n \in \mathcal{I}}, \lambda_f)$  and  $\boldsymbol{\Omega} \triangleq (\boldsymbol{\Omega}_{i_n} \succeq \mathbf{0})_{i_n \in \mathcal{I}}$  the multipliers associated with the constraints (a), (b), and (d), respectively,

the (partial) Lagrangian has the following *additive* structure:

$$egin{aligned} \mathcal{L}(\mathbf{W}, oldsymbol{\lambda}, \Omega; \mathbf{Q}^
u) &\triangleq \sum_{n=1}^{N_c} \left\{ \mathcal{L}_{\mathbf{Q}_n}(\mathbf{Q}_n, oldsymbol{\lambda}, \Omega; \mathbf{Y}^
u) + \mathcal{L}_{\mathbf{Y}_n}(\mathbf{Y}_n, oldsymbol{\lambda}, \Omega; \mathbf{W}^
u) + \mathcal{L}_{\mathbf{f}_n}(\mathbf{f}_n, oldsymbol{\lambda}, \mathbf{f}_n^
u) 
ight\}, \end{aligned}$$

where

$$\begin{split} \mathcal{L}_{\mathbf{Q}_{n}}(\mathbf{Q}_{n},\boldsymbol{\lambda},\boldsymbol{\Omega};\mathbf{W}^{\nu}) = & \sum_{i=1}^{K_{n}} \left\{ \tilde{E}_{i_{n}}(\mathbf{Q}_{i_{n}},f_{i_{n}}^{\nu};\mathbf{Z}^{\nu}) - \lambda_{i_{n}}r_{n}^{-}(\mathbf{Q}_{-n}^{\nu}) \\ & - \sum_{j_{m}\in\mathcal{I}}\lambda_{j_{m}} \left\langle \mathbf{\Pi}_{i_{n},j_{m}}^{-}(\mathbf{Q}^{\nu}),\mathbf{Q}_{i_{n}} - \mathbf{Q}_{i_{n}}^{\nu} \right\rangle \\ & - \sum_{j_{m}\in\mathcal{I},m\neq n} \left\langle \boldsymbol{\Omega}_{j_{m}},\mathbf{H}_{i_{n}m}\mathbf{Q}_{i_{n}}\mathbf{H}_{i_{n}m}^{H} \right\rangle \\ & - \left\langle \boldsymbol{\Omega}_{i_{n}},\mathbf{H}_{i_{n}n}\mathbf{Q}_{i_{n}}\mathbf{H}_{i_{n}m}^{H} \right\rangle \right\}, \\ \mathcal{L}_{\mathbf{Y}_{n}}(\mathbf{Y}_{n},\boldsymbol{\lambda},\boldsymbol{\Omega};\mathbf{W}^{\nu}) = \sum_{i=1}^{K_{n}} \left\{ -\lambda_{i_{n}}r_{i_{n}}^{+}(\mathbf{Y}_{i_{n}}) + \left\langle \boldsymbol{\Omega}_{i_{n}},\mathbf{Y}_{i_{n}} \right\rangle \\ & + \frac{c_{\mathbf{Y}}}{2} \|\mathbf{Y}_{i_{n}} - \mathbf{Y}_{i_{n}}^{\nu}\|^{2} \right\}, \end{split}$$

and  $\mathcal{L}_{\mathbf{f}_n}(\mathbf{f}_n, \boldsymbol{\lambda}, \mathbf{f}_n^{\nu})$  is given by (31). The minimization of  $\mathcal{L}(\mathbf{W}, \boldsymbol{\lambda}, \boldsymbol{\Omega}; \mathbf{W}^{\nu})$  w.r.t.  $\mathbf{W} = (\mathbf{Q}, \mathbf{f}, \mathbf{Y}) \triangleq (\mathbf{Q}_n, \mathbf{f}_n, \mathbf{Y}_n)_{n=1}^{N_c}$ becomes then

$$D(\boldsymbol{\lambda}, \boldsymbol{\Omega}; \mathbf{W}^{\nu}) \triangleq \sum_{n=1}^{N_{c}} \left( \min_{\mathbf{Q}_{n} \in \mathcal{Q}} \mathcal{L}_{\mathbf{Q}_{n}}(\mathbf{Q}_{n}, \boldsymbol{\lambda}, \boldsymbol{\Omega}; \mathbf{W}^{\nu}) + \min_{\substack{\mathbf{Y}_{i_{n}} \succeq \mathbf{0} \\ i_{n} \in \mathcal{I}}} \mathcal{L}_{\mathbf{Y}_{n}}(\mathbf{Y}_{n}, \boldsymbol{\lambda}, \boldsymbol{\Omega}; \mathbf{W}^{\nu}) + \min_{\mathbf{f} \in \mathbb{R}^{|\mathcal{I}|}_{+}} \mathcal{L}_{\mathbf{f}_{n}}(\mathbf{f}_{n}, \boldsymbol{\lambda}, \mathbf{f}_{n}^{\nu}) \right)$$
(37)

whose unique solutions  $\hat{\mathbf{W}}(\boldsymbol{\lambda}, \boldsymbol{\Omega}; \mathbf{W}^{\nu}) \triangleq (\hat{\mathbf{Q}}_n(\boldsymbol{\lambda}, \boldsymbol{\Omega}; \mathbf{Q}^{\nu}), \hat{\mathbf{Y}}_n(\boldsymbol{\lambda}, \boldsymbol{\Omega}; \mathbf{Y}^{\nu}), \hat{\mathbf{f}}_n(\boldsymbol{\lambda}; \mathbf{f}^{\nu}))_{n=1}^{N_c}$  can be computed in parallel across the SCeNBs n:

$$\hat{\mathbf{Q}}_{n}(\boldsymbol{\lambda}, \boldsymbol{\Omega}; \mathbf{Q}^{\nu}) \triangleq \underset{\mathbf{Q}_{n} \in \mathcal{Q}_{n}}{\operatorname{argmin}} \left\{ \mathcal{L}_{\mathbf{Q}_{n}}(\mathbf{Q}_{n}, \boldsymbol{\lambda}, \boldsymbol{\Omega}; \mathbf{Q}^{\nu}) \right\}$$
(38)

$$\hat{\mathbf{Y}}_{n}(\boldsymbol{\lambda}, \boldsymbol{\Omega}; \mathbf{Y}^{\nu}) \triangleq \operatorname*{argmin}_{(\mathbf{Y}_{i_{n}} \succeq \mathbf{0})_{i=1}^{K_{n}}} \{ \mathcal{L}_{\mathbf{Y}_{n}}(\mathbf{Y}_{n}, \boldsymbol{\lambda}, \boldsymbol{\Omega}; \mathbf{Y}^{\nu}) \}$$
(39)

$$\hat{\mathbf{f}}_{n}(\boldsymbol{\lambda};\mathbf{f}^{\nu}) \triangleq \underset{\mathbf{f}_{n} \in \mathbb{R}_{+}^{K_{n}}}{\operatorname{argmin}} \left\{ \mathcal{L}_{\mathbf{f}_{n}}(\mathbf{f}_{n},\boldsymbol{\lambda};\mathbf{f}_{n}^{\nu}) \right\}.$$
(40)

Interestingly, problem (39) admits a closed form solution.

**Lemma 5.** Let  $\mathbf{U}_{i_n}^H \mathbf{D}_{i_n} \mathbf{U}_{i_n}$  be the eigenvalue/eigenvector decomposition of  $c_{\mathbf{Y}} \mathbf{Y}_{i_n}^{\nu} - \mathbf{\Omega}_{i_n}$ , with  $\mathbf{D}_{i_n} = diag((d_{i_n,j})_{j=1}^{n_{R_n}})$ . The optimal solution of problem (39) is

$$\mathbf{Y}_{i_n} = \mathbf{U}_{i_n} \mathbf{D}_{\mathbf{Y}_{i_n}} \mathbf{U}_{i_n}^H \tag{41}$$

with  $\mathbf{D}_{\mathbf{Y}_{i_n}} = diag((y_{i_n,j})_{j=1}^{n_{R_n}})$  given by

$$y_{i_n,j} = \left[ -\left(\frac{\sigma_w^2}{2} - \frac{d_{i_n,j}}{2c_{\mathbf{Y}}}\right) + \sqrt{\left(\frac{\sigma_w^2}{2} + \frac{d_{i_n,j}}{2c_{\mathbf{Y}}}\right)^2 + \frac{\lambda_{i_n}}{2c_{\mathbf{Y}}}} \right]^+.$$

*Proof.* See Appendix C in the supporting material for the proof here omitted for lack of space. 

Given  $\hat{\mathbf{W}}(\boldsymbol{\lambda}, \boldsymbol{\Omega}; \mathbf{W}^{\nu})$ , the dual problem associated with  $\widetilde{P}^{\nu}$ is

$$\max_{\boldsymbol{\lambda} \ge 0, (\boldsymbol{\Omega}_{i_n} \succeq \boldsymbol{0})_{i_n} \in \mathcal{I}} \quad D(\boldsymbol{\lambda}, \boldsymbol{\Omega}; \mathbf{W}^{\nu}),$$
(42)

with  $D(\lambda, \Omega; \mathbf{W}^{\nu})$  defined in (37). It can be show that the dual function is  $C^2$ , with Hessian Lipschitz continuous with respect to  $\mathbf{W}^{\nu}$  on  $\mathcal{X}$ . Then, the dual problem (42) can be solved using either first or second order methods. An instance of gradientbased schemes is given in Algorithm 4, whose convergence is guaranteed under the same conditions as in the Theorem 3. In S.3, the symbol  $[A]_+$  denotes the Euclidean projection of the square matrix A onto the convex set of positive semidefinite matrices (having the same size of A).

A faster algorithm solving the dual problem can be readily obtained using second order information. It is sufficient to replace the update of the multipliers in Step 3 of Algorithm 4 with the following (convergence is still guaranteed by Theorem 3):

$$\lambda_{i_n}^{k+1} = \lambda_{i_n}^k + \beta_k (\hat{\lambda}_{i_n}^{k+1} - \lambda_{i_n}^k), \quad \forall i_n \in \mathcal{I}$$
  
$$\mathbf{\Omega}_{i_n}^{k+1} \triangleq \mathbf{\Omega}_{i_n}^k + \beta_k (\hat{\mathbf{\Omega}}_{i_n}^{k+1} - \mathbf{\Omega}_{i_n}^k), \forall i_n \in \mathcal{I} \qquad (43)$$
  
$$\lambda_f^{k+1} = \lambda_f^k + \beta_k (\hat{\lambda}_f^{k+1} - \lambda_f^k)$$

where

$$\hat{\lambda}_{i_n}^{k+1} \triangleq \left[ \hat{\lambda}_{i_n}^k + (\nabla_{\lambda_{i_n}}^2 D(\hat{\mathbf{W}}^{k+1}, \boldsymbol{\lambda}, \boldsymbol{\Omega}; \mathbf{W}^{\nu}))^{-1} \\ \cdot \nabla_{\lambda_{i_n}} D(\hat{\mathbf{W}}^{k+1}, \boldsymbol{\lambda}, \boldsymbol{\Omega}; \mathbf{W}^{\nu}) \right]^+,$$
(44)

$$\operatorname{vec}\left(\hat{\boldsymbol{\Omega}}_{i_{n}}^{k+1}\right) \triangleq \left[\operatorname{vec}\left(\hat{\boldsymbol{\Omega}}_{i_{n}}^{k}\right) + \left(\nabla_{\operatorname{vec}\left(\boldsymbol{\Omega}_{i_{n}}^{*}\right)}^{2} D(\hat{\mathbf{W}}^{k+1}, \boldsymbol{\lambda}, \boldsymbol{\Omega}; \mathbf{W}^{\nu})\right)^{-1} \\ \cdot \operatorname{vec}\left(\nabla_{\boldsymbol{\Omega}_{i_{n}}^{*}} D(\hat{\mathbf{W}}^{k+1}, \boldsymbol{\lambda}, \boldsymbol{\Omega}; \mathbf{W}^{\nu})\right)\right]_{+},$$

$$(45)$$

$$\hat{\lambda}_{f}^{k+1} \triangleq \left[ \hat{\lambda}_{f}^{k} + (\nabla_{\lambda_{f}}^{2} D(\hat{\mathbf{W}}^{k+1}, \boldsymbol{\lambda}, \boldsymbol{\Omega}; \mathbf{W}^{\nu}))^{-1} \cdot \nabla_{\lambda_{f}} D(\hat{\mathbf{W}}^{k+1}, \boldsymbol{\lambda}, \boldsymbol{\Omega}; \mathbf{W}^{\nu}) \right]^{+}.$$
(46)

Algorithm 4 : Distributed dual scheme solving  $\widetilde{P}^{\nu}$ Initial data:  $\lambda^0 \geq 0$ ,  $\Omega^0 \succeq 0$ ,  $\mathbf{W}^{\nu} = (\mathbf{Q}^{\nu}, \mathbf{Y}^{\nu}, \mathbf{f}^{\nu})$ ,  $\{\beta_k\}_k > 0$ 0. Set k = 0,

(S.1): If  $\lambda^k$ ,  $\Omega^k$  satisfy a suitable termination criterion:STOP; (S.2): For each SCeNB *n*, compute in parallel  $\mathbf{Q}_n^{k+1}(\boldsymbol{\lambda}^k; \boldsymbol{\Omega}^k; \mathbf{W}^{\nu}), \mathbf{Y}_n^{k+1}(\boldsymbol{\lambda}^k; \boldsymbol{\Omega}^k; \mathbf{W}^{\nu})$  and  $\mathbf{f}_n^{k+1}(\boldsymbol{\lambda}^k; \mathbf{W}^{\nu})$ solving (38)-(40);

(S.3): Update at the master node  $\lambda$  and  $\Omega$  according to

$$\begin{split} \lambda_{i_n}^{k+1} &\triangleq \left[\lambda_{i_n}^k + \beta_k \tilde{g}_{i_n} (\mathbf{Q}_{i_n}^{k+1}, \mathbf{Q}_{-n}^{k+1}, f_{i_n}^{k+1}; \mathbf{Q}^{\nu}, f_{i_n}^{\nu})\right]^+, \ \forall i_n, \\ \lambda_f^{k+1} &\triangleq \left[\lambda_f^k + \beta_k \left(\sum_{i_n \in \mathcal{I}} f_{i_n}^{k+1} - f_T\right)\right]^+ \\ \mathbf{\Omega}_{i_n}^{k+1} &\triangleq \left[\mathbf{\Omega}_{i_n}^k + \beta_k \left(\mathbf{Y}_{i_n}^{k+1} - \mathbf{I}_{i_n} (\mathbf{Q}^{k+1})\right)\right]_+, \ \forall i_n \in \mathcal{I} \end{split}$$

(S.4):  $k \leftarrow k+1$  and go back to (S.1).

The explicit expression of the Hessian matrices and gradients in (44)-(46) is given in Appendix D in the supporting document and here omitted for lack of space. Numerical results show that using second order information significantly enhances practical convergence speed.

#### VI. NUMERICAL RESULTS

In this section we present some numerical results to assess the effectiveness of the proposed joint optimization of the communication and computational resources.

The simulated scenario is the following. We consider a network composed of  $N_c = 2$  cells, where all transceivers are equipped with  $n_T = n_R = 2$  antennas (unless stated otherwise). In each cell, there are  $K_n = 4$  active users, randomly deployed. In all our experiments the system parameters are set as (unless stated otherwise):  $f_T = 2 \cdot 10^7$ ,  $\tilde{T} = 0.1$ ,  $w = 10^5$ ,  $\mathbf{R}_w = N_0 \mathbf{I}_{n_r}$ ,  $\operatorname{snr} = 10$  dB. This choice guarantees the nonemptiness of the feasible set  $\mathcal{X}$ ; the constant  $\alpha$  in the diminishing step-size rule (24) is chosen as  $\alpha = 1e-4$ , and the termination accuracy  $\delta$  is set to  $10^{-3}$ .

*Example* # 1: *Joint vs. disjoint optimization.* We start comparing the energy consumption of the proposed offloading strategy with a method where communication and computational resources are optimized separately. The benchmark used to assess the relative merits of our approach is an instance of Algorithm 2 wherein the computational rates  $f_{i_n}$  are not optimized but set proportional to the computational load of each user, while meeting the computational rate constraint  $f_T$  with equality, i.e.,  $f_{i_n} = w_{i_n} f_T / \sum_{i_n \in \mathcal{I}} w_{i_n}$  CPU cycles/second. We termed such a method Disjoint Resource Allocation (DRA) algorithm. Note that this algorithm is still guaranteed to converge by Theorem 2. An important parameter useful to assess the usefulness of offloading algorithms is the ratio  $\eta_{i_n} := w_{i_n}/b_{i_n}$  between the computational load  $w_{i_n}$  to be transferred and the number of bits  $b_{i_n}$  enabling the transfer. Fig. 1 shows an example of overall energy consumption, assuming the same ratio  $\eta_{i_n} := \eta$  for all users, obtained using Algorithm 2 and DRA algorithm. In particular,  $\eta$  is varied keeping a fixed work load w and changing the number  $b_{i_n}$ of bits to be sent. The radio channels are Rayleigh fading and the results are averages over 100 independent channel realizations. Fig. 1 shows a few interesting features: i) the

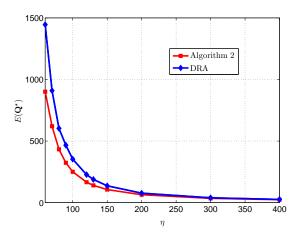


Fig. 1. Energy consumption vs.  $\eta = w_{i_n}/b_{i_n}$  for Algorithm 2 and for DRA.

joint optimization yields a considerable gain with respect to the disjoint optimization for applications having a low ratio  $\eta$ , i.e., applications with a high number of bits to be transferred, for a given computational load w; ii) the overall

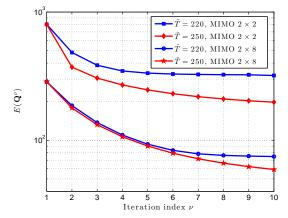


Fig. 2. Convergence speed: Optimal energy vs. the iteration index for different values of  $\tilde{T}$ .

energy consumption decreases for computationally intensive applications, i.e., applications characterized by a high  $\eta$ .

Example # 2: On the convergence speed. To test the convergence speed of Algorithm 2, Fig. 2 shows the average energy consumption  $E(\mathbf{Q}^{\nu})$  versus the iteration index  $\nu$ , for different values of the maximum latency  $\tilde{T}_{i_n}$  (assumed to be equal for all users) and different number of receive antennas. The curves are averaged over 100 independent channel realizations. The interesting result is that the proposed algorithm converges in very few iterations. Moreover, as expected, the energy consumption increases as the delay constraint becomes more stringent because more transmit energy has to be used to respect the latency limit. Finally, it is worth noticing the gain achievable by increasing the number of receive antennas.

Since the overall optimization problem is non-convex, the proposed algorithm may fall into a local minimum. To evaluate this aspect, we ran our algorithm under 1,000 independent initializations of the initial parameter setting  $\mathbf{Z}^0 = (\mathbf{Q}^0, \mathbf{f}^0) \in \mathcal{X}$  of Algorithm 2 and, quite interestingly, we always ended up with practically the same result, meaning that the differences where within the third decimal point.

*Example # 3: Distributed Algorithms.* Finally, we tested the efficiency of the distributed algorithms proposed in Section V. We assume  $P_{i_n} = P_T = 1000$ ,  $\alpha = 1e-5$  and the termination accuracy  $\delta$  is set to  $10^{-2}$ . Fig. 3 shows the energy evolution versus the iteration index m, which counts the overall number of (inner and outer) iterations in Algorithm 2. More specifically, we compared three different algorithms used to run Step 2, namely: the dual-decomposition method described in Algorithm 3, the dual-scheme based on the reformulation of the nonconvex problem  $\mathcal{P}$  using slack-variables as given in Algorithm 4, and its accelerated version based on the Newton implementation (43). All implementations are quite fast. As expected, using second order information enhances convergence speed.

# VII. CONCLUSIONS

In this paper we formulated the computation offloading problem in a multi-cell mobile edge-computing scenario, where a dense deployment of radio access points facilitates proximity high bandwidth access to computational resources, but increases also intercell interference. We formulated the

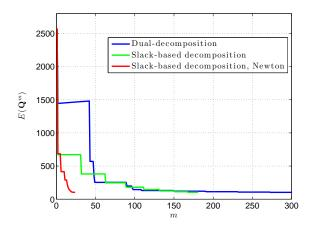


Fig. 3. Evolution of the global energy for the distributed algorithms vs. the iteration index m.

resource optimization problem as the joint optimization of radio and computational resources, aimed at minimizing MUs' energy consumption, under latency and power budget constraints. In the single-user case, we computed the global optimal solution of the resulting nonconvex optimization problem in closed form. In the more general multi-cell multiuser scenario, we developed centralized and distributed SCAbased algorithms with provable convergence to local optimal solutions of the nonconvex problem. Numerical results show that our algorithms outperform disjoint optimization schemes. Furthermore, the results show, as expected, that offloading is more convenient for applications with high computational load and small number of bits to be exchanged to enable program migration.

#### APPENDIX

# A. Proof of Theorem 1

(a) It is sufficient to prove the following two facts.

**Fact 1:** Any stationary point of the nonconvex problem  $\mathcal{P}_s$  is a global optimal solution of the problem.

Fact 2: Any stationary point of the *convex* problem  $Q_s$  (and thus a globally optimal solution to  $Q_s$ ), is also a stationary point of  $\mathcal{P}_s$ , and viceversa.

Proof of Fact 1: Invoking [43, Theorem 3.39], it is sufficient to show that the objective function  $E(\mathbf{Q})$  is a pseudo-convex function on the convex set  $\mathcal{X}_s$ , i.e., [43, Def. 3.1.3]

$$\forall \mathbf{Q}, \mathbf{Y} \in \mathcal{X}_s : E(\mathbf{Q}) < E(\mathbf{Y}) \Rightarrow \langle \nabla_{\mathbf{Q}^*} E(\mathbf{Y}), \mathbf{Q} - \mathbf{Y} \rangle < 0.$$
(47)

Fix  $\mathbf{Y} \in \mathcal{X}_s$ , and introduce the *convex*  $\mathcal{C}^1$  function  $\phi_{\mathbf{Y}}$ :  $\mathcal{X}_s \to \mathbb{R}$  defined as

$$\phi_{\mathbf{Y}}(\mathbf{Q}) \triangleq \operatorname{tr}(\mathbf{Q}) \cdot r(\mathbf{Y}) - \operatorname{tr}(\mathbf{Y}) \cdot r(\mathbf{Q}).$$
(48)

Then, for any  $\mathbf{Q} \in \mathcal{X}_s$  such that  $E(\mathbf{Q}) < E(\mathbf{Y})$ , the following holds:

$$\langle \nabla_{\mathbf{Q}^*} E(\mathbf{Y}), \mathbf{Q} - \mathbf{Y} \rangle \stackrel{(a)}{=} \frac{\langle \nabla_{\mathbf{Q}^*} \phi_{\mathbf{Y}}(\mathbf{Y}), \mathbf{Q} - \mathbf{Y} \rangle}{r(\mathbf{Y})^2} \stackrel{(b)}{\leq} \frac{\phi_{\mathbf{Y}}(\mathbf{Q}) - \phi_{\mathbf{Y}}(\mathbf{Y})}{r(\mathbf{Y})^2} \stackrel{(c)}{<} 0,$$

$$(49)$$

where (a) follows from the definition of  $\phi_{\mathbf{Y}}$  in (48); (b) is due to the convexity of  $\phi_{\mathbf{Y}}$  on  $\mathcal{X}_s$ ; and (c) comes from  $E(\mathbf{Q}) <$  $E(\mathbf{Y}) \Rightarrow \phi_{\mathbf{Y}}(\mathbf{Q}) < \phi_{\mathbf{Y}}(\mathbf{Y})$ . Since (49) holds for any given  $\mathbf{Y} \in \mathcal{X}_s$ , (47) holds true.

Proof of Fact 2: Let us prove the two directions separately.

 $\mathcal{Q}_s \Rightarrow \mathcal{P}_s$ : Let  $(\mathbf{Q}^{\star}, f^{\star})$  be the optimal solution of the convex problem  $Q_s$ ; denote  $\tilde{\mathbf{Q}}^{\star} \triangleq \mathbf{U}^H \mathbf{Q}^{\star} \mathbf{U}$ . Then, there exist multipliers  $\lambda_p^\star, \mu_p^\star, \alpha_p^\star, \Phi_p^\star$  such that the tuple  $(\tilde{\mathbf{Q}}^{\star}, f^{\star}, \lambda_{p}^{\star}, \mu_{p}^{\star}, \alpha_{p}^{\star}, \beta_{p}^{\star}, \Phi_{p}^{\star})$  satisfies the KKT conditions of  $\mathcal{Q}_{s}$  (note that Slater's constraint qualification is satisfied): denoting  $\tilde{r}(\tilde{\mathbf{Q}}^{\star}) \triangleq \log_2 |\mathbf{I} + \mathbf{D}^{1/2} \tilde{\mathbf{Q}}^{\star} \mathbf{D}^{1/2}|$ , and after some simplifications, one gets

(a): 
$$\mathbf{I} - \frac{\mu_p^*}{\log(2)} \mathbf{D}^{1/2} (\mathbf{I} + \mathbf{D}^{1/2} \tilde{\mathbf{Q}}^* \mathbf{D}^{1/2})^{-1} \mathbf{D}^{1/2} + \lambda_p^* \mathbf{I} - \Phi_p^* = \mathbf{0}$$
  
(b): 
$$\frac{\mu_p^* w c}{f^{*2} (\tilde{T} - w/f^*)^2} - \alpha_p^* = 0$$
  
(c): 
$$0 \le \lambda_p^* \perp \left( P_T - \operatorname{tr}(\tilde{\mathbf{Q}}^*) \right) \ge 0$$
  
(d): 
$$0 \le \mu^* - \frac{c}{\tilde{T} - \tilde{T}(\tilde{\mathbf{Q}}^*)} = 0$$

(d): 
$$0 < \mu_p^{\star}, \qquad \frac{c}{\tilde{T} - \frac{w}{f^{\star}}} - \tilde{r}(\mathbf{Q}^{\star}) = 0$$
  
(a):  $\mathbf{Q} \prec \tilde{\mathbf{Q}}^{\star} + \mathbf{\Phi}^{\star} \succ \mathbf{Q}$ 

(-).

(f): 
$$0 \leq \mathbf{Q}^{\star} \pm \Psi_p \geq \mathbf{0}$$
  
(f):  $0 \leq \alpha_p^{\star}, \qquad f^{\star} = f_T,$   
(KKT $_{\mathcal{O}_s}$ )

where  $\mathbf{A} \perp \mathbf{B}$  stands for  $\langle \mathbf{A}, \mathbf{B} \rangle = 0$ , and in (d) and (f) we used the fact that  $\mu_p^{\star}$  must be positive and  $f^{\star} = f_T$ , respectively (otherwise  $KKT_{Q_s}$  cannot be satisfied). We prove next that there exist multipliers  $\lambda_e^{\star}, \mu_e^{\star}, \alpha_e^{\star}, \Phi_e^{\star}$  that together with the optimal solution  $(\hat{\mathbf{Q}}^{\star}, f^{\star})$  of  $\mathcal{Q}_s$  satisfy the KKT conditions of  $\mathcal{P}_s$ , i.e.,

(a'): 
$$\frac{c \cdot \mathbf{I}}{\tilde{r}(\tilde{\mathbf{Q}}^{\star})} - \frac{c \cdot \operatorname{tr}(\tilde{\mathbf{Q}}^{\star}) \mathbf{D}^{1/2} (\mathbf{I} + \mathbf{D}^{1/2} \tilde{\mathbf{Q}}^{\star} \mathbf{D}^{1/2})^{-1} \mathbf{D}^{1/2}}{\tilde{r}(\tilde{\mathbf{Q}}^{\star})^{2} \log(2)} - \frac{\mu_{e}^{\star}}{\log(2)} \mathbf{D}^{1/2} (\mathbf{I} + \tilde{\mathbf{Q}}^{\star} \mathbf{D})^{-1} \mathbf{D}^{1/2} + \lambda_{e}^{\star} \mathbf{I} - \Phi_{e}^{\star} = \mathbf{0}$$

(b'): 
$$\frac{\mu_e^* w c}{f^{*2} (\tilde{T} - w/f^*)^2} - \alpha_e^* = 0$$

(c'): 
$$0 \le \lambda_e^{\star} \perp \left( P_T - \operatorname{tr}(\tilde{\mathbf{Q}}^{\star}) \right) \ge 0$$

(d'): 
$$0 \le \mu_e^{\star} \perp \left( \tilde{r}(\tilde{\mathbf{Q}}^{\star}) - \frac{c}{\tilde{T} - w/f^{\star}} \right) \ge 0$$

(e'): 
$$\mathbf{0} \leq \mathbf{Q} \perp \Phi_e^{\star} \succeq \mathbf{0}$$
  
(f'):  $0 \leq \alpha_e^{\star} \perp (f_T - f^{\star}) \geq 0.$ 

Plugging (a) of  $(KKT_{Q_s})$  in (a') of  $(KKT_{P_s})$  and using the fact that  $\mu_p^{\star} > 0$ , we obtain:

 $(KKT_{\mathcal{P}_{a}})$ 

$$\lambda_{e}^{\star} \mathbf{I} = -\frac{c \mathbf{I}}{\tilde{r}(\tilde{\mathbf{Q}}^{\star})} + \frac{(1+\lambda_{p}^{\star})}{\mu_{p}^{\star}} \left( \frac{c \operatorname{tr}(\tilde{\mathbf{Q}}^{\star})}{\tilde{r}(\tilde{\mathbf{Q}}^{\star})^{2}} + \mu_{e}^{\star} \right) \cdot \mathbf{I} + \Phi_{e}^{\star} - \frac{1}{\mu_{p}^{\star}} \left( \frac{c \operatorname{tr}(\tilde{\mathbf{Q}}^{\star})}{\tilde{r}(\tilde{\mathbf{Q}}^{\star})^{2}} + \mu_{e}^{\star} \right) \cdot \Phi_{p}^{\star},$$
(50)

which is satisfied if one set  $\Phi_e^{\star}$ ,  $\lambda_e^{\star}$ , and  $\mu_e^{\star}$  to

$$\Phi_{e}^{\star} \triangleq \frac{1}{\mu_{p}^{\star}} \left( \frac{c \operatorname{tr}(\tilde{\mathbf{Q}}^{\star})}{\tilde{r}(\tilde{\mathbf{Q}}^{\star})^{2}} + \mu_{e}^{\star} \right) \cdot \Phi_{p}^{\star} \\
\mu_{e}^{\star} \triangleq \frac{c \,\mu_{p}^{\star}}{\tilde{r}(\tilde{\mathbf{Q}}^{\star})(1 + \lambda_{p}^{\star})} - \frac{c \operatorname{tr}(\tilde{\mathbf{Q}}^{\star})}{\tilde{r}(\tilde{\mathbf{Q}}^{\star})^{2}} \\
\lambda_{e}^{\star} \triangleq 0.$$
(51)

~

By (b') it must be

$$\alpha_e^{\star} = \frac{\mu_e^{\star} w c}{f^{\star 2} (\tilde{T} - w/f^{\star})^2}.$$
 (52)

Note that, to be a valid candidate solution of  $\text{KKT}_{\mathcal{P}_s}$ ,  $\mu_e^*$  must be nonnegative [cf. (d')], which by (51), is equivalent to

$$\frac{1+\lambda_p^{\star}}{\mu_p^{\star}} \cdot \operatorname{tr}(\tilde{\mathbf{Q}}^{\star}) \le \tilde{r}(\tilde{\mathbf{Q}}^{\star}).$$
(53)

We show next that (53) holds true. By multiplying both sides of (a) by  $\tilde{\mathbf{Q}}^*$  and using the complementarity condition  $\langle \Phi_p^*, \tilde{\mathbf{Q}}^* \rangle = 0$  [cf. (e)] we get

$$\frac{1+\lambda_{p}^{\star}}{\mu_{p}^{\star}} \cdot \operatorname{tr}(\tilde{\mathbf{Q}}^{\star}) = \frac{1}{\log(2)} \langle \tilde{\mathbf{Q}}^{\star}, \mathbf{D}^{1/2} (\mathbf{I} + \mathbf{D}^{1/2} \tilde{\mathbf{Q}}^{\star} \mathbf{D}^{1/2})^{-1} \mathbf{D}^{1/2} \rangle$$
$$= \langle \nabla_{\mathbf{Q}^{\star}} \tilde{r}(\tilde{\mathbf{Q}}^{\star}), \tilde{\mathbf{Q}}^{\star} \rangle \leq \tilde{r}(\tilde{\mathbf{Q}}^{\star}),$$
(54)

where in the last inequality we used the concavity of the rate function  $\tilde{r}(\bullet)$ , i.e.,

$$\tilde{r}(\mathbf{Y}) \leq \tilde{r}(\mathbf{W}) + \langle \nabla_{\mathbf{Q}^*} \tilde{r}(\mathbf{W}), \mathbf{Y} - \mathbf{W} \rangle, \quad \forall \mathbf{Y}, \mathbf{W} \succeq \mathbf{0}$$
(55)

evaluated at  $\mathbf{Y} = \mathbf{0}$  and  $\mathbf{W} = \mathbf{Q}^*$ . The desired result,  $\mu_e^* \ge 0$ , follows readily combining (53) and (54).

We show now that the obtained tuple  $(\mathbf{Q}^*, f^*, \lambda_e^*, \mu_e^*, \alpha_e^*, \Phi_e^*)$  satisfies KKT<sub>P<sub>s</sub></sub>. Indeed, (a') follows from (51); given  $\mu_e^* \ge 0$ , (b') is satisfied by  $\alpha_e^*$  as in (52); (c') follows from  $P_T - \text{tr}(\tilde{\mathbf{Q}}^*) \ge 0$  [cf. (c)] and  $\lambda_e^* = 0$ ; (d') follows from  $\mu_e^* \ge 0$  and the second equality in (d). Finally, it is not difficult to see that  $\Phi_e^*$  given by (51) satisfies (e'); and finally (f') is trivially met by  $\alpha_e^* \ge 0$  in (52). This completes the first part of the proof.

 $\mathcal{P}_s \Rightarrow \mathcal{Q}_s$ : the proof follows the same idea as for  $\mathcal{Q}_s \Rightarrow \mathcal{P}_s$ ; we then only sketch the main steps. Let  $(\tilde{\mathbf{Q}}^*, f^*, \lambda_e^*, \mu_e^*, \alpha_e^*, \Phi_e^*)$  be a tuple satisfying KKT $_{\mathcal{P}_s}$  (whose existence is guaranteed by the Slater's constraint qualification). We prove next that there exist multipliers  $(\lambda_p^*, \mu_p^*, \alpha_p^*, \Phi_p^*)$  such that  $(\tilde{\mathbf{Q}}^*, f^*, \lambda_p^*, \mu_p^*, \alpha_p^*, \Phi_p^*)$  satisfies KKT $_{\mathcal{Q}_s}$ . Define

$$\kappa_e = \mu_e^{\star} + \frac{c \operatorname{tr}(\tilde{\mathbf{Q}}^{\star})}{\tilde{r}(\tilde{\mathbf{Q}}^{\star})^2} > 0$$

Given (a'), it can be easily seen that (a) is satisfied if  $\Phi_p^*$ ,  $\lambda_p^*$ , and  $\mu_p^*$  are chosen as

$$\Phi_p^{\star} = \frac{\mu_p^{\star}}{\kappa_e} \Phi_e^{\star}, \quad \mu_p^{\star} = \frac{\kappa_e}{\lambda_e^{\star} + \frac{c}{\tilde{r}(\tilde{\mathbf{Q}}^{\star})}}, \quad \text{and} \quad \lambda_p^{\star} = 0.$$
 (56)

From (b) it must also be

$$\alpha_p^{\star} = \frac{\mu_p^{\star} w c}{f^{\star 2} (\tilde{T} - w/f^{\star})^2}.$$
(57)

It is not difficult to check that the obtained tuple  $(\mathbf{Q}, f^*, \lambda_p^*, \mu_p^*, \alpha_p^*, \Phi_p^*)$  satisfies (a), (b), (c), (e), and (f) of  $\text{KKT}_{Q_s}$ ; the only condition that needs a proof is the equality constraint in (d), as given next.

Suppose by contradiction that  $\tilde{r}(\tilde{\mathbf{Q}}^{\star}) - \frac{c}{\tilde{T} - w/f^{\star}} > 0$ . Then, it follows from (d') that  $\mu_e^{\star} = 0$ , and (a') reduces to  $\underline{c \mathbf{I}}_{-} = \frac{c \operatorname{tr}(\tilde{\mathbf{Q}}^{\star}) \mathbf{D}^{1/2} (\mathbf{I} + \mathbf{D}^{1/2} \tilde{\mathbf{Q}}^{\star} \mathbf{D}^{1/2})^{-1} \mathbf{D}^{1/2}}{-} \mathbf{D}^{1/2} = 0 \times \mathbf{I} + \mathbf{A}^{1/2} \mathbf{A}^{1/2}$ 

$$\frac{1}{\tilde{r}(\tilde{\mathbf{Q}}^{\star})} - \frac{\log(\mathbf{Q}^{\star})^{2}}{\log(2)\tilde{r}(\tilde{\mathbf{Q}}^{\star})^{2}} = -\lambda_{e}^{\star}\mathbf{I} + \Phi_{e}^{\star}$$

Multiplying the above equation by  $\hat{\mathbf{Q}}^{\star}$  and using the complementary condition (e'), we get

$$\lambda_e^{\star} = \frac{c}{\tilde{r}(\tilde{\mathbf{Q}}^{\star})^2} \left( \langle \nabla_{\mathbf{Q}^{\star}} \tilde{r}(\tilde{\mathbf{Q}}^{\star}), \tilde{\mathbf{Q}}^{\star} \rangle - r(\tilde{\mathbf{Q}}^{\star}) \right), \quad (58)$$

which, given  $\lambda_e^{\star} \geq 0$  [cf. (c')] and  $\langle \nabla_{\mathbf{Q}^{\star}} \tilde{r}(\tilde{\mathbf{Q}}^{\star}), \tilde{\mathbf{Q}}^{\star} \rangle \leq \tilde{r}(\tilde{\mathbf{Q}}^{\star})$ [due to (55)], can be satisfied only if  $\langle \nabla_{\mathbf{Q}^{\star}} \tilde{r}(\tilde{\mathbf{Q}}^{\star}), \tilde{\mathbf{Q}}^{\star} \rangle = r(\tilde{\mathbf{Q}}^{\star})$ , i.e.,

$$\log_2 \det(\mathbf{I} + \mathbf{D}^{1/2} \mathbf{Q}^* \mathbf{D}^{1/2})$$
  
= tr  $\left( \tilde{\mathbf{Q}}^* \mathbf{D}^{1/2} (\mathbf{I} + \mathbf{D}^{1/2} \tilde{\mathbf{Q}}^* \mathbf{D}^{1/2})^{-1} \cdot \mathbf{D}^{1/2} \right) \cdot \frac{1}{\log(2)}.$ 

Denoting by  $(\sigma_i = \sigma_i (\mathbf{D}^{1/2} \tilde{\mathbf{Q}}^* \mathbf{D}^{1/2}))_{i=1}^r \ge \mathbf{0}$  the nonnegative eigenvalues of  $\mathbf{D}^{1/2} \tilde{\mathbf{Q}}^* \mathbf{D}^{1/2}$ , the above equality can be rewritten as

$$\sum_{i=1}^{r} \log(1+\sigma_i) = \sum_{i=1}^{r} \frac{\sigma_i}{1+\sigma_i},$$

which can be true only if  $\sigma_i = 0$  for all  $i = 1, \dots, r$ , and thus  $\tilde{\mathbf{Q}}^* = \mathbf{0}$  (note that  $\mathbf{D} \neq \mathbf{0}$ ). This however is in contradiction with the fact that  $\mathbf{Q}^*$  is an optimal solution of  $\mathcal{Q}_s$ .

(b): Invoking part (a) of the theorem, the solution  $(\mathbf{Q}^{\star}, f^{\star})$  of  $\mathcal{Q}_s$  (and thus  $\mathcal{P}_s$ ) can be computed solving  $\mathrm{KKT}_{\mathcal{Q}_s}$ . Denote  $\tilde{\mathbf{Q}}^{\star} \triangleq \mathbf{U}^H \mathbf{Q}^{\star} \mathbf{U}$ . Multiplying (a) of  $\mathrm{KKT}_{\mathcal{Q}_s}$  by  $\tilde{\mathbf{Q}}^{\star}$  and using (e), we get

$$\mathbf{I} - \alpha \mathbf{D}^{1/2} (\mathbf{I} + \mathbf{D}^{1/2} \tilde{\mathbf{Q}}^* \mathbf{D}^{1/2})^{-1} \mathbf{D}^{1/2} = \mathbf{0}$$
 (59)

with  $\alpha \triangleq \mu_p^* / \log(2)$  (recall that one can set  $\lambda_p^* = 0$ ). By solving (59) and using  $\tilde{\mathbf{Q}}^* \triangleq \mathbf{U}^H \mathbf{Q}^* \mathbf{U}$  one obtains the desired expression of  $\mathbf{Q}^*$  as in (12). Moreover, it follows from (f) that  $f^* = f_T$ . The only thing left to show is how to compute  $\alpha$ (and thus  $\mu_p^*$ ) efficiently. Using the optimal structure of  $\mathbf{Q}^*$ and denoting  $r_e \triangleq \operatorname{rank}(\mathbf{Q}^*)$ , conditions (c) and (d) reduce respectively to

$$\alpha = 2^{\frac{c}{r_e L} - \frac{1}{r_e} \sum_{i=1}^{r_e} \log_2(d_i)} \text{ and } \sum_{i=1}^{r_e} \left(\alpha - \frac{1}{d_i}\right) \le P_T,$$
(60)

with  $L = \tilde{T} - \frac{w}{f_T}$ . Note that Slater's constraint qualification guarantees that there exist  $\alpha$  and  $r_e$  satisfying (60). Moreover, it is not difficult to check that they can be efficiently computed using the procedure described in Algorithm 1.

#### REFERENCES

- [1] S. Sardellitti, G. Scutari, and S. Barbarossa, "Joint optimization of radio and computational resources for multicell mimo mobile cloud computing," in *Proc. of 2014 IEEE International Workshop on Signal Processing Advances in Wireless Communications (SPAWC '14)*, Toronto, Canada, Jun 22-25 2014.
- [2] —, "Distributed joint optimization of radio and computational resources for mobile cloud computing," in *Proc. of IEEE Int. Conf. on Cloud Networking (Cloudnet 14)*, Luxembourg, 8–10 October 2014.
- [3] M. Palacin, "Recent advances in rechargeable battery materials: a chemists perspective," *Chem. Soc. Rev.*, vol. 38, no. 9, pp. 2565–2575, Sept. 2009.
- [4] M. Sharifi, S. Kafaie, and O. Kashefi, "A Survey and Taxonomy of Cyber Foraging of Mobile Devices," *IEEE Communications Surveys and Tutorials*, vol. 14, pp. 1232–1243, Fourth Quarter 2012.
- [5] K. Kumar, J. Liu, Y.-H. Lu, and B. Bhargava, "A survey of computation offloading for mobile systems," *Mobile Networks and Applications*, vol. 18, no. 1, pp. 129–140, February 2013.
- [6] N. Fernando, S. Loke, and W. Rahayu, "Mobile cloud computing: A survey," *Future Generation Computer Systems*, vol. 29, pp. 84–106, January 2013.
- [7] K. Yang, S. Ou, and H. Chen, "On effective offloading services for resource-constrained mobile devices running heavier mobile internet applications," *Communications Magazine, IEEE*, vol. 46, no. 1, pp. 56– 63, 2008.
- [8] R. Wolski, S. Gurun, C. Krintz, and D. Nurmi, "Using bandwidth data to make computation offloading decisions," *IEEE International Symposium* on Parallel and Distributed Processing, IPDPS, pp. 1–8, 2008.
- [9] X. Zhang, A. Kunjithapatham, S. Jeong, and S. Gibbs, "Towards an elastic application model for augmenting the computing capabilities of mobile devices with cloud computing," *Journal Mobile Networks and Application*, vol. 16, no. 3, pp. 270–284, June.
- [10] N. Kaushi and J. Kumar, "A computation offloading framework to optimize energy utilisation in mobile cloud computing environment," *Int. Journal of Computer Applications and Information Technology*, vol. 5, no. 2, pp. 61–69, April-May.
- [11] V. Cardellini, V. D. N. Persone, V. D. Valerio, F. Facchinei, V. Grassi, F. L. Presti, and V. Piccialli, "A game-theoretic approach to computation offloading in mobile cloud computing," *Mathematical Programming*, (submitted, August 2013). [Online]. Available: http://www.optimization-online.org/DB\_HTML/2013/08/3981.html
- [12] K. Kumar and Y.-H. Lu, "Cloud computing for mobile users: can offloading computation save energy?" *Computer Society, IEEE*, vol. 43, no. 4, pp. 51–56, April 2010.
- [13] Y. Cui, X. Ma, H. Wang, I. Stojmenovic, and J. Liu, "A survey of energy efficient wireless transmission and modeling in mobile cloud computing," *Mobile Networks and Applications*, vol. 18, no. 1, pp. 148– 155, February 2013.
- [14] A. P. Miettinen and J. K. Nurminen, "Energy efficiency of mobile clients in cloud computing," in Proc. of the 2nd USENIX conference on Hot topics in cloud computing, pp. 4–4, June 2010.
- [15] D. Huang, P. Wang, and D. Niyato, "A dynamic offloading algorithm for mobile computing," *IEEE Trans. Wireless Commun.*, vol. 11, no. 6, pp. 1991–1995, April 2012.
- [16] B. K. Yi-Hsuan Kao, "Optimizing mobile computational offloading with delay constraints," in *Proc. of Global Communication Conference* (*Globecom 14*), Austin, TX, USA, Dec. 8-12 2014, pp. 49–62.
- [17] F. Liu, P. Shu, H. Jin, L. Ding, J. Yu, D. Niu, and B. Li, "Gearing resource-poor mobile devices with powerful clouds: architectures, challenges, and applications," *Wireless Communications, IEEE*, vol. 20, no. 3, 2013.
- [18] Z. Sanaei, S. Abolfazli, A. Gani, and R. Buyya, "Heterogeneity in mobile cloud computing: Taxonomy and open challenges," *IEEE Communications Surveys and Tutorials*, vol. 20, no. 3, pp. 369–392, 2014.
- [19] E. Cuervo, A. Balasubramanian, D. Cho, A. Wolman, S. Saroiu, R. Chandra, and P. Bahl, "Maui: making smartphones last longer with code offload," in *Proc. of the ACM International Conference on Mobile Systems, Applications, and Services*, San Francisco, CA, USA, 15–18 June 2010, pp. 49–62.
- [20] S. Kosta, A. Aucinas, P. Hui, R. Mortier, and X. Zhang, "Thinkair: Dynamic resource allocation and parallel execution in the cloud for mobile code offloading," in *Proc. of INFOCOM 2012*, March 2012, pp. 945–953.
- [21] F. Xia, F. Ding, J. Li, X. Kong, L. Yang, and J. Ma, "Phone2cloud: Exploiting computation offloading for energy saving on smartphones in

mobile cloud computing," *Information Systems Frontiers*, vol. 16, pp. 95–111, 2014.

- [22] W. Zhang, Y. Wen, K. Guan, D. Kilper, H. Luo, and D. O. Wu, "Energyoptimal mobile cloud computing under stochastic wireless channel," *IEEE Transaction on Wireless Communications*, vol. 12, no. 9, pp. 2716– 2720, September.
- [23] S. Barbarossa, S. Sardellitti, and P. Di Lorenzo, "Computation offloading for mobile cloud computing based on wide cross-layer optimization," in *Proc. of Future Network and Mobile Summit (FuNeMS2013)*, Lisboa, Portugal, 3–5 July 2013, pp. 1–10.
- [24] —, "Joint allocation of computation and communication resources in multiuser mobile cloud computing," in *Proc. of IEEE Workshop* on Signal Processing Advances in Wireless Communications (SPAWC 2013), Darmstadt, Germany, 16–19 June 2013, pp. 26–30.
- [25] —, "Communicating while computing: Distributed mobile cloud computing over 5G heterogeneous networks," *IEEE Signal Processing Magazine*, vol. 31, no. 6, pp. 45–55, November.
- [26] X. Chen, "Decentralized computation offloading game for mobile cloud computing," *IEEE Transactions on Parallel and Distributed Systems*, (to appear) 2014.
- [27] M. Satyanarayanan, P. Bahl, R. Caceres, and N. Davies, "The case for vm-based cloudlets in mobile computing," *IEEE Pervasive Computing*, vol. 8, no. 4, pp. 14–23, Oct.-Dec. 2009.
- [28] TROPIC, "Distributed computing, storage and radio resource allocation over cooperative femtocells." [Online]. Available: http://www.ict-tropic.eu.
- [29] ETSI, "Etsi first meeting of new standardization group on mobile-edge computing." [Online]. Available: http://www.etsi.org/news-events/news/838-2014-10-news-etsi-announces-first-meeting
- [30] G. Scutari, F. Facchinei, L. Lampariello, and P. Song, "Parallel and distributed methods for nonconvex optimization," in *Proc. of IEEE Int. Conf. on Acoustics, Speech, and Signal Process. (ICASSP 14)*, Florence, Italy, 4–9 May 2014.
- [31] —, "Distributed Methods for Nonconvex Constraints Multi-Agent Problems-Part I: Theory," *IEEE Trans. on Signal Processing*, (submitted, Oct. 2014). [Online]. Available: http://arxiv.org/abs/1410.4754
- [32] G. Scutari, F. Facchinei, P. Song, D. Palomar, and J.-S. Pang, "Decomposition by partial linearization: Parallel optimization of multi-agent systems," *IEEE Trans. on Signal Process.*, vol. 62, pp. 641–656, Feb. 2014.
- [33] H. A. L. Thi and P. Tao, "The dc programming and dca revised with dc models of real world nonconvex optimization problems," *Annals of operations research*, vol. 133, no. 1-4, pp. 23–46, January 2005.
- [34] A. Alvarado, G. Scutari, and J. Pang, "A new decomposition method for multiuser DC- programming and its applications to Physical Layer Security," *IEEE Trans. on Signal Process.*, vol. 62, no. 11, pp. 2984– 2998, June 2014.
- [35] D. R. Hunter and K. Lange, "A tutorial on MM algorithms," Amer. Statist., vol. 58, no. 1, pp. 30–37, 2004.
- [36] B. K. Sriperumbudur and G. R. G. Lanckriet, "A proof of convergence of the concave-convex procedure using Zangwill's theory," *Neural Computation*, vol. 21, pp. 1391–1407, June 2012.
- [37] S. Boyd, "Sequential Convex Programming," Lecture Note, 2013. [Online]. Available: http://www.stanford.edu/class/ee364b/lectures/seq\_slides.pdf
- [38] M. Razaviyayn, M. Hong, and Z.-Q. Luo, "A unified convergence analysis of block successive minimization methods for nonsmooth optimization," *SIAM J. on Opt.*, vol. 23, no. 2, pp. 1126–1153, 2013.
- [39] F. Facchinei, G. Scutari, and S. Sagratella, "Parallel selective algorithms for big data optimization," *IEEE Trans. on Signal Process.*, (to appear), 2014. [Online]. Available: http://arxiv.org/abs/1402.5521
- [40] M. Patriksson, "Partial linearization methods in nonlinear programming," *Journal of Optimization Theory and Applications*, vol. 78, no. 2, pp. 227–246, August 1993.
- [41] J. Bolte, S. Shoham, and M. Teboulle, "Proximal alternating linearized minimization for nonconvex and nonsmooth problems," *Mathematical Programming*, vol. 146, no. 1-2, pp. 459–494, August 2014.
- [42] F. Facchinei and J.-S. Pang, Finite-Dimensional Variational Inequalities and Complementarity Problem. Springer-Verlag, New York, 2003.
- [43] M. Avriel, W. E. Diewert, S. Schaible, and I. Zang, *Generalized Concavity*, ser. Classics in Applied Mathematics (Book 63). SIAM–Society for Industrial & Applied Mathematics, 2010.