Model Based Robust Control Law for Linear Event-triggered System

Niladri Sekhar Tripathy, I. N. Kar and Kolin Paul

Abstract

This paper proposes a framework to design an event-triggered based robust control law for linear uncertain system. The robust control law is realized through both static and dynamic event-triggering approach to reduce the computation and communication usages. Proposed control strategies ensure stability in the presence of bounded matched and unmatched system uncertainties. Derivation of event-triggering rule with a non-zero positive inter-event time and corresponding stability criteria for uncertain event-triggered system are the key contributions of this paper. The efficacy of proposed algorithm is carried out through a comparative study of simulation results.

Index Terms

Event-triggered control; robust control; event-triggered based robust control; dynamic event-triggered control; aperiodic control; input to state stability.

I. INTRODUCTION

Aperiodic sensing, communication and computation play a crucial role for controlling resource constrained cyber-physical systems. It is shown in [1]-[4] that aperiodic sampling has more benefits over periodic sampling, which motivates control researchers towards event-triggered control. In event-triggered control, sensing, communication and computation happens only when any predefined event condition is violated. Event-triggered control strategy finds applications in different control problems like tracking [5], estimation [6]-[7] etc. Event-triggered system is modeled as a perturbed system in continuous and discrete time domain respectively [3], [8]. Also the behaviour of such system is described by an impulsive dynamics in literature [9]-[10]. To achieve larger average inter-event time, [11] proposes a dynamic event-generating rule over the previous approach [3], which makes event-triggered strategy more computationally efficient and predictable. The input to state stability (ISS) property [12]-[13] is exploited to prove the closed loop stability and to define triggering condition for event-triggered system. Sahoo et al [10], [14] proposed an event based adaptive control approach for uncertain systems. They use a neural network to estimate the nonlinear function to generate the control law. In event based robust control problems, the uncertainty is mainly considered in the communication channel in the form of time-delay or data-packet loss [15]. The main shortcoming of the classical event-triggered system lies in the fact that one must know the exact model of the plant apriori. A plant with an uncertain (system) model is a more realistic scenario and has far greater significance. However, there are open problems of designing a control law and triggering conditions to deal with system uncertainties. These uncertainties mainly arise due to system parameter variations, unmodeled dynamics, disturbances etc. which require the design of robust controller. An optimal control approach to robust controller design for the uncertain system has been reported in [16]-[19]. The applications include tracking problem in robot manipulator [20]-[21], set-point regulation in CSTR system etc. To achieve an optimal solution to the robust control problem there is a need to minimize a cost functional. In this direction, a non-quadratic cost functional is utilized to solve robust control problem with input constraint [18]-[19]. In the above mentioned approach, event-trigger based implementation of robust control law is not considered which is essential in the context of networked control systems (NCS). This paper considers the robust control strategies of linear uncertain system with limited state and input information. The limited state information is considered to address the channel unreliability or bandwidth constraint which is a very common phenomena in NCS. To capture the channel unreliability and bandwidth limitations, event-triggered control strategy is adopted [22]. With limited information, existing robust control results in [16]-[17] can not be simply extended to the event-triggered system is the primary motivation for this work. This paper proposes a novel event based robust control strategy for both matched and unmatched uncertain systems. In a matched system, it is assumed that the unknown uncertainty is in the span of control input matrix. This assumption does not hold in case of the unmatched system. Here control input is computed and updated only when an event is generated. A conceptual block diagram of the proposed framework is illustrated in Figure 1 where the system, sensor and actuator are co-located but the controller is connected thorough a communication network. A dedicated computing unit monitors the event condition at the sensor end. The aperiodic state transmission to controller and control input update instant $\{t_k\}_{k\in I}$ over the network is decided by the same event-triggering law. For simplification, it is assumed that there is no communication, computation and actuation delay in the system. To design robust control law, an

Niladri Sekhar Tripathy and I. N. Kar are with the Dept. of Electrical Engineering, Indian Institute of Technology Delhi, New Delhi, India e-mail: (niladri.tripathy@ee.iitd.ac.in, ink@ee.iitd.ac.in).

Kolin Paul is with the Dept. of Computer science & Engineering, Indian Institute of Technology Delhi, New Delhi, India e-mail: kolin@cse.iitd.ac.in. Manuscript received Month xx, 20xx; revised Month xx, 20xx.

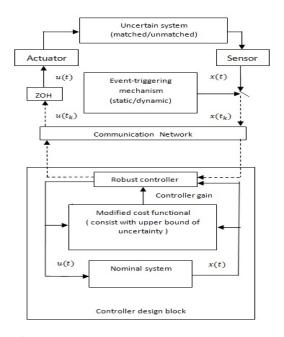


Figure 1: Conceptual Block diagram of proposed event-trigger based robust control. Dotted line represents the aperiodic information transmission through the communication channel. Here $x(t_k)$, $u(t_k)$ are representing eventual state and contol input respectively.

equivalent optimal control problem is formulated with an appropriate cost functional which takes care of the upper bound of system uncertainty. The nominal system dynamics is used to compute the optimal controller gain which minimizes the cost-functional. A zero-order-hold (ZOH) at the actuation end holds the last transmitted control input until the transmission of next input. The analysis of this system is done in continuous time domain. The proposed method is verified for both static and dynamic event-triggering rule. In both cases corresponding triggering rule and their stability criteria for matched and unmatched uncertain system have been derived. The advantage of the proposed control strategy is that it significantly reduces the number of control input transmission and computation in spite of system uncertainties.

Summary of contribution: The main contributions of this paper are summarized as follows.

- Defining an optimal control problem to design a robust control law for both matched and unmatched uncertain system.
- Deriving static and dynamic event-triggering rule for uncertain system using the upper bound of system uncertainty.
- Ensuring stability of closed loop system using ISS Lyapunov function.
- Deriving a positive non-zero lower bound of inter-execution time.
- A comparative study is carried out to verify the efficacy of event-triggered robust control law.

Organization of paper: The paper is organized as follows. In Section II, we briefly review of ISS, matched and unmatched system uncertainty and optimal approach to robust control design. Section III and IV discuss the optimal control approach to solve the robust stabilization problem for event-triggered system with system uncertainty. Here both static and dynamic event triggering conditions are stated in the form of theorems and their corresponding proofs are reported. In section III we also give a mathematical expression of the minimum positive inter-event time. Two different examples with simulation results are discussed in Section V to validate the proposed control algorithm. Section VI concludes the paper.

Notation: The notation $\|.\|$ is used to denote the Euclidean norm of a vector $x \in \mathbb{R}^n$. Here \mathbb{R}^n denotes the n dimensional Euclidean real space and $\mathbb{R}^{n \times m}$ is a set of all $(n \times m)$ real matrices. \mathbb{R}^+_0 and \mathbb{I} denote the all possible set of positive real numbers and non-negative integers. $X \leq 0$, X^T and X^{-1} represent the negative definiteness, transpose and inverse of matrix X, respectively. Symbol I represents an identity matrix with appropriate dimensions and time t_∞ implies $+\infty$. Symbols $\lambda_{min}(P)$ and $\lambda_{max}(P)$ denote the minimum and maximum eigenvalue of symmetric matrix $P \in \mathbb{R}^{n \times n}$ respectively. A function $f: \mathbb{R}_{\geq 0} \to \mathbb{R}_{\geq 0}$ is K_∞ if it is continuous and strictly increasing and it satisfies f(0) = 0 and $f(s) \to \infty$ as $s \to \infty$.

II. PRELIMINARIES & PROBLEM STATEMENT

A. Preliminaries

1) Input to state stability: In state space form, a linear system with disturbance $d(t) \in \mathbb{R}^n$ is expressed as

$$\dot{x}(t) = Ax(t) + Bu(t) + d(t) \tag{1}$$

where $x(t) \in R^n$, $u(t) \in R^m$ are used to represent system's states and control input respectively. For simplification from now onwards, x(t) and u(t) are denoted by x and u respectively. Assuming disturbance function d(t) as an external input and it is always bounded by a known function $d_m(t)$ i.e. $||d(t)|| \leq d_m(t)$. The above system (1) is said to be ISS with respect to d(t) if there exist an ISS Lyapunov function. For analyzing ISS of the above system, following definition is introduced [12]-[13].

Definition 1. A continuous function $V : \mathbb{R}^n \to \mathbb{R}$ is an ISS Lyapunov function for system (1) if there exist class k_{∞} functions $\alpha_1, \alpha_2, \alpha_3$ and γ for all $x, d \in \mathbb{R}^n$ and it satisfy

$$\alpha_1(\|x(t)\|) \le V(x(t)) \le \alpha_2(\|x(t)\|)$$
 (2)

$$\nabla V(x)\dot{x} \le -\alpha_3(\|x(t)\|) + \gamma(\|d(t)\|) \tag{3}$$

2) System uncertainty: In (1), system matrix A and input matrix B may depend on some uncertain parameters. In general system uncertainty is classified in two categories namely matched and unmatched uncertainty. They are defined as follows: System with matched uncertainty: A linear system having system-uncertainty is described by

$$\dot{x} = A(p)x + Bu \tag{4}$$

where $p \in P$ is an uncertain parameter vector. The system (4) has matched uncertainty if there exists a bounded uncertain matrix $\phi(p) \in \mathbb{R}^{m \times n}$ such that

$$A(p) - A(p_0) = B\phi(p) \tag{5}$$

for any $p \in P$, where p_0 is known nominal parameters and $A(p_0)$ is nominal system matrix. In other words system uncertainty is assumed to be in the range space of input matrix B. The condition (5) is made to simplify the derivation of stability results. It is assumed that there exits a positive semi definite matrix F to represent the upper bound of the uncertainty i.e.,

$$\phi(p)^T \phi(p) \le F \tag{6}$$

for all $p \in P$.

System with unmatched uncertainty: System (4) have unmatched uncertainty if its uncertainty is not in the range of input matrix, B. In general system uncertainty $(A(p) - A(p_0))$ can be decomposed in matched and unmatched component using pseudo-inverse B^+ of input matrix B [24]. Using $B^+ = (B^T B)^{-1} B^T$, the uncertainty introduced in (4) can be written as

$$A(p) - A(p_0) = BB^+(A(p) - A(p_0)) + (I - BB^+)(A(p) - A(p_0))$$
(7)

Here $BB^+(A(p)-A(p_0))$ is matched and $(I-BB^+)(A(p)-A(p_0))$ is an unmatched component of system uncertainty. It is assumed that $\forall p \in P$ their exist $F_u > 0$ and H > 0, such that following holds:

$$(A(p) - A(p_0))^T (B^+)^T B^+ (A(p) - A(p_0)) \le F_u$$
(8)

$$\alpha^{-2}((A(p) - A(p_0))^T (A(p) - A(p_0)) \le H \tag{9}$$

Here the scalar $\alpha \ge 0$ is a design parameter. Now to stabilize (4) with matched uncertainty (5) (or unmatched uncertainty (7)), we need to design a robust controller. The primary aim of robust controller is stated as follows:

3) Robust control problem: Find a state feedback control law u = Kx such that the uncertain system (4) is stable with (5) or (7) for any $p \in P$.

To solve the above mentioned robust control problem, this paper has adopted an optimal control approach. The essential idea is to compute the optimal control input for the nominal system which minimizes the modified cost functional. The cost functional is called modified cost functional as it depends on the upper bound of system uncertainty. The obtained optimal control input for nominal system is shown to be a robust control input for the actual uncertain system. Here the system (4) may have matched or unmatched uncertainty. In both cases their corresponding nominal dynamics and cost functional are considered as follows:

Nominal dynamics and cost functional for matched uncertain system are described as

$$\dot{x} = A(p_0)x + Bu_1 \tag{10}$$

$$J_{m} = \int_{0}^{\infty} (x^{T} F_{m} x + x^{T} Q x + u_{1}^{T} R u_{1}) dt$$
(11)

The matrix $F_m \ge 0$ is the upper bound of matched uncertainty and it is defined as

$$\phi(p)^T R \phi(p) \le F_m \tag{12}$$

· Auxiliary dynamics and cost functional for the unmatched uncertain system are defined as

$$\dot{x} = A(p_0)x + Bu_2 + \alpha(I - BB^+)v \tag{13}$$

$$J_u = \int_0^\infty (x^T (F_u + \rho^2 H + \beta^2 I) x + u_2^T u_2 + \rho^2 v^T v) dt$$
 (14)

The state feedback control input $u_1 = K_1 x$ is used to stabilize (10). Similarly control inputs $u_2 = K_2 x$ and v = L x are used for (13). The control input v is an auxiliary control input which ensures robustness in-spite of unmatched uncertainty. Now to design a robust control law using optimal control approach, following lemma is introduced [16]-[17], [19].

Lemma 1. Suppose we have an optimal control solution of nominal system (10) for matched system [(13) for unmatched] with a modified cost functional (11) [(14) for unmatched]. Then the optimal control law for the nominal system will be the robust control solution of the original system (4) for all bounded system uncertainty (5) [unmatched uncertainty (7)].

Proof. A detailed explanation is given in Appendix A.

B. Problem description and statement

In this paper, we realize the above mentioned robust control problem through an aperiodic state feedback control law. This formulation helps to realize such controller in the network control domain with limited state information. The aperiodic control input computation and actuation instant is determined through a predefined state-dependent event condition. This event condition is derived from a stability criteria. Now if $\{t_k\}$ represents (aperiodic state transmission, control input computation and actuation instant) the event occurring instant, then the event-based state feedback control input will be

$$u(t_k) = Kx(t_k), (15)$$

which replaces the general continuous time state feedback control law u(t) = Kx(t). To solve the robust control problem through a aperiodic control law (15) the uncertain linear system (4) can be rewritten as

$$\dot{x} = A(p)x(t) + Bu(t_k) \tag{16}$$

for any $p \in P$. Adopting the concepts introduced in [3], the event-based closed loop system (16) reduces to

$$\dot{x} = A(p)x + BK(x+e) \tag{17}$$

Here the variable $e \in \mathbb{R}^n$ is referred to as measurement error and is defined as

$$e(t) = x(t_k) - x(t), \forall t \in [t_k, t_{k+1}), k \in \mathbb{I}$$

$$(18)$$

Using (17) and (5) the event-triggered system with matched uncertainty is described as

$$\dot{x} = A(p_0)x + Bu_1 + B(\phi(p)x + K_1e) \tag{19}$$

For unmatched uncertainty (7), the event-triggered system (17) is written as

$$\dot{x} = A(p_0)x + BK_2(x+e) + \alpha(I - BB^+)L(x+e) + BB^+(A(p) - A(p_0))x + (I - BB^+)(A(p) - A(p_0))x - \alpha(I - BB^+)L(x+e)$$
(20)

Problem statement: The design of the controller gain K_1 for (19) and K_2 along with L for (20) to stabilize an uncertain event-triggered system (19) or (20) such that the entire closed loop system is ISS with respect to its measurement error e (defined in (18)) is the problem that we attempt to solve. The solution to the problem is derived in two steps. Firstly, we design a controller using Lemma 1 and then define an event-triggering rule such that the closed loop system (19) [or (20)] is ISS. These two solution steps are briefly discussed in next two subsections.

1) Controller design: The system (10) is the nominal dynamics of (19) for matched system. Now using Lemma 1 the optimal controller gain K_1 of (10) which minimizes the cost functional (11) will be the robust solution of (19). Similarly for unmatched system optimal gain K_2 , L of (13), that minimizes cost functional (14), is the robust solution for (20).

Step 1 For matched system, control input u(t) is designed by minimizing J_m . Suppose V(x) be a Lyapunov function for (19), using optimal control results V(x) should satisfy Hamilton Jacobi Bellman (HJB) equation [23], [17]

$$min_{u_1 \in R^m}(x^T F_m x + x^T Q x + u_1^T R u_1 + V_x^T (A(p_0)x + B u_1) = 0$$
(21)

where $V_x = \frac{\partial V}{\partial x}$ and $u_1 = K_1 x$. The equation (21) reduces to

$$(x^{T}F_{m}x + x^{T}Qx + u_{1}^{T}Ru_{1} + V_{r}^{T}(A(p_{0})x + Bu_{1}) = 0$$
(22)

Step 2 According to optimal control theory, the optimal input $u_1(t)$ should minimize the Hamiltonian [23]

$$H(x(t), u_1(t), V_x) = x^T F x + x^T Q x + u_1^T R u_1 + V_x^T (A(p_0)x + B u_1)$$
(23)

which leads to

$$\frac{\partial H(x(t), u_1(t), V_x, t)}{\partial u_1(t)} = 2x^T K_1^T R + V_x^T B = 0$$
 (24)

Step 3 For solving an infinite-time linear quadratic regulator (LQR) problem, a quadratic function $V(x) = x^T S x$ is defined, where matrix S > 0. With this choice the HJB equation reduces to the following algebraic Riccati equation

$$SA(p_0) + A(p_0)^T S + F_m + Q - SBR^{-1}B^T S = 0$$
(25)

The solution S of (25) is used to compute the optimal control input u_1 which is

$$u_1(t) = -R^{-1}B^T S x(t) = K_1 x(t)$$
(26)

Step 4 Control gain K_1 for (10) and aperiodic state information of original system $x(t_k)$ are used to compute the control law

$$u_1(t_k) = K_1 x(t_k) \tag{27}$$

The above mentioned steps 1 to 4 are also adopted for the unmatched system (13) with cost functional J_u (14). The control input $u_2(t)$ and auxiliary input v(t) are computed if the following are satisfied:

$$x^{T}(F_{u} + \rho^{2}H + \beta^{2}I)x + u_{2}^{T}u_{2} + \rho^{2}v^{T}v + V_{x}^{T}(A(p_{0})x + Bu_{2} + \alpha(I - BB^{+})v) = 0$$
(28)

$$x^T K_2^T + V_r^T B = 0 (29)$$

$$2\rho^2 x^T L^T + V_x^T \alpha (I - BB^+) = 0 (30)$$

In LQR problem, the HJB equation (28), reduces to a following algebraic Riccati equation

$$\hat{S}A(p_0) + A(p_0)^T \hat{S} + F_u + \rho^2 H + \beta^2 I - \hat{S}(BB^T + \alpha^2 \rho^{-2} (I - BB^+)^2) \hat{S} = 0$$
(31)

The solution $\hat{S} > 0$ of (31) is used to compute control input u_2 and auxiliary input v and given by

$$\begin{bmatrix} u_2(t) \\ v(t) \end{bmatrix} = \begin{bmatrix} -B^T \hat{S} \\ -\alpha \rho^2 (I - BB^+) \hat{S} \end{bmatrix} = \begin{bmatrix} K_2 \\ L \end{bmatrix} x(t)$$
 (32)

The optimal controller gain K_2 for (13) is used to generate the robust event-triggered control input for (20) and it is written as

$$u_2(t_k) = K_2 x(t_k) \tag{33}$$

Now for event-triggered control it is important to design the event triggering instant such that uncertain system (16) is ISS with a aperiodic control law (15). The approach for deriving the triggering law is discussed below.

- 2) Triggering condition design: Given an uncertain system (16) with a linear controller (15) there must have an event-triggering instant $t_{k\in\mathbb{I}}$ with a positive inter-execution time $(t_{k+1}-t_k=\tau>0)$ such that the closed loop system (16) is ISS. To prove this there must have an ISS Lyapunov function with the time derivative in the form of (3). The ISS condition in the form of (3) helps to construct the event-triggering rule in-terms of measurement error norm $\|e(t)\|$ and the state norm of the system original system $\|x(t)\|$. To design the event-triggering law for matched system (19) and unmatched system (20), the ISS Lyapunov functions are considered as follows:
 - ISS Lyapunov function for matched system:

$$V_m(x) = x^T S x (34)$$

• ISS Lyapunov function for unmatched system:

$$V_u(x) = x^T \tilde{S}x \tag{35}$$

III. STATIC EVENT-TRIGGERED ROBUST CONTROL

This section describes static event-triggering law for both matched and unmatched uncertain systems. Here the main results of this paper are stated in the form of following theorems and proofs.

Theorem 1. Suppose the controller gain matrix K_1 is designed for the nominal system (10) by minimizing the cost functional (11). The matched uncertain system (19), with even-trigger based controller (27), is ISS if there exist a static event occurring sequence $\{t_k\}_{k\in\mathbb{I}}$ given by

$$t_0 = 0, \ t_{k+1} = \inf\{t \in \mathbb{R} | t > t_k \land \mu_1 | \|x\| - \|e\| \le 0\}$$
(36)

where parameter μ_1 is defined in (42).

Proof. To prove ISS of (19), it is necessary to simplify the derivative of ISS Lyapunov function V(x) in the form of (3). Here the expression of V(x) is same as $V_m(x)$, as defined in (34). The time derivative of V(x) along the trajectories of (19) can be written as

$$\dot{V}(x) = V_x^T \dot{x}
= V_x^T (A(p_0)x + BK_1x + B\phi(p)x + BK_1e)$$
(37)

Using (22) and substituting $V_x^T = 2x^T S$

$$\dot{V}(x) = -x^T F_m x - x^T Q x - u^T R u - 2x^T K_1^T R \phi(p) x + 2x^T S B K_1 e
= -x^T ((F_m - \phi(p)^T R \phi(p)) + Q + (K_1 + \phi(p))^T R (K_1 + \phi(p))) x + 2x^T S B K_1 e$$

According to Definition 1, the condition (3) holds if

$$\alpha(\|x\|) = \frac{\lambda_{min}(Q_1)}{2} \|x\|^2 \tag{38}$$

$$\gamma(\|e\|) = \frac{2\|SBK_1K_1^TB^TS\|}{\lambda_{min}(Q_1)}\|e\|^2$$
(39)

In the above expression,

$$Q_1 = (F_m - \phi(p)^T R \phi(p)) + Q + (K_1 + \phi(p))^T R (K_1 + \phi(p))$$
(40)

From (3), (38) and (39) it can be written that the following triggering condition need to be violated to update the control input.

$$||e|| \le \mu_1 ||x|| \tag{41}$$

Here notation μ_1 is used to represent

$$\mu_1 = \frac{\sigma \lambda_{min}(Q_1)}{2\|SBK_1\|} \tag{42}$$

Also (41), (42) suggest the time instant at which the event has occurred.

$$t_0 = 0, \ t_{k+1} = \inf\{t \in \mathbb{R} | t > t_k \land \mu_1 | |x| - ||e|| \le 0\}$$

$$\tag{43}$$

Using (43), $\dot{V}(x)$ becomes

$$\dot{V}(x) \le (\sigma - 1)\lambda_{min}(Q_1)||x||^2$$

Therefore the uncertain static event-triggered system (19) is stable $\forall \sigma \in (0,1)$.

Remark 1. It is seen from (6) that the first term of Q_1 is a positive definite matrix. The bound on final term of Q_1 is derived as $(K_1 + \phi(p))^T R(K_1 + \phi(p)) \le ||K_1^T R K_1|| + \lambda_{max} (R F_m)$. The positiveness of all three terms ensure the positive definiteness of Q_1 .

Remark 2. In the absence of uncertainty, $\phi(p) = 0$, the expression (36) reduces to the similar results reported in [3], [11]. In this sense, the proposed algorithm generalizes the existing results and also valid for uncertain systems.

The results for unmatched system is stated in the form of following theorem:

Theorem 2. Suppose the controller gain matrices K_2 and L are designed for the nominal system (13) by minimizing the cost functional (14) and the inequality $\beta^2 I - 2\rho^2 L^T L > 0$ holds, then the uncertain system (20), with event-based control law (33) is ISS if there exist a static event occurring sequence $\{t_k\}_{k\in I}$ given by

$$t_0 = 0, t_{k+1} = \inf\{t \in \mathbb{R} | t > t_k \land \mu_2 | |x|| - ||e|| \le 0\}$$

$$\tag{44}$$

where the design parameter μ_2 is defined in (50).

Proof. Assume $V_u(x)$ is an ISS Lyapunov function of (20) and denote $V_u(x)$ by V(x). The time derivative of V(x) along the state-trajectory of (20) is simplified as

$$\dot{V}(x) = V_x^T \dot{x}
= V_x^T (A(p_0)x + BK_2x + BK_2e) + V_x^T \alpha (I - BB^+)Lx + V_x^T \alpha (I - BB^+)Le
+ V_x^T BB^+ (A(p) - A(p_0))x + V_x^T (I - BB^+)(A(p) - A(p_0))x + V_x^T \alpha (I - BB^+)(Le + Lx)$$

Using (28), (29) and (30)

$$\dot{V}(x) = -x^T \{ (F_u + \rho^2 + \beta^2 I) + K_2^T K_2 + \rho^2 L^T L + 2K_2^T B^T (A(p) - A(p_0)) + 2\alpha^{-1} \rho^2 L^T (A(p) - A(p_0)) \} x + 2x^T \tilde{S} B K_2 e$$

Implying the upper bound mentioned in (8), (9) and after simplification the above equality turns to the following inequality.

$$\dot{V}(x) \le -\lambda_{min}(Q_2) \|x\|^2 + \|\tilde{S}BK_2K_2^TB^T\tilde{S}\| \|e\| \|x\|$$
(45)

Now as per Defination I the ISS condition mentioned in (2), (3) holds if

$$\alpha(\|x\|) = \frac{\lambda_{min}(Q_2)}{2} \|x\|^2 \tag{46}$$

$$\gamma(\|e\|) = \frac{2\|\tilde{S}BK_2K_2^TB^T\tilde{S}\|}{\lambda_{min}(Q_2)}\|e\|^2 \tag{47}$$

In the above expression (46)

$$Q_2 = \beta^2 I - 2\rho^2 L^T L \tag{48}$$

By hypothesis of Theorem 2, matrix $Q_2 > 0$. Using (3), (46) and (47) it can be concluded that control input should update if the following inequality is violated.

$$||e|| \le \mu_2 ||x|| \tag{49}$$

Here parameter μ_2 is defined as

$$\mu_2 = \frac{\sigma \lambda_{min}(Q_2)}{2\|\tilde{S}BK_2\|} \tag{50}$$

Equation (49), (50) also suggest the time instant when the condition (49) dose not hold and it is expressed as

$$t_0 = 0, t_{k+1} = \inf\{t \in \mathbb{R} | t > t_k \land \mu_2 | |x|| - ||e|| \le 0\}$$
(51)

Using (51) the trajectory of V(x) will be bounded by

$$\dot{V}(x) \leqslant (\sigma - 1)\lambda_{min}(Q_2)||x||^2 \tag{52}$$

which ensure that $\dot{V}(x)$ is decreasing $\forall \sigma \in (0,1)$.

Theorem 1 & 2 ensure stability of uncertain systems (19), (20) by static event-triggering rule respectively. An algorithmic representation of static event-triggered control with matched system uncertainty is given next.

Algorithm 1 Static event-triggered control for matched uncertain system

- 1: Initialization: $t \Leftarrow 0$, $x \Leftarrow x_0$, $x(t_k) \Leftarrow x_0$.
- 2: Given: $A(p_0)$, B, F_m , σ
- 3: Compute ||x||, ||e|| and μ_1 using (42)
- 4: **if** $||e|| \ge \mu_1 ||x||$ **then**
- 5: Transmit $x(t_k)$ from system end to controller end.
- 6: Solve algebraic Riccati equation (25) and compute controller gain K_1
- 7: Compute $u_1(t_k) = K_1 x(t_k)$
- 8: Update $u_1(t_k)$ in (27)
- 9: else
- 10: $u_1(t) = u_1(t_{k-1})$
- 11: **end if**
- 12: Return to line 3

Minimum time interval in between two consecutive events

In event-triggered control inter execution time depends on the evolution of $\|e\|/\|x\|$ with respect to time. At t_k the ratio of $\|e\|/\|x\|$ is zero as measurement error e=0. The next event will occur at t_{k+1} , when the $\|e\|/\|x\|$ turns to μ_1 . Using (51), the minimum time required to evolve $\|e\|/\|x\|$ from 0 to μ_1 defines the lower bound of the inter-event time $\{t_{k+1}-t_k\}_{\forall k\in\mathbb{I}}=\tau>0$. Here inter-event time τ should be always a non-zero positive time interval to avoid the so called Zeno behaviour. The minimum time interval in between two consecutive events of proposed robust control mechanism is stated in the form of a theorem.

Theorem 3. $\forall \ \sigma \in (0,1)$, the system (19) with triggering law (43) has strictly positive lower bound of inter-event time $\tau > 0$ and it is expressed as

$$\tau = \frac{2}{\sqrt{L_3^2 - 4L_2L_1}} \ln\{\|\frac{2L_2\mu_1 + L_3}{\sqrt{L_3^2 - 4L_2L_1}}\|\|\frac{L_3 + \sqrt{L_3^2 - 4L_2L_1}}{L_3 - \sqrt{L_3^2 + 4L_2L_1}}\|\}$$
 (53)

where $L_1 = ||(A(p_0) + B\phi(p) + BK)||$, $L_2 = ||BK||$ and $L_3 = L_1 + L_2$.

¹Infinite number of transmission and computation in a finite time [26].

Proof. From [3] the time derivative of ||e||/||x|| can be written as

$$\frac{d}{dt} \frac{\|e\|}{\|x\|} \leq \frac{\|e\| \|\dot{x}\|}{\|e\| \|x\|} + \frac{\|x\| \|\dot{x}\|}{\|x\| \|x\|} \frac{\|e\|}{\|x\|} \\
\leq \left(1 + \frac{\|e\|}{\|x\|}\right) \frac{\|\dot{x}\|}{\|x\|} \tag{54}$$

Applying triangular inequality of vector norm on (19)

$$\|\dot{x}(t)\| \le \|(A(p_0) + B\phi(p) + BK_1)\| \|x\| + \|BK_1\| \|e\|$$
 (55)

Denoting $L_1 = \|(A(p_0) + B\phi(p) + BK_1)\|$, $L_2 = \|BK_1\|$ and the ratio $\frac{\|e\|}{\|x\|} = y$ the inequality (55) is simplified as

$$\frac{dy}{dt} \le L_1 + (L_1 + L_2)y + L_2y^2 \tag{56}$$

Applying comparison lemma [25] on (56), the differential inequality (56) turns to the following differential equality

$$\dot{\Omega} = L_1 + (L_1 + L_2)\Omega + L_2\Omega^2 \tag{57}$$

With a initial value $\Omega(0,\Omega_0)=\Omega_0$, the solution $\Omega(t,\Omega_0)$ of (57) must satisfy the inequality $y(t)\leq\Omega(t,\Omega_0)$. Thus the inter-event time, τ is bounded by \mathbb{R}^+ time to evolve Ω from 0 to μ_1 . The expression of τ can be derived by solving (57).

$$\tau = \frac{2}{\sqrt{L_3^2 - 4L_2L_1}} ln \left\| \frac{(N_1 + N_2)N_3}{(N_1 + N_3)N_2} \right\|, \forall \sqrt{L_3^2 - 4L_2L_1} > 0$$

From (58) it is obvious that τ has positive value as $N_3 > N_2$.

Remark 3. For unmatched uncertain system expression of τ is similar to (53) but the value of L_1 , L_2 and L_3 are $L_1 = \|A(p_0) + BB^+(A(p) - A(p_0)) + (I - BB^+)(A(p) - A(p_0)) + BK\|$, $L_2 = \|BK\|$ and $L_3 = L_1 + L_2$. In both cases the expressions of L_1 and L_3 depend on unknown system uncertainty. Therefore to compute the lower bound of inter-event time, the value of L_1 and L_3 are computed in entire uncertainty region such that τ is minimal. It is possible as the bound of parametric uncertainty is known for both matched and mismatched systems.

IV. DYNAMIC EVENT-TRIGGERED ROBUST CONTROL

A. Girad proposed a dynamic event-triggering mechanism where a dynamic variable $\eta(t) \ge 0$ is added to achieve larger inter-event time [11]. The time evolution of new variable $\eta(t)$ is expressed by the following differential equation.

$$\dot{\eta}(t) = -\beta(\eta(t)) + \sigma\alpha(\|x(t)\|) - \gamma(\|e(t)\|) \tag{58}$$

Here β, α, γ are smooth class K_{∞} functions and $\sigma \in (0, 1)$. The preliminaries and efficiency of dynamic event-triggering mechanism over the static one [3] is reported in [11]. In this section the dynamic event-triggering approach is adopted to solve the present robust control problem with limited state and input information. The dynamic event triggering instant generated for uncertain system is discussed through the following theorem.

Theorem 4. Suppose the controller gain matrix K_1 is designed for the nominal system (10) by minimizing the cost functional (11), then the augmented matched system (19), (58) with event-trigger based controller (27), is asymptotically stable if there exist a dynamic event occurring sequence $\{t_k\}_{k\in\mathbb{I}}$ given by

$$t_{0} = 0, \ t_{k+1} = \inf\{t \in \mathbb{R} | t > t_{k} \land \eta(t) + \theta(\mu_{1} \|x\| - \|e\|) \le 0\}$$

$$(59)$$

Where μ_1 is defined in (42).

Proof. From (58) the evolution of $\eta(t)$ with respect to time can be defined as

$$\dot{\eta}(t) = -\lambda \eta(t) + (\mu_1 ||x|| - ||e||) \tag{60}$$

Now select $W(x(t), \eta(t)) = V_m(x) + \eta(t)$ as a Lyapunov function for augmented systems (19), (60). Then using (37) and (60) the time derivative of W(x) can be written as

$$\dot{W}(x) < (\sigma - 1)\lambda_{min}(Q_1)||x||^2 - \lambda \eta(t)$$
 (61)

Form (61), for any value of $\sigma \in (0,1)$ and $\eta(t) > 0$ the closed loop system (19) is ISS by dynamic event-triggering rule (59).

Remark 4. Dynamic event-triggering law for unmatched system is not discussed here. In that case triggering law will depend on parameter μ_2 and Q_2 , defined in (50), (48). The stability proof will be similar to the proof of Theorem 4. The mathematical

expression of τ for dynamic, robust event-triggered strategies is not included in this paper. The existence of a strictly positive inter-event time τ for dynamic event-triggered case is shown through numerical results which is discussed in subsequent section.

To realize dynamic event-triggered control following algorithm is considered.

Algorithm 2 Dynamic event-triggered control for matched uncertain system

- 1: Initialization: $t \Leftarrow 0$, $x \Leftarrow x_0$, $x(t_k) \Leftarrow x_0$.
- 2: Given value: $A(p_0)$, B, F_m , σ , η , θ
- 3: Compute ||x||, ||e|| and μ_1 using (42)
- 4: **if** $\eta(t) + \theta(\mu_1 ||x|| ||e||) \le 0$ **then**
- 5: Transmit $x(t_k)$ from system end to controller end.
- 6: Solve algebraic Riccati equation (42) and compute controller gain K_1
- 7: Compute $u_1(t_k) = K_1 x(t_k)$
- 8: Update $u_1(t_k)$ in (20)
- 9: else
- 10: $u_1(t) = u_1(t_{k-1})$
- 11: end if
- 12: Return to line 3

A. Guideline for a possible selection of design parameters

The parameters θ , σ and λ are used in (59)-(61). These parameters mainly affect the lower bound of inter-event time and convergence rate of system state. This subsection introduces a possible selection guideline of such parameters. The convergence of closed loop system (19) and (20) are directly associated with σ as seen in (61). As $\sigma \to 0$ the convergence rate of (19) [or (20)] equivalent to the ideal closed loop system (4). The generated event number can also be controlled by varying the value of σ , similarly the parameter θ has contribution in the inter-event time τ . A possible selection procedure of parameter θ is carried out by deriving a lower bound on τ . The results are stated in form of a theorem.

Theorem 5. $\forall \ \sigma \in (0,1), \ \eta > 0 \ and \ \theta > 0 \ the \ system (19), (60) with \ triggering \ law (59) has strictly positive lower bound of inter-event time <math>\tau > 0$ and it is expressed as

$$\tau = \int_0^{\mu_1} \frac{d\Gamma}{\frac{L_1}{\mu_1} + (L_2 + \lambda)\Gamma + (\frac{1}{\theta} + L_2\mu_1)\Gamma^2}$$
 (62)

where $L_1 = \|(A(p_0) + B\phi(p) + BK)\|$, $L_2 = \|BK\|$ and $0 < \theta \le \frac{1}{L_1 - \lambda}$.

Proof. The proof of this theorem is inspired by [11] and included in Appendix A.

Remark 5. The existence of positive inter-event time is guaranteed in the range of $0 < \theta \le \frac{1}{L_1 - \lambda}$ and it helps to select the other parameter λ . The value of λ must satisfy $\lambda \le L_1$ to make θ positive.

Remark 6. The expression of τ in (62) is derived for $0 < \theta \le \frac{1}{L_1 - \lambda}$. Similarly, an analytical bound on τ can also be derived for $\theta > \frac{1}{L_1 - \lambda}$. Note that the value of scalar L_1 depends on uncertainty $\phi(p)$. Hence, it is difficult to say the exact value of θ for which event-triggering law (59) have larger lower-bound τ . But it is possible to compute τ as the uncertain region is known apriori.

Remark 7. The analytical expression of τ for mismatched system is not addressed here. But it can be derived using similar approach with different L_1, L_2 and L_3 . The existence of larger average inter-event time of dynamic event-triggering rule over the static one is shown numerically in the next section.

V. SIMULATION RESULTS AND COMPARISONS

This section explains two separate numerical examples to validate the theoretical results for both matched and unmatched event-triggered systems.

A. Example 1

A second order linear system with matched uncertainty is shown below:

$$\begin{bmatrix} \dot{x}_1 \\ \dot{x}_2 \end{bmatrix} = \begin{bmatrix} 0 & 1 \\ 1+p & p \end{bmatrix} \begin{bmatrix} x_1 \\ x_2 \end{bmatrix} + \begin{bmatrix} 0 \\ 1 \end{bmatrix} u_1$$

Table I: Comparative results of event-triggered and conventional continuous robust control approach

Control mechanism	$ au_{max}$	$ au_{min}$	$ au_{avg}$	u_{total}
Without event-triggered control	0.001	0.001	0.001	3001
Static event-triggered control	0.06_{M}	0.001_{M}	0.05_{M}	86_M
	0.14_{U}	0.01_{U}	0.07_{U}	43_U
Dynamic event-triggered control	0.10_{M}	0.06_{M}	0.08_{M}	55_M
	0.44_{U}	0.05_{U}	0.16_{U}	19_U

Here $A(p) = \begin{bmatrix} 0 & 1 \\ 1+p & p \end{bmatrix}$, $B = \begin{bmatrix} 0 \\ 1 \end{bmatrix}$ and the uncertain vector $p \in [-2,2]$. Event-triggered based closed loop system is given by

$$\begin{bmatrix} \dot{x}_1 \\ \dot{x}_2 \end{bmatrix} = A(p) \begin{bmatrix} x_1 \\ x_2 \end{bmatrix} + B(K_1x + K_1e)$$

To solve (25), matrices Q, R, F_m are selected as $Q = \begin{bmatrix} 10 & 0 \\ 0 & 10 \end{bmatrix}$, R = 2 and $\phi(p)^T R \phi(p) = \begin{bmatrix} p \\ p \end{bmatrix} R \begin{bmatrix} p & p \end{bmatrix} \leq \begin{bmatrix} 8 & 8 \\ 8 & 8 \end{bmatrix} = F_m$ Using the above matrices, the solution of (25) is obtained as $S = \begin{bmatrix} 16.89 & 6.89 \\ 6.89 & 6.89 \end{bmatrix}$. The optimal controller gain K_1 is calculated as $K_1 = -R^{-1}B^TS = \begin{bmatrix} -4.1623 & -4.1623 \end{bmatrix}$. The scalar $\lambda_{min}(Q_1) = 10$ is calculated from (40) using maximum upper bound of the uncertain parameter p = 2. To compute t_k , the design parameters are selected as $\sigma = 0.98$, $\theta = 0.1$ and k = 0.6. The simulation is executed for 4.5 second with initial condition $[0.2, -0.35]^T$ for static and $[0.2, -0.35, 0.01]^T$ for dynamic event-triggered control. Here the parameter p varies sinusoidally according to the equation p = 2sin(t). Figures 2a, 2b show the time evolution of control input and its update time instant for a conventional system which does not use the event-triggering mechanism. It can be seen in Figures 3b and 4b that the error norm is bounded by a state dependent threshold. This signifies that the closed loop system holds the ISS property. Figure 3a and 4a show the total number of events and their corresponding positive inter-execution time for a matched system. From Table I, it is seen that the average inter-input computation time of event-based control is 50 times larger than the conventional continuous one.

B. Example 2

We consider a second order unmatched uncertain system (20) where $A(p) = \begin{bmatrix} 0 & 1+p \\ 1 & 0 \end{bmatrix}$, $A(p_0) = \begin{bmatrix} 0 & 1 \\ 1 & 0 \end{bmatrix}$, and $B = \begin{bmatrix} 0 \\ 1 \end{bmatrix}$. Here the uncertain parameter is $p \in [-2,2]$ and it varies sinusoidally. Using (7), (8) the matched and unmatched components of uncertainty are calculated as $BB^+(A(p)-A(p_0)) = \begin{bmatrix} 0 & 0 \\ 0 & 0 \end{bmatrix}$, $(I-BB^+)(A(p)-A(p_0)) = \begin{bmatrix} p & p \\ 0 & 0 \end{bmatrix}$, $F_u = \begin{bmatrix} 0 & 0 \\ 0 & 0 \end{bmatrix}$ and $H = \begin{bmatrix} 4 & 4 \\ 4 & 4 \end{bmatrix}$. The parameters of (14) are selected as $\alpha = 1$, $\rho = 0.05$ and $\beta = 10$. To solve (31), the algebraic Riccati equation is rewritten as

$$\hat{S}\tilde{A} + \tilde{A}^T\hat{S} + \tilde{Q} - \hat{S}\tilde{B}\tilde{R}^{-1}\tilde{B}^T\hat{S} = 0$$

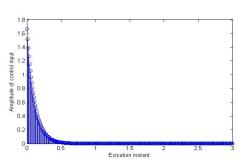
where
$$\tilde{A}=A(p_0)=\begin{bmatrix}0&1\\1&0\end{bmatrix},\ \tilde{B}=\begin{bmatrix}B&\alpha(I-BB^+)\end{bmatrix}=\begin{bmatrix}0&1&0\\1&0&0\end{bmatrix},\ \tilde{Q}=F_u+\rho^2H+\beta^2I=\begin{bmatrix}104&4\\4&104\end{bmatrix}$$
 and $\tilde{R}=\begin{bmatrix}I&0\\0&\rho^2I\end{bmatrix}$.

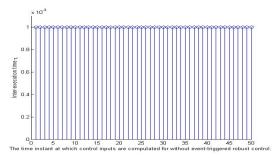
Using the positive definite solution of the Riccati equation \hat{S} , the feedback control input u_2 and v are computed as

$$\begin{bmatrix} u_2 \\ v \end{bmatrix} = \begin{bmatrix} -9.9877 & -11.1232 \\ -4.9215 & -0.4994 \\ 0 & 0 \end{bmatrix} \begin{bmatrix} x_1 \\ x_2 \end{bmatrix}$$

To compute the event-triggering conditions (49) and (59), parameters are selected as $\sigma = 0.98$, k = 0.6, $\lambda = (1 - \sigma)k$ and $\theta = 0.1$. Here $\lambda_{min}(Q_2)$ is calculated based on (48). The simulation is executed for 3.5 seconds with initial condition $[0.2, -0.35]^T$ and $[0.2, -0.35, 0.01]^T$ for static and dynamic cases respectively.

Figure 5b and 6b show that the error norm is bounded by a state dependent threshold for the unmatched system. The total number of events and their corresponding positive inter-execution time for unmatched system are shown in Figure 5a and 6a. For the purpose of comparison, Table I shows the inter-execution time for both event-triggered and without event-triggered control strategy. Here τ_{max} , τ_{min} , τ_{avg} are the maximum, minimum and average inter-event time respectively. The scalar u_{total} represents the total number of time instants at which control input is updated during the simulation period. According to Table I, the proposed event-triggered control strategy significantly reduces computation and transmission burden in the presence of parametric uncertainty. It also establishes the efficiency of dynamic event-triggering approach, as the average inter-event time is comparatively larger than the static one. The proposed event-based robust control law also ensures that the existence of positive inter-event time.

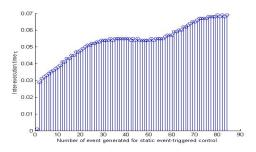


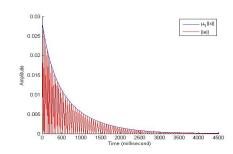


(a) Control input for without event-triggered control.

(b) The time instant at which the control input are computated for without event-triggered robust control (for first few miliseconds).

Figure 2: Robust control of matched system with continious control law.





(a) Number of event occurrence and time interval between two consecutive events for static event-triggered control.

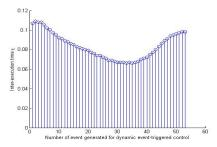
(b) Time evolution of ||e|| (which is always within state state dependent threshold limit $\mu_1||x||$) of static event-triggered control.

Figure 3: Static event-triggered control with matched uncertainty.

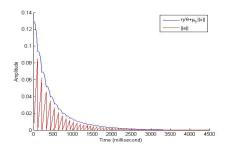
VI. CONCLUSION

This paper proposes a framework of event-triggered based robust control strategy for both matched unmatched uncertain system. The proposed control law is valid for a wider class of linear systems in which event-triggering law is applicable. To design the event-triggering law, both static and dynamic event-triggering mechanisms are adopted. The stability of closed loop event-triggering system is proved to be ISS for bounded variation of parameters. An analytical expression of static event-triggering mechanism ensure that the proposed method is free from the Zeno behaviour. The lower bound of inter-event time for static event-triggered control is also derived. It is observed that the total number of control input computation and information transmission are very less in an event-based mechanism over conventional system which do not use the event-triggered approach.

The detailed analysis of design parameters, like θ , σ and k are not addressed in this paper. But theoretical analysis of these

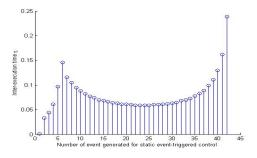


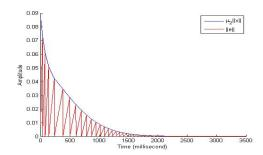
(a) Number of event occurrence and time interval between two consecutive events for dynamic event-triggered control.



(b) Time evolution of $\|e\|$ (which is always within state state dependent threshold limit $\{\eta/\theta + \mu_1\|x\|\}$) of dynamic event-triggered control.

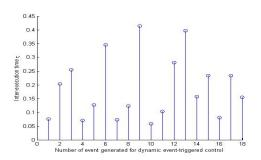
Figure 4: Dynamic event-triggered control with matched uncertainty.

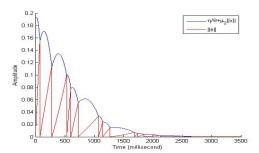




(a) Number of event occurrence and time interval be- (b) Time evolution of ||e|| (which is always within state tween two consecutive events for static event-triggered state dependent threshold limit $\mu_2||x||$) for static eventtriggered control.

Figure 5: Static event-triggered control with unmatched uncertainty.





triggered control.

(a) Number of event occurrence and time interval (b) Time evolution of ||e|| (which is always within state between two consecutive events for dynamic event- state dependent threshold limit $\{\eta/\theta + \mu_2||x||\}$) for dynamic event-triggered control.

Figure 6: Dynamic event-triggered control with unmatched uncertainty.

parameters are necessary to find out the optimal values and their effects on system performance. The numerical results show that average inter-execution time of dynamic event-triggered system is larger than the static one. However there need an exact mathematical expression of inter-event time for dynamic event-triggering law. Self-triggered approach [27]-[28] may be considered to solve the robust control problem as a future work.

APPENDIX A

Proof of Lemma 1. The present approach translates the robust control problem stated in Section II to an equivalent optimal control problem [16], [18]. The proof consists of two parts.

A. Stability proof for matched uncertain system

If V(x) is the Lyapunov function for (10), then the time derivative of V(x) along the state trajectory of (4) is

$$\dot{V}(x) = V_x \dot{x} = V_x^T (A(p_0)x + BK_1x) + V_x^T B\phi(p)x$$

Using (22), (24) and by adding and subtracting $x^T \phi(p)^T R \phi(p) x$, the $\dot{V}(x)$ reduces to

$$\dot{V}(x) = -x^T ((F_m - \phi(p)^T R \phi(p)) + Q + (K_1 + \phi(p))^T R (K_1 + \phi(p)) x
< -x^T x$$
(63)

Now $V(x) \le 0$ for $x \ne 0$, which ensure asymptotic stability of the original uncertain matched system (4), (5).

B. Stability proof for unmatched uncertain system

Similarly for a Lyapunov function V(x), the $\frac{dV(x)}{dt}$ along the state trajectory of (4) is simplified using (8)-(9) and (28)-(30) as

$$\dot{V}(x) \leqslant -x^{T}(F_{u} + \rho^{2}H + \beta^{2}I)x - \rho^{2}x^{T}L^{T}Lx + x^{T}F_{u}x + \rho^{2}x^{T}L^{T}Lx + \rho^{2}x^{T}Hx + 2\rho^{2}x^{T}L^{T}Lx
= -x^{T}(\beta^{2}I - 2\rho^{2}L^{T}L)x$$
(65)

Now $\dot{V}(x) \leq 0$ for $x \neq 0$ if the inequality $\beta^2 I - 2\rho^2 L^T L > 0$ holds. Therefore the closed loop system (4), (7) is asymptotically stable for all $p \in P$.

From the above two proofs, the optimal control input u_1 of (10) or u_2 of (13) are the robust control input for (4) which proves the Lemma1.

Proof of Theorem 5. In dynamic event-triggered control the inter-event time depends on the evolution of Γ , where

$$\Gamma = \frac{\theta \|e\|}{\eta + \theta \mu_1 \|x\|} \tag{66}$$

The time derivative of Γ along the direction of (19), (60) is simplified as

$$\dot{\Gamma} \leq \frac{\theta(L_{1} \|x\| + L_{2} \|e\|)}{(\eta + \theta\mu_{1} \|x\|)} + \frac{\theta \|e\|}{(\eta + \theta + \mu_{1} \|x\|)^{2}} \left\{ \lambda \eta - \mu_{1} \|x\| + \|e\| + \theta\mu_{1}L_{1} \|x\| + \theta\mu_{1}L_{2} \|e\| \right\}
\leq \frac{L_{1}}{\mu_{1}} + (L_{2} + \lambda)\Gamma + (\frac{1}{\theta} + L_{2}\mu_{1})\Gamma^{2} + \frac{\theta\mu_{1} \|x\|}{(\eta + \theta\mu_{1} \|x\|)} \left(-\lambda - \frac{1}{\theta} + L_{1} \right)\Gamma$$
(67)

Selecting $\theta = \frac{1}{L_1 - \lambda}$, the final term in (67) reduces to zero. Adopting the similar steps as described in Section III, the lower bound of inter-event time for dynamic event-triggering is

$$\tau = \int_0^{\mu_1} \frac{d\Gamma}{\frac{L_1}{\mu_1} + (L_2 + \lambda)\Gamma + (\frac{1}{\theta} + L_2\mu_1)\Gamma^2}$$
 (68)

To prove the positiveness of τ consider the function

$$g(\Gamma) = \frac{L_1}{\mu_1} + (L_2 + \lambda)\Gamma + (\frac{1}{\theta} + L_2\mu_1)\Gamma^2$$

$$(69)$$

which has all positive coefficients. The function (69) is a positive function as $\frac{dg}{d\Gamma} > 0$, $\forall \Gamma > 0$. The Γ is a positive variable as η , θ , and μ_1 all are positive. Therefore integration of (69) over any positive interval is always positive. The expression (68) is also valid for $0 < \theta < \frac{1}{L_1 - \lambda}$. This ends the proof.

ACKNOWLEDGMENT

The research work reported in this paper was partially supported by BRNS under the grant RP02348.

REFERENCES

- [1] K. Astrom and B. Bernhardsson, Comparison of Riemann and Lebesgue sampling for first order stochastic systems, 41st IEEE Conference on Decision and Control, pp. 2011-2016, 2002.
- [2] W.P.M.H. Heemels, K.H. Johansson and P. Tabuada, An introduction to event-triggered and self-triggered control, 51st IEEE Conference on Decision and Control, pp. 3270-3285, 2012.
- [3] P. Tabuada, Event-triggered real-time scheduling of stabilizing control tasks, IEEE Transactions on Automatic Control, vol. 52(9), pp. 1680-1685, 2007.
- [4] Nicolas Marchand, Sylvain Durand, and Jose Fermi Guerrero Castellanos, A General formula for event-based stabilization of nonlinear systems, *IEEE Transactions on Automatic Control*, vol. 58(5), pp. 1332-1337, 2013.
- [5] P. Tallapragada and N. Chopra, On event triggered tracking for nonlinear systems, IEEE Transactions on Automatic Control, vol. 58(9), pp. 2343-2348, 2013.
- [6] P. Tallapragada and N. Chopra, Event-triggered dynamic output feedback control for LTI systems, 51st IEEE Conference on Decision and Control, pp. 6597-6602, 2012.
- [7] S. Trimpe and R. DAndrea, Event-based state estimation with variance-based triggering, 51st IEEE Conference on Decision and Control, pp. 6583-6590,
- [8] A. Eqtami, D. V. Dimarogonas and Kostas J. Kyriakopoulos, Event-triggered control for discrete-time systems, *American Control Conference*, pp. 4719-
- 4724, 2010.
 [9] M. C. F. Donkers and W. P. M. H. Heemels, Output-based event-triggered control with guaranteed L_∞-gain and improved and decentralized event-triggering, *IEEE Transactions on Automatic Control*, vol. 57(6), pp. 1362-1376, 2012.
- [10] Avimanyu Sahoo, Hao Xu and S. Jagannathan, Neural network-based adaptive event-triggered control of nonlinear continuous-time systems, *IEEE Multi-Conference on Systems and Control*, pp.35-40, 2013.
- [11] A. Girard, Dynamic event generators for event-triggered control systems, http://arxiv.org/pdf/1301.2182v1.pdf, 2013.
- [12] E. D. Sontag, Input to state stability: basic concepts and results, Nonlinear and Optimal Control Theory, pp. 163-220, 2008.
- [13] D. Nesic and A.R. Teel, Input-to-state stability of networked control systems, Automatica, vol. 40(12), pp. 2121-2128, 2004.
- [14] Avimanyu Sahoo, Hao Xu and S. Jagannathan. Adaptive event-triggered control of a uncertain linear discrete time system using measured input and output data, *American Control Conference*, pp.5672 -5677, 2013.
- [15] E. Garcia and P. J. Antsaklis, Model-based event-triggered control for systems with quantization and time-varying network delays, *IEEE Transactions on Automatic Control*, vol. 58(2), pp. 422-434, 2013.
- [16] F Lin, Andrzej W. Olbrot. An LQR approach to robust control of linear systems with uncertain parameters, 35th IEEE Conference on Decision and Control, pp. 4158-4163, 1996.
- [17] F Lin. An optimal control approach to robust control design, *International journal of control* vol. 73(3), pp. 177-186, 2000.
- [18] D.M. Adhyaru, I.N. Kar and M. Gopal, Fixed final time optimal control approach for bounded robust controller design using Hamilton Jacobi Bellman solution, *IET Control Theory and Applications*. vol. 3(9), pp. 1183-1195, 2009.
- [19] D.M. Adhyaru, I. N. Kar and M. Gopal, Bounded robust control of systems using neural network based HJB solution, *Neural Comput and Applic*, vol. 20(1), pp. 91-103, 2011.

- [20] F. Lin and R. D. Brandt, An optimal control approach to robust control of robot manipulators, *IEEE Transactions on Robotics and Automation*, vol. 14(1), pp. 69-77, 1998.
- [21] Niladri Sekhar Tripathy, I.N. Kar and Kolin Paul, An event-triggered based robust control of robot manipulator. 13th International Conference on Control, Automation, Robotics and Vision, Singapore, 2014 (Accepted).
- [22] M. Xia, V. Gupta and P. J. Antsaklis.Networked state estimation over a shared communication medium, American Control Conference, pp. 4128-4133, 2013
- [23] D. S. Naidu, Optimal control systems, CRC press, First Indian Reprint, 2009.
- [24] Roger A. Horn and Charles R. Johnson, Matrix Analysis, Cambridge University Press, Cambridge, 1990.
- [25] H. K. Khalil, Nonlinear Systems, Prentice Hall, 3rd Edition, 2011.
- [26] Karl Henrik Johanssona, Magnus Egerstedtb, John Lygerosa, Shankar Sastry, On the regularization of Zeno hybrid automata, Systems & Control Letters, vol. 38, pp. 141-150, 1999.
- [27] A. Anta, and P. Tabuada, To sample or not to sample:self-triggered control for nonlinear systems. *IEEE Transactions on Automatic Control*, vol. 55(9), pp. 2030-2042, 2010.
- [28] C. Santos, M. Mazo, F. Espinosa, Adaptive self-triggered control of a remotely operated robot, Advances in Autonomous Robotics, vol. 7429, pp. 61-72, 2012.