Can Seebeck coefficient identify quantum interference in molecular conduction? Lena Simine,¹ Wei Jia Chen,¹ and Dvira Segal^{1, a)} Chemical Physics Theory Group Department of Chemistry University of Toronto, 80 Saint George

Chemical Physics Theory Group, Department of Chemistry, University of Toronto, 80 Saint George St. Toronto, Ontario, Canada M5S 3H6

(Dated: 5 November 2018)

We look for manifestations of quantum interference effects in the Seebeck coefficient of a molecular junction, when the electronic conductance exhibits pronounced destructive interference features due to the presence of quasi-degenerate electronic states which differ in their spatial symmetry. We perform our analysis by considering three separate limits for electron transport: coherent, fully dephased, and suffering inelastic scattering with molecular vibrations. We find that while the conductance displays strong signatures of the underling transport mechanisms: destructive quantum interference features in the coherent case and thermal activation characteristics in the inelastic limit, the Seebeck coefficient conceals details of electron dynamics while it robustly reveals information about the energy characteristics of the junction. We provide closed-form expressions for the electronic conductance and the thermopower of our system as a function of temperature, gate voltage and hybridization energy in different transport limits, then exemplify our analysis on a specific conjugated molecule with quasi-degenerate orbitals of different spatial symmetry.

I. INTRODUCTION

Quantum interference (QI) effects in single molecule junctions were recently explored experimentally¹⁻⁴ and theoretically⁵⁻¹², identifying different classes of molecules which may exhibit this behavior even at a room temperature in ambient conditions. For example, a benzene ring coupled to the rest of the molecule in a metaconfiguration supports low conductance values relative to the para-coupled configuration³. This observation can be explained from the behavior of the transmission function for π electrons in the system: For meta-configurations it has a node close to the Fermi energy, the result of destructive interference between HOMO and LUMO molecular orbitals. This 'anti-resonance' feature is missing in the para situation. Similarly, acyclic cross-conjugated molecules demonstrate anti-resonance QI features near the Fermi energy 2,6,7 .

A different class of molecules with quasi-degenerate electronic levels close to the Fermi energy was examined experimentally in Ref.^4 with the 2,2'- dimethylbiphenyl (DMBP) serving as a case study for this family of molecules. In this system, the two benzene rings are almost orthogonal in orientation, providing a weak coupling energy Δ between the π systems on the two rings. In the picture of molecular orbitals, weak electronic coupling corresponds to a small energy splitting Δ between the states of opposite L-R symmetry. These orbitals are termed "quasi-degenerate" if their broadening due to the coupling to the metals is larger than level splitting Δ . In this situation, electrons cross the molecule through two identical "paths" with a π phase difference, resulting in (destructive) QI effects and the suppression of the transmission function, relative to the case with no interference.

QI was deduced experimentally in such molecules from the enhancement of the current with increasing temperature or under stretching, interpreted as the suppression of destructive interference due to vibration-induced electronic decoherence in the former case, or the breakdown of levels' degeneracy, the result of stretching.

Mechanisms of electron transport in single molecules, coherent-elastic motion and thermally activated dynamics¹³, were diagnosed from the temperature dependence of the current-voltage characteristics¹⁴, inelastic electron tunneling spectroscopy signals¹⁵ and Raman response of molecules under bias¹⁶. Complementing conductance measurements, the thermopower, also referred to as the Seebeck coefficient, was suggested as an independent probe to determine mechanisms of molecular electronic conduction.

The Seebeck coefficient is a linear response quantity. It measures the voltage ΔV which develops when a small temperature difference is applied under the condition that the net charge current vanishes, $S \equiv -\frac{\Delta V}{\Delta T}|_{I_e=0}$. In the coherent tunneling limit, for largely separated HOMO-LUMO orbitals, the sign of the current (thus the Seebeck coefficient) discloses the main charge carries in the system: The Seebeck coefficient is negative for LUMO (electron) conducting junctions, and positive for HOMO (holes) dominated conduction^{17,18}. Theoretical studies have further analyzed the effect of molecular length, conformation, and chemical content on the thermopower^{19–26}, by combining the Landauer formalism, a single-particle method, with ab initio electronic structure calculations. Other studies emphasized the sensitivity of S to fluctuations in molecular structure^{27,28}.

Inelastic processes may affect the Seebeck coefficient in molecular junctions and other nanoelectromechanical systems, altering its length and temperature dependence, compared to the coherent case^{29–40}. Means to enhance the thermopower using quantum coherent effects were explored in Refs.^{41–47}, by making use of quantum resonance

^{a)}Electronic mail: dsegal@chem.utoronto.ca

and interference effects. Theoretical and experimental studies of thermoelectricity in molecular junctions were reviewed in Ref.⁴⁸. More broadly, approaches for calculating the thermopower and heat to work conversion efficiency in the context of non-equilibrium thermodynamics were recently described in Ref.⁴⁹.

STM break junction measurements of the Seebeck coefficient in single molecules were reported in e.g., Refs.^{50–59}, analyzing its behavior as a function of molecular length, constituents, intermolecular interactions and gate electrode. These studies identified orbital hybridization, contact-molecule energy coupling and geometry, and whether the conductance is HOMO or LUMO dominated. Particularly, recent experiments allowed a simultaneous measurement of the electronic conductance and the thermopower, providing critical tests for transport theories: while the conductance decreases exponentially with molecular length in the tunneling regime, the thermopower increases (possibly nonlinearly) with size^{60,61}, in agreement with theoretical predictions^{19,30}.

In this work, we look for signatures of quantum interference effects in the thermopower, in situations when such effects strongly affect the electronic conductance. We focus on a class of molecules with quasi-degenerate orbitals of different L-R symmetry, for example, the DMBP molecule, and consider resonance and off-resonance (gate controlled) situations under coherent, fully dephased, and inelastic transport mechanisms. We ask the following question: Can the thermopower pinpoint on transport mechanisms and QI effects? Interestingly, the answer is negative for the geometry considered in this work, in a broad range of parameters. Particularly, at room temperature we find that the Seebeck coefficient conceals underlying electron dynamics in the junction, providing identical features for coherent and inelastic transport situations. This observation connects with the thermodynamic interpretation of the thermopower; it reflects the entropy per particle, but misses dynamical information⁶².

We explore manifestations of QI in the conductance and the thermopower using a minimal two-orbital model to describe the molecular object. Assuming that these molecular orbitals are closely spaced, we consider the following three situations, schematically depicted in Fig. 1. In panels (a)-(b) we sketch the molecule in the language of Young's double-slit experiment: electrons are "shot" from the left lead, pass through the slits, and are then collected in the right lead. The coherent case is shown in panel (a) with quantum interference effects dispersing the particles. Panel (b) includes an observer which induces dephasing, suppressing interference patterns to reach the familiar classical double-maxima curve. In the third scenario, presented in panel (c), electrons exchange energy with molecular vibrations and they are inelastically scattered into states with energies determined by the frequency of the vibrational mode. We contrast transport results from these three limits, to explore signatures of QI in the thermopower.

The paper is organized as follows. In Sec. II we present

our model and its three limits (coherent, dephased, inelastic). In Sec. III we explain the calculation of the conductance and thermopower under each mechanism. Sec. IV includes numerical results, Sec. V concludes.

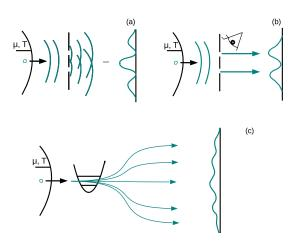


FIG. 1. Scheme of different transport limits explored in this work. (a) Coherent transmission of an electron (represented by a circle at the left metal) through two closelyspaced electronic levels, represented by a two-slit interferometer. (b) Transmission of an electron through two closely-spaced electronic levels while suffering dephasing due to the presence of a dephasing agent, an observer (eye). (c) Inelastic transmission: incoming electrons exchange energy with a molecular vibration.

II. MODEL

The Hamiltonian for a molecule between two leads is written as

$$H_{MO} = H_M + H_{el} + V_{M-el}.$$
 (1)

The molecule H_M is described by molecular orbitals (MO) and a particular vibrational degree of freedom which is linearly coupled to electron densities in the molecule. We include only two such orbitals, e.g., the HOMO and LUMO in Fig. 2(a), denoted by '1' and '2', respectively,

$$H_M = (\epsilon_0 - \Delta)c_1^{\dagger}c_1 + (\epsilon_0 + \Delta)c_2^{\dagger}c_2 + \hbar\omega_0 b_0^{\dagger}b_0 + \alpha c_2^{\dagger}c_2 \left(b_0^{\dagger} + b_0\right).$$
(2)

The operator c_n^{\dagger} (c_n) creates (annihilates) an electron on the n = 1, 2 molecular state, placed symmetrically around the energy ϵ_0 with an energy shift $\pm \Delta$. Coulomb interaction terms are disregarded. The specific vibrational mode of frequency ω_0 (creation operator b_0^{\dagger}) is assumed harmonic, and for simplicity, it is only coupled to charge density on orbital 2 with the coupling strength α . Given that the total Hamiltonian does not commute with

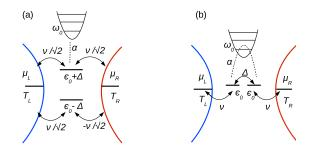


FIG. 2. Scheme of the molecular junction under consideration. (a) Molecular orbital representation: Electrons in the higher orbital interact with a vibrational mode. (b) After transformation to the local site basis we reach the "donor-acceptor" model. In this picture electrons can tunnel between the two sites (strength Δ) and the vibrational mode interacts with electrons in the molecules with diagonal (population) and off-diagonal (tunneling processes) terms. Double arrows depict electron tunneling processes, dashed lines describe electron-vibration interactions.

this interaction term, this coupling allows for both electron dephasing and energy exchange processes between electrons and the vibrational degree of freedom. The two metal leads $\nu = L, R$ consist noninteracting electrons

$$H_{el} = \sum_{k \in L,R} \epsilon_k c_k^{\dagger} c_k. \tag{3}$$

Here $c_k^{\mathsf{T}}(c_k)$ creates (annihilates) an electron of energy ϵ_k in the electrode. The molecule-metal electronic tunneling terms are given by

$$V_{M-el} = \sum_{r \in R} \frac{v_r}{\sqrt{2}} (c_r^{\dagger} c_2 - c_r^{\dagger} c_1 + h.c.) + \sum_{l \in L} \frac{v_l}{\sqrt{2}} (c_l^{\dagger} c_2 + c_l^{\dagger} c_1 + h.c.).$$
(4)

The couplings v_k are assumed to be real valued. The model is referred to as the "DES (destructive) model" in the literature⁶³, see Fig. 2(a). The negative sign, $e^{i\pi}$, corresponds to a phase difference between paths, resulting in a perfect destructive interference of the transmission function in the absence of vibrations, when the molecular electronic levels are degenerate, $\Delta = 0$, as we discuss below in more details. This phase difference corresponds to orbitals of different symmetry: Orbital 2 has an even (gerade) symmetry with respect to the L - R symmetry axis, orbital '1' has an odd (ungerade) symmetry with respect to this axis.

In the atomic orbital (AO) representation, $c_d = \frac{1}{\sqrt{2}}(c_1 + c_2)$ and $c_a = \frac{1}{\sqrt{2}}(c_2 - c_1)$, the Hamiltonian H_{MO}

translates to a two-site donor-acceptor junction, see Fig. 2(b),

$$H_{AO} = \epsilon_0 n_a + \epsilon_0 n_d + \Delta (c_a^{\dagger} c_d + c_d^{\dagger} c_a) + \sum_{k \in L, R} \epsilon_k c_k^{\dagger} c_k + \hbar \omega_0 b_0^{\dagger} b_0 + \sum_{l \in L} \upsilon_l (c_l^{\dagger} c_d + c_d^{\dagger} c_l) + \sum_{r \in R} \upsilon_r (c_r^{\dagger} c_a + c_a^{\dagger} c_r). + \frac{\alpha}{2} \left[\lambda_{di} (n_d + n_a) + \lambda_o (c_a^{\dagger} c_d + c_d^{\dagger} c_a) \right] (b_0^{\dagger} + b_0).$$
(5)

In this picture, Δ stands for the tunneling energy between donor and acceptor sites and the perfect destructive interference pattern at $\Delta = 0$ corresponds to a disconnected junction which naturally cannot transfer electrons between the metals. Here $n_d = c_d^{\dagger} c_d$ and $n_a = c_a^{\dagger} c_a$ are number operators for the d and a orbitals. The electron-vibration coupling energy α is dressed here by the flags λ_{di} and λ_o , taking the values 0, 1, allowing us to discern different effects: λ_{di} identifies "diagonal" interactions of the vibration with local charge densities on the donor and acceptor sites, the "off-diagonal" term λ_o allows for vibration-induced hopping between local sites.

To understand signatures of transport mechanisms in the thermopower we now consider three different cases:

(i) Model 1; coherent transport. Considering Eq. (5), we eliminate the coupling of electrons to the vibrational model $\lambda_o = 0$, $\lambda_{di} = 0$. We then reach a noninteracting exactly solvable Hamiltonian which administers coherent-elastic electron dynamics.

(ii) Model 2; complete decoherence. We allow for pure dephasing but deny energy exchange processes between electrons and the vibration. In our simulations we only consider complete decoherence, achieved by erasing interference terms from the transmission function as we explain below Eq. (12).

(iii) Model 3, inelastic transport. In this case electrons cross the molecule assisted by the vibration. We reach this limit by setting $\Delta = 0$ and $\lambda_{di} = 0$ in Eq. (5). This model can describe transport in e.g., the DMBP molecule as DFT calculations¹² provide $\Delta = 0.03$ eV, vibrational energy $\hbar\omega_0 = 5$ meV, corresponding to the torsional mode around the central bond with $\lambda_{di} = 0$, $\lambda_o = 1$ and $\alpha = 9.4\hbar\omega_0$, a large nonperturbative value. Analysis of the current in this system in the temperature range T = 50 - 300 K revealed that it was overwhelmingly dominated by the inelastic component¹². Note the following relation between the AO and MO representations,

$$\alpha(c_d^{\dagger}c_a + c_a^{\dagger}c_d)(b_0^{\dagger} + b_0) \rightarrow \alpha(c_2^{\dagger}c_2 - c_1^{\dagger}c_1)(b_0^{\dagger} + b_0).$$
 (6)

Thus, a vibration-assisted electron hopping term in the AO picture (model 3) translates to the interaction of the vibration with the difference of charge densities on the

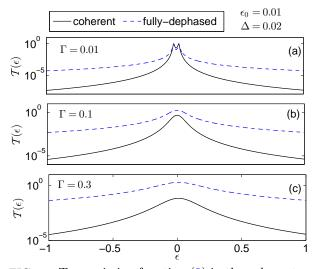


FIG. 3. Transmission function (9) in the coherent model (full) and the overly dephased case of Eq. (12) (dashed) using $\Delta = 0.02$ eV and $\epsilon_0 = 0.01$ eV with the hybridization energy $\Gamma=0.01, 0.1, 0.3$ eV, as indicated in the panels.

III. COMPUTATIONAL APPROACHES

A. Coherent and dephased transport: Landauer-Büttiker formalism

Model 1. We cross-out electron-vibration interaction terms in Eq. (5). Electrons transfer the system elastically and coherently, and the problem can be handled within the Landauer formalism⁶⁴, arriving at the steady-state charge current

$$I_e = \frac{e}{2\pi\hbar} \int_{-\infty}^{\infty} \mathcal{T}(\epsilon) \big[f_L(\epsilon) - f_R(\epsilon) \big] d\epsilon.$$
 (7)

The Fermi-Dirac function $f_{\nu}(\epsilon) = \left[e^{(\epsilon-\mu_{\nu})/k_B T_{\nu}} + 1\right]^{-1}$ provides the charge distribution in the metallic reservoirs $\nu = L, R$, maintained at the chemical potential μ_{ν} and temperature T_{ν} . The transmission function $\mathcal{T}(\epsilon)$ can be obtained from the Green's function formalism. In the linear response regime we Taylor-expand the expression for the charge current around the equilibrium Fermi energy ϵ_F and the temperature T. We then identify the electronic conductance $G = I/\Delta V, \ \Delta \mu = e\Delta V$, and the thermopower, the Seebeck coefficient $S \equiv -\frac{\Delta V}{\Delta T}|_{I_e=0}$, by

$$G = \frac{e^2}{h} \int_{-\infty}^{\infty} \mathcal{T}(\epsilon) \left(-\frac{df}{d\epsilon}\right) d\epsilon$$
$$S = -\frac{1}{|e|T} \frac{\int_{-\infty}^{\infty} \mathcal{T}(\epsilon)(\epsilon - \epsilon_F)(-\frac{df}{d\epsilon}) d\epsilon}{\int_{-\infty}^{\infty} \mathcal{T}(\epsilon)(-\frac{df}{d\epsilon}) d\epsilon}.$$
(8)

The transmission coefficient $\mathcal{T}(\epsilon)$ is obtained from the Green's function \mathcal{G} and the hybridization matrices $\hat{\Gamma}^{L/R}$ using a standard procedure, $\mathcal{T}(\epsilon) =$ $\mathrm{Tr}[\hat{\Gamma}^{L}(\epsilon)\mathcal{G}(\epsilon)\hat{\Gamma}^{R}(\epsilon)\mathcal{G}^{\dagger}(\epsilon)]$. Expressions for model 1 can be looked up in the literature, see e.g., Ref.⁶³, with

$$\mathcal{T}(\epsilon) = \frac{(\Gamma/2)^2}{|(\epsilon - \epsilon_0 - \Delta) + i\Gamma/2|^2} + \frac{(\Gamma/2)^2}{|(\epsilon - \epsilon_0 + \Delta) + i\Gamma/2|^2} - \frac{1}{2} \Re \left[\frac{\Gamma^2}{(\epsilon - \epsilon_0 - \Delta + i\Gamma/2)(\epsilon - \epsilon_0 + \Delta - i\Gamma/2)} \right].$$
(9)

Here \Re denotes real part. The hybridization energy is defined as

$$\Gamma_{\nu}(\epsilon) = 2\pi \sum_{k \in \nu} |\upsilon_k|^2 \,\delta(\epsilon - \epsilon_k). \tag{10}$$

In our calculations below it is taken as an energyindependent parameter, identical at the two contacts, $\Gamma = \Gamma_{\nu}$. The transmission function (9) can be also organized as follows

$$\mathcal{T}(\epsilon) = \frac{\Gamma^2 \Delta^2}{\left[(\epsilon - \epsilon_0 + \Delta)^2 + (\Gamma/2)^2\right]\left[(\epsilon - \epsilon_0 - \Delta)^2 + (\Gamma/2)^2\right]}.$$
(11)

This expression immediately reveals that the current diminishes when $\Delta = 0$, a complete destructive interference in the language of MO.

Model 2. We now consider elastic dephasing, yet do not permit inelastic scatterings. We reach this limit by dropping interference terms from the transmission function (9), a scheme proposed in Ref.⁶³. We then arrive at the additive Lorentzian form

$$\mathcal{T}_{deph}(\epsilon) = \sum_{m=\pm} \frac{(\Gamma/2)^2}{(\epsilon - \epsilon_0 + m\Delta)^2 + \Gamma^2/4},$$
 (12)

where the sum over two independent functions indicates on non-interfering transmission pathways for electrons. This expression can be justified by employing the technique of Büttiker's dephasing probe⁶⁵. In this approach, a probe reservoir is attached to each molecular orbital and we apply the dephasing probe condition, demanding that the net current from the probe to the molecule is zero within each energy component. We then arrive at the transmission function (12) in the limit of strong molecule-probe coupling, only with additional probeinduced broadening terms.

Fig. 3 displays the transmission functions (9) and (12), manifesting the dramatic effect of destructive QI upon

increasing the hybridization energy Γ to the leads. Recall that when $\Gamma > \Delta$ the molecular orbitals become quasi-degenerate. In this situation model 2 provides $\mathcal{T}_{deph}(\epsilon_F) \xrightarrow{\Gamma \gg \Delta} 2$, whereas in model 1, $\mathcal{T}(\epsilon_F) \xrightarrow{\Gamma \gg \Delta} 0$. These results immediately translate to the electronic conductance at low temperatures.

B. Inelastic transport: Master equation

Model 3. As explained in Sec. II, we simplify considerably Eq. (5) by taking $\Delta = 0$ and $\lambda_{di} = 0$, leaving out only vibration-assisted electron transmission processes. We study this case by employing a master equation treatment as detailed in our recent work⁶⁶, referred next to as a "kinetic equation" method. This approach is perturbative in the electron-vibration interaction α but exact to all orders in the electronic hybridization energy Γ . The Born-Markov approximation, lying at the heart of this approach, assumes that relaxation processes in the leads are fast enough to erase electronic coherences in the metals. The secular approximation ensures that no vibrational coherences persist. Although the approximations involved here seem quite restrictive, a comparison to numerically exact path-integral simulations confirmed that at weak electron-vibration coupling ($\alpha/\hbar\omega_0 \leq 1$), the kinetic equation correctly reproduced transport characteristics in this donor-acceptor junction⁶⁷. Quite interestingly, even at stronger coupling $\alpha/\hbar\omega_0 = 3$ the kinetic equation provided correct-qualitative results for the junction's current-voltage characteristics⁶⁷.

The kinetic equation method has been discussed in great details in Ref.⁶⁶ and here we only include its resulting expressions for the charge current. In the case of a harmonic (H) vibrational mode, it is given by

$$I_e^H = 2e \frac{k_u^{L \to R} k_d^{L \to R} - k_u^{R \to L} k_d^{R \to L}}{k_d^{L \to R} + k_d^{R \to L} - k_u^{L \to R} - k_u^{R \to L}}.$$
 (13)

The rate constants describe transitions between vibrational levels in the harmonic oscillator, driven by the electronic environments $\nu, \nu' = L, R$,

$$k_{d}^{\nu \to \nu'} = \frac{1}{2\pi\hbar} \int_{-\infty}^{\infty} d\epsilon f_{\nu}(\epsilon) (1 - f_{\nu'}(\epsilon + \hbar\omega_{0})) J_{\nu}(\epsilon) J_{\nu'}(\epsilon + \hbar\omega_{0})$$

$$k_{u}^{\nu \to \nu'} = \frac{1}{2\pi\hbar} \int_{-\infty}^{\infty} d\epsilon f_{\nu}(\epsilon) (1 - f_{\nu'}(\epsilon - \hbar\omega_{0})) J_{\nu}(\epsilon) J_{\nu'}(\epsilon - \hbar\omega_{0})$$
(14)

These rate constants are given in terms of spectral density functions,

$$J_L(\epsilon) = \frac{\alpha}{2} \frac{\Gamma_L(\epsilon)}{(\epsilon - \epsilon_0)^2 + (\Gamma_L(\epsilon)/2)^2}$$

$$J_R(\epsilon) = \frac{\alpha}{2} \frac{\Gamma_R(\epsilon)}{(\epsilon - \epsilon_0)^2 + (\Gamma_R(\epsilon)/2)^2},$$
(15)

with the hybridization energy $\Gamma_{\nu}(\epsilon)$ defined in Eq. (10). As mentioned above, in simulations we take $\Gamma = \Gamma_{\nu}(\epsilon)$, an energy independent constant.

The spectral functions (15) represent electronic density of states at the two metals (multiplied by $\alpha/2$), obtained once absorbing the d (a) levels in the L (R) lead. The rates in Eq. (14) are nonzero as long as the overlap between these functions, shifted by $\hbar\omega_0$ due to energy absorbed (emitted) by electrons from (to) the harmonic oscillator, is non-negligible. The Fermi-Dirac functions within the integrands ensure that electrons hop from occupied to empty states.

Equation (13) provides the current under the assumption that the special vibrational mode is isolated from other vibrational degrees of freedom. The formalism developed in Ref.⁶⁶ can be extended to include dissipation mechanisms of this special mode. This is achieved by attaching it (bilinear coupling) to a secondary bath of har-

monic oscillators which do not directly couple to electron transfer processes in the junction^{66,67}. These secondary harmonic modes are assumed to construct a thermal bath maintained at thermal equilibrium at temperature T_{ph} . The electronic and phononic temperatures may differ, but in this work we assume them to be the same. It can be shown that at weak (harmonic mode-secondary bath) coupling phonon bath-induced relaxation and excitation rate constants satisfy

$$k_d^{ph} = \frac{\Gamma_{ph}}{\hbar} [n_{ph}(\omega_0) + 1], \ k_u^{ph} = \frac{\Gamma_{ph}}{\hbar} n_{ph}(\omega_0), \ (16)$$

with the Bose-Einstein distribution function $n_{ph}(\omega_0) = [e^{\hbar\omega_0/k_B T_{ph}} - 1]^{-1}$ and the coupling energy Γ_{ph} , evaluated at the mode frequency ω_0 . The charge current in this dissipative harmonic mode (H-D) model follows a compact form,

$$I_{e}^{H-D} = e \frac{(k_{u}^{L \to R} - k_{u}^{R \to L})k_{d} + (k_{d}^{L \to R} - k_{d}^{R \to L})k_{u}}{k_{d} - k_{u}},$$
(17)

with $k_{d,u}$ comprising both phonon and electron induced rate constants, $k_d = k_d^{ph} + k_d^{L \to R} + k_d^{R \to L}$, $k_u = k_u^{ph} + k_u^{L \to R} + k_u^{R \to L}$.

The kinetic equation as developed in Ref.⁶⁶ can further direct an anharmonic vibrational mode. We examine vibrational anharmonicity by truncating the harmonic manifold to retain only two states. In this anharmonic (A) limit, charge current between the metals obeys⁶⁶

$$I_e^A = 2e \frac{k_u^{L \to R} k_d^{L \to R} - k_u^{R \to L} k_d^{R \to L}}{k_d^{L \to R} + k_d^{R \to L} + k_d^{R \to L} + k_u^{R \to L}}.$$
 (18)

Closed-form expressions for the conductance and the thermopower can be obtained by Taylor-expanding the charge current in ΔV and ΔT , to extract linear response coefficients. However, a direct, brute-force, numerical procedure has been proved easier to implement and converge: We evaluate the current at a series of small ΔT , then search for the voltage bias ΔV which nullifies the current. We plot these voltages as a function of ΔT , verify a linear relation, and obtain the thermopower from the slope.

Several remarks are now in order: (i) The kinetic approach is perturbative in α , the electron-vibration coupling energy, and it provides the scaling $I_e \propto \alpha^2$. Values obtained for the electronic conductance can thus be immediately scaled to account for stronger or weaker electron-vibration interaction energies. Furthermore, the thermopower in the kinetic treatment does not depend on α , as this factor cancels down. (ii) It is interesting to point out on the similarity between the transmission function (11) in the coherent model and the integrands in expressions for the rate constants, Eq. (14)of the kinetic scheme. The transmission function (11)is a product of shifted Lorentzian functions reflecting quantum interference effects between electrons in different MOs. We could also understand this behavior by defining weighted density of states around molecular orbitals, $K(\epsilon \pm \Delta) \equiv \frac{\Gamma}{(\epsilon - \epsilon_0 \pm \Delta)^2 + (\Gamma/2)^2}$, providing the transmission $\mathcal{T}(\epsilon) = \Delta^2 K(\epsilon + \Delta) K(\epsilon - \Delta)$. The rate constants in the kinetic approach have a similar structure: We multiply electronic densities of states (15) shifted by ω_0 to construct electron transfer rates between the leads. The additional factor α^2 connects the two spectral functions, as electron transfer is assisted by an interaction with a vibrational mode.

Given this connection between models 1 and 3, transport characteristics of the coherent model can be meaningfully contrasted to the kinetic equation by using density of states $K(\epsilon)$ (model 1) comparable to the spectral function $J(\epsilon)$ (model 3).

IV. RESULTS

We study the electrical conductance and the Seebeck coefficient of model (5) for coherent, dephased and vibration-assisted electrons, as described in Sec. II, by using the techniques explained in Sec. III.

We consider two sets of parameters. In section IV A we look for fingerprints of transport mechanisms in G and

 $\mathbf{6}$

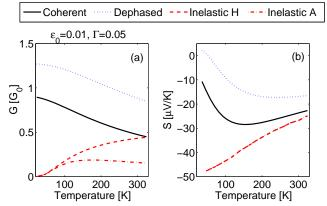


FIG. 4. Resonant transport with weak interference effects. (a) Electrical conductance and (b) thermopower in the coherent case, model 1 (solid); fully dephased case, model 2 (dotted); inelastic model 3 assuming harmonic (H, dashed) or an anharmonic two-state mode (A, dashed-dotted). The inelastic lines overlap in panel (b). Parameters (in eV) are $\epsilon_0 = 0.01$, $\Gamma = 0.05$ and $\Delta = 0.02$ in model 1 and 2, $\hbar\omega_0 = 0.02$ and $\alpha = 0.02$ in model 3.

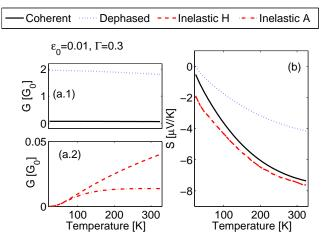


FIG. 5. Resonant transport with strong interference effects. (a.1)-(a.2) Electrical conductance and (b) thermopower in model 1 (solid); model 2 (dotted); model 3 with a harmonic (H, dashed) or an anharmonic two-state mode (A, dashed-dotted). These last two lines overlap in panel (b). Parameters (in eV) are the same as in Fig. 4, besides $\Gamma = 0.3$.

S using model parameters. In section IV B we study the 2,2'- dimethylbiphenyl (DMBP) molecule, the particular vibration corresponds to a torsion mode of the two benzene rings. DFT calculations indicate that the electron-vibration interaction in this molecule is non-perturbative, $(\alpha/2)/\hbar\omega_0 \sim 10.^{12}$ However, in a recent study we confirmed that the kinetic treatment, as described in Section III B, provides accurate qualitative features for the current, even beyond the strict weak coupling limit⁶⁷. Further, in Ref.¹² it was noted that the self-consistent Born Approximation feasibly converged (after a single itera-

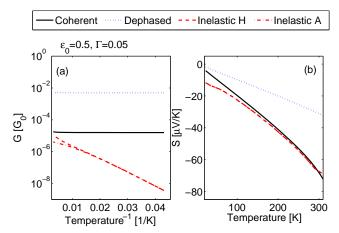


FIG. 6. Off-resonant transport. (a) Electrical conductance as a function of the inverse temperature and (b) thermopower as a function of temperature for model 1 (solid); model 2 (dotted); model 3 with a harmonic (H, dashed) and an anharmonic two-state mode (A, dasheddotted). These last two lines overlap in panel (b). Parameters (in eV) are $\epsilon_0 = 0.5$, $\Gamma = 0.05$, and $\Delta = 0.02$ in model 1 and 2, and $\hbar\omega_0 = 0.02$ and $\alpha = 0.02$ for model 3.

tion), to give the vibration-assisted charge current in the DMBP junction. Given this facile convergence, one may argue that the perturbative treatment is meaningful even beyond its strict range. Furthermore, while the magnitude of the charge current is overestimated in the kinetic approach (the scaling α^2 should be saturated at strong coupling)⁶⁷, the expression for the thermopower is independent of α . Given these arguments, we believe that the kinetic treatment, known to provide correct qualitative features for the current, yields correct qualitative and quantitative answers for *S*, even in nonperturbative electron-vibration cases.

A. Expressions for G and S

We consider quasi-degenerate situations and contrast resonance and off-resonance settings. In resonant situations we use $\epsilon_0 = 0.01$ eV and $\Delta = 0.02$ eV, the Fermi energy ϵ_F is set as zero. In this configuration, the two orbitals are placed at $\epsilon_0 - \Delta = -0.01$ eV and $\epsilon_0 + \Delta = 0.03$ eV; In off-resonant situations we settle on $\epsilon_0 = 0.5$ eV and $\Delta = 0.02$ eV. In this case the two molecular orbitals are situated above the Fermi energy, $|\epsilon_0 \pm \Delta| > \Gamma$. In the inelastic model 3 we use $\hbar\omega_0 = 0.02$ eV for the vibrational frequency. Our observation below are not specific to the special case $\Delta = \hbar \omega_0$, in fact, at large hybridization our results for S are insensitive to the exact value assumed for these parameters, as we discuss below. The electron-vibration interaction is set at $(\alpha/2) = 0.01$ eV. but this parameter only scales the conductance in the kinetic approach $G \propto \alpha^2$ and it does not affect the behavior of the thermopower under our treatment. In this section

we consider either a harmonic mode (inelastic H), or an anharmonic two-state case (inelastic A), obtained from Eqs. (13) and (18) respectively. We vary the temperature of the electronic baths in the range T = 50 - 300 K. The hybridization energies are modified in a broad range, $\Gamma = 0.01 - 0.5$ eV. When $\Gamma/\Delta \ll 1$, the two orbitals independently conduct and quantum interference effects are negligible. In the opposite $\Gamma/\Delta > 1$ limit the levels become quasi-degenerate and destructive interference features are apparent in model 1. We plot G in units of the conductance quantum per mode per spin specie, $G_0 = e^2/h$. The thermopower S is plotted in units of $\mu V/K$.

Temperature dependence. In Fig. 4 we display the conductance and the thermopower vs. the electronic temperature. Since Γ is not large, the coherent and dephased models similarly behave. Under inelastic effects (model 3) G increases with temperature, contrasting the behavior of models 1 and 2. The reason for this enhancement is the following: In model 3 electrons transfer the system only by exchanging energy $\hbar\omega_0$ with the vibrational mode. Upon heating the electron bath we increase electron occupation of levels with $|\epsilon_k| > \hbar \omega_0$, opening additional inelastic channels. While the thermopower is sensitive to the underlying transport mechanism at low temperatures T < 200 K, at higher temperature, T = 200 - 300 K we *cannot* well differentiate between the different cases merely by inspecting the thermopower, see Fig. 4(b).

In Fig. 5 we increase the hybridization energy and the orbitals can now be considered as quasi-degenerate. As a result, the conductance in model 1 is significantly suppressed due to destructive interference, compared to the fully-dephased limit which approaches the maximal value $2G_0$. Both G_1 and G_2 decrease with temperature (the subscript identifies the model). In contrast, model 3 behaves as $G_3 \propto e^{-\beta E_a}$, with $E_a = 18$ meV, close to the vibrational frequency, see the discussion following Fig. 6.

Given these differences in electronic conduction, it is intriguing to note that the three models provide close results for the thermopower. Particularly, $S_1 \sim S_3$. Furthermore, here and in other cases we note that the thermopower does not depend on the mode harmonicity/anharmonicity. We thus conclude that in the present model the thermopower serves as an excellent tool for identifying the energetics of the junction, but it cannot readily uncover mechanisms of electron dynamics in the system.

We continue to off-resonance situations with $\epsilon_0 = 0.5$, see Fig. 6. The electronic conductance again clearly manifests significant sensitivity to transport mechanisms: In the coherent case, as well as under pure dephasing, $G \propto T^0$. In contrast, under inelastic effects $\log G \propto \hbar\omega_0/T$, as expected for an activated process⁶⁸. The thermopower is again indifferent to transport mechanisms, showing here a clear linear trend, $S \propto T$, in all three models, with either an harmonic or anharmonic local mode.

We now derive a closed expression for S in the off-

resonant regime $|\epsilon_0| > \Gamma$. Assuming that the transmission function is smooth near the Fermi energy (set as $\epsilon_F = 0$), the current can be analyzed with a Sommerfeld expansion. At low enough temperatures, $k_BT < |\epsilon_0|$, one obtains the (standard) result¹⁷

$$S = -\frac{\pi^2 k_B^2 T}{3|e|} \frac{\partial \ln \mathcal{T}(\epsilon)}{\partial \epsilon} \Big|_{\epsilon = \epsilon_F}.$$
 (19)

We work out this expression with the transmission function (11) or (12). When the levels are quasi-degenerate, $\Gamma > \Delta$, we get

$$S_{quasi} = \frac{\pi^2 k_B^2 T}{3|e|} \left[\frac{p}{\epsilon_F - \epsilon_0} \right]. \tag{20}$$

Here p = 4 is received for the coherent case. Under full dephasing, when Eq. (12) is employed, p = 2, exactly half the coherent value. Equation (20) was derived in Ref.⁵⁵, by approximating the transmission function of a fullerene-based junction to be a sum of independent Lorentzians, a dephased situation in our language. Our results extend the discussion in Ref.⁵⁵, to allow interference effects between orbitals.

Numerical simulations in Fig. 6 support Eq. (20): The thermopower is linear with temperature, and the slope of the dephased case is a factor of two smaller than the coherent case. Note that the thermopower is negative when $\epsilon_0 - \epsilon_F > 0$. In other words, when the conductance is dominated by LUMO, LUMO+1 orbitals, S < 0. In contrast, when transport is dominated by the HOMO, HOMO-1 orbitals, S > 0.

Eq. (20) is one of our main results, valid for $|\epsilon_0| > \Gamma > T, \Delta$. When the HOMO and LUMO orbitals are separated by a large energy gap, $2\Delta > |\epsilon_F - \epsilon_0| > T, \Gamma$, a different expression holds. In this "gapped" situation, resonance features are separated in energy and interference effects are non-significant. Using Eq. (9), we reach a simple expression for the thermopower¹⁷,

$$S_{gap} = -\frac{2\pi^2 k_B^2 T}{|e|} \left[\frac{\epsilon_F - \epsilon_0}{\Delta^2}\right].$$
 (21)

It indicates that when the HOMO level is aligned closer to the Fermi energy than the LUMO level, i.e., when $\epsilon_0 > \epsilon_F$, S attains a positive sign, and vice versa.

Hybridization energy. In Fig. 7 we display the conductance and the thermopower as a function of the moleculemetal hybridization energy. Comparing model 1 to model 2, we again observe that interference effects become detrimental for the transport once $\Gamma > \Delta$, when the orbitals become quasi-degenerate. Beyond that point, the conductance in model 1 decays with Γ as $G \propto 1/\Gamma^2$. The inelastic model follows a similar decay function since increasing Γ broadens the electronic density of states (with the donor and acceptor levels absorbed in the leads), while lowering overlap integrals at relevant resonance energies, see Eq. (15). In Fig. 7(b) we show that the coherent and inelastic cases support similar values for the Seebeck coefficient at room temperature. Substantial differences between the three cases are displayed in Fig. 8(b), at low enough temperature. Specifically, the inelastic component monotonically decays with increasing Γ , while the coherent and dephased cases show a turnover behavior, with the thermopower switching its sign around $\Gamma = 0.05$ eV. Furthermore, at low temperature the magnitude of the thermopower is significantly enhanced when Γ is small, under the three different mechanisms. In Fig. 9 we study the behavior of G and S in off-resonance situations. We find that $G \propto \Gamma^2$ in the three models, and that the thermopower develops in a similar fashion for the three cases. Simulations of off-resonance situation at lower temperature, T = 50 K follow similar trends (not shown).

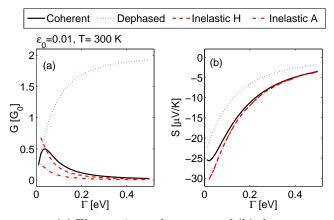
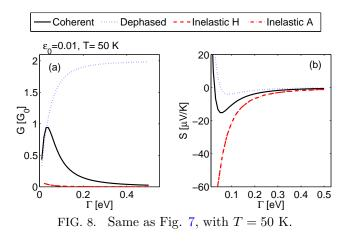


FIG. 7. (a) Electronic conductance and (b) thermopower as a function of the hybridization energy Γ in model 1 (solid); model 2 (dotted); model 3 with a harmonic mode (H, dashed) and an anharmonic two-state mode (A, dashed-dotted). These last two lines overlap in panel (b). Parameters (in eV) are $\epsilon_0 = 0.01$, and $\Delta = 0.02$ in model 1 and 2, and $\hbar\omega_0 = 0.02$ and $\alpha = 0.02$ for model 3, T = 300 K in all simulations.



We can now organize some simple relations for the conductance and the thermopower. For a system with quasidegenerate levels in resonance situations, $\Gamma > \Delta$, $|\epsilon_0 - \epsilon_F|$,

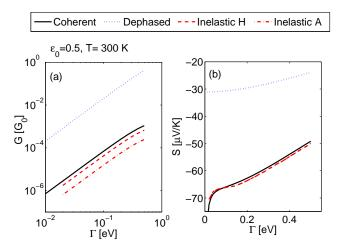


FIG. 9. Off-resonance situation: (a) Electronic conductance and (b) thermopower as a function of the hybridization energy Γ in model 1, coherent transport (solid); model 2, fully dephased electrons (dotted); model 3 with only inelastic effects using a harmonic mode (H, dashed) and an anharmonic two-state system mode (A, dasheddotted). Parameters (in eV) are $\epsilon_0 = 0.5$, and $\Delta = 0.02$ in model 1 and 2, and $\hbar\omega = 0.02$ and $\alpha = 0.01$ for model 3, T = 300 K in all simulations.

we find that

$$G/G_0 \propto \begin{cases} \frac{\Delta^2}{\Gamma^2} T^0 & \text{coherent} \\ \left(2 - \sum_{\pm} \frac{(\epsilon_F - \epsilon_0 \pm \Delta)^2}{(\Gamma/2)^2}\right) T^0 & \text{dephased} \\ \frac{\alpha^2}{\Gamma^2} e^{-\hbar\omega_0/k_B T} & \text{inelastic} \end{cases}$$

Our simulations indicate that the thermopower grows with T in a nonlinear fashion and that it reduces with increasing Γ . A simple analytical form for S is missing, but we have consistently confirmed that $S_1 \sim S_3 = 2S_2$ (with the subscript identifying the model).

For a system with quasi-degenerate levels in offresonance situations, $|\epsilon_0 - \epsilon_F \pm \Delta| > \Gamma > \Delta$, we receive

$$G/G_0 \propto \begin{cases} \frac{\Gamma^2 \Delta^2}{(\epsilon_F - \epsilon_0)^4} T^0 & \text{coherent} \\ \frac{\Gamma^2}{(\epsilon_F - \epsilon_0)^2} T^0 & \text{dephased} \\ \frac{\alpha^2 \Gamma^2}{(\epsilon_F - \epsilon_0)^4} e^{-\hbar\omega_0/k_B T} & \text{inelastic} \end{cases}$$

and

$$S_{1,3} \propto \frac{k_B^2 T}{|e|} \left[\frac{1}{\epsilon_F - \epsilon_0} \right]$$
$$S_2 \sim S_1/2, \tag{22}$$

see Eq. (20). Note that the behavior of S_3 was deducted from numerical simulations.

We summarize our observations, regarding the role of different factors on the Seebeck coefficient:

(i) Harmonicity/anharmonicity of the vibrational mode. In Model 3 electrons transfer the molecule assisted by a specific molecular vibration, harmonic or anharmonic. The electrical conductance is enhanced when the vibrational mode is harmonic, compared to an anharmonic mode, since the former supports more conductance channels at high enough temperatures. In contrast, the Seebeck coefficient is *identical* in the two situations, concealing information over the mode harmonicity/anharmonicity.

(ii) Dissipationless/dissipative mode. The specific molecular vibration (coupled to electron transfer) may be isolated, or coupled to a bath of thermalized vibrations. We examined the role of this dissipation process on the conductance and the Seebeck coefficient, but did not identify significant effects in this linear response situation. Allowing the mode to dissipate energy should be imperative to molecular stability far-from-equilibrium, when the vibrational mode may be (significantly) excited^{66,67}.

(iii) Enhancement of electrical conductance and Seebeck coefficient. To maximize both G and S, important for enhancing the figure of merit, thus the efficiency of a thermoelectric device, we suggest a junction with the parameters $\Gamma \sim \Delta$, see Figs. 7-8. In this case destructive interference effects are not yet in full play, but Γ is large enough to allow strong conduction, see Fig. 7.

(v) Identifying (coherent, dephased, inelastic) transport mechanisms and interference effects in the thermopower. At low temperatures and small hybridization the different mechanisms may be separated from thermopower measurements, see Fig. 8. However, it is intriguing to note that when destructive interference dominates coherent dynamics (identified by the comparison between G_1 to G_2), the thermopower in the coherentelastic case behaves similarly to the case with inelastic interactions, see for example Fig. 6.

B. The DMBP molecule

We turn to a specific example and study the conductance and thermopower of the DMBP molecule, see the top panel in Fig. 10. In the AO picture the two benzene rings of the DMBP molecule are oriented almost orthogonal to each other, with a tilt angle of 81°. As a result, the π systems on the benzene rings are weakly coupled, with a tunneling element $\Delta = 0.03$ eV.¹² DFT calculations provided a torsional vibrational mode of $\hbar\omega_0 = 0.005$ eV, strongly coupled to the electronic degrees of freedom, $(\alpha/2)/\hbar\omega_0 = 9.4$. We also set $\epsilon_0 = -1.2$ eV and $\Gamma = 0.2$ eV as in Ref.¹².

Fig. 10 displays the conductance and the thermopower in the DMBP junction as a function of temperature. We include the full dephasing limit to demonstrate that interference effects participate in model 1. The inelastic model is analyzed in two situations: considering only the torsional mode, isolated from other vibrations (dashed line), or allowing it to dissipate energy to a secondary harmonic bath, including other molecular and environmental modes (dashed-dotted). Our simulations confirm that since we are considering here low-bias currents, open-

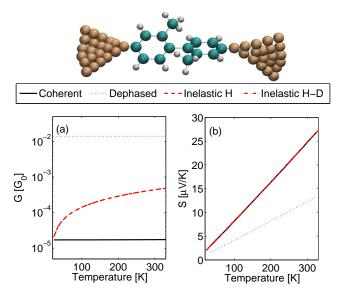


FIG. 10. Top: Pictorial representation of the DMBP molecule between metal leads. Bottom: (a) Electrical conductance and (b) thermopower vs. temperature for the DMBP molecule for coherent (full), dephased (dotted), and inelastic transport. In the latter case the special vibration may be isolated from additional modes (dashed) or coupled to a secondary bath (assuming $T_{ph} = T$) with strength $\Gamma_{ph} = 1$ meV (dashed-dotted, overlapping with dashed line).

ing an additional dissipation pathway for the vibrational mode does not affect our results. We find that the inelastic contribution is thermally activated, and that it dominates electron conduction, see panel (a), in agreement with Ref.¹². In panel (b) we plot the thermopower as a function of temperature; note that this quantity is nonadditive in the three terms (coherent, dephased and inelastic); the inelastic component with the largest (charge and energy) currents dictates S. It is again interesting to note, as mentioned several times in this work, that the different mechanisms, coherent and inelastic, support identical behavior for S, satisfying Eq. (20).

Following a recent experimental demonstration of gate control of thermoelectricity in molecular junctions⁵⁸, in Fig. 11 we tune the position of the two orbitals ϵ_0 relative to the Fermi energy ϵ_F , while keeping Δ fixed. Given the spatial symmetry of the junction, the conductance and the thermopower are symmetric around the Fermi energy. Note that the inelastic contribution reaches several G_0 in resonance; the harmonic mode allows for multiple channels since $k_B T > \hbar \omega_0$. The thermopower further displays an interesting behavior, with a maximum showing up at $\epsilon_0 = \pm 0.2$ eV, followed by a decay at stronger gating, $S \propto (\epsilon_0 - \epsilon_F)^{-1}$.

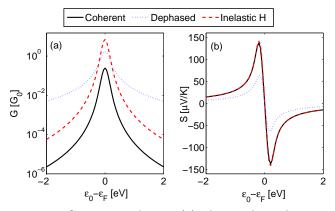


FIG. 11. Gate control over (a) electrical conductance and (b) thermopower of the DMBP molecule for coherent (full), dephased (dotted), and inelastic electrons (dashed), T = 300 K.

V. CONCLUSIONS

We studied the behavior of the electrical conductance and the Seebeck coefficient in a class of molecular junctions with quasi-degenerate molecular orbitals which potentially suffer from strong destructive interference effects. We performed our analysis considering differentlimiting transport mechanisms for electrons: coherent, fully dephased, and inelastic - exchanging energy with a particular (isolated or thermalized) vibration. The coherent and the fully dephased cases were studied at the level of the Landauer formalism. Inelastic effects were accounted for by using a Born-Markov second-order quantum master equation, perturbative in the electronvibration interaction.

We are now able to address the question posed in the title of this work: Can the Seebeck coefficient identify quantum interference in molecular conduction? Our calculations indicate that room-temperature measurements of the thermopower of molecules with quasi-degenerate conducting orbitals of different (gerade, ungerade) symmetry (see the geometry of Fig. 5) cannot provide decisive information on the role played by quantum interference effects in electron dynamics: The Seebeck coefficient displays similar characteristics for coherent electrons, and when electrons scatter inelastically by a molecular vibration, leaving out only structural information. This observation could explain the significant success of the Landauer formalism in describing thermopower measurements, even in resonance situations when vibrational modes may play significant roles in electron dynamics⁵⁸.

Other contributions of this work include the construction of simple expressions for the electrical conductance and the thermopower under different mechanisms in the limits of resonant or off-resonant transport. Specifically, we derived a simple analytical form for the thermopower in the case of quasi-degenerate levels in offresonant settings, complementing the case with largely separated HOMO-LUMO levels¹⁷. We further showed that while full dephasing recovers electrical conductance in our model, by eliminating destructive interference effects, the thermopower of a dephased system is reduced by exactly a factor of two, compared to the coherent limit.

Our findings demonstrate that many-body effects in electron dynamics may not be revealed in the thermopower. It is of interest to study molecules of other geometries with strong electron-vibration terms, take into account both coherent and vibration-assisted tunneling terms with experimentally-relevant values, and examine the behavior of the electrical conductance and the thermopower under different conditions: gating, chemical composition and contact energy.

ACKNOWLEDGMENTS

This work was funded by the Natural Sciences and Engineering Research Council of Canada and the Canada Research Chair Program. The work of LS has been supported by the Early Research Award of DS and the Ontario Graduate Scholarship. W.J.C acknowledges support from the NSERC USRA program. We thank A. F. Izmaylov for discussions and DFT data.

- ¹Vazquez, H.; Skouta, R.; Schneebeli, S.; Kamenetska, M.; Breslow, R.; Venkataraman, L.; Hybertsen, M. S. Probing the Conductance Superposition Law in Single-Molecule Circuits with Parallel Paths. Nature Nanotech. **2012**, 7, 663-667 (2012).
- ²Guedon, C. M.; Valkenier, H.; Markussen, T.; Thygesen, K. S.; Hummelen, Jan C.; van der Molen, S. J. Observation of Quantum Interference in Molecular Charge Transport. Nature Nanotech. **2012**, 7, 305-309.
- ³Arroyo, C. R.; Tarkuc, S.; Frisenda, R.; Seldenthuis, J. S.; Woerde, C. H. M.; Eelkema, R.; Grosema, F. C.; van der Zant, H. S. J. Signatures of Quantum Interference Effects on Charge Transport Through a Single Benzene Ring. Angew. Chem. Int. Ed. **2013**, 52, 3152-3155.
- ⁴Ballmann, S.; Hartle, R.; Coto, P. B.; Elbing, M.; Mayor, M.; Bryce, M. R.; Thoss, M.; Weber, H. B. Experimental Evidence for Quantum Interference and Vibrationally Induced Decoherence in Single-Molecule Junctions. Phys. Rev. Lett. **2012**, 109, 056801.
- ⁵Solomon, G. C.; Andrews, D. Q.; Hansen, T.; Goldsmith, R. H.; Wasielewski, M. R.; Van Duyne, R. P.; Ratner, M. A. Understanding Quantum Interference in Coherent Molecular Conduction - Does It Cover Cross Conjucation? J. Chem. Phys. **2008**, 129, 054701.
- ⁶Wasielewski, M. R.; Van Duyne, R. P.; Ratner, M. A. Quantum Interference in Acyclic Systems: Conductance of Cross-Conjugated Molecules. J. Am. Chem. Soc. **2008**, 130, 17301-17308.
- ⁷Solomon, G. C.; Bergfield, J. P.; Stafford, C. A.; Ratner, M. A. When Small Terms Matter: Coupled Inteference Features in the Transport Properties of Cross-Conjugated Molecules. Beilstein J Nanotech. **2011**, 2, 862-871.
- ⁸Härtle, R.; Butzin, M.; Rubio-Pons, O.; Thoss, M. Quantum Interference and Decoherence in Single-Molecule Junctions: How Vibrations Induce Electrical Current. Phys. Rev. Lett. **2011**, 107, 046802.
- ⁹Bergfield, J. P.; Solomon, G. C.; Stafford, C. A.; Ratner, M. A. Novel Quantum Interference Effects in Transport through Molecular Radicals. Nano Lett. **2011**,11, 2759-2764.

- ¹⁰Markussen, T.; Stadler, R.; Thygesen, K. S. The Relation between Structure and Quantum Interference in Single Molecule Junctions. Nano Lett., **2010**, 10 4260-4265.
- ¹¹Markussen, T.; Stadlerb, R.; Thygesen, K. S. Graphical Prediction of Quantum Interference-Induced Transmission Nodes in Functionalized Organic Molecules. Phys. Chem. Chem. Phys., **2011**, 13, 14311-14317. DOI: 10.1039/C1CP20924H
- ¹²Markussen T.; Thygesen, K. S. Temperature Effects on Quantum Interference in Molecular Junctions. Phys. Rev. B 2014, 89, 085420.
- ¹³Galperin, M.; Ratner, M. A.; Nitzan, A. Molecular Transport Junctions: Vibrational Effects. J. Phys.: Condens. Matter **2007**, 19, 103201 (2007).
- ¹⁴Selzer, Y.; Cai, L.; Cabassi, M. A.; Yao, Y.; Tour, J. M.; Mayer, T. S.; Allara, D. L. Effect of Local Environment on Molecular Conduction: Isolated Molecule versus Self-Assembled Monolayer. Nano Lett. **2005**, 5, 61-65.
- ¹⁵Yu, L. H.; Keane, Z. K.; Ciszek, J. W.; Cheng, L. Stewart, M. P.; Tour, J. M.; Natelson, D.; Inelastic Electron Tunneling via Molecular Vibrations in Single-Molecule Transistors. Phys. Rev. Lett. **2004**, 93, 266802.
- ¹⁶Ward, D. R.; Corley, D. A.; Tour, J. M.; Natelson, D. Vibrational and Electronic Heating in Nanoscale Junctions Nature Nanotech. **2011**, 6, 33-38.
- ¹⁷Paulsson, M.; Datta, S. Thermoelectric Effect in Molecular Electronics. Phys. Rev. B **2003**, 67, 241403.
- ¹⁸Zheng, X.; Zheng, W.; Wei, Y.; Zeng, Z.; Wang, J. Thermoelectric Transport Properties in Atomic Scale Conductors. J. Chem. Phys. **2004**, 121, 8537-8541.
- ¹⁹Pauly, F.; Viljas, J. K.; Cuevas, J. C. Length-Dependent Conductance and Thermopower in Single-Molecule Junctions of Dithiolated Oligophenylene Derivatives: A Density Functional Study. Phys. Rev. B **2008**, 78, 035315.
- ²⁰Liu, Y.-S.; Chen, Y.-C. Seebeck Coefficient of Thermoelectric Molecular Junctions: First-Principles Calculations Phys. Rev. B 2009, 79, 193101.
- ²¹Liu, Y-S.; Yao, H.-T.; Chen, Y.-C. Atomic-Scale Field-Effect Transistor as a Thermoelectric Power Generator and Self-Powered Device. J. Phys. Chem. C **2011**, 115, 14988-14996.
- ²²Quek, S. Y.; Choi, H. J.; Louie, S. G.; Neaton, J. B. Thermopower of AmineGold-Linked Aromatic Molecular Junctions From First Principles. ACS Nano **2011**, 5, 551-557.
- ²³Balachandran, J.; Reddy, P.; Dunietz, B. D.; Gavini, V. End-Group-Induced Charge Transfer in Molecular Junctions: Effect on Electronic-Structure and Thermopower. J. Phys. Chem. Lett. **2012**, 3, 1962-1967.
- ²⁴Karlström, O.; Strange, M.; Solomon, G. C. Understanding the Length Dependence of Molecular Junction Thermopower. J. Chem. Phys. **2014**, 140, 044315.
- ²⁵Ke, S.-H.; Yang, W.; Curtarolo, S.; Baranger, H. U.; Thermopower of Molecular Junctions: An ab Initio Study. Nano Lett. **2009**, 9, 1011-1014.
- ²⁶Zotti, L. A.; Bürkle, M.; Pauly, F.; Lee, W.; Kim, K.; Jeong, W.; Asai, Y.; Reddy, P.; Cuevas, J. C. Heat Dissipation and its Relation to Thermopower in Single-Molecule Junctions. New J. Phys. **2014**, 16, 015004.
- ²⁷Dubi, Y. Possible Origin of Thermoelectric Response Fluctuations in Single-Molecule Junctions. New J. Phys. **2013**, 15, 105004.
- ²⁸Dubi, Y. The Effect of Fluctuations, Thermal and Otherwise, on the Temperature Dependence of Thermopower in Aromatic Chain Single-Molecule Junctions. J. Chem. Phys. **2013**, 138, 114706.
- ²⁹Koch, J.; von Oppen, F.; Oreg, Y.; Sela, E. Thermopower of Single-Molecule Devices. Phys. Rev. B **2004**, 70, 195107.
- ³⁰Segal, D. Thermoelectric Effect in Molecular Junctions: A Tool for Revealing Transport Mechanisms. Phys. Rev. B **2005**, 72, 165426.
- ³¹Walczak, K. Thermoelectric Properties of Vibrating Molecule

Asymmetrically Connected to the Electrodes. Physica E 2007, 392, 173-179, 2007.

- ³²Galperin, M.; Nitzan, A.; Ratner, M. A. Inelastic Effects in Molecular Junction Transport: Scattering and Self-Consistent Calculations for the Seebeck coefficient. Molecular Physics **2008**, 106, 397-404.
- ³³Entin-Wohlman, O.; Imry, Y.; Aharony, A. Three-terminal Thermoelectric Transport Through a Molecular Junction. Phys. Rev. B **2010**, 82, 115314.
- ³⁴Hsu, B. C.; Liu, Y.-S.; Lin, S. H.; Chen, Y.-C. Seebeck coefficients in nanoscale Junctions: Effects of Electron-Vibration Scattering and Local Heating. Phys. Rev. B **2011**, 83, 041404(R).
- ³⁵Hsu, B. C.; Chiang, C.-W.; Chen, Y.-C. Effect of ElectronVibration Interactions on the Thermoelectric Efficiency of Molecular Junctions. Nanotechnology **2012**, 23, 275401.
- ³⁶Wang, Y.; Liu, J.; Zhou J.; Yang, R. Thermoelectric Transport Across Nanoscale PolymerSemiconductorPolymer Junctions. J. Phys. Chem. C, **2013**, 117, 24716-24725.
- ³⁷Arrachea, L.; Bode, N.; von Oppen, F. Vibrational Cooling and Thermoelectric Response of Nanoelectromechanical Systems. Phys. Rev. B **2014**, 90, 125450.
- ³⁸Perroni, C. A.; Ninno, D.; Cataudella, V. Electron-vibration Effects on the Thermoelectric Efficiency of Molecular Junctions. Phys. Rev. B **2014**, 90, 125421.
- ³⁹Zimbovskaya, N. A. The Effect of Dephasing on the Thermoelectric Efficiency of Molecular Junctions. J. Phys.: Condens. Matter **2014**, 26, 275303.
- ⁴⁰Zhou, H.; Thingna, J.; Wang, J.-S.; Li, B. Thermoelectric Transport Through a Quantum Nanoelectromechanical System and its Backaction. arXiv:1410.6563.
- ⁴¹Bergfield, J. P.; Stafford, C. A. hermoelectric Signatures of Coherent Transport in Single-Molecule Heterojunctions. Nano Lett. **2009**, 9 3072-3076.
- ⁴²Bergfield, J. P.; Solis, M. A.; Stafford, C. A. Giant Thermoelectric Effect from Transmission Supernodes. ACS Nano **2010**, 4, 5314-5320.
- ⁴³Wierzbicki, M; Swirkowicz, R. Influence of Interference Effects on Thermoelectric Properties of Double Quantum Dots. Phys. Rev. B **2011**, 84, 075410.
- ⁴⁴Nakamura, H.; Ohto, T.; Ishida, T.; Asai, Y. Thermoelectric Efficiency of Organometallic Complex Wires via Quantum Resonance Effect and Long-Range Electric Transport Property. J. Am. Chem. Soc. **2013**, 135, 16545-16552.
- ⁴⁵Karlström, O.; Linke, H.; Karlström, G.; Wacker, A. Increasing Thermoelectric Performance using Coherent Transport Phys. Rev. B **2011**, 84, 113415.
- ⁴⁶Trocha, P.; Barnas, J. Large Enhancement of Thermoelectric Effects in a Double Quantum Dot System due to Interference and Coulomb Correlation Phenomena. Phys. Rev. B **2012**, 85, 085408.
- ⁴⁷Nozaki, D.; Avdoshenko, S. M.; Sevinli, H.; Cuniberti, G. Quantum Interference in Thermoelectric Molecular Junctions: A Toy Model Perspective. J. Appl. Phys. **2014**, 116, 074308.
- ⁴⁸Dubi Y.; Di Ventra, M. Colloquium: Heat Flow and Thermoelectricity in Atomic and Molecular Junctions. Rev. Mod. Phys. **2011**, 83, 131-155.
- ⁴⁹Benenti, G.; Casati, G.; Prosen, T.; Saito, K. Fundamental Aspects of Steady State Heat to Work Conversion. arXiv:1311.4430.
- ⁵⁰Reddy, P.; Jang, S.-Y.; Segalman, R. A.; Majumdar, A. Thermoelectricity in Molecular Junctions. Science **2007**, 315, 1568-1571.
- ⁵¹Malen, J. A.; Doak, P.; Baheti, K.; Tilley, T. D.; Segalman, R.

A.; Majumdar, A. Identifying the Length Dependence of Orbital Alignment and Contact Coupling in Molecular Heterojunctions. Nano Lett. **2009**, 9, 1164-1169.

- ⁵²Malen, J. A.; Doak, P.; Baheti, K.; Tilley, T. D.; Majumdar, A.; Segalman, R. A. The Nature of Transport Variations in Molecular Heterojunction Electronics. Nano Lett. **2009**, 9, 3406-3412.
- ⁵³Tan, A.; Sadat, S.; Reddy, P. Measurement of Thermopower and Current-Voltage Characteristics of Molecular Junctions to Identify Orbital Alignment. Appl. Phys. Lett. **2010**, 96, 013110.
- ⁵⁴Tan, A.; Balachandran, J.; Sadat, S.; Gavini, V.; Dunietz, B. D.; Jang, S.-Y.; Reddy, P. Effect of Length and Contact Chemistry on the Electronic Structure and Thermoelectric Properties of Molecular JunctionsEffect of Length and Contact Chemistry on the Electronic Structure and Thermoelectric Properties of Molecular Junctions. J. Am. Chem. Soc. **2011**, 133, 8838-8841.
- ⁵⁵Yee, S. K.; Malen, J. A.; Majumdar, A.; Segalman, R. A. Thermoelectricity in FullereneMetal Heterojunctions. Nano Lett. 2011, 11, 4089-4094.
- ⁵⁶Guo, S.; Zhou, G.; Tao, N. Single Molecule Conductance, Thermopower, and Transition Voltage. Nano Lett. **2013**, 13, 4326-4332.
- ⁵⁷Evangeli, C.; Gillemot, K.; Leary, E.; Gonzalez, M. T.; Rubio-Bollinger, G.; Lambert, C. J.; Agrait, N. Engineering the Thermopower of C60 Molecular Junctions. Nano Lett. **2013**, 13, 2141-2145.
- ⁵⁸Kim, Y.; Jeong, W.; Kim, K.; Lee, W.; Reddy, P. Electrostatic Control of Thermoelectricity in Molecular Junctions. Nature Nanotech. **2014**, 9, 881-885.
- ⁵⁹Baheti, K.; Malen, J. A.; Doak, P.; Reddy, P.; Jang, S.-Y.; Tilley, T. D.; Majumdar, A.; Segalman, R. A. Probing the Chemistry of Molecular Heterojunctions Using Thermoelectricity. Nano Lett. **2008**, 8, 715-719.
- ⁶⁰Widawsky, J. R.; Darancet, P.; Neaton, J. B.; Venkataraman, L. Simultaneous Determination of Conductance and Thermopower of Single Molecule Junctions. Nano Lett. **2012**, 12, 354-358.
- ⁶¹Widawsky, J. R.; Chen, W.; Vazquez, H.; Kim, T.; Breslow, R.; Hybertsen, M. S.; Venkataraman, L. Length-Dependent Thermopower of Highly Conducting AuC Bonded Single Molecule Junctions. Nano Lett. **2013**, 13, 2889-2894.
- ⁶²Shastry, B. S. Electrothermal Transport Coefficients at Finite Frequencies. Rep. Prog. Phys. **2009**, 72, 016501.
- ⁶³Hartle, R.; Butzin, M.; Thoss, M. Vibrationally Induced Decoherence in Single-Molecule Junctions. Phys. Rev. B **2013**, 87, 085422.
- ⁶⁴Landauer, R. Spatial Variation of Currents and Fields due to Localized Scatterers in Metallic Conduction. IBM J. Res. Develop. **1957**,1, 223-231.
- ⁶⁵Büttiker, M. Role of Quantum Coherence in Series Resistors. Phys. Rev. B **1986**, 33, 3020.
- ⁶⁶Simine, L.; Segal, D. Vibrational Cooling, Heating, and Instability in Molecular Conducting Junctions: Full Counting Statistics Analysis. Phys. Chem. Chem. Phys. **2012**, 14, 13820-13834.
- ⁶⁷Simine, L.; Segal, D. Path-Integral Simulations with Fermionic and Bosonic Reservoirs: Transport and Dissipation in Molecular Electronic Junctions. J. Chem. Phys. **2013**, 138, 214111.
- ⁶⁸Note that the activation energy in our kinetic model is given ω_0 , rather than the electronic energy ϵ_0 which acts as the activation barrier in other situations⁶⁹.
- ⁶⁹Segal, D.; Nitzan, A.; Davis, W. B.; Wasielewsky, M. R.; Ratner, M. A. Electron Transfer Rates in Bridged Molecular Systems 2. A Steady-State Analysis of Coherent Tunneling and Thermal Transitions. J. Phys. Chem. B **2000**, 104, 3817-3829.