Robust Kernel Density Estimation by Scaling and Projection in Hilbert Space

Robert A. Vandermeulen

Department of EECS University of Michigan Ann Arbor, MI 48109 rvdm@umich.edu

Clayton D. Scott

Department of EECS Univeristy of Michigan Ann Arbor, MI 48109 clayscot@umich.edu

Abstract

While robust parameter estimation has been well studied in parametric density estimation, there has been little investigation into robust density estimation in the nonparametric setting. We present a robust version of the popular kernel density estimator (KDE). As with other estimators, a robust version of the KDE is useful since sample contamination is a common issue with datasets. What "robustness" means for a nonparametric density estimate is not straightforward and is a topic we explore in this paper. To construct a robust KDE we scale the traditional KDE and project it to its nearest weighted KDE in the L^2 norm. This yields a scaled and projected KDE (SPKDE). Because the squared L^2 norm penalizes point-wise errors superlinearly this causes the weighted KDE to allocate more weight to high density regions. We demonstrate the robustness of the SPKDE with numerical experiments and a consistency result which shows that asymptotically the SPKDE recovers the uncontaminated density under sufficient conditions on the contamination.

1 Introduction

The estimation of a probability density function (pdf) from a random sample is a ubiquitous problem in statistics. Methods for density estimation can be divided into parametric and nonparametric, depending on whether parametric models are appropriate. Nonparametric density estimators (NDEs) offer the advantage of working under more general assumptions, but they also have disadvantages with respect to their parametric counterparts. One of these disadvantages is the apparent difficulty in making NDEs robust, which is desirable when the data follow not the density of interest, but rather a contaminated version thereof. In this work we propose a robust version of the KDE, which serves as the workhorse among NDEs [12, 11].

We consider the situation where most observations come from a target density f_{tar} but some observations are drawn from a contaminating density f_{con} , so our observed samples come from the density $f_{obs} = (1-\varepsilon)\,f_{tar} + \varepsilon f_{con}$. It is not known which component a given observation comes from. When considering this scenario in the infinite sample setting we would like to construct some transform that, when applied to f_{obs} , yields f_{tar} . We introduce a new formalism to describe transformations that "decontaminate" f_{obs} under sufficient conditions on f_{tar} and f_{con} . We focus on a specific nonparametric condition on f_{tar} and f_{con} that reflects the intuition that the contamination manifests in low density regions of f_{tar} . In the finite sample setting, we seek a NDE that converges to f_{tar} asymptotically. Thus, we construct a weighted KDE where the kernel weights are lower in low density regions and higher in high density regions. To do this we multiply the standard KDE by a real value greater than one (scale) and then find the closest pdf to the scaled KDE in the L^2 norm (project), resulting in a scaled and projected kernel density estimator (SPKDE). Because the squared L^2 norm penalizes point-wise differences between functions quadratically, this causes the

SPKDE to draw weight from the low density areas of the KDE and move it to high density areas to get a more uniform difference to the scaled KDE. The asymptotic limit of the SPKDE is a scaled and shifted version of f_{obs} . Given our proposed sufficient conditions on f_{tar} and f_{con} , the SPKDE can asymptotically recover f_{tar} .

A different construction for a robust kernel density estimator, the aptly named "robust kernel density estimator" (RKDE), was developed by Kim & Scott [7]. In that paper the RKDE was analytically and experimentally shown to be robust, but no consistency result was presented. Vandermeulen & Scott [17] proved that a certain version of the RKDE converges to f_{obs} . To our knowledge the convergence of the SPKDE to a transformed version of f_{obs} , which is equal to f_{tar} under sufficient conditions on f_{tar} and f_{con} , is the first result of its type.

In this paper we present a new formalism for nonparametric density estimation, necessary and sufficient conditions for decontamination, the construction of the SPKDE, and a proof of consistency. We also include experimental results applying the algorithm to benchmark datasets with comparisons to the RKDE, traditional KDE, and an alternative robust KDE implementation. Many of our results and proof techniques are novel in KDE literature. Proofs are contained in the appendix.

2 Nonparametric Contamination Models and Decontamination Procedures for Density Estimation

What assumptions are necessary and sufficient on a target and contaminating density in order to theoretically recover the target density is a question that, to the best of our knowledge, is completely unexplored in a nonparametric setting. We will approach this problem in the infinite sample setting, where we know $f_{obs} = (1-\varepsilon)f_{tar} + \varepsilon f_{con}$ and ε , but do not know f_{tar} or f_{con} . To this end we introduce a new formalism. Let \mathcal{D} be the set of all pdfs on \mathbb{R}^d . We use the term *contamination model* to refer to any subset $\mathcal{V} \subset \mathcal{D} \times \mathcal{D}$, i.e. a set of pairs (f_{tar}, f_{con}) . Let $R_{\varepsilon} : \mathcal{D} \to \mathcal{D}$ be a set of transformations on \mathcal{D} indexed by $\varepsilon \in [0,1)$. We say that R_{ε} decontaminates \mathcal{V} if for all $(f_{tar}, f_{con}) \in \mathcal{V}$ and $\varepsilon \in [0,1)$ we have $R_{\varepsilon}((1-\varepsilon)f_{tar} + \varepsilon f_{con}) = f_{tar}$.

One may wonder whether there exists some set of contaminating densities, \mathcal{D}_{con} , and a transformation, R_{ε} , such that R_{ε} decontaminates $\mathcal{D} \times \mathcal{D}_{con}$. In other words, does there exist some set of contaminating densities for which we can recover any target density? It turns out this is impossible if \mathcal{D}_{con} contains at least two elements.

Proposition 1. Let $\mathcal{D}_{con} \subset \mathcal{D}$ contain at least two elements. There does not exist any transformation R_{ε} which decontaminates $\mathcal{D} \times \mathcal{D}_{con}$.

Proof. Let $f \in \mathcal{D}$ and $g, g' \in \mathcal{D}_{con}$ such that $g \neq g'$. Let $\varepsilon \in (0, \frac{1}{2})$. Clearly $f_{tar} \triangleq \frac{f(1-2\varepsilon)+g\varepsilon}{1-\varepsilon}$ and $f'_{tar} \triangleq \frac{f(1-2\varepsilon)+\varepsilon g'}{1-\varepsilon}$ are both elements of \mathcal{D} . Note that

$$(1 - \varepsilon)f_{tar} + \varepsilon g' = (1 - \varepsilon)f'_{tar} + \varepsilon g.$$

In order for R_{ε} to decontaminate \mathcal{D} with respect to \mathcal{D}_{con} , we need $R_{\varepsilon}\left((1-\varepsilon)f_{tar}+\varepsilon g'\right)=f_{tar}$ and $R_{\varepsilon}\left((1-\varepsilon)f'_{tar}+\varepsilon g\right)=f'_{tar}$, which is impossible since $f_{tar}\neq f'_{tar}$.

This proposition imposes significant limitations on what contamination models can be decontaminated. For example, suppose we know that f_{con} is Gaussian with known covariance matrix and unknown mean. Proposition 1 says we cannot design R_{ε} so that it can decontaminate $(1-\varepsilon)f_{tar}+\varepsilon f_{con}$ for all $f_{tar}\in\mathcal{D}$. In other words, it is impossible to design an algorithm capable of removing Gaussian contamination (for example) from arbitrary target densities. Furthermore, if R_{ε} decontaminates \mathcal{V} and \mathcal{V} is fully nonparametric (i.e. for all $f\in\mathcal{D}$ there exists some $f'\in\mathcal{D}$ such that $(f,f')\in\mathcal{V}$) then for each (f_{tar},f_{con}) pair, f_{con} must satisfy some properties which depend on f_{tar} .

2.1 Proposed Contamination Model

For a function $f: \mathbb{R}^d \to \mathbb{R}$ let $\operatorname{supp}(f)$ denote the support of f. We introduce the following contamination assumption:

Assumption A. For the pair (f_{tar}, f_{con}) , there exists u such that $f_{con}(x) = u$ for almost all (in the Lebesgue sense) $x \in \text{supp}(f_{tar})$ and $f_{con}(x') \leq u$ for almost all $x' \notin \text{supp}(f_{tar})$.

See Figure 1 for an example of a density satisfying this assumption. Because f_{con} must be uniform over the support of f_{tar} a consequence of Assumption A is that $\mathrm{supp}(f_{tar})$ has finite Lebesgue measure. Let \mathcal{V}_A be the contamination model containing all pairs of densities which satisfy Assumption A. Note that $\bigcup_{(f_{tar},f_{con})\in\mathcal{V}_A} f_{tar}$ is exactly all densities whose support has finite Lebesgue measure, which includes all densities with compact support.

The uniformity assumption on f_{con} is a common "noninformative" assumption on the contamination. Furthermore, this assumption is supported by connections to one-class classification. In that problem, only one class (corresponding to our f_{tar}) is observed for training, but the testing data is drawn from f_{obs} and must be classified. The dominant paradigm for nonparametric one-class classification is to estimate a level set of f_{tar} from the one observed training class [16, 8, 15, 18, 13, 10], and classify test data according to that level set. Yet level sets only yield optimal classifiers (i.e. likelihood ratio tests) under the uniformity assumption on f_{con} , so that these methods are implicitly adopting this assumption. Furthermore, a uniform contamination prior has been shown to optimize the worst-case detection rate among all choices for the unknown contamination density [5]. Finally, our experiments demonstrate that the SPKDE works well in practice, even when Assumption A is significantly violated.

2.2 Decontamination Procedure

Under Assumption A f_{tar} is present in f_{obs} and its shape is left unmodified (up to a multiplicative factor) by f_{con} . To recover f_{tar} it is necessary to first scale f_{obs} by $\beta = \frac{1}{1-\varepsilon}$ yielding

$$\frac{1}{1-\varepsilon}\left((1-\varepsilon)f_{tar} + \varepsilon f_{con}\right) = f_{tar} + \frac{\varepsilon}{1-\varepsilon}f_{con}.\tag{1}$$

After scaling we would like to slice off $\frac{\varepsilon}{1-\varepsilon}f_{con}$ from the bottom of $f_{tar} + \frac{\varepsilon}{1-\varepsilon}f_{con}$. This transform is achieved by

$$\max\left\{0, f_{tar} + \frac{\varepsilon}{1 - \varepsilon} f_{con} - \alpha\right\},\tag{2}$$

where α is set such that 2 is a pdf (which in this case is achieved with $\alpha = r \frac{\varepsilon}{1-\varepsilon}$). We will now show that this transform is well defined in a general sense. Let f be a pdf and let

$$g_{\beta,\alpha} = \max\{0, \beta f(\cdot) - \alpha\}$$

where the max is defined pointwise. The following lemma shows that it is possible to slice off the bottom of any scaled pdf to get a transformed pdf and that the transformed pdf is unique.

Lemma 1. For fixed $\beta > 1$ there exists a unique $\alpha' > 0$ such that $\|g_{\beta,\alpha'}\|_{L^1} = 1$.

Figure 2 demonstrates this transformation applied to a pdf. We define the following transform $R_{\varepsilon}^A:\mathcal{D}\to\mathcal{D}$ where $R_{\varepsilon}^A(f)=\max\left\{\frac{1}{1-\varepsilon}f(\cdot)-\alpha,0\right\}$ where α is such that $R_{\varepsilon}^A(f)$ is a pdf.

Proposition 2. R_{ε}^{A} decontaminates \mathcal{V}_{A} .

The proof of this proposition is an intermediate step for the proof for Theorem 2. For any two subsets of $\mathcal{V}, \mathcal{V}' \subset \mathcal{D} \times \mathcal{D}, \, R_{\varepsilon}$ decontaminates \mathcal{V} and \mathcal{V}' iff R_{ε} decontaminates $\mathcal{V} \bigcup \mathcal{V}'$. Because of this, every decontaminating transform has a maximal set which it can decontaminate. Assumption A is both sufficient and necessary for decontamination by R_{ε}^A , i.e. the set \mathcal{V}_A is maximal.

Proposition 3. Let $\{(q,q')\}\in \mathcal{D}\times \mathcal{D}$ and $(q,q')\notin \mathcal{V}_A$. R_{ε}^A cannot decontaminate $\{(q,q')\}$.

The proof of this proposition is in the appendix.

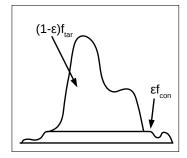


Figure 1: Density with contamination satisfying Assumption A

2.3 Other Possible Contamination Models

The model described previously is just one of many possible models. An obvious approach to robust kernel density estimation is to use an anomaly detection algorithm and construct the KDE using only non-anomalous samples. We will investigate this model under a couple of anomaly detection schemes and describe their properties.

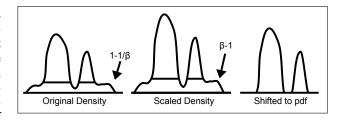



Figure 2: Infinite sample SPKDE transform. Arrows indicate the area under the line.

One of the most common methods for anomaly detection is the level set method. For a probability measure μ this method attempts to find the set S with smallest Lebesgue measure such that $\mu(S)$ is above some threshold, t, and declares samples outside of that set as being anomalous. For a density f this is equivalent to finding λ such that $\int_{\{x|f(x)\geq\lambda\}} f(y)dy=t$ and declaring samples were $f(X)<\lambda$ as being anomalous. Let X_1, \ldots, X_n be iid samples from f_{obs} . Using the level set method for a robust KDE, we would construct a density \hat{f}_{obs} which is an estimate of \hat{f}_{obs} . Next we would select some threshold $\lambda > 0$ and declare a sample, X_i , as being anomalous if $\hat{f}_{obs}(X_i) < \lambda$. Finally we would construct a KDE using the non-anomalous samples. Let $\chi_{\{\cdot\}}$ be the indicator function. Applying this method in the infinite sample situation, i.e. $\hat{f}_{obs} = f_{obs}$, would cause our non-anomalous samples to come from the density $p(x) = \frac{f_{obs}(x)\chi_{\{f_{obs}(x)>\lambda\}}}{\tau}$ where $\tau = \int \chi_{\{f(y)>\lambda\}}f(y)dy$. See Figure 3. Perfect recovery of f_{tar} using this method requires $\varepsilon f_{con}(x) \leq f_{tar}(x) (1-\varepsilon)$ for all x and that f_{con} and f_{tar} have disjoint supports. The first assumption means that this density estimator can only recover f_{tar} if it has a drop off on the boundary of its support, whereas Assumption A only requires that f_{tar} have finite support. See the last diagram in Figure 3. Although these assumptions may be reasonable in certain situations, we find them less palatable than Assumption A. We also evaluate this approach experimentally later and find that it performs poorly.

Another approach based on anomaly detection would be to find the connected components of f_{obs} and declare those that are, in some sense, small as being anomalous. A "small" connected component may be one that integrates to a small value, or which has a small mode. Unfortunately this approach also assumes that f_{tar} and f_{con} have disjoint supports. There are also computational issues with this anomaly detection scheme; finding connected components, finding modes, and numerical integration are computationally difficult.



Original Density

To some degree, R_{ε}^{A} actually achieves the objectives of the previous two robust KDEs. For

Figure 3: Infinite sample version of the level set rejection KDE

Threshold at A

the first model, the R_{ε}^A does indeed set those regions of the pdf that are below some threshold to zero. For the second, if the magnitude of the level at which we choose to slice off the bottom of the contaminated density is larger than the mode of the anomalous component then the anomalous component will be eliminated.

3 Scaled Projection Kernel Density Estimator

Here we consider approximating R_{ε}^{A} in a finite sample situation. Let $f \in L^{2}(\mathbb{R}^{d})$ be a pdf and X_{1}, \ldots, X_{n} be iid samples from f. Let $k_{\sigma}(x, x')$ be a radial smoothing kernel with bandwidth σ such that $k_{\sigma}(x, x') = \sigma^{-d}q(\|x - x'\|_{2}/\sigma)$, where $q(\|\cdot\|_{2}) \in L^{2}(\mathbb{R}^{d})$ and is a pdf. The classic

kernel density estimator is:

$$\bar{f}_{\sigma}^{n} := \frac{1}{n} \sum_{1}^{n} k_{\sigma} \left(\cdot, X_{i} \right).$$

In practice ε is usually not known and Assumption A is violated. Because of this we will scale our density by $\beta>1$ rather than $\frac{1}{1-\varepsilon}$. For a density f define

$$Q_{\beta}(f) \triangleq \max \left\{ \beta f(\cdot) - \alpha, 0 \right\},\,$$

where $\alpha=\alpha(\beta)$ is set such that the RHS is a pdf. β can be used to tune robustness with larger β corresponding to more robustness (setting β to 1 in all the following transforms simply yields the KDE). Given a KDE we would ideally like to apply Q_{β} directly and search over α until $\max\left\{\beta\bar{f}_{\sigma}^{n}\left(\cdot\right)-\alpha,0\right\}$ integrates to 1. Such an estimate requires multidimensional numerical integration and is not computationally tractable. The SPKDE is an alternative approach that always yields a density and manifests the transformed density in its asymptotic limit.

We now introduce the construction of the SPKDE. Let \mathcal{D}_{σ}^{n} be the convex hull of $k_{\sigma}(\cdot, X_{1}), \ldots, k_{\sigma}(\cdot, X_{n})$ (the space of weighted kernel density estimators). The SPKDE is defined as

$$f_{\sigma,\beta}^n := \arg\min_{g \in \mathcal{D}_{\sigma}^n} \left\| \beta \bar{f}_{\sigma}^n - g \right\|_{L^2},$$

which is guaranteed to have a unique minimizer since \mathcal{D}_{σ}^{n} is closed and convex and we are projecting in a Hilbert space ([1] Theorem 3.14). If we represent $f_{\sigma,\beta}^{n}$ in the form

$$f_{\sigma,\beta}^{n} = \sum_{1}^{n} a_{i} k_{\sigma} \left(\cdot, X_{i} \right),$$

then the minimization problem is a quadratic program over the vector $a = [a_1, \dots, a_n]^T$, with a restricted to the probabilistic simplex, Δ^n . Let G be the Gram matrix of $k_{\sigma}(\cdot, X_1), \dots, k_{\sigma}(\cdot, X_n)$, that is

$$G_{ij} = \langle k_{\sigma}(\cdot, X_i), k_{\sigma}(\cdot, X_j) \rangle_{L^2}$$
$$= \int k_{\sigma}(x, X_i) k_{\sigma}(x, X_j) dx.$$

Let 1 be the ones vector and $b = G1\frac{\beta}{n}$, then the quadratic program is

$$\min_{a \in \Delta^n} a^T G a - 2b^T a.$$

Since G is a Gram matrix, and therefore positive-semidefinite, this quadratic program is convex. Furthermore, the integral defining G_{ij} can be computed in closed form for many kernels of interest. For example for the Gaussian kernel

$$k_{\sigma}(x, x') = (2\pi\sigma^2)^{-\frac{d}{2}} \exp\left(\frac{-\|x - x'\|^2}{2\sigma^2}\right) \implies G_{ij} = k_{\sqrt{2}\sigma}(X_i, X_j),$$

and for the Cauchy kernel [2]

$$k_{\sigma}(x,x') = \frac{\Gamma\left(\frac{1+d}{2}\right)}{\pi^{(d+1)/2} \cdot \sigma^d} \left(1 + \frac{\|x - x'\|^2}{\sigma^2}\right)^{-\frac{1+d}{2}} \implies G_{ij} = k_{2\sigma}(X_i, X_j).$$

We now present some results on the asymptotic behavior of the SPKDE. Let \mathcal{D} be the set of all pdfs in $L^2(\mathbb{R}^d)$. The infinite sample version of the SPKDE is

$$f'_{\beta} = \arg\min_{h \in \mathcal{D}} \|\beta f - h\|_{L^2}^2.$$

It is worth noting that projection operators in Hilbert space, like the one above, are known to be well defined if the convex set we are projecting onto is closed and convex. \mathcal{D} is not closed in $L^2(\mathbb{R}^d)$, but this turns out not to be an issue because of the form of βf . For details see the proof of Lemma 2 in the appendix.

Lemma 2. $f'_{\beta} = \max \{\beta f(\cdot) - \alpha, 0\}$ where α is set such that $\max \{\beta f(\cdot) - \alpha, 0\}$ is a pdf.

Given the same rate on bandwidth necessary for consistency of the traditional KDE, the SPKDE converges to its infinite sample version in its asymptotic limit.

Theorem 1. Let
$$f \in L^2(\mathbb{R}^d)$$
. If $n \to \infty$ and $\sigma \to 0$ with $n\sigma^d \to \infty$ then $\left\|f_{\sigma,\beta}^n - f_{\beta}'\right\|_{L^2} \stackrel{p}{\to} 0$.

Because $f_{\sigma,\beta}^n$ is a sequence of pdfs and $f_{\beta}' \in L^2(\mathbb{R}^d)$, it is possible to show L^2 convergence implies L^1 convergence.

Corollary 1. Given the conditions in the previous theorem statement,
$$\left\|f_{\sigma,\beta}^n - f_{\beta}'\right\|_{L^1} \stackrel{p}{\to} 0.$$

To summarize, the SPKDE converges to a transformed version of f. In the next section we will show that under Assumption A and with $\beta = \frac{1}{1-\varepsilon}$, the SPKDE converges to f_{tar} .

3.1 SPKDE Decontamination

Let $f_{tar} \in L^2\left(\mathbb{R}^d\right)$ be a pdf having support with finite Lebesgue measure and let f_{tar} and f_{con} satisfy Assumption A. Let X_1, X_2, \ldots, X_n be iid samples from $f_{obs} = (1-\varepsilon)\,f_{tar} + \varepsilon f_{con}$ with $\varepsilon \in [0,1)$. Finally let $f_{\sigma,\beta}^n$ be the SPKDE constructed from X_1,\ldots,X_n , having bandwidth σ and robustness parameter β . We have

Theorem 2. Let
$$\beta = \frac{1}{1-\varepsilon}$$
. If $n \to \infty$ and $\sigma \to 0$ with $n\sigma^d \to \infty$ then $\left\| f_{\sigma,\beta}^n - f_{tar} \right\|_{L_1} \xrightarrow{p} 0$.

To our knowledge this result is the first of its kind, wherein a nonparametric density estimator is able to asymptotically recover the underlying density in the presence of contaminated data.

4 Experiments

For all of the experiments optimization was performed using projected gradient descent. The projection onto the probabilistic simplex was done using the algorithm developed in [4] (which was actually originally discovered a few decades ago [3, 9]).

4.1 Synthetic Data

To show that the SPKDE's theoretical properties are manifested in practice we conducted an idealized experiment where the contamination is uniform and the contamination proportion is known. Figure 4 exhibits the ability of the SPKDE to compensate for uniform noise. Samples for the density estimator came from a mixture of the "Target" density with a uniform contamination on [-2,2], sampling from the contamination with probability $\varepsilon=0.2$. This experiment used 500 samples and the robustness parameter β was set to $\frac{1}{1-\varepsilon}=\frac{5}{4}$ (the value for perfect asymptotic decontamination).

The SPKDE performs well in this situation and yields a scaled and shifted version of the standard KDE. This scale and shift is especially evident in the preservation of the bump on the right hand side of Figure 4.

4.2 Datasets

In our remaining experiments we investigate two performance metrics for different amounts of contamination. We perform our experiments on 12 classification datasets (names given in the appendix) where the 0 label is used as the target density and the 1 label is the anomalous contamination. This experimental setup **does not** satisfy Assumption A. The training datasets are constructed with n_0 samples from label 0 and $\frac{\varepsilon}{1-\varepsilon}n_0$ samples from label 1, thus making an ε proportion of our samples come from the contaminating density. For our experiments we use the values $\varepsilon=0,0.05,0.1,0.15,0.20,0.25,0.30$. Given some dataset we are interested in how well our density estimators \widehat{f} estimate the density of the 0 class of our dataset, f_{tar} . Each test is performed on 15 permutations of the dataset. The experimental setup here is similar to the setup in Kim & Scott [7], the most significant difference being that σ is set differently.

4.3 Performance Criteria

First we investigate the Kullback-Leibler (KL) divergence

$$D_{KL}\left(\widehat{f}||f_{0}\right) = \int \widehat{f}\left(x\right) \log \left(\frac{\widehat{f}\left(x\right)}{f_{0}\left(x\right)}\right) dx.$$

This KL divergence is large when \widehat{f} estimates f_0 to have mass where it does not. For example, in our context, \widehat{f} makes mistakes because of outlying contamination. We estimate this KL divergence as follows. Since we do not have access to f_0 , it is estimated from the testing sample using a KDE, \widetilde{f}_0 . The bandwidth for \widetilde{f}_0 is set using the testing data with a LOOCV line search minimizing $D_{KL}\left(f_0||\widetilde{f}_0\right)$, which is described in more detail below. We then approximate the integral using a sample mean by generating samples from \widehat{f} , $\{x_i'\}_1^{n'}$ and using the estimate

Figure 4: KDE and SPKDE in the presence of uniform noise

$$D_{KL}\left(\widehat{f}||f_0\right) \approx \frac{1}{n'} \sum_{1}^{n'} \log \left(\frac{\widehat{f}\left(x_i'\right)}{\widetilde{f}_0\left(x_i'\right)}\right).$$

The number of generated samples n' is set to double the number of training samples.

Since KL divergence isn't symmetric we also investigate

$$D_{KL}\left(f_{0}||\widehat{f}\right) = \int f_{0}\left(x\right)\log\left(\frac{f_{0}\left(x\right)}{\widehat{f}\left(x\right)}\right)dx = C - \int f_{0}\left(y\right)\log\left(\widehat{f}\left(y\right)\right)dy,$$

where C is a constant not depending on \widehat{f} . This KL divergence is large when f_0 has mass where \widehat{f} does not. The final term is easy to estimate using expectation. Let $\{x_i''\}_1^{n''}$ be testing samples from f_0 (not used for training). The following is a reasonable approximation

$$-\int f_{0}\left(y\right)\log\left(\widehat{f}\left(y\right)\right)dy \approx -\frac{1}{n''}\sum_{1}^{n''}\log\left(\widehat{f}\left(x_{i}''\right)\right).$$

For a given performance metric and contamination amount, we compare the mean performance of two density estimators across datasets using the Wilcoxon signed rank test [19]. Given N datasets we first rank the datasets according to the absolute difference between performance criterion, with h_i being the rank of the ith dataset. For example if the jth dataset has the largest absolute difference we set $h_j = N$ and if the kth dataset has the smallest absolute difference we set $h_k = 1$. We let R_1 be the sum of the h_i s where method one's metric is greater than metric two's and R_2 be the sum of the h_i s where method two's metric is larger. The test statistic is $\min(R_1, R_2)$, which we do not report. Instead we report R_1 and R_2 and the p-value that the two methods do not perform the same on average. $R_i < R_j$ is indicative of method i performing better than method j.

4.4 Methods

The data were preprocessed by scaling to fit in the unit cube. This scaling technique was chosen over whitening because of issues with singular covariance matrices. The Gaussian kernel was used for all density estimates. For each permutation of each dataset, the bandwidth parameter is set using the training data with a LOOCV line search minimizing $D_{KL}\left(f_{obs}||\widehat{f}\right)$, where \widehat{f} is the KDE based on the contaminated data and f_{obs} is the observed density. This metric was used in order to maximize

Table 1: Wilcoxon signed rank test results

	Wilcoxon Test Applied to $D_{KL}\left(\widehat{f} f_0 ight)$							Wilcoxon Test Applied to $D_{KL}\left(f_0 \widehat{f}\right)$						
ε	0	0.05	0.1	0.15	0.2	0.25	0.3	0	0.05	0.1	0.15	0.2	0.25	0.3
SPKDE	5	0	1	2	0	0	0	37	30	27	21	17	16	17
KDE	73	78	77	76	78	78	78	41	48	51	57	61	62	61
p-value	.0049	5e-4	1e-3	.0015	5e-4	5e-4	5e-4	.91	.52	.38	.18	.092	.078	.092
SPKDE	53	59	58	67	63	61	63	14	14	14	10	10	12	12
RKDE	25	19	20	11	15	17	15	64	64	64	68	68	66	66
p-value	0.31	0.13	0.15	.027	.064	.092	.064	.052	.052	.052	.021	.021	.034	.034
SPKDE	0	0	1	1	0	2	0	29	21	19	15	13	9	11
rejKDE	78	78	77	77	78	76	78	49	57	59	63	65	69	67
p-value	5e-4	5e-4	1e-3	1e-3	5e-4	.0015	5e-4	.47	.18	.13	.064	.043	.016	.027

the performance of the traditional KDE in KL divergence metrics. For the SPKDE the parameter β was chosen to be 2 for all experiments. This choice of β is based on a few preliminary experiments for which it yielded good results over various sample contamination amounts. The construction of the RKDE follows exactly the methods outlined in the "Experiments" section of Kim & Scott [7]. It is worth noting that the RKDE depends on the loss function used and that the Hampel loss used in these experiments very aggressively suppresses the kernel weights on the tails. Because of this we expect that RKDE performs well on the $D_{KL}\left(\hat{f}||f_0\right)$ metric. We also compare the SPKDE to a kernel density estimator constructed from samples declared non-anomalous by a level set anomaly detection as described in Section 2.3. To do this we first construct the classic KDE, \bar{f}_{σ}^n and then reject those samples in the lower 10th percentile of $\bar{f}_{\sigma}^n(X_i)$. Those samples not rejected are used in a new KDE, the "rejKDE" using the same σ parameter.

4.5 Results

We present the results of the Wilcoxon signed rank tests in Table 1. Experimental results for each dataset can be found in the appendix. From the results it is clear that the SPKDE is effective at compensating for contamination in the $D_{KL}\left(\widehat{f}||f_0\right)$ metric, albeit not quite as well as the RKDE. The main advantage of the SPKDE over the RKDE is that it significantly outperforms the RKDE in the $D_{KL}\left(f_0||\widehat{f}\right)$ metric. The rejKDE performs significantly worse than the SPKDE on almost every experiment. Remarkably the SPKDE outperforms the KDE in the situation with no contamination $(\varepsilon=0)$ for both performance metrics.

5 Conclusion

Robustness in the setting of nonparametric density estimation is a topic that has received little attention despite extensive study of robustness in the parametric setting. In this paper we introduced a robust version of the KDE, the SPKDE, and developed a new formalism for analysis of robust density estimation. With this new formalism we proposed a contamination model and decontaminating transform to recover a target density in the presence of noise. The contamination model allows that the target and contaminating densities have overlapping support and that the basic shape of the target density is not modified by the contaminating density. The proposed transform is computationally prohibitive to apply directly to the finite sample KDE and the SPKDE is used to approximate the transform. The SPKDE was shown to asymptotically converge to the desired transform. Experiments have shown that the SPKDE is more effective than the RKDE at minimizing $D_{KL}\left(\widehat{f}||\widehat{f}\right)$. Furthermore the p-values for these experiments were smaller than the p-values for the $D_{KL}\left(\widehat{f}||\widehat{f}\right)$ experiments where the RKDE outperforms the SPKDE.

Acknowledgements

This work support in part by NSF Awards 0953135, 1047871, 1217880, 1422157. We would also like to thank Samuel Brodkey for his assistance with the simulation code.

Appendix

Proofs

Proof of Lemma 1 and 2. We will prove Lemma 1 and 2 simultaneously. The f in Lemma 1 and Lemma 2 are the same and all notation is consistent between the two lemmas. First we will show that $\|g_{\alpha,\beta}\|_{L^1}$ is continuous in α . Let $\{a_i\}_1^{\infty}$ be a non-negative sequence in \mathbb{R} converging to arbitrary $a \geq 0$. Since $g_{a_i,\beta}$ is dominated by βf and $g_{a_i,\beta}$ converges to $g_{a,\beta}$ pointwise, by the dominated convergence theorem we know $\|g_{a_i,\beta}\|_{L^1} \to \|g_{a,\beta}\|_{L^1}$, thus proving the continuity of $\|g_{\alpha,\beta}\|_{L^1}$. Since $\|g_{0,\beta}\|_{L^1} = \beta > 1$ and $\|g_{\alpha,\beta}\|_{L^1} \to 0$ as $\alpha \to \infty$, by the intermediate value theorem there exists α' such that $\|g_{\alpha',\beta}\|_{L^1} = 1$. This proves the existence part of Lemma 1. Let $\widetilde{f}_{\beta} = g_{\alpha',\beta}$. Clearly $\mathcal D$ is convex so the closure (in L^2) $\overline{\mathcal D}$ is also convex. Since $\overline{\mathcal D}$ is a closed and convex set in a Hilbert space, $\arg\min_{g\in \mathcal D}\|g-\beta f\|_{L^2}$ admits a unique minimizer. Note that \widetilde{f}_{β} being the unique minimizer is equivalent to showing that, for all c in $\overline{\mathcal D}$ (Theorem 3.14 in [1])

$$\left\langle c - \widetilde{f}_{\beta}, \beta f - \widetilde{f}_{\beta} \right\rangle \le 0.$$

Because this is continuous over the c term and \mathcal{D} is dense in $\bar{\mathcal{D}}$ we need only show that the inequality holds over all $c \in \mathcal{D}$. To this end, note that for all x,

$$\beta f(x) - \max\{0, \beta f(x) - \alpha'\} \le \alpha'$$

and that if $\widetilde{f}_{\beta}(x) > 0$ then

$$\widetilde{f}_{\beta}(x) = \beta f(x) - \alpha'.$$

From this we have

$$\begin{aligned}
\left\langle c - \widetilde{f}_{\beta}, \beta f - \widetilde{f}_{\beta} \right\rangle \\
&= \left\langle c, \beta f - \widetilde{f}_{\beta} \right\rangle - \left\langle \widetilde{f}_{\beta}, \beta f - \widetilde{f}_{\beta} \right\rangle \\
&= \int c(x) \left(\beta f(x) - \widetilde{f}_{\beta}(x) \right) dx \\
&- \int \widetilde{f}_{\beta}(x) \left(\beta f(x) - \widetilde{f}_{\beta}(x) \right) dx \\
&\leq \int c(x) \alpha' dx \\
&- \int \widetilde{f}_{\beta}(x) \left(\beta f(x) - (\beta f(x) - \alpha') \right) dx \\
&= \alpha' - \alpha' \\
&= 0.
\end{aligned}$$

From this we get that f_{β} is the unique minimizer. If there existed $\alpha'' \neq \alpha'$ such that $g_{\alpha'',\beta}$ was also a pdf, then there would be two minimizers of $\arg\min_{g\in\bar{\mathcal{D}}}\|g-\beta f\|_{L^2}$, which is impossible since the minimizer is unique, thus proving the uniqueness of α' .

Proof of Proposition 3. In this proof we will be working with a hypothetical f_{tar} and f_{con} in \mathcal{D} . Define "Assumption B" to be that there exists two sets $S \subset \operatorname{supp}(f_{tar})$ and $T \subset \mathbb{R}^d$, which have nonzero Lebesgue measure, such that $f_{con}(T) > f_{con}(S)$. We will now show that Assumption A not holding is equivalent to Assumption B.

A \Rightarrow not B: Let $S \subset \operatorname{supp}(f_{tar})$ and $T \subset \mathbb{R}^d$ both have nonzero Lebesgue measure. From Assumption A we know for Lebesgue almost all $s \in S$ that $f_{con}(s) = u$, for some u and $f_{con}(T) \leq u$ Lebesgue almost everywhere.

not $A\Rightarrow B$: If Assumption A is not satisfied either f_{con} is not almost Lebesgue everywhere uniform over $\mathrm{supp}(f_{tar})$ or f_{con} is Lebesgue almost everywhere uniform on $\mathrm{supp}(f_{tar})$ with value u but there exists some set $Q\subset \mathbb{R}^d$ of nonzero Lebesgue measure such that $f_{con}(Q)>u$. Both of these situations clearly imply Assumption B.

This proves that the negation of Assumption A is Assumption B.

Let f_{con} and f_{tar} satisfy Assumption B and $\varepsilon \in (0,1)$ be arbitrary. By Lemma 1 we know there exists a unique α such that $\max\left\{\frac{1}{1-\varepsilon}\left((1-\varepsilon)f_{tar}(\cdot)+\varepsilon f_{con}\right)-\alpha,0\right\}$ is a pdf. First we will show that $\alpha<\operatorname{ess\,sup}_x\frac{\varepsilon}{1-\varepsilon}f_{con}(x)$. If $\operatorname{ess\,sup}_x\frac{\varepsilon}{1-\varepsilon}f_{con}(x)=\infty$ then clearly $\alpha<\operatorname{ess\,sup}_x\frac{\varepsilon}{1-\varepsilon}f_{con}(x)$. Let $r=\operatorname{ess\,sup}_x\frac{\varepsilon}{1-\varepsilon}f_{con}(x)<\infty$. Let $S,T\subset\mathbb{R}^d$ satisfy the properties in the definition of Assumption B. Observe that

$$\int \max \left\{ \frac{1}{1-\varepsilon} \left((1-\varepsilon) f_{tar}(x) + \varepsilon f_{con}(x) \right) - r, 0 \right\} dx$$

$$= \int \max \left\{ f_{tar}(x) + \frac{\varepsilon}{1-\varepsilon} f_{con}(x) - r, 0 \right\} dx$$

$$= \int_{S} \max \left\{ f_{tar}(x) + \frac{\varepsilon}{1-\varepsilon} f_{con}(x) - r, 0 \right\} dx + \int_{S^{C}} \max \left\{ f_{tar}(x) + \frac{\varepsilon}{1-\varepsilon} f_{con}(x) - r, 0 \right\} dx.$$

Note that on the set S we have that $\max \left\{ f_{tar}(x) + \frac{\varepsilon}{1-\varepsilon} f_{con}(x) - r, 0 \right\} < f_{tar}$. Now we have

$$\int_{S} \max \left\{ f_{tar}(x) + \frac{\varepsilon}{1 - \varepsilon} f_{con}(x) - r, 0 \right\} dx + \int_{S^{C}} \max \left\{ f_{tar}(x) + \frac{\varepsilon}{1 - \varepsilon} f_{con}(x) - r, 0 \right\} dx
< \int_{S} f_{tar}(x) dx + \int_{S^{C}} f_{tar}(x) dx
< 1$$

and thus $\alpha < r$ (i.e. the cutoff value for $R_{\varepsilon}^{A}(f_{obs})$ is lower than the essential supremum of f_{con}). Because $\alpha < \operatorname{ess\,sup}_{x} \frac{\varepsilon}{1-\varepsilon} f_{con}(x)$, on the set for which $\frac{\varepsilon}{1-\varepsilon} f_{con}(\cdot) > \alpha$ (which has nonzero Lebesgue measure) we have that $\max\left\{f_{tar}(\cdot) + \frac{\varepsilon}{1-\varepsilon} f_{con} - \alpha, 0\right\} > f_{tar}$, so $\max\left\{f_{tar}(\cdot) + \frac{\varepsilon}{1-\varepsilon} f_{con} - \alpha, 0\right\} \neq f_{tar}$.

Proof of Theorem 1. Given a set $S \subset L^2(\mathbb{R}^d)$ let P_S be the projection operator onto S. Consider the following decomposition

$$\begin{split} \left\|f_{\sigma,\beta}^{n} - f_{\beta}'\right\|_{L^{2}} &= \left\|P_{\mathcal{D}_{\sigma}^{n}}\beta\bar{f}_{\sigma}^{n} - P_{\bar{\mathcal{D}}}\beta f\right\|_{L^{2}} \\ &\leq \left\|P_{\mathcal{D}_{\sigma}^{n}}\beta\bar{f}_{\sigma}^{n} - P_{\mathcal{D}_{\sigma}^{n}}\beta f\right\|_{L^{2}} + \left\|P_{\mathcal{D}_{\sigma}^{n}}\beta f - P_{\bar{\mathcal{D}}}\beta f\right\|_{L^{2}} \end{split}$$

Note that we are projecting onto $\bar{\mathcal{D}}$ rather than \mathcal{D} does not matter as was shown in the proof of Lemma 1 and 2. Furthermore note that $f'_{\beta} = P_{\bar{\mathcal{D}}}\beta f$. The projection operator onto a closed convex set is Lipschitz continuous with constant 1 (Proposition 4.8 in [1]) so the first term goes to zero by standard KDE consistency (which we prove later). Convergence of the second term is a bit more involved. First we will show that $\|P_{\mathcal{D}^n_{\sigma}}\beta f - \beta f\|_{L^2} \stackrel{p}{\to} \|P_{\bar{\mathcal{D}}}\beta f - \beta f\|_{L^2}$, and then we will show that this implies $\|P_{\mathcal{D}^n_{\sigma}}\beta f - f'_{\beta}\|_{L^2} \stackrel{p}{\to} 0$.

We know $\mathcal{D}_{\sigma}^{n}\subset \bar{\mathcal{D}}$ so $\|P_{\mathcal{D}_{\sigma}^{n}}\beta f-\beta f\|_{L^{2}}\geq \|P_{\bar{\mathcal{D}}}\beta f-\beta f\|_{L^{2}}$. We also know that for all $\delta\in\mathcal{D}_{\sigma}^{n},\ \|P_{\mathcal{D}_{\sigma}^{n}}\beta f-\beta f\|_{L^{2}}\leq \|\delta-\beta f\|_{L^{2}}$. Because of these two facts, in order to show $\|P_{\mathcal{D}_{\sigma}^{n}}\beta f-\beta f\|_{L^{2}}\stackrel{p}{\to}\|P_{\bar{\mathcal{D}}}\beta f-\beta f\|_{L^{2}}$, it is sufficient to find a sequence $\{g_{\sigma}^{n}\}\subset\mathcal{D}_{\sigma}^{n}$ such that $\|g_{\sigma}^{n}-f_{\beta}'\|_{L^{2}}\stackrel{p}{\to}0$. Since $\beta f>f_{\beta}'$ we can generate g_{σ}^{n} by applying rejection sampling to X_{1},\ldots,X_{n} to generate a subsample $X_{1}',\ldots,X_{m_{n}}'$ which are iid from f_{β}' . For all i the event of X_{i} getting rejected is independent with equal probability. The probability of a sample not being rejected is greater than zero so there exists a b>0 such that $\mathbb{E}\left[m_{n}\right]>bn$. From this and the strong law of large numbers we have that $\mathbb{P}\left(m_{n}\sigma^{d}\to\infty\right)=1$. Using this subsample we can construct $g_{\sigma}^{n}\triangleq\frac{1}{m_{n}}\sum_{1}^{m_{n}}k_{\sigma}\left(\cdot,X_{i}'\right)\in\mathcal{D}_{\sigma}^{n}$ which is a KDE of f_{β}' , so by standard KDE consistency $\|f_{\beta}'-g_{\sigma}^{n}\|_{L^{2}}\stackrel{p}{\to}0$, and thus $\|P_{\mathcal{D}_{\sigma}}^{n}\beta f-\beta f\|_{L^{2}}\stackrel{p}{\to}\|P_{\bar{\mathcal{D}}}\beta f-\beta f\|_{L^{2}}$.

Let $\widetilde{f}_{\sigma}^{n} \triangleq P_{\mathcal{D}_{\sigma}^{n}}\beta f$. Finally we are going to show that $\|P_{\mathcal{D}_{\sigma}^{n}}\beta f - \beta f\|_{L^{2}} \stackrel{\mathcal{P}}{\to} \|P_{\bar{\mathcal{D}}}\beta f - \beta f\|_{L^{2}}$ implies that $\|\widetilde{f}_{\sigma}^{n} - f_{\beta}'\|_{L^{2}} \stackrel{\mathcal{P}}{\to} 0$. The functional $\|\beta f - \cdot\|_{L^{2}}^{2}$ is strongly convex with convexity constant 2 (Example 10.7 in [1]). This means that for any $a \in (0, 1)$, we have

$$\begin{split} \left\|\beta f - \left(a\widetilde{f}_{\sigma}^{n} + (1-a)f_{\beta}^{\prime}\right)\right\|_{L^{2}}^{2} + a\left(1-a\right)\left\|\widetilde{f}_{\sigma}^{n} - f_{\beta}^{\prime}\right\|_{L^{2}}^{2} \\ \leq a\left\|\beta f - \widetilde{f}_{\sigma}^{n}\right\|_{L^{2}}^{2} + (1-a)\left\|\beta f - f_{\beta}^{\prime}\right\|_{L^{2}}^{2}. \end{split}$$

Letting a = 1/2 gives us

$$\left\| \beta f - \frac{\widetilde{f}_{\sigma}^{n} + f_{\beta}'}{2} \right\|_{L^{2}}^{2} + \frac{1}{4} \left\| \widetilde{f}_{\sigma}^{n} - f_{\beta}' \right\|_{L^{2}}^{2} \le \frac{1}{2} \left\| \beta f - \widetilde{f}_{\sigma}^{n} \right\|_{L^{2}}^{2} + \frac{1}{2} \left\| \beta f - f_{\beta}' \right\|_{L^{2}}^{2}$$

Since

$$\left\|\beta f - f_{\beta}'\right\|_{L^{2}}^{2} \le \left\|\beta f - \widetilde{f}_{\sigma}^{n}\right\|_{L^{2}}^{2}$$

and

$$\left\|\beta f - f_{\beta}'\right\|_{L^{2}}^{2} \le \left\|\beta f - \frac{\widetilde{f}_{\sigma}^{n} + f_{\beta}'}{2}\right\|_{L^{2}}^{2}$$

we have

$$\left\|\beta f - f_\beta'\right\|_{L^2}^2 + \frac{1}{4} \left\|\widetilde{f}_\sigma^n - f_\beta'\right\|_{L^2}^2 \le \left\|\beta f - \widetilde{f}_\sigma^n\right\|_{L^2}^2$$

or equivalently

$$\left\|\widetilde{f}_{\sigma}^{n} - f_{\beta}'\right\|_{L^{2}}^{2} \leq 4\left(\left\|\beta f - \widetilde{f}_{\sigma}^{n}\right\|_{L^{2}}^{2} - \left\|\beta f - f_{\beta}'\right\|_{L^{2}}^{2}\right).$$

The right side of the last equation goes to zero in probability, thus finishing our proof.

*Proof of KDE L*² consistency. Let $\bar{f}_{\sigma} = \mathbb{E}\left[k_{\sigma}\left(\cdot,X_{i}\right)\right] = \int k_{\sigma}\left(\cdot,x\right)g\left(x\right)dx$. Using the triangle inequality we have

$$\|f - \bar{f}_{\sigma}^{n}\|_{L^{2}} \le \|f - \bar{f}_{\sigma}\|_{L^{2}} + \|\bar{f}_{\sigma} - \bar{f}_{\sigma}^{n}\|_{L^{2}}.$$

The left summand goes to zero as $\sigma \to 0$ by elementary analysis (see Theorem 8.14 in [6]). To take care of the right side with use the following lemma which is a Hilbert space version of Hoeffding's inequality from Steinwart & Christmann [14], Corollary 6.15.

Lemma (Hoeffding's inequality in Hilbert space). Let (Ω, \mathcal{A}, P) be a probability space, H be a separable Hilbert space, and B>0. Furthermore, let $\xi_1,\ldots\xi_n:\Omega\to H$ be independent H-valued random variables satisfying $\|\xi_i\|_\infty \leq B$ for all i. Then, for all $\tau>0$, we have

$$P\left(\left\|\frac{1}{n}\sum_{1}^{n}\left(\xi_{i}-\mathbb{E}\left[\xi_{i}\right]\right)\right\|_{H} \geq B\sqrt{\frac{2\tau}{n}}+B\sqrt{\frac{1}{n}}+\frac{4B\tau}{3n}\right) \leq e^{-\tau}..$$

Note that $\left\|\xi_{i}\right\|_{\infty}=\operatorname{ess\,sup}_{\omega\in\Omega}\left\|\xi_{i}\left(\omega\right)\right\|_{H}.$ Plugging in $\xi_{i}=k_{\sigma}\left(\cdot,X_{i}\right)$ we get

$$P\left(\left\|\bar{f}_{\sigma}^{n} - \bar{f}_{\sigma}\right\|_{L^{2}} \ge \|k_{\sigma}\left(\cdot, X_{i}\right)\|_{L^{2}} \sqrt{\frac{2\tau}{n}} + \|k_{\sigma}\left(\cdot, X_{i}\right)\|_{L^{2}} \sqrt{\frac{1}{n}} + \frac{4\|k_{\sigma}\left(\cdot, X_{i}\right)\|_{L^{2}} \tau}{3n}\right) \le e^{-\tau}.$$

It is straightforward to show that there exists Q>0 such that $\left\|k_{\sigma}\left(\cdot,X_{i}\right)\right\|_{L^{2}}=Q\sigma^{-d/2}$, giving us

$$\begin{split} P\bigg(\left\|\bar{f}_{\sigma}^{n} - \bar{f}_{\sigma}\right\|_{L^{2}} &\geq Q\sigma^{-d/2}\sqrt{\frac{2\tau}{n}} \\ + Q\sigma^{-d/2}\sqrt{\frac{1}{n}} + \frac{4Q\sigma^{-d/2}\tau}{3n}\bigg) \leq e^{-\tau}. \end{split}$$

Letting $n\sigma^d \to \infty$ sends all of the summands in the previous expression to zero for fixed τ . Because of this there exists a positive sequence $\left\{\tau_i\right\}_1^\infty$ such that $\tau_i \to \infty$ and but increases slowly enough that $Q\sigma^{-d/2}\sqrt{\frac{2\tau_n}{n}} + Q\sigma^{-d/2}\sqrt{\frac{1}{n}} + \frac{4Q\sigma^{-d/2}\tau_n}{3n} \to 0$ as $n \to \infty$, where σ depends implicitly on n. From this it is clear that $\left\|\bar{f}_{\sigma}^n - \bar{f}_{\sigma}\right\|_{L^2} \stackrel{p}{\to} 0$.

Proof of Corollary 1. Let λ be the Lebesgue measure. Let $S \subset \mathbb{R}^d$ be such that $\lambda(S) < \infty$. By Hölders inequality we have

$$\| (f'_{\beta} - f^{n}_{\sigma,\beta}) \chi_{S} \|_{L^{1}} < \| f'_{\beta} - f^{n}_{\sigma,\beta} \|_{L^{2}} \| \chi_{S} \|_{L^{2}}$$

$$= \| f'_{\beta} - f^{n}_{\sigma,\beta} \|_{L^{2}} \sqrt{\lambda(S)}.$$

From this we have that, that $f_{\sigma,\beta}^n$ converges in probability to f_β' in L^1 norm, when restricted to a set of finite Lebesgue measure. Let $\delta>0$ be arbitrary. Choose S to be a set of finite measure large enough that $\int_{S^C} f_\beta'(x)\,dx < \delta/8$. Note that this implies $\left\|f_\beta'\chi_S\right\|_{L^1} \geq \frac{7}{8}\delta$, a fact we will use later. Notice that

$$||f'_{\beta} - f^{n}_{\sigma,\beta}||_{L^{1}} = ||(f'_{\beta} - f^{n}_{\sigma,\beta}) \chi_{S}||_{L^{1}} + ||(f'_{\beta} - f^{n}_{\sigma,\beta}) \chi_{SC}||_{L^{1}}.$$

We have already shown that the left summand in the converges in probability to zero, so it becomes bounded by $\delta/8$ with probability going to one. To finish the proof we need only show that the right summand is bounded by $\frac{7}{8}\delta$ with probability going to one. Using the triangle inequality we have

$$\begin{aligned} \left\| \left(f_{\beta}' - f_{\sigma,\beta}^{n} \right) \chi_{S^{C}} \right\|_{L^{1}} &\leq \left\| f_{\beta}' \chi_{S^{C}} \right\|_{1} + \left\| f_{\sigma,\beta}^{n} \chi_{S^{C}} \right\|_{L^{1}} \\ &< \delta/8 + \left\| f_{\sigma,\beta}^{n} \chi_{S^{C}} \right\|_{L^{1}}. \end{aligned}$$

Now it is sufficient to show that $\left\|f_{\sigma,\beta}^n\chi_{S^C}\right\|_1$ becomes bounded by $\frac{3}{4}\delta$ with probability going to one. To finish the proof,

$$\|f_{\sigma,\beta}^n \chi_S\|_{L^1} + \|f_{\sigma,\beta}^n \chi_{S^C}\|_{L^1} = 1$$

therefore

$$\|f_{\sigma,\beta}^n \chi_{S^C}\|_{L^1} = 1 - \|f_{\sigma,\beta}^n \chi_S\|_{L^1}$$

and we know that $\left\|f_{\sigma,\beta}^n\chi_S\right\|_{L^1} \stackrel{p}{\to} \left\|f_{\beta}'\chi_S\right\|_{L^1} \ge \frac{7}{8}\delta$ so with probability going to one $\left\|f_{\sigma,\beta}^n\chi_S\right\|_{L^1} \ge \delta/2$ and thus $\left\|f_{\sigma,\beta}^n\chi_{S^C}\right\|_{L^1} < \delta/2$.

Proof of Theorem 2. By the triangle inequality we have $\left\|f_{\sigma,\beta}^n - f_{tar}\right\|_{L^1} \leq \left\|f_{\sigma,\beta}^n - f_{\beta}'\right\|_{L^1} + \left\|f_{\beta}' - f_{tar}\right\|_{L^1}$. The left summand in the previous inequality goes to zero by Corollary 1, so it is sufficient to show that the right term is zero. The rest of this proof will effectively prove Proposition 2. Again let $g_{\alpha,\beta}\left(\cdot\right) = \max\left\{0,\beta f_{obs}\left(\cdot\right) - \alpha\right\}$. From Assumption A we know that Lebesgue almost everywhere on the support of f_{tar} , that f_{con} is equal to some value u and that f_{con} is less than or equal to u Lebesgue almost everywhere on \mathbb{R}^d . We will show that, $\alpha' = \frac{\varepsilon u}{1-\varepsilon}$, gives us $g_{\alpha',\beta} = f_{tar}$ which, by Lemma 1, implies $f_{tar} = f_{\beta}'$. Let K be the support of f_{tar} .

First consider $x \in K^C$. Almost everywhere on K^C have

$$g_{\alpha',\beta}(x) = \max \left\{ 0, \beta f_{obs}(x) - \frac{\varepsilon u}{1 - \varepsilon} \right\}$$

$$= \max \left\{ 0, \frac{1}{1 - \varepsilon} f_{con}(x) \varepsilon - \frac{\varepsilon u}{1 - \varepsilon} \right\}$$

$$\leq \max \left\{ 0, \frac{1}{1 - \varepsilon} u \varepsilon - \frac{\varepsilon u}{1 - \varepsilon} \right\}$$

$$= 0.$$

So $g_{\alpha',\beta}$ is zero almost everywhere not on the support of f_{tar} . Now let $x \in K$, then Lebesgue almost everywhere in K we have

$$\begin{split} &g_{\alpha',\beta}\left(x\right) \\ &= \max\left\{0,\beta f_{obs}\left(x\right) - \frac{\varepsilon u}{1-\varepsilon}\right\} \\ &= \max\left\{0,\frac{1}{1-\varepsilon}\left(\left(1-\varepsilon\right)f_{tar}\left(x\right) + f_{con}\left(x\right)\varepsilon\right) - \frac{\varepsilon u}{1-\varepsilon}\right\} \\ &= \max\left\{0,\frac{1}{1-\varepsilon}\left(\left(1-\varepsilon\right)f_{tar}\left(x\right) + u\varepsilon\right) - \frac{\varepsilon u}{1-\varepsilon}\right\} \\ &= \max\left\{0,f_{tar}\left(x\right) + \frac{\varepsilon u}{1-\varepsilon} - \frac{\varepsilon u}{1-\varepsilon}\right\} \\ &= f_{tar}\left(x\right). \end{split}$$

From this we have that $g_{\alpha',\beta}=f_{tar}$ which is a pdf, which by Lemma 1 is therefore equal to f'_{β} . \Box

Experimental Results

Table 2: Mean and Standard Deviation of $D_{KL}\left(\widehat{f}||f_0\right)$

	I										
Dataset	Algorithm	$\begin{array}{c c c c c c c c c c c c c c c c c c c $									
	SPKDE	0.19 ± 0.04	0.03	0.10 0.14 ± 0.03	0.13 ± 0.07	0.23 ± 0.08	0.35 ± 0.1	0.30 0.51 ± 0.2			
banana	KDE	0.19 ± 0.04 0.19 ± 0.1	0.13 ± 0.03 0.32 ± 0.1	0.14 ± 0.03 0.53 ± 0.2	0.66 ± 0.2	0.23 ± 0.06 0.84 ± 0.2	1.1 ± 0.2	1.2 ± 0.2			
ounana	RKDE	0.17 ± 0.1 0.81 ± 0.3	0.78 ± 0.3	0.33 ± 0.2 0.77 ± 0.3	0.00 ± 0.2 0.71 ± 0.4	0.61 ± 0.2 0.61 ± 0.3	0.63 ± 0.3	0.66 ± 0.3			
	rejKDE	0.01 ± 0.3 0.19 ± 0.2	0.75 ± 0.3 0.35 ± 0.2	0.77 ± 0.3 0.52 ± 0.2	0.71 ± 0.1 0.7 ± 0.2	0.84 ± 0.2	1.1 ± 0.2	1.3 ± 0.2			
	SPKDE	3.2 ± 0.7	3.4 ± 0.8	3.2 ± 0.2	3.5 ± 0.9	3.7±1	3.9±1	4.2±1			
breast-cancer	KDE	4±0.9	4.1±1	4±1	4.3±1	4.6 ± 1	4.8±1	5±1			
breast cancer	RKDE	3.1 ± 0.7	3.2 ± 0.7	3±0.5	3.2±0.6	3.5 ± 0.8	3.7 ± 0.9	4 ± 0.9			
	rejKDE	4±0.8	4.1±1	4.1±1	4.3±1	4.6±1	4.8±1	4.9±1			
	SPKDE	0.8±0.05	0.84 ± 0.09	0.8±0.1	0.84 ± 0.1	0.87 ± 0.1	0.91 ± 0.08	0.89 ± 0.09			
diabetis	KDE	1.5 ± 0.2	1.6 ± 0.3	1.8±0.3	1.8 ± 0.4	1.9 ± 0.4	2 ± 0.3	2 ± 0.4			
and other	RKDE	0.99 ± 0.1	1±0.1	0.96 ± 0.1	0.98±0.1	1±0.1	1 ± 0.1	0.98±0.1			
	rejKDE	1.5 ± 0.2	1.6±0.2	1.8 ± 0.4	1.9 ± 0.5	1.9±0.5	2 ± 0.4	2.1 ± 0.5			
	SPKDE	6.6±0.9	6.8±1	6.9±0.9	7 ± 0.9	6.9±1	7.2±0.7	7.4 ± 0.7			
german	KDE	7±1	7±1	7.3±0.9	7.4±1	7.4 ± 1	7.6 ± 0.8	7.8 ± 0.8			
8	RKDE	5.4±0.7	5.6±0.8	5.8±0.7	5.8±0.8	5.9±0.8	6±0.7	6.2±0.6			
	rejKDE	7±1	7.2±1	7.4±1	7.5±1	7.5±1	7.7±0.8	7.8 ± 0.7			
	SPKDE	4±0.7	4±0.9	4.2±0.7	4.5±0.8	4.8±1	5.1±1	5.1±1			
heart	KDE	4.7±1	5.1±1	5.3±1	5.6±1	5.8±1	6.2±1	6.6±1			
	RKDE	3.8±0.9	3.8±0.8	3.9±0.6	4.2±0.8	4.2±0.9	4.5 ± 1	4.9±1			
	rejKDE	4.8±0.9	5.3±1	5.2±1	5.6±1	5.6±1	6.3±1	6.4±1			
	SPKDE	13±2	13±2	13±2	13±2	12±2	11±2	11±1			
ionosphere scale	KDE	15±2	14±2	14±2	15±2	14±2	13±2	14±2			
1	RKDE	10±2	10±2	9.9±2	9.2±2	8±3	6.7 ± 2	7.5±3			
	rejKDE	16±2	15±2	15±2	14±1	14±2	14±2	14±2			
	SPKDE	4.8±0.4	5.3±0.9	6.3±1	7.3±1	8±1	9.2±1	9±0.9			
ringnorm	KDE	4.9 ± 0.4	5.7±0.9	7.4±1	8.6±1	11±2	13±2	14 ± 0.7			
	RKDE	4.4 ± 0.2	3.8±0.6	4±0.6	4.1±0.6	4.7±1	5.7 ± 0.6	6.1 ± 0.5			
	rejKDE	5±0.3	5.8±0.8	7.3±1	8.5±1	10±2	13±1	14 ± 0.8			
	SPKDE	30±7	31±8	30±8	33±7	33±7	33±7	35±7			
sonar scale	KDE	31±6	31±9	31±8	32±8	34±7	35±8	35±8			
	RKDE	32±9	32±7	32±7	31±7	33±8	34±7	35±7			
	rejKDE	31±9	32±8	32±9	34±7	33±8	33±7	36±8			
	SPKDE	21±0.3	21±0.2	21±0.3	21±0.3	21±0.2	21±0.2	20±0.4			
splice	KDE	21 ± 0.3	21±0.2	21±0.2	21±0.3	21 ± 0.3	21 ± 0.2	20±0.2			
	RKDE	21 ± 0.5	21±0.5	21±0.6	21±0.4	21 ± 0.4	20 ± 0.6	20 ± 0.6			
	rejKDE	21±0.3	21±0.3	21±0.2	21±0.2	21±0.3	21 ± 0.2	20±0.2			
	SPKDE	0.59 ± 0.2	0.69 ± 0.4	1.1±0.8	1.3±0.8	1.2±0.7	1.1 ± 0.7	1.3±0.6			
thyroid	KDE	0.6 ± 0.2	4.5±3	11±7	16±7	20±7	22±5	32±8			
	RKDE	0.56 ± 0.1	0.88 ± 0.5	1.3±0.9	1.6±1	1.5 ± 0.8	1.3 ± 0.6	1.4 ± 0.8			
	rejKDE	0.59 ± 0.2	4.9±3	8.6±5	17±6	22±9	25±7	33±8			
	SPKDE	4.8±0.4	4.6±0.5	4.6±0.5	4.8±0.7	5±0.9	5.4±0.9	6.2±1			
twonorm	KDE	4.8 ± 0.4	4.8±0.5	4.9±0.5	5.1±0.6	5.2±0.9	5.7 ± 0.9	6.6±1			
	RKDE	4.2±0.4	3.8±0.4	3.9 ± 0.5	4 ± 0.5	4.1 ± 0.7	4.7 ± 0.9	5.5 ± 0.8			
	rejKDE	4.9 ± 0.5	4.7±0.6	4.9±0.5	5±0.7	5.2±0.8	5.7 ± 0.9	6.6±1			
	SPKDE	4.8±0.8	4.8±0.8	5.2±1	5.6±0.9	6.1 ± 0.8	6.2 ± 0.8	6.7 ± 0.5			
waveform	KDE	5±0.7	4.9 ± 0.7	5.3±1	5.7±1	6.3 ± 0.9	6.2 ± 0.8	6.8 ± 0.4			
	RKDE	4.5 ± 0.7	4.4±0.6	4.7±0.9	5.2±1	5.6 ± 0.8	5.7 ± 0.7	6.1 ± 0.4			
	rejKDE	4.9 ± 0.7	4.9 ± 0.7	5.4±1	5.8±0.9	6.2 ± 0.9	6.3 ± 0.8	6.8 ± 0.4			

Table 3: Mean and Standard Deviation of $D_{KL}\left(f_0||\widehat{f}\right)$

Dataset Algorithm												
SPRDE	Dataset	Algorithm	0.00	0.05	0.10	$\frac{\varepsilon}{0.15}$	0.20	0.25	0.30			
Banana KDE		SPKDE	-0.57 ± 0.2	-0.69 ± 0.2	-0.73±0.2	-0.78 ± 0.2			-0.75±0.2			
RKDE	banana					-0.8±0.1						
rejKDE -0.73±0.2 -0.8±0.2 -0.8±0.1 -0.82±0.1 -0.79±0.1 -0.75±0.1 -0.24±0.4 -0.21±0.4 -0.21±0.6 -2.1±0.6 -2.3±0.6 -2.4±0.6 -4.5±0.5 -4.6±0.4 -4.7±0.3 -5±0.3		RKDE		12±9				6.5±9				
breast-cancer SPKDE 1.7±0.7 1.8±0.7 2.2±0.6 -2.2±0.6 -2.2±0.6 -2.3±0.6 -2.4±0.6 -2.6±0.7 -2.6±0.7 -2.4±0.6 -2.6±0.7 -2.4±0.6 -2.6±0.7 -2.4±0.6 -2.6±0.7 -2.4±0.6 -2.6±0.7 -2.4±0.6 -2.6±0.7 -2.4±0.6 -2.6±0.7 -2.4±0.6 -2.6±0.7 -2.4±0.6 -2.2±0.4 -2.2±0.4 -2.2±0.4 -2.2±0.4 -2.2±0.4 -2.2±0.4 -2.2±0.4 -2.2±0.4 -2.2±0.4 -2.2±0.4 -2.2±0.4 -2.2±0.4 -2.2±0.4 -2.2±0.6 -2.2±0.5 -									l			
breast-cancer KDE RKDE -1.8±0.7 -2.2±2 -1.9±0.6 -1.8±3 -2.1±0.6 -1.4±2 -2.3±0.6 -0.025±2 -0.43±2 -0.035±2 -0.025±2 -0.069±1 -1±1 -1±1 -1.2±1 -1.2±1 -1.4±1 -1.4±1 diabetis SPKDE -3.4±0.8 -3.3±0.5 -3.7±0.7 -4±0.6 -4.2±0.6 -4.2±0.6 -4.5±0.5 -4.5±0.4 -4.6±0.4 -4.2±0.6 -4.5±0.5 -4.5±0.4 -4.6±0.4 -4.7±0.3 -4.6±0.4 -4.9±0.4 -4.2±0.5 -4.3±0.4 -4.5±0.5 -4.3±0.4 -4.6±0.4 -4.7±0.3 -4.9±0.4 -4.9±0.4 -4.2±0.5 -4.3±0.4 -4.5±0.4 -4.5±0.4 -4.6±0.4 -4.9±0.4 -4.9±0.4 -4.9±0.4 german KDE RKDE -0.067±0.4 -0.15±0.4 -0.12±0.4 -0.12±0.4 -0.12±0.4 -0.19±0.4 -0.23±0.4 -0.23±0.4 -0.29±0.6 -0.35±0.6 -0.45±0.4 -0.35±0.4 -0.3±0.5 -0.35±0.6 -0.2±0.6 -0.5±0.6 -0.2±0.6 -0.12±0.5 -0.2±0.5 -0.06±0.5 -0.06±0.5 -0.07±0.7 -0.07±0.7 -0.07±0.4 -0.03±0.4 -0.02±0.6 -0.12±0.8 -0.2±0.5 perk 0.7±0.5 0.62±0.5 0.06±0.5 0.07±0.5 0.07±0.7 0.004±0.8 0.2±0.6 -0.2±0.8 -0.2±0.8 -0.2±0.8 -0.2±0.8 -0.2±0.8			-1.7±0.7	-1.8±0.7	-2±0.6	-2±0.6	-2.2±0.6	-2.4 ± 0.6	-2.6 ± 0.7			
RKDE	breast-cancer	KDE			-2.1±0.6	-2.1 ± 0.6		-2.4 ± 0.6	-2.6 ± 0.7			
diabetis SPKDE KDE -3.4±0.8 -3.9±0.5 -3.0±0.5 -3.7±0.7 -4.2±0.6 -4.3±0.4 -4.3±0.4 -4.4±0.3 -4.2±0.1 -4.5±0.5 -4.6±0.4 -4.2±0.5 -4.3±0.4 -4.2±0.5 -4.5±0.4 -4.2±0.5 -4.3±0.4 -4.2±0.5 -4.6±0.4 -4.5±0.4 -4.5±0.4 -4.6±0.4 -4.0±0.4 -4.9±0.4 -4.9±0.4 -0.43±0.4 -0.43±0.4 -0.043±0.4 -0.15±0.4 -0.12±0.4 -0.12±0.4 -0.19±0.4 -0.2±0.4 -0.32±0.4 -0.2±0.4 -0.3±0.4 -0.041±0.4 -0.3±0.4 -0.048±0.4 -0.49±0.4 -0.049±0.4 -0.49±0.4 -0.049±0.4 -0.3±0.4 -0.049±0.4 -0.45±0.4 -0.049±0.6 -0.043±0.4 -0.049±0.6 -0.043±0.4 -0.029±0.6 -0.049±0.6 -0.029±0.6 -0.029±0.6		RKDE	2.2±2	1.8±3	1.4±2	0.77 ± 2	0.29 ± 2	-0.025 ± 2	-0.43 ± 2			
Milestis RKDE -3.9±0.5 -4.1±0.5 -4.3±0.4 -4.4±0.3 -4.6±0.4 -4.7±0.3 -2.5±0.3 RKDE -1.3±1 -1.7±2 -1.7±1 -2±1 -2.1±2 -2.6±2 -2.5±1 RKDE -3.7±0.7 -3.9±0.6 -4.2±0.5 -4.3±0.4 -4.5±0.4 -4.6±0.4 -4.9±0.4 RKDE -0.067±0.4 -0.15±0.4 -0.21±0.4 -0.25±0.4 -0.3±0.4 -0.41±0.4 -0.48±0.4 RKDE -0.043±0.4 -0.12±0.4 -0.19±0.4 -0.23±0.4 -0.29±0.4 -0.38±0.4 -0.45±0.6 RKDE 0.7±0.5 0.62±0.5 0.65±0.7 0.52±0.6 0.45±0.6 0.35±0.6 0.29±0.6 RKDE 0.7±0.7 0.44±0.9 0.17±0.7 0.009±0.5 0.026±0.5 -0.12±0.5 -0.2±0.5 RKDE 0.7±0.7 0.44±0.9 0.17±0.7 0.004±0.8 -0.12±0.8 -0.25±0.8 RKDE 2.4±1 1.9±0.9 1.5±0.8 1.4±1 1.2±0.8 1±0.9 0.82±0.8 rejKDE 1.3±0.9 1±0.9 0.68±0.9 0.6±0.9 0.42±0.9 0.23±0.9 0.12±0.8 RKDE 7.5±1 7.5±1 7.5±1 7.3±1		rejKDE	0.4 ± 2	0.1 ± 2	-0.35±2	-0.69 ± 1	-1±1	-1.2 ± 1	-1.4 ± 1			
RKDE -1,3±1 -1,7±2 -1,7±1 -2±1 -2,1±2 -2,6±2 -2,5±1 SPKDE -3,7±0,7 -3,9±0,6 -4,2±0,5 -4,3±0,4 -4,5±0,4 -4,6±0,4 -4,9±0,4 german KDE -0,043±0,4 -0,12±0,4 -0,23±0,4 -0,3±0,4 -0,43±0,4 -0,12±0,4 -0,23±0,4 -0,23±0,4 -0,3±0,4 -0,43±0,4 -0,20±0,5 -0,5±0,5 0,56±0,7 0,5±0,6 0,45±0,6 0,35±0,6 0,29±0,6 0,29±0,6 0,45±0,6 0,35±0,6 0,29±0,6 0,20±0,5 0,01±0,7 0,004±0,8 0,29±0,6 0,45±0,6 0,35±0,6 0,29±0,6 0,004±0,8 0,21±0,5 0,22±0,5 0,004±0,8 0,02±0,7 0,004±0,8 0,15±0,8 0,2±0,9 0,004±0,8 0,21±0,8 0,22±0,7 0,0049±0,8 0,15±0,8 0,22±0,7 0,0049±0,8 0,15±0,8 0,22±0,7 0,0049±0,8 0,15±0,8 0,22±0,7 0,0049±0,8 0,15±0,8 0,22±0,7 0,0049±0,8 0,15±0,8 0,12±0,7 0,0049±0,8 0,15±0,8 0,22±0,7 0,15±0,7 0,0049±0,8 <td></td> <td>SPKDE</td> <td>-3.4±0.8</td> <td>-3.7 ± 0.7</td> <td>-4±0.6</td> <td>-4.2±0.6</td> <td>-4.5±0.5</td> <td>-4.6 ± 0.4</td> <td>-4.8 ± 0.5</td>		SPKDE	-3.4±0.8	-3.7 ± 0.7	-4±0.6	-4.2±0.6	-4.5±0.5	-4.6 ± 0.4	-4.8 ± 0.5			
german rejKDE -3.7±0.7 -3.9±0.6 -4.2±0.5 -4.3±0.4 -4.5±0.4 -4.6±0.4 -4.9±0.4 german KDE -0.067±0.4 -0.15±0.4 -0.19±0.4 -0.23±0.4 -0.3±0.4 -0.43±0.4 -0.45±0.4 RKDE 0.71±0.5 0.62±0.5 0.56±0.7 0.52±0.6 0.45±0.6 0.35±0.6 0.29±0.6 rejKDE 0.26±0.5 0.16±0.5 0.071±0.7 0.039±0.5 -0.026±0.5 0.12±0.5 0.2±0.5 heart KDE 0.71±0.7 0.46±0.8 0.2±0.7 0.0039±0.5 -0.026±0.5 0.12±0.8 0.32±0.8 heart KDE 0.71±0.7 0.46±0.8 0.2±0.7 0.12±0.7 0.0049±0.8 0.15±0.8 1.02±0.8 rejKDE 1.3±0.9 1.5±0.9 1.5±0.8 1.4±1 1.2±0.8 1.1±0.8 1.2±0.8 1.1±0.8 1.2±0.8 1.1±0.8 1.2±0.8 1.1±0.8 1.2±0.8 1.1±0.8 1.2±0.8 1.1±0.8 1.2±0.8 1.3±0.4 1.4±0.4 1.4±0.4 1.4±0.4 1.4±0.4 1.4±	diabetis		-3.9 ± 0.5	-4.1 ± 0.5	-4.3±0.4	-4.4 ± 0.3	-4.6 ± 0.4	-4.7 ± 0.3	-5±0.3			
german KDE		RKDE										
RKDE												
RKDE		SPKDE	-0.067±0.4	-0.15±0.4	-0.21±0.4	-0.26 ± 0.4		-0.41 ± 0.4	-0.48 ± 0.4			
rejKDE	german	KDE	-0.043 ± 0.4	-0.12 ± 0.4	-0.19±0.4	-0.23 ± 0.4	-0.29 ± 0.4	-0.38 ± 0.4	-0.45 ± 0.4			
heart KDE	=		0.71 ± 0.5	0.62 ± 0.5		0.52 ± 0.6						
heart KDE							-0.026 ± 0.5					
RKDE			0.7 ± 0.7	0.44 ± 0.9			-0.044 ± 0.8	-0.21 ± 0.8	-0.32 ± 0.8			
rejKDE	heart		0.71 ± 0.7	0.46 ± 0.8	0.2 ± 0.7		0.0049 ± 0.8	-0.15 ± 0.8	-0.26 ± 0.7			
SPKDE												
None				1±0.9	0.68 ± 0.9				0.12 ± 0.8			
RKDE		SPKDE		7.3±1					7.5±2			
rejKDE	ionosphere scale		7.8 ± 1	7.6 ± 1	7.5 ± 1		7.3 ± 1	7.3 ± 1	7.7 ± 2			
ringnorm KDE	_	RKDE		7.5 ± 1	7.4 ± 1				9.9±4			
ringnorm KDE RKDE -3±0.4 -3.2±0.4 -7.8±1 -8.1±1 -9.8±0.8 -10±0.8 -11±0.8 -12±0.8 -12±0.7 -13±0.4 -13±0.4 -14±0.4 -14±0.4 -14±0.4 sonar scale SPKDE KDE -16±6 -16±6 -16±5 -16±5 -17±5 -17±5 -17±5 -18±5 -19±5 -19±5 -19±5 -19±5 sonar scale KDE RKDE -16±6 -16±6 -16±5 -16±5 -17±5 -17±5 -18±5 -18±5 -19±5 -19±5 -19±5 -19±5 splice -16±6 -16±6 -16±5 -17±5 -17±5 -16±7 -18±5 -18±5 -19±5 -19±5 -19±5 -19±5 splice -8.2±9 -9.4±8 -9.6±8 -9.6±8 -10±8 -10±8 -11±8 -11±8 -11±8 -11±8 -11±8 -11±8 splice KDE KDE RKDE 34±0.3 -34±0.3 34±0.3 -34±0.3 34±0.2 -34±0.2 <		rejKDE	7.7±1		7.4 ± 1	7.2 ± 1	7.2±1	7.2 ± 1	7.6 ± 2			
RKDE		SPKDE	-3±0.4		-10±0.8	-12±0.8	-13±0.7	-13±0.4	-14±0.4			
sonar scale rejKDE -3.1±0.4 -7.9±1 -9.9±0.8 -12±0.8 -12±0.7 -13±0.4 -14±0.4 sonar scale SPKDE -16±6 -16±5 -17±5 -17±5 -18±5 -19±5 -19±5 RKDE -16±6 -16±5 -17±5 -16±7 -18±5 -19±5 -19±5 rejKDE -8.2±9 -9.4±8 -9.6±8 -10±8 -11±6 -11±8 -11±6 -11±6 -1±	ringnorm	KDE	-3±0.4	-7.8±1	-9.8±0.8	-11±0.8	-12 ± 0.7	-13 ± 0.4	-14 ± 0.4			
sonar scale SPKDE KDE RKDE -16±6 -16±6 -16±6 -16±5 -17±5 -17±5 -17±5 -18±5 -18±5 -19±5 -19±5 -19±5 -19±5 -19±5 -19±5 splice -16±6 -16±6 -8.2±9 -9.4±8 -9.4±8 -9.6±8 -9.6±8 -10±8 -10±8 -11±8 -11±8 -11±8 -11±8 -11±8 -11±8 splice KDE KDE 34±0.3 34±0.3 34±0.3 34±0.3 34±0.2 34±0.2 34±0.		RKDE	-3.2 ± 0.4			-12±0.8	-13 ± 0.7	-13 ± 0.4	-14 ± 0.4			
sonar scale KDE -16±6 -16±5 -17±5 -17±5 -18±5 -19±6 -19±6			-3.1±0.4		-9.9±0.8	-12±0.8	-12 ± 0.7		-14 ± 0.4			
RKDE -16±6 -16±5 -17±5 -16±7 -18±5 -19±5 -11±8												
rejKDE -8.2±9 -9.4±8 -9.6±8 -10±8 -11±8 -11±8 -11±8 -11±8 -11±8 splice KDE 34±0.3 34±0.3 34±0.3 34±0.2 <	sonar scale											
splice SPKDE 34±0.3 34±0.3 34±0.3 34±0.2 </td <td></td> <td></td> <td>-16±6</td> <td></td> <td></td> <td></td> <td></td> <td></td> <td></td>			-16±6									
splice KDE 34±0.3 34±0.3 34±0.2 <td></td> <td>rejKDE</td> <td>-8.2±9</td> <td>-9.4±8</td> <td>-9.6±8</td> <td>-10±8</td> <td>-11±8</td> <td>-11±8</td> <td>-11±8</td>		rejKDE	-8.2±9	-9.4±8	-9.6±8	-10±8	-11±8	-11±8	-11±8			
RKDE 34±0.3 34±0.3 34±0.3 34±0.2 40.2 34±0.2 34±0.2 34±0.2 34±0.2 34±0.2 34±0.2 34±0.2 34±0.2 34±0.2 34±0.2 34±0.2 34±0.2 34±0.2												
$\begin{array}{c ccccccccccccccccccccccccccccccccccc$	splice											
thyroid $KDE = -0.86\pm0.9 = -4.1\pm0.9 = -5.1\pm1 = -5.9\pm0.5 = -6.4\pm0.4 = -6.7\pm0.2 = -6.8\pm0.2 = -6.8\pm0.$												
thyroid KDE RKDE -0.89 ± 0.7 -4 ± 0.7 -5 ± 0.8 -5.6 ± 0.4 -6.1 ± 0.3 -6.3 ± 0.2 -6.4 ± 0.2 -6.8 ± 0.2 -6.8 ± 0				34 ± 0.3								
$ \begin{array}{c ccccccccccccccccccccccccccccccccccc$		SPKDE					-6.4±0.4	-6.7 ± 0.2				
$ \begin{array}{c ccccccccccccccccccccccccccccccccccc$	thyroid	KDE										
twonorm $\begin{array}{c ccccccccccccccccccccccccccccccccccc$												
twonorm KDE -3.1 ± 0.6 -3.7 ± 0.5 -3.9 ± 0.4 -4.3 ± 0.4 -4.5 ± 0.3 -4.7 ± 0.4 -5 ± 0.5 -8.5 ± 0.5 -3.9 ± 0.5 -3.9 ± 0.5 -4.1 ± 0.5 -4.5 ± 0.4 -4.5 ± 0.3 -4.9 ± 0.4 -5.2 ± 0.5 -4.9 ± 0.5 -3.2 ± 0.6 -3.8 ± 0.5 -4 ± 0.5 -4.9 ± 0.4 -4.9 ± 0.3 -4.9 ± 0.4 -4.9 ± 0.5 $-$		rejKDE										
$ \begin{array}{c ccccccccccccccccccccccccccccccccccc$												
$ \begin{array}{c ccccccccccccccccccccccccccccccccccc$	twonorm											
waveform $\begin{array}{c ccccccccccccccccccccccccccccccccccc$							l .					
waveform KDE -7.5 ± 0.3 -7.7 ± 0.4 -7.8 ± 0.4 -8 ± 0.4 -8.1 ± 0.4 -8.2 ± 0.4 -8.2 ± 0.4 -8.3 ± 0.3 RKDE -7.6 ± 0.3 -7.8 ± 0.3 -8 ± 0.4 -8.1 ± 0.4 -8.2 ± 0.4 -8.4 ± 0.4 -8.4 ± 0.3						-4.3±0.4						
RKDE $ -7.6\pm0.3 -7.8\pm0.3 -8\pm0.4 -8.1\pm0.4 -8.2\pm0.4 -8.4\pm0.4 -8.4\pm0.3$												
	waveform	KDE	-7.5±0.3	-7.7±0.4	-7.8±0.4	-8±0.4	-8.1 ± 0.4	-8.2 ± 0.4	-8.3 ± 0.3			
$ \text{rejKDE} -7.6\pm0.3 -7.8\pm0.4 -7.9\pm0.4 -8\pm0.4 -8.2\pm0.4 -8.3\pm0.4 -8.4\pm0.3$			-7.6 ± 0.3	-7.8±0.3	-8±0.4	-8.1±0.4	-8.2±0.4	-8.4 ± 0.4	-8.4 ± 0.3			
		rejKDE	-7.6 ± 0.3	-7.8 ± 0.4	-7.9 ± 0.4	-8±0.4	-8.2±0.4	-8.3 ± 0.4	-8.4 ± 0.3			

References

- [1] H.H. Bauschke and P.L. Combettes. *Convex analysis and monotone operator theory in Hilbert spaces*. CMS Books in Mathematics, Ouvrages de mathématiques de la SMC. Springer New York, 2011.
- [2] D.A. Berry, K.M. Chaloner, J.K. Geweke, and A. Zellner. *Bayesian Analysis in Statistics and Econometrics: Essays in Honor of Arnold Zellner*. A Wiley Interscience publication. Wiley, 1996.

- [3] Peter Brucker. An o(n) algorithm for quadratic knapsack problems. *Operations Research Letters*, 3(3):163 166, 1984.
- [4] John C. Duchi, Shai Shalev-Shwartz, Yoram Singer, and Tushar Chandra. Efficient projections onto the l_1 -ball for learning in high dimensions. In *ICML*, pages 272–279, 2008.
- [5] R. El-Yaniv and M. Nisenson. Optimal single-class classification strategies. In B. Schölkopf, J. Platt, and T. Hoffman, editors, Adv. in Neural Inform. Proc. Systems 19. MIT Press, Cambridge, MA, 2007.
- [6] G.B. Folland. *Real analysis: modern techniques and their applications*. Pure and applied mathematics. Wiley, 1999.
- [7] J. Kim and C. Scott. Robust kernel density estimation. *J. Machine Learning Res.*, 13:2529–2565, 2012.
- [8] G. Lanckriet, L. El Ghaoui, and M. I. Jordan. Robust novelty detection with single-class mpm. In S. Thrun S. Becker and K. Obermayer, editors, *Advances in Neural Information Processing Systems* 15, pages 905–912. MIT Press, Cambridge, MA, 2003.
- [9] P.M. Pardalos and N. Kovoor. An algorithm for a singly constrained class of quadratic programs subject to upper and lower bounds. *Mathematical Programming*, 46(1-3):321–328, 1990.
- [10] B. Schölkopf, J. Platt, J. Shawe-Taylor, A. Smola, and R. Williamson. Estimating the support of a high-dimensional distribution. *Neural Computation*, 13(7):1443–1472, 2001.
- [11] D. W. Scott. Multivariate Density Estimation. Wiley, New York, 1992.
- [12] B. W. Silverman. Density Estimation for Statistics and Data Analysis. Chapman and Hall, London, 1986.
- [13] K. Sricharan and A. Hero. Efficient anomaly detection using bipartite k-nn graphs. In J. Shawe-Taylor, R.S. Zemel, P. Bartlett, F.C.N. Pereira, and K.Q. Weinberger, editors, *Advances in Neural Information Processing Systems* 24, pages 478–486. 2011.
- [14] I. Steinwart and A. Christmann. Support Vector Machines. Springer, 2008.
- [15] I. Steinwart, D. Hush, and C. Scovel. A classification framework for anomaly detection. *JMLR*, 6:211–232, 2005.
- [16] J. Theiler and D. M. Cai. Resampling approach for anomaly detection in multispectral images. In *Proc. SPIE*, volume 5093, pages 230–240, 2003.
- [17] R. Vandermeulen and C. Scott. Consistency of robust kernel density estimators. COLT, 30, 2013.
- [18] R. Vert and J.-P. Vert. Consistency and convergence rates of one-class SVM and related algorithms. *JMLR*, pages 817–854, 2006.
- [19] F. Wilcoxon. Individual comparisons by ranking methods. *Biometrics Bulletin*, 1(6):80–83, 1945.