Does Rotational Melting Make Molecular Crystal Surfaces More Slippery?

Andrea Benassi,^{*,a} Andrea Vanossi,^{b,c} Carlo A. Pignedoli,^a Daniele Passerone,^a and Erio Tosatti^{*,c,b,d}

The surface of a crystal made of roughly spherical molecules exposes, above its bulk rotational phase transition at $T = T_r$, a carpet of freely rotating molecules, possibly functioning as "nanobearings" in sliding friction. We explored by extensive molecular dynamics simulations the frictional and adhesion changes experienced by a sliding C_{60} flake on the surface of the prototype system C_{60} fullerite. At fixed flake orientation both quantities exhibit only a modest frictional drop of order 20% across the transition. However, adhesion and friction drop by a factor of ~ 2 as the flake breaks its perfect angular alignment with the C_{60} surface lattice suggesting an entropy-driven aligned-misaligned switch during pull-off at T_r . The results can be of relevance for sliding Kr islands, where very little frictional differences were observed at T_r , but also to the sliding of C_{60} -coated tip, where a remarkable factor ~ 2 drop has been reported.

arXiv:1410.2821v1 [cond-mat.mes-hall] 10 Oct 2014

Exploring novel routes to achieve friction control by external physical means is a fundamental goal currently pursued ¹ in nanoscience and nanotechnology. The traditional lubrication control of frictional forces in macroscopic mechanical contacts is impractical at the nanoscale, where contacting surfaces are likelier to succumb to capillary forces. Novel methods for control and manipulation of friction in nano and intermediate mesoscale systems are thus constantly being explored. As an example, mechanically induced oscillations were recently shown to reduce friction and wear, an effect that has been experimentally demonstrated 2,3 . Mismatch of relative commensurability of mutually sliding lattices may prevent interlocking and stick-slip motion of the interface atoms, with a consequent friction drop (superlubricity)⁴. The application of external fields (electric, magnetic, etc.) to the sliding contact was also exploited to tune effectively the frictional response in different kind of tribological systems 5-8. Another, subtler route worth exploring is the possible change of adhesion and friction experienced by a nanoslider when a collective property of the substrate, for example some pre-existing ordering is altered under the action of an external field, or of temperature. In a given state of the substrate, its order parameter magnitude, polarization, critical fluctuations, etc., determines in a unique manner the friction, affecting both the efficiency of the slider-substrate mechanical coupling, and the rate of generation and transport of the frictional Joule heat away from the sliding contact. A toy-model study⁹ showed that the variation of stick-slip friction, caused by a structural order parameter switching between order and disorder, can indeed be large and observable. Hard to predict on general terms, the frictional variation occurring in a real case will depend on the system, the mechanism, the material. In this work we study the friction experienced by a nanosized island or tip-attached flake sliding over the surface of a molecular crystal made up of nearly spherical, weakly interacting molecules, as sketched in figure 1 (a). We focus on the frictional effects of the rotational phase transition between the low temperature crystalline state, positionally and rotationally ordered, and the so-called plastic phase at higher temperature, where molecules are still arranged in a lattice, but are rotationally disordered. Fullerite, the insulating crystal made up of highly symmetrical C_{60} molecules, is the natural candidate to explore this possibility. At low temperatures, the molecular centers are fcc packed and rotationally oriented with four distinguishable molecules per cell, their axes 109° degrees apart (structure $Pa\bar{3}$). The rotational order weakens upon heating, until at $T=T_r \sim 260 \text{ K C}_{60}$ undergoes a first order plastic phase transition, with a latent heat $H \sim 1.2$ Kcal mole⁻¹ corresponding to an entropy jump $\Delta S \sim 2.2 \ k_B$ per molecule, mainly of rotational origin. In the plastic fcc crystal structure $Fm\bar{3}m$ the molecules rotate and are indistinguishable^{11,12}. The bulk transition reflects directly at the $C_{60}(111)$ surface, where C_{60} does not evaporate and rotational disordering is neatly observed with different techniques^{13,14}. The low temperature (2×2) unit cell with four inequivalent molecules, see figure 1 (b) is replaced above T_r by (1×1) where all molecules

^{*} and rea.benassi@empa.ch, tosatti@sissa.it

^a Empa-Swiss Federal Laboratories for Materials Science and Technology, CH-8600 Dübendorf, Switzerland.

^b CNR-IOM Democritos National Simulation Center, Via Bonomea 265, I-34136 Trieste, Italy.

^c International School for Advanced Studies (SISSA), Via Bonomea 265, I-34136 Trieste, Italy.

^d International Centre for Theoretical Physics (ICTP), Strada Costiera 11 I-34151 Trieste, Italy

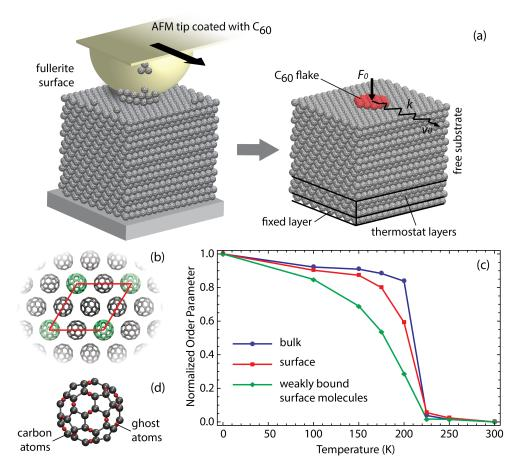


Figure 1 (a) sketch of the C_{60} sliding physical system (left) and of its implementation in our MD simulations (right). (b) Surface cell for the low temperature phase, the weakly bound surface molecules are highlighted in green. (c) variation of the rotational order parameter with temperature (see Computational Details) for bulk molecules (blue), all surface molecules (red) and weakly bound surface molecules (green) of panel (b). (d) interaction centers for the intermolecular potential of ref.¹⁰.

are equivalent¹⁵. Precursor surface disorder phenomena akin to early stage surface rotational melting¹⁶ also occur just below $T_r^{14,17,18}$. The idea that sliding on the C_{60} surface should be easier in the rotationally melted, plastic state and the free spinning molecules could act as "nanobearings", has been repeatedly raised, mostly without experimental success 19 . In some cases the C₆₀ molecules may have developed a chemical or electrostatic interaction with the slider, thus attaching to it. When however, as in the experiment by Coffey and Krim 20 , chemically and electrostatically inert rare gas island were observed to slide inertially over a C_{60} monolayer (rotationally frozen) and a bilayer (rotationally melted), it was found that friction was roughly the same in both, with a decrease of 10-20% at most, contrary to the large expected "nanobearing" effect. On the other hand, in alternative atomic force microscope (AFM) experiments it was shown that a C_{60} coated Si_3N_4 tip experienced a large drop by a factor ~ 2 of both adhesion and sliding friction over a C_{60} surface in correspondence to the plastic transition^{21,22}. Understanding the AFM frictional change induced by the rotational disordering, and at the same time its near absence in rare gas island sliding, neither effect properly understood and modeled so far, is a challenging question which we undertake here by computer-intensive simulation and theory, also in view of its potential interest for broader studies and applications.

Replacing the fullerene-coated tip simply by a rigid C_{60} flake $(n_f = 19 \text{ molecules})$, we carried out extensive simulations of the thermal evolution of semi-infinite fullerite approximated as a C_{60} slab (n = 256 molecules/layer, N = 17 layers), thermostated at the bottom 23,24 , see figure 1(a). The flake attachment/detachment, and its frictional sliding on the $C_{60}(111)$ surface represent the successive equilibrium and non-equilibrium model problems which we analyse here highlighting the phase-transition related phenomena and their physical implications. The full flakesurface free energies inclusive of entropic contributions are shown to depend heavily upon the relative angular alignment between the island and the surface lattice, and are found to exhibit a detachment-induced, or static friction-induced, switch from aligned to non-aligned. The switch is unfavorable at low temperature where stick-slip friction is high, but becomes possible at high temperature, essentially because the higher entropy favors the non-aligned state above the C_{60} rotational transition, where friction may therefore drop. When, by contrast, the sliding islands are larger, superlubric, and not expected to rotate as in Kr inertial sliding, the frictional change across T_r is only minor. We adopt the C_{60} - C_{60} distance and angle- dependent interactions of Sprik et al.¹⁰, which

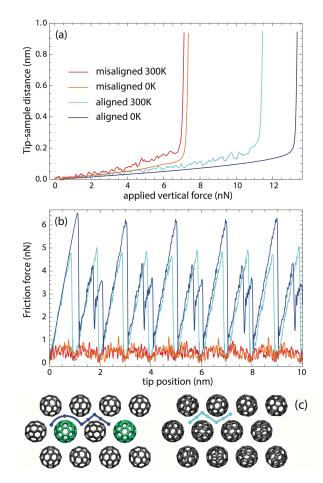


Figure 2 (a) flake-surface distance (measured relative to the ideal T = 0 aligned contact distance) as a function of a vertical pulling force slowly ramped up during the simulation to mimic pull-off experiments. The results are shown for two extreme temperatures, well below and well above the plastic transition. Note that the vertical asymptote, signaling the pull-off force, is largest for the T=0 aligned case, and smallest for the T=300 K misaligned case. (b) instantaneous sliding frictional force for the flake horizontally pulled on the surface. Bright blue, $\theta = 0^{\circ}$, T = 0 K; light blue, $\theta = 0^{\circ}$, T= 300 K; light red, $\theta = 15^{\circ}$, T=0 K; bright red, $\theta = 15^{\circ}$, T=300 K. With present parameters (see Computational Details) the stick-slip sliding of the aligned flake is replaced by smooth sliding upon angular misalignment. (c) Trajectories of the flake center-of-mass during the stick-slip sliding in the aligned configuration at T=0 K (left) and T=300 K (right). Circles highlight the stick sites and lines show the slip directions. At high temperature surface molecules are indistinguishable and the flake proceeds by zig-zag through the hollow sites. At low temperatures the moving flake preferentially promotes the rotation of the weakly bound BS molecule (green) and jumps forward, with energy release and higher friction.

yield the bulk plastic phase transition temperature $T_r \sim$ 230 K, latent heat $H_m \sim 1.16$ Kcal mole⁻¹, and entropy jump $\Delta S \sim 1.5 \text{ k}_B \text{ mole}^{-1}$, reproducing very reasonably the experimental values. The C_{60} flake, initially brought in optimal contact with $C_{60}(111)$, was driven in two different ways. First, to measure the adhesive force, it was lifted off vertically with adiabatically slow speed and in thermal equilibrium, from close contact out to large distance. Second, to measure the sliding friction, the flake was dragged with a speed v_0 of 1- 10 m/s parallel to the surface through a spring of constant $k \sim 7$ N m^{-1} , chosen in such a way that the sliding could occur by stick-slip as it does in real low temperature AFM, of course at much lower speed. Especially on account of the long-range forces the simulation size was still very large and time-consuming, and meaningfully fixed flake orientations had to be carefully picked. We chose two orientation angles of the flake lattice relative to the crystal surface, namely zero (aligned, commensurate flake) and 15° (misaligned, nearly incommensurate flake). Simulations covered a temperature grid from zero to 300 K, and meaningful averages for each point of the grid were collected. Typical force results of the frictional simulations are displayed in figure 2(a) and (b), where the modest smooth friction of the misaligned flake strongly contrasts with the large stick-slip friction of the aligned flake. The center-of-mass stick-slip trajectory interestingly shows a zig-zag pattern which, as indicated in figure 2, is symmetrical on the high temperature (1×1) surface, but turns asymmetrical below T_r where one out of four molecules in the (2×2) cell (dubbed BS for "black sheep" in Ref.¹⁸) is inequivalent to the remaining three. The flake detachment simulations were carried out with slow, nearly adiabatic speed, monitoring force and total potential energy at all steps. That also permitted the free energy of detachment (obtained by force integration) and the internal energy of detachment to be compared, whereby the (negative) entropy of adhesion could be monitored as a function of distance.

The resulting force of total pull-off and the average sliding frictional force of the flake are shown in figure 3. For each of the two fixed flake orientations both the pull-off and friction decrease gently upon heating. At the transition temperature T_r they show a drop as anticipated, however a relatively modest one, no more than about 10–20% (see the drop in the blue curves across the transition). The relative frictional drop does not increase if we allow the C₆₀ flake molecules to rotate instead of being rotationally rigid. We thus conclude that there is no simple nanobearing effect, in agreement with Kr sliding islands by Coffey and Krim²⁰. However, the

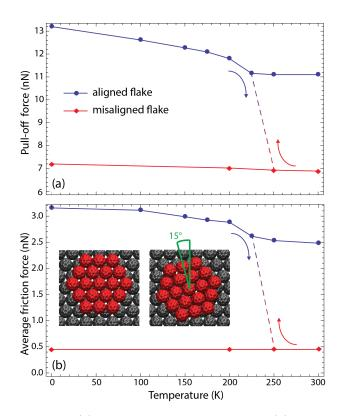


Figure 3 (a) Simulated pull-off force and (b) average sliding friction force of a C_{60} flake on a C_{60} substrate as a function of temperature. Notice the average thermal decrease of both quantities, and the moderate $\simeq 10-20\%$ drop at the rotational disordering (plastic) transition. Error bars are slightly smaller than the dot size.

experimentally reported drop of friction and adhesion is an order of magnitude larger, namely about a factor 2, for a C_{60} -covered AFM tip^{21,22}. On the other hand our simulations show that adhesion and friction of the misaligned flake are about a factor 2–3 smaller than those of the aligned flake, owing to the much worse flake-surface interlocking caused by misalignment (compare red and blue curves). We are thus led to suspect a switch from aligned (commensurate) to misaligned (incommensurate) taking place in the AFM experiments at the plastic transition temperature T_r of the C_{60} substrate, a hypothesis that could explain the different outcome of the Kr sliding and of the AFM tip experiment. Not nearly enough is known about the tip and the details of its C_{60} coating to explain how this could happen. However we have found that we can use our simulation forces to build a free energy scenario that is quite suggestive.

We start by noting that adhesion and friction behave extremely similarly and literally go hand in hand, even dropping by a very similar factor at the transition, both in our simulations and in the AFM experiments. Thus we can concentrate on adhesion, which is an equilibrium property and as such simpler to extract. For fixed angular alignment, namely, $\theta = 0$ or $\theta = 15^{\circ}$, we obtain the flakesurface free energy in full thermal equilibrium as a function of distance by integrating the vertical (negative) pulling force f(z) (shown on figure 4)

$$F(z) = \int_{\infty}^{z} f(z')dz'$$
 (1)

If $z_0 = z_0(\theta, T)$ is the equilibrium, force free vertical coordinate of the flake-surface contact, where $f(z_0) = 0$, the adhesion free energy is just $W = -F(z_0)$. The calculated free energies are plotted in figure 4 for aligned and misaligned flakes for the two limiting cases of T = 0 and T = 300 K.

As expected, adhesion is stronger for the commensurate flake, both below and above T_r . The flake-surface equilibrium contact distance is larger by about 0.75–1 Å in the misaligned case, due to ill fitting of the flake into the C₆₀ surface lattice. Owing to that, the misaligned free energies actually fall *below* the aligned free energy beyond some distance, suggesting a possible switching mechanism from aligned to misaligned during detachment. The same switch can then occur during stick-slip sliding, since as suggested by simulation the slip-related relief of strain accumulated during sticking pushes the flake outwards, similar to detachment. The close parallelism of pull-off and frictional forces is experimentally solid.

At low temperatures the fixed angle aligned-misaligned

energies permit no switch until a very large detachment distance, consistent with adhesion, pull-off and friction forces that are large, in turn agreeing with experiment^{21,22}. At higher temperature above T_r , the situation may change and the aligned-misaligned switching can take place at much closer distances, possibly already close to contact, because of entropic reasons. That conclusion is not immediately suggested by the fixed-angle misaligned free energy results of figure 4, where $\theta = 0$ and $\theta = 15^{\circ}$ only cross at large flake-surface separation. However, θ =0 is an isolated low energy state of the flake and its free energy is well described by fixed- θ simulations, but the same is not true for the fixed-angle misaligned state $\theta = 15^{\circ}$. In fact, the $\theta \neq 0$ states are a full continuum of states of very similar energy spanning all angles from zero to 2π , and of all (x,y) positions as permitted by the "superlubric" nature of a misaligned flake, a situation conceptually similar to that of a graphene flake on graphite 25,26 but with molecular rotations added on top. The free molecular rotations add a larger amount of entropy to the misaligned states because they further multiply the number of configurations made accessible by the facile flake rotations and translations. The continuum of non-aligned states may thus become entropically favored causing the aligned-misaligned switch precisely at the rotational phase transition point. Although this entropy driven switch should in principle be amenable to direct verification in our model, extreme computational weight makes it prohibitive to carry out the simulation effort necessary to calculate the extra entropy and consequent free energy gain of the manifold of misaligned and superlubric states. Thus we cannot yet prove that they will indeed prevail above T_r relative to the energetically preferred aligned and pinned state below T_r . Despite this hurdle, this scenario is rendered highly probable by our fixed-angle partial results already, suggesting as in figure 3 that the occurrence of the switch at T_r neatly and even quantitatively explains the jump of adhesion and friction observed by AFM. As further indicated by the red dotted line speculatively added in figure 4 the freedom associated with flake rotations and translations will give rise, above T_r , to a large extra negative entropic contribution to all configurations *except* the aligned flake at close contact, which is then effectively raised favoring a much earlier switching to a misaligned, low adhesion, low friction state above T_r . We reiterate here that the same difference between low and high temperatures does not apply to the case of inertially sliding Kr on C_{60} , where Kr islands are of mesoscopically large size and have very small grip on the C_{60} surface, and where the data of Coffey and Krim indeed indicate free incommensurate sliding for either rotating or frozen C_{60} with a small slip time difference

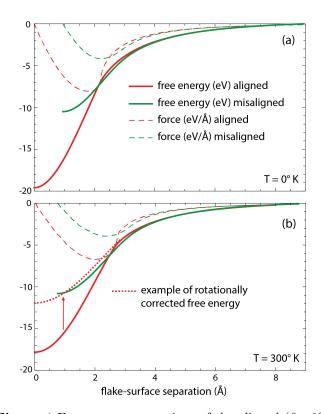


Figure 4 Free energy comparison of the aligned ($\theta = 0^{\circ}$) and of the misaligned ($\theta = 15^{\circ}$) states of a C₆₀ flake on the C_{60} surface lattice (solid lines) and corresponding attractive forces versus detachment distance z at (a) T=0 K and (b) T=300 K (dashed lines). The aligned-misaligned free energy crossing suggests a switching between aligned and misaligned taking place upon detachment. Whereas in the fixed angle approximation used in these simulations the crossing only occurs at large distance, the aligned state lacks the large additional entropy of the misaligned or of the detached state, an effect not included in the angle-rigid simulation. The qualitative effect of that extra entropy may give rise as indicated by the speculative red dotted line to a much readier aligned-misaligned switch above T_r , explaining the AFM friction and adhesion jump indicated in figure 3

well compatible with our 10-20% result.

In conclusion, theory supports and explains the negative result of Coffey and Krim in their search for rolling lubricity over rotationally disordered C_{60} . It also leads to seriously consider the physically interesting possibility that entropy could be at the origin of the observed AFM frictional and adhesion downwards jump observed over the C_{60} surface where a switch is suggested from an angularly arrested, pinned and aligned state of the contact flake below T_r , to a freely rotating and translating manifold of misaligned states permitted by the rotating C_{60} molecules – an appealing "nanobearing" effect, directly caused by a substrate phase transition.

Computational Details

The simulations have been performed using the LAMMPS $code^{27}$. Every C_{60} molecule is treated as a rigid body in the quaternion representation. The time integration is based on the Richardson iterative (approximate) method and thus is not fully energy conserving. This does not constitute a problem as long as one works in the canonical ensemble using stochastic thermostats.

The simulation of a large portion of the fullerite substrate of 17 layers 16×16 molecules wide (4352 molecules) is necessary both to reproduce with good accuracy the phase transition and to favour the thermalization of the energy released by the sliding tip. The substrate bottom layer is fixed by blocking the translational motion of each molecule but preserving its rotational degrees of freedom, a complete freezing of all the molecule degrees of freedom might, in fact, hinder the rotational melting transition.

A Langevin thermostat is applied to the 3 layers immediately above the fixed one, it is applied directly to the molecule atoms thus thermostatating both the rotational and vibrational degrees of freedom. The thermostat guarantees the onset of a steady state condition absorbing the Joule heat constantly introduced in the simulation cell by the external forces acting on the flake. At the same time, positioning the thermostat far away form the surface, one prevents the viscous damping term from affecting spuriously the sliding dynamics. The value of the viscous damping coefficient has been chosen according to the calibration procedure described in ref.^{23,24} in order to maximize the energy absorption rate minimizing phonon reflection from the cell boundaries.

According to the Sprik potential¹⁰ every molecule contains 60 interaction centers corresponding to the carbon atoms plus 30 interaction centers located on the double bonds to mimic the charge delocalization there occurring, see figure 1 (d), thus the simulation cell contains roughly 394000 particles. Every interaction center has short range (Van der Waals) and long range (Coulomb) contributions, the latter is treated in reciprocal space with the particle-particle-mesh method²⁸.

The phase transition has been characterized calculating the order parameter¹⁸:

$$S(T) = \frac{1}{N * 60} \sum_{i=1}^{N} \sum_{j=1}^{60} S_{6,1}(\theta_{i,j}, \phi_{i,j})$$
(2)

where *i* runs over the *N* molecules of the simulation cell, *j* runs over the 60 carbon atoms of every molecule, $S_{6,1}(\theta, \phi)$ is the icosahedral symmetry adapted function, i.e. a proper combination of spherical harmonics giving rise to a function with the same symmetry of the C_{60} molecule. For every atom, the angles θ and ϕ are defined with respect to a molecular reference frame with z-axis lying on a 5-fold symmetry axis and y-axis lying on a 2-fold symmetry axis. The order parameter is normalized dividing it by its zero temperature value $S_{6,1}(\theta, \phi)(T)/S_{6,1}(\theta, \phi)(0)$.

Acknowledgements

This work was supported by grant CRSII2 136287/1 of the Swiss National Science Foundation and it is also part of ERC Advanced Grant No. 320796- MODPHYSFRICT. This work is also supported in part by COST Action MP1303. Computational resources for the large scale MD simulations have been provided by the PRACE project 2012071262. The authors are grateful to Andrew Jewett from University of California (Santa Barbara) for the technical support with the LAMMPS code.

References

- A. Vanossi, N. Manini, M. Urbakh, S. Zapperi and E. Tosatti, *Rev. Mod. Phys.*, 2013, 85, 529.
- [2] A. Socoliuc, E. Gnecco, S. Maier, O. Pfeiffer, A. Baratoff, R. Bennewitz and E.Meyer, *Science*, 2006, **313**, 207.
- [3] M. A. Lantz, D. Wiesmann and B. Gotsmann, *Nat. Nanotech.*, 2009, 4, 586.
- [4] A. Erdemir and M. Martin, *Superlubricity*, Elsevier, New York, USA, 2007.

- [5] Y. Kimura, K. Nakano, T. Kato and S. Morishita, *Wear*, 1994, **175**, 143.
- [6] J. Sweeney, F. Hausen, R. Hayes, G. B. Webber, F. Endres, M. W. Rutland, R. Bennewitz and R. Atkin, *Phys. Rev. Lett.*, 1012, **109**, 155502.
- [7] C. Drummond, Phys. Rev. Lett., 2012, 109, 154302.
- [8] A. Benassi, J. Schwenk, M. A. Marioni, H. J. Hug and D. Passerone, Advanced Materials Interfaces, 2014, 1, 1400023.
- [9] A. Benassi, A. Vanossi, G. Santoro and E. Tosatti, *Rev. Rev. Lett.*, 2011, **106**, 256102.
- [10] M. Sprik, A. Cheng and M. Klein, J. Phys. Chem., 1992, 96, 2027.
- [11] R. Sachidanandam and A. B. Harris, *Phys. Rev. Lett.*, 1991, **67**, 1467.
- [12] A. B. Harris and R. Sachidanandam, *Phys. Rev. B*, 1992, 46, 4944.
- [13] H. Wang, C. Zeng, B. Wang, J. G. Hou, Q. Li and J. Yang, *Phys. Rev. B*, 2001, **63**, 085417.
- [14] A. Goldoni, C. Cepek and S. Modesti, *Phys. Rev. B*, 1996, **54**, 2890.
- [15] A. Glebov, V. Senz, J. Toennies and G. Gensterblum, J. Appl. Phys., 1997, 82, 2329.
- [16] U. Tartaglino, T. Zykova-Timan, F. Ercolessi and E. Tosatti, *Physics Reports*, 2005, **411**, 291.
- [17] P. J. Benning, F. Stepniak and J. H. Weaver, *Phys. Rev. B*, 1993, 48, 9086.
- [18] C. Laforge, D. Passerone, A. B. Harris, P. Lambin and E. Tosatti, *Phys. Rev. Lett.*, 2001, 87, 085503.
- [19] O. Braun and A. Naumovets, Surf. Sci. Rep., 2006, 60, 79.
- [20] T. Coffey and J. Krim, Phys. Rev. Lett., 2006, 96, 186104.
- [21] Q. Liang, O. K. C. Tsui, Y. Xu, H. Li and X. Xiao, *Phys. Rev. Lett.*, 2003, **90**, 146102.
- [22] Q. Liang, H. Li, Y. Xu and X. Xiao, J. Phys. Chem. B, 2006, 110, 403.
- [23] A. Benassi, A. Vanossi, G. Santoro and E. Tosatti, *Phys. Rev. B*, 2010, **82**, 081401(R).

- [24] A. Benassi, A. Vanossi, G. Santoro and E. Tosatti, *Tribol. Lett*, 2012, 48, 41.
- [25] M. Dienwiebel, G. Verhoeven, N. Pradeep, J. Frenken, J. Heimberg and H. Zandbergen, *Phys. Rev. Lett.*, 2004, **92**, 126101.
- [26] A. E. Filippov, M. Dienwiebel, J. W. M. Frenken, J. Klafter and M. Urbakh, *Phys. Rev. Lett.*, 2008, 100, 046102.
- [27] S. Plimpton, J. Comp. Phys., 1995, 117, 1.
- [28] R. Hockney and J. Eastwood, Computer Simulation Using Particles, Adam Hilger, New York, USA, 1989.