HOW TO DETERMINE AN EXOMOON'S SENSE OF ORBITAL MOTION

René Heller^{1,2}

Origins Institute, McMaster University, Hamilton, ON L8S 4M1, Canada; rheller@physics.mcmaster.ca

AND

SIMON ALBRECHT

Stellar Astrophysics Centre, Department of Physics and Astronomy, Aarhus University, Ny Munkegade 120, DK-8000 Aarhus C, Denmark; albrecht@phys.au.dk

*Draft version July 30, 2018**

ABSTRACT

We present two methods to determine an exomoon's sense of orbital motion (SOM), one with respect to the planet's circumstellar orbit and one with respect to the planetary rotation. Our simulations show that the required measurements will be possible with the European Extremely Large Telescope (E-ELT). The first method relies on mutual planet-moon events during stellar transits. Eclipses with the moon passing behind (in front of) the planet will be late (early) with regard to the moon's mean orbital period due to the finite speed of light. This "transit timing dichotomy" (TTD) determines an exomoon's SOM with respect to the circumstellar motion. For the ten largest moons in the solar system, TTDs range between 2 and 12s. The E-ELT will enable such measurements for Earth-sized moons around nearby stars. The second method measures distortions in the IR spectrum of the rotating giant planet when it is transited by its moon. This Rossiter-McLaughlin effect (RME) in the planetary spectrum reveals the angle between the planetary equator and the moon's circumplanetary orbital plane, and therefore unveils the moon's SOM with respect to the planet's rotation. A reasonably large moon transiting a directly imaged planet like β Pic b causes an RME amplitude of almost 100 m s⁻¹, about twice the stellar RME amplitude of the transiting exoplanet HD209458 b. Both new methods can be used to probe the origin of exomoons, that is, whether they are regular or irregular in nature.

Keywords: eclipses — methods: data analysis — methods: observational — planets and satellites: individual (β Pic b) — techniques: photometric — techniques: radial velocities

1. CONTEXT

Although thousands of extrasolar planets and candidates have been found, some as small as the Earth's Moon (Barclay et al. 2013), no extrasolar moon has been detected. The first dedicated hunts for exomoons have now been initiated (Pont et al. 2007; Kipping et al. 2012; Szabó et al. 2013), and it has been shown that the Kepler or PLATO space telescopes may find large exomoons in the stellar light curves (Kipping et al. 2009; Heller 2014), if such worlds exist.

The detection of exomoons would be precious from a planet formation perspective, as giant planet satellites carry information about the thermal and compositional properties in the early circumplanetary accretion disks (Canup & Ward 2006; Heller & Pudritz 2014). Moons can also constrain the system's collision history (see the Earth-Moon binary, Hartmann & Davis 1975) and bombardment record (see the misaligned Uranian system, Morbidelli et al. 2012), they can trace planet-planet encounters (see Triton's capture around Neptune, Agnor & Hamilton 2006), and even the migration history of closein giant planets (Namouni 2010). Under suitable conditions, an exomoon observation could reveal the absolute masses and radii in a star-planet-moon system (Kipping 2010). What is more, moons may outnumber rocky planets in the stellar habitable zones (Heller & Barnes 2014)

and therefore could be the most abundant species of habitable worlds (Williams et al. 1997; Heller et al. 2014).

A moon's sense of orbital motion (SOM) is crucial to determine its origin and orbital history. About a dozen techniques have been proposed to find an extrasolar moon (Heller 2014), but none of them can determine an exomoon's SOM with current technical equipment (Lewis & Fujii 2014). We here identify two means to determine an exomoon's SOM relative to the circumstellar orbit and with respect to the planet's direction of rotation. In our simulations, we use the European Extremely Large Telescope³ (E-ELT) as an example for one of several ELTs now being built.

2. METHODS

2.1. An Exomoon's Transit Timing Dichotomy (TTD)

For our first new method to work, the moon needs to be large enough (and the star's photometric variability sufficiently low) to cause a direct transit signature in the stellar light curve (Sartoretti & Schneider 1999). Depending on the moon's orbital semi-major axis around the planet $(a_{\rm ps})$ and on the orbital alignment, some stellar transits of the planet-moon pair will then show mutual planet-moon eclipses. These events have been simulated (Cabrera & Schneider 2007; Sato & Asada 2009; Kipping 2011a; Pál 2012), and a planet-planet eclipse (Hirano et al. 2012) as well as mutual events in a stel-

¹ Department of Physics and Astronomy, McMaster University ² Postdoctoral fellow of the Canadian Astrobiology Training

³ Construction of the E-ELT near the Paranal Observatory in Chile began in June 2014, with first light anticipated in 2024.

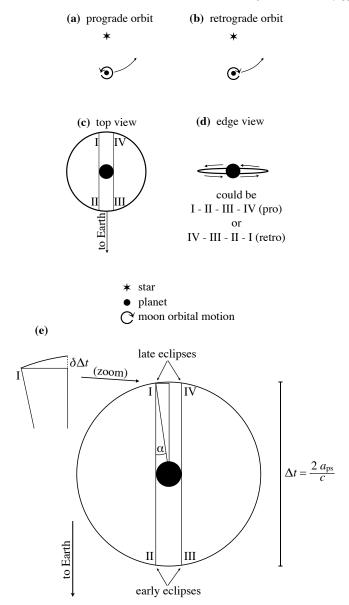


Figure 1. Orbital geometry of a star-planet-moon system in circular orbits. (a) Top view of the system's orbital motion. The moon's circumplanetary orbit is prograde with respect to the circumstellar orbit. (b) Similar to (a), but now the moon is retrograde. (c) Top view of the moon's orbit around the planet. Roman numbers I to IV denote the ingress and egress of mutual planet-moon eclipses. (d) Edge view (as seen from Earth) of a circumplanetary moon orbit. (e) Transit timing dichotomy of mutual planet-moon events. Due to the finite speed of light, an Earth-bound observer witnesses events I and IV with a positive time delay Δt compared to events II and III, respectively.

lar triple system (Carter et al. 2011) have already been found in the Kepler data.

Figure 1 illustrates the difficulty in determining a moon's SOM. Panels (a) and (b) visualize the two possible scenarios of a prograde and a retrograde SOM with respect to the circumstellar motion. Panel (c) presents the four possible ingress and egress locations (arbitrarily labelled I, II, III, and IV) for a mutual planet-moon event during a stellar transit. Panel (d) shows the projection of the three-dimensional moon orbit on the two-dimensional celestial plane. If the moon transit is directly visible in the stellar light curve, then events I and II can be distin-

guished from events III and IV, simply by determining whether the moon enters the stellar disk first and then performs a mutual event with the planet (III and IV) or the planet enters the stellar disk first before a mutual event (I and II). However, this inspection cannot discern event I from II or event III from IV. Therefore, prograde and retrograde orbits cannot be distinguished from each other

Figure 1 (e) illustrates how the I/II and III/IV ambiguities can be solved. Due to the finite speed of light, there will be a time delay between events I and II, and between events III and IV. It will show up as a transit timing dichotomy (TTD) between mutual events where the moon moves in front of the planetary disk (early mutual events) or behind it (late mutual events). Events I and IV will be late by $\Delta t = 2a_{\rm ps}/c$ compared to events II and III, respectively. Imagine that two mutual events, either I and [II or III] or IV and [III or II]), are observed during two different stellar transits and that the moon has completed n circumplanetary orbits between the two mutual events. Then it is possible to determine the sequence of late and early eclipses, and therefore the SOM with respect to the circumstellar movement, if (1) the orbital period of the planetary satellite (P_{ps}) can be determined independently with an accuracy $\delta P_{\rm ps} < P_{\rm ps}/n$, and if (2) the event mid-times can be measured with a precision $< \Delta t$. As a byproduct, measurements of Δt yield an estimate for $a_{ps} = \Delta t \times c$.

Concerning (1), the planet's transit timing variation (TTV) and transit duration variation (TDV) due to the moon combined may constrain the satellite mass $(M_{\rm s})$ and $P_{\rm ps}$ (Kipping 2011b). As an example, if two mutual events of a Jupiter-Ganymede system at 0.5 AU around a Sun-like star were observed after 10 stellar transits (or 3.5 yr), the moon $(P_{\rm ps}\approx 0.02\,{\rm yr})$ would have completed $n\approx 175$ circumplanetary orbits. Hence, $\delta P_{\rm ps}\lesssim 1\,{\rm hr}$ would be required. A combination of TTV and TDV measurements might be able to deliver such an accuracy (Section 6.5.1 in Kipping 2011b).

For our estimates of Δt , we can safely approximate that a moon enters a mutual event at a radial distance $a_{\rm ps}$ to the planet, because

$$\delta \Delta t = \frac{a_{\rm ps}}{c} \left(1 - \cos(\alpha) \right)$$

$$= \frac{a_{\rm ps}}{c} \left(1 - \cos \left\{ \arcsin \left(\frac{R_{\rm p}}{a_{\rm ps}} \right) \right\} \right)$$

$$\ll \Delta t , \qquad (1)$$

with c being the speed of light, $R_{\rm p}$ the planetary radius, and α defined by $\sin(\alpha) = R_{\rm p}/a_{\rm ps}$ as shown in Figure 1(e). For a moon at $15\,R_{\rm p}$ from its planet, such as Ganymede around Jupiter, $\alpha\approx3.8^{\circ}$ and $\delta\Delta t\approx0.005\,{\rm s}$, which is completely negligible. Orbital eccentricities could also cause light travel times different from the one shown in Figure 1. But even for eccentricities comparable to Titan's value around Saturn, with 0.0288 the largest among the major moons in the solar system, TTDs would be affected by $<5\,\%$, or fractions of a second. Significantly larger eccentricities are unlikely, as they will be tidally eroded within a million years (Porter & Grundy 2011; Heller & Barnes 2013).

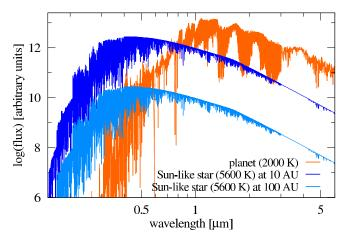


Figure 2. Theoretical emission spectra of a hot, Jupiter-sized planet (orange, upper) and a Sun-like star as reflected by the planet at 10 AU (blue, middle) and 100 AU (light blue, lower). For the planet, a Jupiter-like bond albedo of 0.3 is assumed.

2.2. The Rossiter-McLaughlin effect (RME) in the Planetary Emission Spectrum

In the solar system, all planets except Venus (Gold & Soter 1969) and Uranus rotate in the same direction as they orbit the Sun. One would expect that the orbital motion of a moon is aligned with the rotation of the planet. However, collisions, gravitational perturbations, capture scenarios etc. can substantially alter a satellite's orbital plane (Heller et al. 2014). Hence, knowledge about the spin-orbit misalignment, or obliquity, in a planet-exomoon system would be helpful in inferring its formation and evolution.

One such method to constrain obliquities is the Rossiter-McLaughlin effect (RME), a distortion in the rotationally broadened absorption lines caused by the partial occultation of the rotating sphere (typically a star) by a transiting body (usually another star or a planet). This distortion can either be measured directly (Albrecht et al. 2007; Collier Cameron et al. 2010) or be picked up as an RV shift during transit. The shape of this anomalous RV curve reveals the projection of the angle between the orbital normal of the occulting body (in our case the moon) and the rotation axis of the occulted body (here the planet). Originally observed in stellar binaries (Rossiter 1924; McLaughlin 1924), this technique experienced a renaissance in the age of extrasolar planets, with the first measurement taken by Queloz et al. (2000) for the transiting hot Jupiter HD209458b. Numerous measurements⁴ revealed planets in aligned, misaligned, and even retrograde orbits - strongly contrasting the architecture of the solar system (e.g. Albrecht et al. 2012). The stellar RME of exomoons has been studied before (Simon et al. 2010; Zhuang et al. 2012), but here we refer to the RME in the planetary infrared spectrum caused by the moon transiting a hot, young giant planet.

For this method to be effective, a giant planet's light needs to be measured directly. Starting with the planetary system around HR 8799 (Marois et al. 2008) and the planet candidate Fomalhaut b (Kalas et al. 2008), 18 giant exoplanets have now been directly imaged, most of

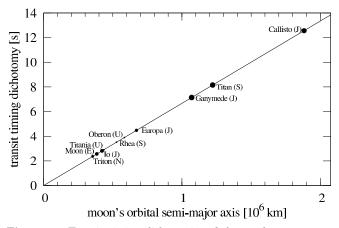


Figure 3. Transit timing dichotomies of the ten largest moons in the solar system. Moon radii are symbolized by circle sizes. The host planets Jupiter, Saturn, Neptune, Uranus, and Earth are indicated with their initials. Note that the largest moons, causing the deepest solar transits, induce the highest TTDs.

which are hot (> 1000 K), and young (< 100 Myr). Upcoming instruments like SPHERE (Beuzit et al. 2006) and GPI (McBride et al. 2011) promise a rapid increase of this number. Stellar and planetary spectra can also be separated in velocity space without the need of spatial separation (Brogi et al. 2012; de Kok et al. 2013; Birkby et al. 2013), but for β Pic-like systems, instruments like CRIRES can also separate stellar and planetary spectra spatially. Snellen et al. (2014) determined the rotation period of β Pic b to be 8.1 ± 1.0 hours. The high rotation velocity ($\approx 25\,\mathrm{km\,s^{-1}}$) favors a large RME amplitude, but makes RV measurements more difficult.

Contamination of the planetary spectrum by the star via direct stellar light on the detector and stellar reflections from the planet might pose a challenge. Consequently, observations need to be carried out in the near-IR, where the planet is relatively bright and presents a rich forest of spectral absorption lines. Figure 2 shows that contamination of the planetary spectrum⁵ by reflected star light becomes negligible beyond several 10 AU, with no need for additional cleaning.

3. RESULTS AND PREDICTIONS

3.1. Transit Timing Dichotomies

We computed the TTDs of the ten largest moons in the solar system, yielding values between about 2 and 12 s (Figure 3). Most intriguingly, the largest moons (Ganymede, Titan, and Callisto), which have the deepest solar transit signatures, also have the largest TTDs. This is owed to the location of the water ice line in the accretion disks around Jovian planets, which causes the most massive icy satellites to form beyond about $15\,R_{\rm Jup}$ (Heller & Pudritz 2014). Figure 3 indicates that timing precisions of 1 - 6 s need to be achieved on transit events with depths of only about 10^{-4} , corresponding to the transit depth of an Earth-sized moon transiting a Sunlike star.

Precisions of 6s in exoplanet transit mid-times have been achieved from the ground using the Baade 6.5 m telescope at Las Campanas Observatory in Chile (Winn

⁴ So far, 79 exoplanet have had their spin-orbit alignment measured via the RME, see R. Heller's Holt-Rossiter-McLaughlin Encyclopaedia (www.physics.mcmaster.ca/~rheller).

⁵ Models were provided by T.-O. Husser (priv. comm.), based on the spectral library by Husser et al. (2013) available at http://phoenix.astro.physik.uni-goettingen.de.

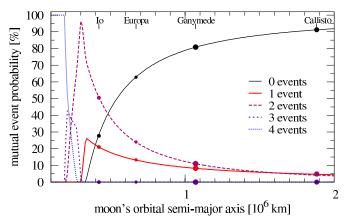


Figure 4. Probability of mutual planet-moon events as a function of the moon's planetary distance around a Jupiter-like planet, which is assumed to orbit a Sun-like star at 1 AU. The five curves indicate the frequency of 0, 1, 2, 3, or 4 mutual events during stellar stellar transits as measured in our transit simulations. The orbits of Io, Europa, Ganymede, and Callisto are indicated with symbols along each curve.

et al. 2009). On the one hand, the planet in these observations (WASP-4b) was comparatively large to its host star with a transit depth of about 2.4%. On the other hand, the star was not particularly bright, with an apparent visual magnitude $m_{\rm V} \approx 12.6$. The photon collecting power of the E-ELT will be $(39.3\,{\rm m/6.5\,m})^2 \approx 37$ times that of the Baade telescope. And with improved data reduction methods, timing precisions of the order of seconds should be obtainable for transit depths of 10^{-4} with the E-ELT for very nearby transiting systems.

We calculate the probabilities of one to four mutual events $(\mathcal{P}_i, i \in \{1, 2, 3, 4\})$ during a stellar transit of a coplanar planet-moon system. The distance of the moon travelled on its circumplanetary orbit during the stellar transit $s = 2R_{\star}P_{\star b}a_{\rm ps}/(P_{\rm ps}a_{\star b})$, with $a_{\star b}$ denoting the circumstellar orbital semi-major axis of the planet-moon barycenter and $P_{\star b}$ being its circumstellar orbital period. We analyze a Jupiter-like planet at 1 AU from a Sun-like star and simulate 10^6 transits for a range of possible moon semi-major axes, respectively, where the moon's initial orbital position during the stellar transit is randomized. As the stellar transit occurs, we follow the moon's circumplanetary orbit and measure the number of mutual events (of type I, II, III, or IV) during the transit, which can be 0, 1, 2, 3, or even 4.

For siblings of Io, Europa, Ganymede, and Callisto we find $\mathcal{P}_1 = 21, 13, 8, \text{ and } 5\% \text{ as well as } \mathcal{P}_2 = 50, 24,$ 11, and 5%, respectively (Figure 4). Notably, the probabilities for two mutual events (purple long-dashed line) are higher than the likelihoods for only one (red solid line) if $a_{\rm ps} \lesssim 1.6 \times 10^6$ km. For moons inside about halfway between Io and Europa, the probability of having no event (black solid line) is < 50 %, so it is more likely to have at least one mutual event during any transit than having none. Moons inside 200,000 km (half the semimajor axis of Io) can even have three or more events, allowing the TTD method to work with only one stellar transit. Deviations from well-aligned orbits due to high transit impact parameters or tilted moon orbits would naturally reduce the shown probabilities. Nevertheless, mutual events could obviously be common during transits.

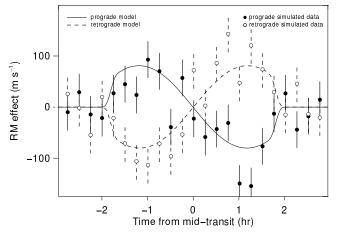


Figure 5. Simulated Rossiter-McLaughlin effect of a giant moon $(0.7\,R_{\oplus})$ transiting a hot, Jupiter-sized planet similar to β Pic b. Solid and dashed lines correspond to a prograde and a retrograde coplanar orbit, respectively. Full and open circles indicate simulated E-ELT observations.

A single stellar transit with ≥ 3 mutual events contains TTD information on its own. A two-event stellar transit only delivers TTD information if the events are either a combination of I and II or of III and IV. Moons in wide orbits cannot proceed from one conjunction to the other during one stellar transit. Hence, the contribution of TTD-containing events along \mathcal{P}_2 is zero beyond about 10^6 km. In close orbits, the fraction of two-event cases with TTD information is $P_{2,\text{TTD}} \approx R_{\text{p}} (a_{\text{ps}} \pi)^{-1}$. For Io, as an example, $P_{2,\text{TTD}} = (6.1 \times \pi)^{-1} \approx 5 \%$. So even for very close-in moons, two-event cases with TTD information are rare.

3.2. The Planetary Rossiter-McLaughlin Effect due to an Exomoon

We simulated the RME in the near-IR spectrum of a planet similar to β Pic b assuming a planetary rotation speed of $25 \,\mathrm{km \, s^{-1}}$ (Snellen et al. 2014) and a Jovian planetary radius $(R_{\rm Jup})$. The moon was placed in a Ganymede-like orbit $(a_{\rm ps}=15\,R_{\rm Jup})$ and assumed to belong to the population of giant moons that form at the water ice lines around super-Jovian planets, with a radius of up to about 0.7 Earth radii (R_{\oplus}) (Heller & Pudritz 2014). Using the code of Albrecht et al. (2007, 2013), we simulated absorption lines of the rotating planet as distorted during the moon's transit with a cadence of 15 min. Focusing on the same spectral window $(2.304 - 2.332 \,\mu\text{m})$ as Snellen et al. (2014), we then convolved the planetary spectrum (Figure 2) with these distorted absorption lines. Employing the CRIRES Exposure Time Calculator and incorporating the increase of $(39.3 \,\mathrm{m/8.2 \,m})^2 \approx 23 \,\mathrm{in}$ collecting area for the E-ELT, we obtain a S/N of 75 per pixel for a 15 min exposure – the same values as obtained by Snellen et al. (2014) for a similar calculation. The resulting pseudo-observed spectra are finally cross-correlated with the template spectrum, and a Gaussian is fitted to the cross-correlation functions to obtain RVs.

Pro- and retrograde coplanar orbits are clearly distinguishable in the resulting RME curve (Figure 5). In particular, the RME amplitude of $\approx 100\,\mathrm{m\,s^{-1}}$ is quite substantial. In comparison, the RME amplitude of HD209458 b is $\approx 40\,\mathrm{m\,s^{-1}}$ (Queloz et al. 2000), and re-

cent RME detections probe down to $1 \,\mathrm{m\,s^{-1}}$ (Winn et al. 2010).

4. DISCUSSION AND CONCLUSION

We present two new methods to determine an exomoon's sense of orbital motion. One method, which we refer to as the transit timing dichotomy, is based on a light travelling effect that occurs in subsequent mutual planet-moon eclipses during stellar transits. For the ten largest moons in the solar system, TTDs range between 2 and 12s. If the planet-moon orbital period can be determined independently (e.g. via TTV and TDV measurements) and with an accuracy of $\lesssim 1 \,\mathrm{hr}$, or if a very close-in moon shows at least three mutual events during one stellar transit, then TTD can uniquely determine the sequence of planet-moon eclipses. To resolve the TTD effect, photometric accuracies of 10^{-4} need to be obtained along with mid-event precisions $\lesssim 6 \, \mathrm{s}$, which should be possible with the E-ELT. If an exomoon is self-luminous, e.g. due to extreme tidal heating (Peters & Turner 2013), and shows regular planet-moon transits and eclipses every few days, its TTD might be detectable without the need of stellar transits. Eccentricities as small as 0.001 can trigger tidal surface heating rates on large moons that could be detectable with the James Webb Space Telescope (Peters & Turner 2013; Heller et al. 2014). But TTD measurements do not require such an extreme scenario, which does not support the conclusion of Lewis & Fujii (2014) that mutual events can only be used to determine an exomoon's SOM if the moon's own brightness can be measured. In general, TTDs can be used to verify the prograde or retrograde motion of a moon with respect to the circumstellar motion.

The second method is based on measurements of the IR spectrum emitted by a young, luminous giant planet. We present simulations of the Rossiter-McLaughlin effect imposed by a transiting moon on a planetary spectrum. The largest moons that can possibly form in the circumplanetary accretion disks, halfway between Ganymede and Earth in terms of radii, can cause an RME that will be comfortably detectable with an IR spectrograph like CRIRES mounted to an ELT. A larger throughput or larger spectral coverage than the current non-cross-dispersed CRIRES will make it possible to determine the SOM of smaller moons, maybe similar to the ones we have in the solar system. A moon-induced planetary RME can determine the moon's orbital motion with respect to the planetary rotation.

Combined observations of an exomoon's TTD, its planetary RME as well as the moon's stellar RME (Simon et al. 2010; Zhuang et al. 2012) and the inclination between the moon's circumplanetary orbit and the planet's circumstellar orbit (Kipping 2011a) can potentially characterize an exomoon orbit in full detail.

We conclude by emphasizing that a moon's transit probability in front of a giant planet is about an order of magnitude higher than that of a planet around a star. A typical terrestrial planet at 0.5 AU from a Sunlike star has a transit probability of $R_{\odot}/0.5$ AU $\approx 1\,\%$. For comparison, the Galilean moons orbit Jupiter at distances of about 6.1, 9.7, 15.5, and 27.2 $R_{\rm Jup}$, implying transit probabilities of up to about 16%. With orbital periods of a few days, moon transits occur also much more frequently than for a common Kepler planet. Per-

manent, highly-accurate IR photometric monitoring of a few dozen directly imaged giant exoplanets thus has a high probability of finding an extrasolar moon.

The report of an anonymous referee was very helpful in clarifying several passages in this letter. We thank Tim-Oliver Husser for providing us with the PHOENIX models. René Heller is supported by the Origins Institute at McMaster University and by the Canadian Astrobiology Program, a Collaborative Research and Training Experience Program funded by the Natural Sciences and Engineering Research Council of Canada (NSERC). Funding for the Stellar Astrophysics Centre is provided by The Danish National Research Foundation (Grant agreement no.: DNRF106).

REFERENCES

Agnor, C. B., & Hamilton, D. P. 2006, Nature, 441, 192 Albrecht, S., Reffert, S., Snellen, I., Quirrenbach, A., & Mitchell, D. S. 2007, A&A, 474, 565

Albrecht, S., Winn, J. N., Marcy, G. W., et al. 2013, ApJ, 771, 11
Albrecht, S., Winn, J. N., Johnson, J. A., et al. 2012, ApJ, 757, 18
Barclay, T., Rowe, J. F., Lissauer, J. J., et al. 2013, Nature, 494, 452

Beuzit, J.-L., Feldt, M., Dohlen, K., et al. 2006, The Messenger, 125, 29

Birkby, J. L., de Kok, R. J., Brogi, M., et al. 2013, MNRAS, 436, L35

Brogi, M., Snellen, I. A. G., de Kok, R. J., et al. 2012, Nature, 486, 502

Cabrera, J., & Schneider, J. 2007, A&A, 464, 1133

Canup, R. M., & Ward, W. R. 2006, Nature, 441, 834 Carter, J. A., Fabrycky, D. C., Ragozzine, D., et al. 2011,

Carter, J. A., Fabrycky, D. C., Ragozzine, D., et al. 2011,Science, 331, 562Collier Cameron, A., Bruce, V. A., Miller, G. R. M., Triaud,

A. H. M. J., & Queloz, D. 2010, MNRAS, 403, 151 de Kok, R. J., Brogi, M., Snellen, I. A. G., et al. 2013, A&A, 554,

A82 Gold, T., & Soter, S. 1969, Icarus, 11, 356

Hartmann, W. K., & Davis, D. R. 1975, Icarus, 24, 504

Heller, R. 2014, ApJ, 787, 14

Heller, R., & Barnes, R. 2013, Astrobiology, 13, 18

—. 2014, International Journal of Astrobiology (in press)

Heller, R., & Pudritz, R. E. 2014, (submitted)

Heller, R., Williams, D., Kipping, D., et al. 2014, Astrobiology, 14, 798

Hirano, T., Narita, N., Sato, B., et al. 2012, ApJ, 759, L36 Husser, T.-O., Wende-von Berg, S., Dreizler, S., et al. 2013, A&A,

Kalas, P., Graham, J. R., Chiang, E., et al. 2008, Science, 322, 1345

Kipping, D. M. 2010, MNRAS, 409, L119

—. 2011a, MNRAS, 416, 689

—. 2011b, The Transits of Extrasolar Planets with Moons Kipping, D. M., Bakos, G. Á., Buchhave, L., Nesvorný, D., & Schmitt, A. 2012, ApJ, 750, 115

Kipping, D. M., Fossey, S. J., & Campanella, G. 2009, MNRAS, 400, 398

Lewis, K. M., & Fujii, Y. 2014, ApJ, 791, L26

Marois, C., Macintosh, B., Barman, T., et al. 2008, Science, 322, 1348

McBride, J., Graham, J. R., Macintosh, B., et al. 2011, PASP, 123, 692

McLaughlin, D. B. 1924, ApJ, 60, 22

Morbidelli, A., Tsiganis, K., Batygin, K., Crida, A., & Gomes, R. 2012, Icarus, 219, 737

Namouni, F. 2010, ApJ, 719, L145

Pál, A. 2012, MNRAS, 420, 1630

Peters, M. A., & Turner, E. L. 2013, ApJ, 769, 98

Pont, F., Gilliland, R. L., Moutou, C., et al. 2007, A&A, 476, 1347 Porter, S. B., & Grundy, W. M. 2011, ApJ, 736, L14 Queloz, D., Eggenberger, A., Mayor, M., et al. 2000, A&A, 359,

Rossiter, R. A. 1924, ApJ, 60, 15 Sartoretti, P., & Schneider, J. 1999, A&AS, 134, 553

Sato, M., & Asada, H. 2009, PASJ, 61, L29

Simon, A. E., Szabó, G. M., Szatmáry, K., & Kiss, L. L. 2010, MNRAS, 406, 2038 Snellen, I. A. G., Brandl, B. R., de Kok, R. J., et al. 2014,

Nature, 509, 63

Szabó, R., Szabó, G. M., Dálya, G., et al. 2013, A&A, 553, A17 Williams, D. M., Kasting, J. F., & Wade, R. A. 1997, Nature, 385, 234

Winn, J. N., Holman, M. J., Carter, J. A., et al. 2009, AJ, 137, 3826

Winn, J. N., Johnson, J. A., Howard, A. W., et al. 2010, ApJ, 723, L223

Zhuang, Q., Gao, X., & Yu, Q. 2012, ApJ, 758, 111