Constraint on the primordial gravitational waves from the joint analysis of BICEP2 and Planck HFI 353 GHz dust polarization data

Cheng Cheng \diamond , \heartsuit 1, Qing-Guo Huang \diamond 2 and Sai Wang \diamond 3

State Key Laboratory of Theoretical Physics, Institute of Theoretical Physics, Chinese Academy of Science, Beijing 100190, China

 $^{\heartsuit}$ University of the Chinese Academy of Sciences, Beijing 100190, China

Abstract

We make a joint analysis of BICEP2 and recently released Planck HFI 353 GHz dust polarization data, and find that there is no evidence for the primordial gravitational waves and the bound on the tensor-to-scalar ratio becomes r < 0.083 at 95% confidence level in the base Λ CDM + tensor model. Extending to the model with running of scalar spectral index, the bound is a little bit relaxed to r < 0.116 at 95% confidence level. Our results imply that the inflation model with a single monomial potential is marginally disfavored at around 95% confidence level. Especially, the $m^2\phi^2/2$ inflation model is disfavored at more than 2σ level. However, the Starobinsky inflation model gives a nice fit.

¹chcheng@itp.ac.cn

²huangqg@itp.ac.cn

³wangsai@itp.ac.cn

1 Introduction

In the last decades, inflation [1, 2, 3] was taken as the leading paradigm for the very early universe. Not only does it solve the flatness, horizon and monopole problems, it also provides the seeds for the anisotropies in the cosmic microwave background (CMB) and the formation of large-scale structure. The simplest inflation models predict that the spectra of both the scalar perturbations and primordial gravitational waves are adiabatic, Gaussian and nearly scale-invariant. The primordial gravitational waves can contribute to the B-mode polarization pattern. Thus the detection of an excess of B-mode power over the base lensed- Λ CDM expectation is taken as the direct detection of primordial gravitational waves [4, 5, 6, 7, 8, 9, 10].

In this March, BICEP2 collaboration released its data and claimed that an excess of B mode power over the base lensed-ACDM expectation in the range $30 < \ell < 150$ was detected at a significance of $> 5\sigma$ [11]. BICEP2 collaboration also claimed that the observed B mode power spectrum is well fitted by a lensed-ACDM+tensor cosmology with the tensor-to-scalar ratio $r = 0.2^{+0.07}_{-0.05}$ and r = 0 disfavored at 7σ . However, there were debates on whether this signal could be interpreted as primordial gravitational waves in the last few months. Denote $D_{\ell} \equiv \ell(\ell+1)C_{\ell}/(2\pi)$. In [12], based on the model of $D_{\ell}^{\rm BB,dust} \propto \ell^{-0.42}$, Mortonson and Seljak found that the joint BICEP2+Planck analysis prefers that the B mode detected by BICEP2 should be explained as the polarized dust, not the primordial gravitational waves, and the upper limit of the tensor-to-scalar ratio is r < 0.11 at 95% C.L. Roughly at the same time, in [13], Flauger, Hill and Spergel also pointed out that the signal of BICEP2 can be interpreted as dust without primordial gravitational waves. Furthermore, they gave four independent estimates of the dust polarization in the observed BICEP2 field, and concluded that BICEP2 data alone cannot distinguish between forgrounds and a primordial gravitational wave signal. Mapping the B modes in the BICEP2 region from the publicly available Q and U 353 GHz preliminary Planck polarization maps, Colley and Gott found a positive correlation coefficient of $(15.2 \pm 3.9)\%$ (1σ) which implies that a gravitational wave signal with a root-meansquare amplitude equals to 54% of the total BICEP2 root-mean-square amplitude, or equivalently $r = 0.11 \pm 0.04$, in [14].

Recently Planck collaboration released the Planck HFI polarization data from 100 to 353 GHz to measure the polarized dust angular power spectra C_{ℓ}^{EE} and C_{ℓ}^{BB} over the multipole range 40 < ℓ < 600 well away from the Galactic plane in [15]. Extrapolating the Planck 353 GHz data to 150 GHz, Planck collaboration gave a dust power $D_{\ell}^{\text{BB,dust}} = 1.32 \times 10^{-2} \ \mu\text{K}^2$ over the multipole range 40 < ℓ < 120 with the statistical uncertainty $\pm 0.29 \times 10^{-2} \ \mu\text{K}^2$ and an additional uncertainty (+0.28, -0.24) × 10^{-2} \ \mu\text{K}^2 from the extrapolation. The dust power is roughly the same magnitude as BICEP2 signal!

In this paper we will make a joint analysis of BICEP2 and recently released Planck HFI 353 GHz dust polarization data to work out the constraint on the tensor-to-scalar ratio. Our paper will be organized as follows. In Sec. 2, we will explain the methodology we adopt and the results of our global fitting. We use our fitting results to constrain several typical inflation models in Sec. 3. Discussion will be given in Sec. 4.

2 Data analysis

2.1 Methodology

It is convenient to parametrize the power spectra of scalar and tensor perturbations as follows

$$P_s(k) = A_s \left(\frac{k}{k_p}\right)^{n_s - 1 + \frac{1}{2}\frac{dn_s}{d\ln k}\ln\frac{k}{k_p}}, \qquad (1)$$

$$P_t(k) = A_t \left(\frac{k}{k_p}\right)^{n_t}, \qquad (2)$$

where A_s and A_t are the amplitudes of scalar and tensor power spectra at the pivot scale k_p , n_s and n_t are the spectral indices of scalar and tensor power spectra, and $dn_s/d \ln k$ is the running of scalar spectral index. Here the pivot scale is set to be $k_p = 0.05 \text{ Mpc}^{-1}$, and the tilt of tensor power spectrum is related to A_t and A_s by $n_t = -A_t/(8A_s)^4$.

We add a prior for counting the recently released Planck HFI 353 GHz dust polarization data into the Markov Chain Monte Carlo sampler, namely CosmoMC [16], to explore the cosmological parameters space. The combined datasets with BICEP2 BB [11], Planck TT [17], WMAP Polarization [18] and Planck 353 GHz HFI polarization data [15] will be used in our global fitting.

In this section we consider two cosmological models.

• One is the base ΛCDM +tensor cosmology where there are seven parameters: the baryon density today ($\Omega_b h^2$), the cold dark matter density today ($\Omega_c h^2$), the 100× angular scale of the sound horizon at last-scattering (100 θ_{MC}), the Thomson scattering optical depth due to the reionization (τ), the amplitude of scalar power spectrum (A_s), the spectral index of scalar power spectrum (n_s) and the tensor-to-scalar ratio (r).

• The other is the Λ CDM+nrun+tensor model where one extra parameter, namely the running of scalar spectral index $(dn_s/d \ln k)$, is added.

2.2 Global fitting

Our results are accumulated in Table 1.

⁴One may take n_t as a free parameter. But, in fact, n_t cannot be significantly constrained by the current data at all.

| parameter | $\Lambda CDM+tensor$ | | $\Lambda CDM+nrun+tensor$ | |
|--------------------------------|--|----------------------------------|-----------------------------------|-------------------------------------|
| | $+\sigma_{\rm stat}$ | $+\sigma_{\rm stat+extr}$ | $+\sigma_{\rm stat}$ | $+\sigma_{\rm stat+extr}$ |
| $\Omega_b h^2$ | 0.02193 ± 0.00027 | 0.02194 ± 0.00027 | 0.02212 ± 0.00030 | 0.02213 ± 0.00030 |
| $\Omega_c h^2$ | $0.1198\substack{+0.0026\\-0.0025}$ | 0.1197 ± 0.0026 | 0.1205 ± 0.0027 | $0.1205\substack{+0.0027\\-0.0026}$ |
| $100\theta_{MC}$ | $1.04107\substack{+0.00062\\-0.00064}$ | 1.04110 ± 0.00062 | 1.04109 ± 0.00063 | 1.04111 ± 0.00063 |
| au | $0.089\substack{+0.013\\-0.014}$ | $0.090\substack{+0.012\\-0.014}$ | $0.099\substack{+0.014\\-0.016}$ | $0.099^{+0.014}_{-0.017}$ |
| $\ln(10^{10}A_s)$ | $3.086^{+0.024}_{-0.027}$ | $3.087^{+0.024}_{-0.026}$ | $3.111_{-0.033}^{+0.027}$ | $3.113_{-0.034}^{+0.029}$ |
| n_s | 0.9577 ± 0.0071 | $0.9580^{+0.0072}_{-0.0071}$ | $0.9528^{+0.0078}_{-0.0077}$ | 0.9528 ± 0.0078 |
| $dn_s/d\ln k$ | _ | - | $-0.018\substack{+0.010\\-0.009}$ | -0.018 ± 0.009 |
| $r_{0.05} (95\% \text{ C.L.})$ | < 0.083 | < 0.083 | < 0.117 | < 0.116 |

Table 1: The 68% limits for the cosmological parameters in the base Λ CDM+tensor and Λ CDM+nrun+tensor models.

The marginalized contour plot and the likelihood distributions of r and n_s in the base Λ CDM+tensor cosmology are illustrated in Fig. 2.2. We see that the constraints on the tensor-to-scalar ratio r and the scalar spectral index n_s are $r_{0.05} < 0.083$ (95% C.L.) and $n_s = 0.9577 \pm 0.0071$ (68% C.L.) if only the statistical uncertainty in dust power are considered, and $r_{0.05} < 0.083$ (95% C.L.) and $n_s = 0.9580^{+0.0072}_{-0.0071}$ (68% C.L.) if the additional uncertainty is taken into account from the spectral extrapolation. The primordial scalar power spectrum deviates from the Harrison-Zel'dovich spectrum at around 6σ level.

Similarly, the marginalized contour plots and the likelihood distributions of r, n_s and $dn_s/d \ln k$ in the base $\Lambda \text{CDM}+\text{nrun}+\text{tensor}$ cosmology are illustrated in Fig. 2. We see that the constraints on the tensor-to-scalar ratio r, the scalar spectral index n_s and its running $dn_s/d \ln k$ are $r_{0.05} < 0.117$ (95% C.L.), $n_s = 0.9528^{+0.0078}_{-0.0077}$ (68% C.L.) and $dn_s/d \ln k = -0.018^{+0.010}_{-0.009}$ (68% C.L.) if only the statistical uncertainty in dust power are considered, and $r_{0.05} < 0.116$ (95% C.L.), $n_s = 0.9528 \pm 0.0078$ (68% C.L.) and $dn_s/d \ln k = -0.018 \pm 0.009$ (68% C.L.) if the additional uncertainty is taken into account from the spectral extrapolation. By contrast to the base $\Lambda \text{CDM}+\text{tensor}$ model, $\Delta \chi^2 = -2.2$ and -0.6 respectively in the above two fits. The observational data marginally prefers a negative running of scalar spectral index at around 2σ level. The primordial scalar power spectrum at the pivot scale $k_p = 0.05$ Mpc⁻¹ deviates from the Harrison-Zel'dovich spectrum at around 6σ level as well.

3 Constraint on inflation models

The simplest inflation model is the so-called canonical single-field slow-roll inflation model which is governed by a dynamical canonical scalar field ϕ . The equations of motion of the

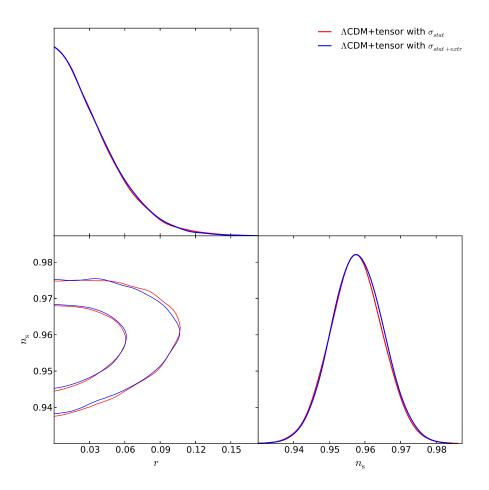


Figure 1: The marginalized contour plot and the likelihood distributions of r and n_s in the base Λ CDM+tensor cosmology.

homogeneous background during inflation are given by

$$\ddot{\phi} + 3H\dot{\phi} + V'(\phi) = 0, \tag{3}$$

and

$$H^{2} = \frac{1}{3M_{p}^{2}} \left(\frac{1}{2}\dot{\phi}^{2} + V(\phi)\right),$$
(4)

where $M_p = (8\pi G)^{-\frac{1}{2}}$ is the reduced Planck scale, $V(\phi)$ is the potential of inflaton field ϕ and the prime denotes the derivative with respective to ϕ . The inflaton field slowly rolls down its potential if $\epsilon \ll 1$ and $|\eta| \ll 1$, where

$$\epsilon \equiv \frac{M_p^2}{2} \left(\frac{V'}{V}\right)^2, \quad \eta \equiv M_p^2 \frac{V''}{V}.$$
(5)

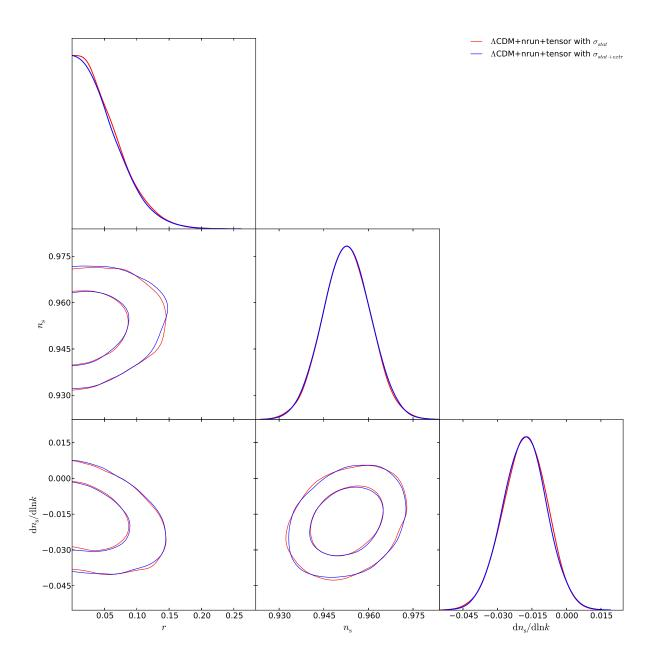


Figure 2: The marginalized contour plot and the likelihood distributions of r, n_s and $dn_s/d\ln k$ in the base Λ CDM+nrun+tensor cosmology.

The parameters of the scalar and tensor power spectra are evaluated at the value of ϕ when the perturbation mode k exits the horizon during inflation, namely k = aH. The e-folding number before the end of inflation at which the pivot scale k_p crosses the horizon is roughly related to the value of ϕ by

$$N \simeq \frac{1}{M_p^2} \int_{\phi_{\text{end}}}^{\phi_N} \frac{V}{V'} d\phi.$$
(6)

Usually the e-folding number before the end of inflation corresponding to the pivot scale is taken between 50 and 60 [19]. The amplitudes of the scalar and tensor power spectra are given by

$$P_s = \frac{V}{24\pi^2 M_p^4 \epsilon},\tag{7}$$

$$P_t = \frac{2V}{3\pi^2 M_p^4}.$$
(8)

Therefore the tensor-to-scalar ratio, the spectral index and its running of scalar power spectral index and the spectral index of tensor power spectrum are

$$r = 16\epsilon, \tag{9}$$

$$n_s = 1 - 6\epsilon + 2\eta, \tag{10}$$

$$\frac{dn_s}{d\ln k} = -24\epsilon^2 + 16\epsilon\eta - 2\xi, \tag{11}$$

$$n_t = -2\epsilon, \tag{12}$$

where

$$\xi \equiv M_p^4 \frac{V'V'''}{V^2}.\tag{13}$$

See the appendix of [20] for more accurate formula. From the above formula, there is a consistency relation for the canonical single-field slow-roll inflation model, i.e.

$$n_t = -r/8. \tag{14}$$

Here we will consider several typical inflation models and compare them to the constraints obtained in the previous section. See Fig. 3. From this figure, the inflation model with a concave potential is preferred at around 95% confidence level.

Power law potential and chaotic inflation model [21]. The inflation model with power law potential $V(\phi) \sim \phi^n$ is the simplest class of inflation models, and is the prototype of chaotic inflation model. ⁵ In string theory, a general mechanism for chaotic inflation was proposed to be driven by monodromy axion field. For example, n = 2/3, 2/5 in [23], n = 1 in [24], and higher power can be obtained in [25, 26]. In general, the model with potential $V(\phi) \sim \phi^n$ predicts

$$r = \frac{4n}{N},\tag{15}$$

$$n_s = 1 - \frac{n+2}{2N}.$$
 (16)

⁵Thank A. Linde for clarifying this point to us. See more discussion about chaotic inflation in [22].

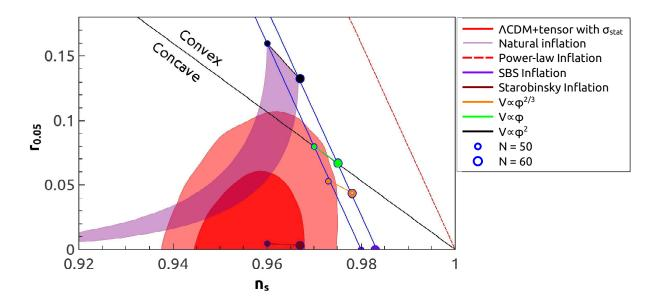


Figure 3: Comparing the typical inflation models with the observational constraints.

From Fig. 3, we see that $m^2 \phi^2/2$ chaotic inflation model is disfavored at more than 2σ level, and almost all of the inflation models with a single monomial potential are marginally disfavored at around 2σ level.

Natural inflation model [27, 28]. In this model, the effective one-dimensional potential is given by

$$V(\phi) = m^2 f^2 \left(1 + \cos\frac{\phi}{f} \right),\tag{17}$$

where f is the so-called decay constant. This inflation model predicts

$$n_s = 1 - \frac{1}{(f/M_p)^2} \frac{3 + \cos \theta_N}{1 - \cos \theta_N},$$
(18)

$$r = \frac{8}{(f/M_p)^2} \frac{1 + \cos\theta_N}{1 - \cos\theta_N},\tag{19}$$

where

$$\cos\frac{\theta_N}{2} = \exp\left(-\frac{N}{2(f/M_p)^2}\right).$$
(20)

In the limit of $f/M_p \gg 1$, $\theta_N \simeq \sqrt{4N}M_p/f$, and hence r = 8/N and $n_s = 1 - 2/N$ which are the same as those in the chaotic inflation model with potential $V(\phi) = \frac{1}{2}m^2\phi^2$. Compared to the observational data, Natural inflation is still compatible with the data. See shaded purple region in Fig. 3. Power-law inflation model [29]. The inflaton potential takes the form

$$V(\phi) = V_0 \exp\left(-\sqrt{\frac{2}{p}}\frac{\phi}{M_p}\right).$$
(21)

The tensor-to-scalar ratio and the scalar spectral index in the power-law inflation model are given by

$$r = \frac{16}{p},\tag{22}$$

$$n_s = 1 - \frac{2}{p}, \tag{23}$$

and then $r = 8(1 - n_s)$. The prediction of power-law inflation model is illustrated as the red dashed line in Fig. 3 which is disfavored at more than 2σ level.

Starobinsky inflation model [30]. In this model, the inflationary expansion of the universe is driven by the higher derivative term and its action is

$$S = \frac{1}{16\pi G} \int d^4x \sqrt{-g} \left(R + \frac{R^2}{6M^2} \right),$$
 (24)

where M is an energy scale. The predictions of Starobinsky inflation model are

$$r = \frac{12}{N^2},\tag{25}$$

$$n_s = 1 - \frac{2}{N}, \tag{26}$$

in [31, 32]. From the viewpoint of fundamental theory, the higher-power terms are also expected, and the predictions are given in [33]. Fig. 3 indicates that this model can fit the data quite well.

Spontaneously broken SUSY (SBS) inflation model [34]. The potential of inflaton field in SBS inflation model is given by

$$V(\phi) = V_0 \left(1 + c \ln \frac{\phi}{Q} \right), \tag{27}$$

where V_0 is dominant and $c \ll 1$. This model predicts

$$r \simeq 0,$$
 (28)

$$n_s = 1 - \frac{1}{N}.$$
(29)

Since a large scalar spectral index is predicted in SBS inflation model, it is disfavored at more than 2σ level.

4 Discussion

In this paper we take into account the Planck HFI 353 GHz polarization data and work out the constraint on the tensor-to-scalar ratio by combining with BICEP2 BB, Planck TT and WMAP Polarization datasets. We do not find any evidence for the primordial gravitational waves, and the upper limits of the tensor-to-scalar ratio are given by r <0.083 (95%) C.L. in the base Λ CDM+tensor model, and r < 0.116 (95%) C.L. in the base Λ CDM+nrun+tensor model. Our results are tighter than those from Planck TT+WMAP Polarization [17]. But there is still a room for the detectable signal of gravity wave in the near future.

Comparing the inflation models with the observational constraints obtained in this paper, we find that the Starobinsky inflation model gives a nice fit, but the inflation model with a single monomial potential is marginally disfavored at around 95% C.L.. Especially, the $m^2\phi^2/2$ inflation model is disfavored at more than 2σ level, as well as the SBS inflation model and the power-law inflation model. The natural inflation model is still compatible with the data. The inflation model with a concave potential is preferred at around 95% C.L..

Given the uncertainties in the amplitude of Planck dust polarization, we cannot determine whether the B-mode polarization reported by BICEP2 stems from the primordial gravitational waves or the polarized dust. A cross-correlation between BICEP2 and Planck datasets might be able to reduce the uncertainties in the amplitude of Planck dust polarization and then improve the constraint on the tensor-to-scalar ratio. Thus we believe that a careful joint analysis of BICEP2 and Planck data, in particular masking, filtering and color corrections, is still needed in the near future. We hope that it will be done soon.

Acknowledgments

We acknowledge the use of Planck Legacy Archive, ITP and Lenovo Shenteng 7000 supercomputer in the Supercomputing Center of CAS for providing computing resources. This work is supported by the project of Knowledge Innovation Program of Chinese Academy of Science and grants from NSFC (grant NO. 11322545 and 11335012).

References

- [1] A. H. Guth, Phys. Rev. D 23, 347 (1981).
- [2] A. D. Linde, Phys. Lett. B **108**, 389 (1982).
- [3] A. Albrecht and P. J. Steinhardt, Phys. Rev. Lett. 48, 1220 (1982).
- [4] L. P. Grishchuk, Sov. Phys. JETP 40, 409 (1975) [Zh. Eksp. Teor. Fiz. 67, 825 (1974)].
- [5] A. A. Starobinsky, JETP Lett. 30, 682 (1979) [Pisma Zh. Eksp. Teor. Fiz. 30, 719 (1979)].
- [6] V. A. Rubakov, M. V. Sazhin, A. V. Veryaskin, Phys. Lett. B 115, 189(1982).
- [7] R. Crittenden, J. R. Bond, R. L. Davis, G. Efstathiou and P. J. Steinhardt, Phys. Rev. Lett. 71, 324 (1993) [astro-ph/9303014].
- [8] M. Kamionkowski, A. Kosowsky and A. Stebbins, Phys. Rev. Lett. 78, 2058 (1997)
 [astro-ph/9609132].
- [9] M. Kamionkowski, A. Kosowsky and A. Stebbins, Phys. Rev. D 55, 7368 (1997) [astro-ph/9611125].
- [10] W. Hu, U. Seljak, M. J. White and M. Zaldarriaga, Phys. Rev. D 57, 3290 (1998) [astro-ph/9709066].
- [11] P. A. R. Ade *et al.* [BICEP2 Collaboration], Phys. Rev. Lett. **112**, 241101 (2014)
 [arXiv:1403.3985 [astro-ph.CO]].
- [12] M. J. Mortonson and U. Seljak, arXiv:1405.5857 [astro-ph.CO].
- [13] R. Flauger, J. C. Hill and D. N. Spergel, JCAP 1408, 039 (2014) [arXiv:1405.7351 [astro-ph.CO]].
- [14] W. N. Colley and J. R. Gott, arXiv:1409.4491 [astro-ph.CO].
- [15] R. Adam *et al.* [Planck Collaboration], arXiv:1409.5738 [astro-ph.CO].
- [16] A. Lewis and S. Bridle, Phys. Rev. D 66, 103511 (2002) [astro-ph/0205436].
- [17] P. A. R. Ade *et al.* [Planck Collaboration], Astron. Astrophys. (2014) [arXiv:1303.5076 [astro-ph.CO]].
- [18] G. Hinshaw *et al.* [WMAP Collaboration], Astrophys. J. Suppl. **208**, 19 (2013) [arXiv:1212.5226 [astro-ph.CO]].

- [19] A. R. Liddle and S. M. Leach, Phys. Rev. D 68, 103503 (2003) [astro-ph/0305263].
- [20] Q. G. Huang, arXiv:1407.4639 [astro-ph.CO].
- [21] A. D. Linde, Phys. Lett. B **129**, 177 (1983).
- [22] R. Kallosh, A. Linde and A. Westphal, Phys. Rev. D 90, 023534 (2014) [arXiv:1405.0270 [hep-th]].
- [23] E. Silverstein and A. Westphal, Phys. Rev. D 78, 106003 (2008) [arXiv:0803.3085 [hep-th]].
- [24] L. McAllister, E. Silverstein and A. Westphal, Phys. Rev. D 82, 046003 (2010) [arXiv:0808.0706 [hep-th]].
- [25] F. Marchesano, G. Shiu and A. M. Uranga, arXiv:1404.3040 [hep-th].
- [26] L. McAllister, E. Silverstein, A. Westphal and T. Wrase, arXiv:1405.3652 [hep-th].
- [27] K. Freese, J. A. Frieman and A. V. Olinto, Phys. Rev. Lett. 65, 3233 (1990).
- [28] F. C. Adams, J. R. Bond, K. Freese, J. A. Frieman and A. V. Olinto, Phys. Rev. D 47, 426 (1993) [hep-ph/9207245].
- [29] F. Lucchin and S. Matarrese, Phys. Rev. D 32, 1316 (1985).
- [30] A. A. Starobinsky, Phys. Lett. B **91**, 99 (1980).
- [31] V. F. Mukhanov and G. V. Chibisov, JETP Lett. 33, 532 (1981) [Pisma Zh. Eksp. Teor. Fiz. 33, 549 (1981)].
- [32] A. A. Starobinsky, Sov. Astron. Lett. 9, 302 (1983).
- [33] Q. G. Huang, JCAP **1402**, 035 (2014) [arXiv:1309.3514 [hep-th]].
- [34] G. R. Dvali, Q. Shafi and R. K. Schaefer, Phys. Rev. Lett. **73**, 1886 (1994) [hep-ph/9406319]; E. J. Copeland, A. R. Liddle, D. H. Lyth, E. D. Stewart and D. Wands, Phys. Rev. D **49**, 6410 (1994); P. Binetruy and G. R. Dvali, Phys. Lett. B **388**, 241 (1996) [hep-ph/9606342]; E. D. Stewart, Phys. Rev. D **51**, 6847 (1995) [hep-ph/9405389]; D. H. Lyth and A. Riotto, Phys. Rept. **314**, 1 (1999) [hep-ph/9807278].