arXiv:1409.5770v2 [cond-mat.str-el] 19 Oct 2014

Intrinsic arrested nanoscale phase separation near a topological Lifshitz transition in strongly correlated two-band metals

Antonio Bianconi,^{1,2} Nicola Poccia,^{1,3} A. O. Sboychakov,⁴ A. L. Rakhmanov,^{4,5,6} and K. I. Kugel⁴

¹RICMASS - Rome International Center for Materials Science Superstripes, via dei Sabelli 119A, 00185 Rome, Italy

²Institute of Crystallography, CNR, via Salaria Km 29.300, 00015 Monterotondo, Rome, Italy

³MESA + Institute for Nanotechnology, University of Twente, P.O. Box 217, 7500AE Enschede, Netherlands

⁴Institute for Theoretical and Applied Electrodynamics,

Russian Academy of Sciences, Izhorskaya Str. 13, Moscow, 125412 Russia

⁵Moscow Institute of Physics and Technology (State University),

Institutskii Lane 9, Dolgoprudnyi, Moscow Region, 141700 Russia

⁶All-Russia Research Institute of Automatics, Moscow, 127055 Russia

(Dated: June 4, 2018)

The arrested nanoscale phase separation in a two-band Hubbard model for strongly correlated charge carriers is shown to occur in a particular range in vicinity of the topological Lifshitz transition, where the Fermi energy crosses the bottom of the narrow band and a new sheet of the Fermi surface related to the charge carriers of the second band comes into play. We determine the phase separation diagram of this two-band Hubbard model as a function of two variables, the charge carrier density and the energy shift between the chemical potential and the bottom of the second band. In this phase diagram, we first determine a line of quantum critical points for the Lifshitz transition and find criteria for the electronic phase separation resulting in an inhomogeneous charge distribution. Finally, we identify the critical point in presence of a variable long-range Coulomb interaction where the scale invariance of the coexisting phases with different charge densities appears. We argue that this point is relevant for the regime of scale invariance of the nanoscale phase separation in cuprates like it was first observed in La₂CuO_{4.1}.

PACS numbers: 74.72.-h, 71.27.+a, 64.75.Jk

I. INTRODUCTION

The mechanism driving the emergence of a quantum macroscopic order that is able to resist to the decoherence effect of high temperatures remains a major topic of research in condensed matter. The realization of this macroscopic quantum phase in doped cuprates close to the Mott insulator regime has stimulated a large amount of investigations on the physics of strongly correlated metals. Most of theoretical papers treated models of a homogeneous system made of a single electronic band (or models of multiple hybridized bands reduced to a single effective band), with a large Hubbard repulsion. There is a growing agreement that the solution of the problem of high- T_c superconductivity requires the correct description of the normal state where spin, charge, orbital, and lattice degrees of freedoms compete, with the formation of nanoscale puddles of spin density wave stripes, puddles of charge density wave stripes, and/or puddles of ordered mobile oxygen interstitials.

A lot of researchers feel very strongly that the minimum model to capture the essential physics of hightemperature superconductors needs to take into account both the presence of "two electronic components with different orbital symmetry" ^{1–9}, and a "nanoscale phase separation" ^{10–18} involving also the spatial segregation of the charge density, the orbital symmetry, and the lattice local symmetry^{22–34}. Therefore, a multiband model is needed to describe the functional superconducting phase emerging in a complex system with multiple electronic components.^{35–40} The effects of strong correlations in multiband systems were actively treated using the Hubbard model.^{41–48} A particular interesting feature of the multiband Hubbard model is that it predicts the emergence of phase separation.^{48–51}

In 1994 a topological Lifshitz transition^{52–54} was first proposed to appear around 1/8 doping in cuprates^{55–57} and a theory for high- T_c superconductivity based on the shape resonances between a BCS-like superconducting gap and a second gap in the BEC-BCS crossover regime in the new appearing band was formulated.^{58–62} There is now compelling experimental evidence that the high temperature superconductivity emerges in the proximity to a topological Lifshitz transition.^{63–70}

Here we provide a theoretical model for the phase diagram region where the nanoscale phase separation emergences in a two-band scenario of two strongly correlated electronic fluids in the proximity of a topological Lifshitz transition (so called 2.5 order transition). This simple model captures the key physics of the anomalous normal phase in cuprates exhibiting the phase separation as a function of charge density and the energy splitting between the two bands. This provides an additional insight into specific features of superconducting phases in different cuprate families, i.e., the new 3D phase diagram where the critical temperature depends on the doping and misfit strain between the active atomic layers and the spacer layers.^{25,71–73} There exists an evidence of two types of phase separation in cuprates (a) the phase separation in the underdoped regime, near the

Mott phase, between a hole-poor antiferromagnetic phase and a metallic hole-rich phase and (b) the phase separation between two metallic phases, namely, between a hole-poor phase with doping close to 1/8 and a hole-rich phase with doping close to 1/4. The cuprates at optimum doping present the second type of phase separation as we have proposed before.^{74,75} Recently it has been found that some cuprate systems like $La_2CuO_{4,1}$ show scale invariance of the distribution of oxygen interstitials that suggests a scale invariant phase separation typical of a system near the critical point. Therefore, it is possible that the criticality in La_2CuO_{4+y} results from a quantum critical point.²⁸ We discuss the phase diagram of a twoband system as a function of two variables: the charge density and the energy shift between the two bands. In this phase diagram, we first determine a line of quantum critical points for a Lifshitz transition of the type "appearing of a spot" of a new sheet of the Fermi surface when one more band comes into play. Second, we identify the electronic phase separation for two strongly correlated bands in the proximity of the line of Lifshitz transition. Finally, we identify the critical point, where the phase invariance in the coexistence of the two phases appears. This last point is proposed to be a possible explanation for the regime of scale invariance in nanoscale phase separation in high- T_c superconductors.³²

II. THE MODEL

The existence of the two types of the strongly correlated charge carriers in cuprates can be described in terms of the two-band Hubbard model. The Hamiltonian of such a system can be written as^{51}

$$H = -\sum_{\langle \mathbf{nm} \rangle \alpha, \sigma} t_{\alpha} a^{\dagger}_{\mathbf{n}\alpha\sigma} a_{\mathbf{m}\alpha\sigma} - \Delta E \sum_{\mathbf{n}\sigma} n_{\mathbf{n}b\sigma} - E_F \sum_{\mathbf{n}\alpha,\sigma} n_{\mathbf{n}\alpha\sigma} + \frac{1}{2} \sum_{\mathbf{n}\alpha,\sigma} U^{\alpha} n_{\mathbf{n}\alpha\sigma} n_{\mathbf{n}\alpha\bar{\sigma}} + \frac{U'}{2} \sum_{\mathbf{n}\alpha,\sigma\sigma'} n_{\mathbf{n}\alpha\sigma} n_{\mathbf{n}\bar{\alpha}\sigma'}.$$
 (1)

Here, $a^{\dagger}_{\mathbf{n}\alpha\sigma}$ and $a_{\mathbf{n}\alpha\sigma}$ are the creation and annihilation operators for electrons corresponding to bands $\alpha = \{a, b\}$ at site **n** with spin projection σ , and $n_{\mathbf{n}\alpha\sigma} = a^{\dagger}_{\mathbf{n}\alpha\sigma}a_{\mathbf{n}\alpha\sigma}$. The symbol $\langle \dots \rangle$ denotes the summation over the nearestneighbor sites. The first term in the right-hand side of Eq. (1) corresponds to the kinetic energy of the conduction electrons in bands a and b with the hopping integrals $t_a > t_b$. In our model, we ignore the interband hopping. The second term describes the shift ΔE of the center of band b with respect to the center of band a ($\Delta E > 0$ if the center of band b is below the center of band a). The last two terms describe the on-site Coulomb repulsion of two electrons either in the same state (with the Coulomb energy U^{α}) or in the different states (U'). The bar above α or σ denotes not α or not σ , respectively. The assumption of the strong electron correlations means that the Coulomb interaction is large, that is, U^{α} , $U' \gg t_{\alpha}$, ΔE .

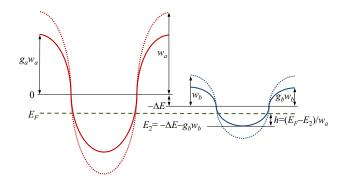


Figure 1: Schematics of the band structure of Hamiltonian (1). There is a wide (a) and a narrow (b) correlated (lower Hubbard) bands shown by the solid cosine-like curves. The half-widths of these bands are $\bar{w}_{\alpha} = g_{\alpha}w_{\alpha}$ ($\alpha = a, b$), where $w_{\alpha} = zt_{\alpha}$ are half-widths of the bare (non-correlated) bands shown by the dotted cosine curves, and g_{α} are given by Eq. (4). The center of the wide band is chosen as zero energy. The center of the narrow band is shifted by the value $-\Delta E$. The Lifshitz parameter h is defined as the position of the Fermi level E_F relative to the bottom of the narrow band E_2 (in units of w_a).

The total number n of electrons per site is a sum of electrons in the a and b states, $n = n_a + n_b$, and E_F is the Fermi energy potential. Below, we consider the case $n \leq 1$ relevant to cuprates. The model Eq. (1) predicts a tendency to the phase separation in a certain range of parameters, in particular, in the case when the hopping integrals for a and b bands differ significantly $(t_a > t_b)^{51,76}$. This tendency results from the effect of strong correlations giving rise to dependence of the width of one band on the filling of another band. In the absence of the electron correlations $(n \ll 1)$, the half-width $w_a = zt_a$ of a band is larger than $w_b = zt_b$ (z is the number of the nearest neighbors of the copper ion). Due to the electron correlations, the relative width of a and b bands can vary significantly⁵¹. The schematic band structure and all notation are presented in Fig. 1.

Following Ref. 51,74 we considered the limit of strong correlations and introduce the one-particle Green's function,

$$G_{\alpha\sigma}(\mathbf{n} - \mathbf{n}_0, t - t_0) = -i \langle \hat{T} a_{\mathbf{n}\alpha\sigma}(t) a^{\dagger}_{\mathbf{n}_0\alpha\sigma}(t_0) \rangle, \quad (2)$$

where \hat{T} is the time-ordering operator. The equations of motion for the one-particle Green's function with the Hamiltonian Eq. (1) include the two-particle Green's functions. However, in the limit of strong onsite Coulomb repulsion, the presence of two electrons at the same site is unfavorable, and the two-particle Green's function is of the order of 1/U, where $U \sim U_{\alpha}, U'$. In turn, the equation of motion for the two-particle Green's functions includes the three-particle terms, which are of the order of $1/U^2$ and so on. We use for the two-particle Green's functions the Hubbard I approximation and neglect the terms of the order of $1/U^2$. In so doing, we get a closed system for the one- and two-particle Green's functions^{51,74}. This system is solved in a standard manner by passing from the space-time (\mathbf{r}, t) to the momentumfrequency (\mathbf{k}, ω) representation. In the case of superconductors the number of electrons per site $n \leq 1$. The upper Hubbard sub-bands are empty, and we can proceed to the limit $U^{\alpha}, U' \to \infty$. In this case, the one-particle Green's function is independent of U and can be written in the form^{51,74}

$$G_{\alpha\sigma}(\mathbf{k},\omega) = \frac{g_{\alpha\sigma}}{\omega + E_F + \Delta E^{\alpha} - g_{\alpha\sigma} w_{\alpha} \zeta(\mathbf{k})}, \quad (3)$$

where $\Delta E^a = 0$, $\Delta E^b = \Delta E$,

$$g_{\alpha\sigma} = 1 - \sum_{\sigma'} n_{\bar{\alpha}\sigma'} - n_{\alpha\bar{\sigma}}, \qquad (4)$$

 $n_{\alpha\sigma} = \langle n_{\mathbf{n}\alpha\sigma} \rangle$ is the average number of electrons per site in the state (α, σ) , and $\zeta(\mathbf{k})$ is the spectral function depending on the lattice symmetry. In the main approximation in 1/U, the magnetic ordering does not appear and we can assume that $n_{\alpha\uparrow} = n_{\alpha\downarrow} = n_{\alpha}/2$ and $g_{\alpha\uparrow} =$ $g_{\alpha\downarrow} \equiv g_{\alpha}$. For simplicity and for more direct comparison with the results of Ref. 51, we use here the dispersion law corresponding to the tight-binding band in the simple cubic lattice, $\zeta(\mathbf{k}) = -\left[\cos\left(k^{1}d\right) + \cos\left(k^{2}d\right)\cos\left(k^{3}d\right)\right]/3$, where d is the lattice parameter. We checked that the qualitative results do not significantly affected by the specific choice of the dispersion law. However, for a more detailed comparison of the model predictions with the actual experimental data, it is necessary to use realistic electronic characteristics. This work is now in progress.

It follows from Eqs. (3) and (4) that the filling of band *a* depends on the filling of band *b* and *vice versa*. Really, using the expression for the density of states $\rho_{\alpha}(E) = -\pi^{-1} \text{Im} \int G_{\alpha}(\mathbf{k}, E + i0) d^3 \mathbf{k} / (2\pi)^3$, we get the expression for the numbers of electrons in bands *a* and *b*

$$n_{\alpha} = 2g_{\alpha}n_0 \left(\frac{E_F + \Delta E^{\alpha}}{g_{\alpha}w_{\alpha}}\right),\tag{5}$$

where 51,74

$$n_0(\mu') = \int_{-1}^{\mu'} dE' \rho_0(E'), \qquad (6)$$

and $\rho_0(E') = \int \delta[E' - \zeta(\mathbf{k})] d^3 \mathbf{k}/(2\pi)^3$ is the density of states for free electrons. The Fermi level, E_F , in Eq. (5) is found from the equality $n = n_a(E_F) + n_b(E_F)$.

In iron-based superconductors, as it was shown in Refs. 60,61,77, the region of high T_c appears in the neighborhood of the Lifshitz transition where the local Fermi surface spot disappears. The Lifshitz transition is a common feature of many types of superconductors and in its neighborhood the standard BCS approach is hardly applicable. The situation here bears a similarity with the BEC–BCS crossover widely studied in the physics of ultracold atomic systems. In the specific case of strongly correlated electron systems including two bands (two types of charge carriers), the shift of the chemical potential due to the relative shift of the bands and/or the variation of charge density implies the relevant renormalization of the effective width of both bands. This strongly nonlinear renormalization leads to the electronic phase separation. Since in the high- T_c superconductors an increase of the critical temperature occurs at a substantiable distance from the Lifshitz transition, it is tempting to associate the region of the phase separation with that corresponding to high values of the critical temperature. The experimental evidence suggests that the phase separation goes together with the high- T_c superconductivity. In this paper, we calculate the region of the phase separation as a function of the Lifshitz parameter.

III. RESULTS

Poles of the Green's function Eq. (3) give two energy bands of our model. The Lifshitz parameter $h = (E_F - E_F)$ $(E_2)/w_a$ determines how far is the position of the Fermi level E_F from the bottom E_2 of the narrow band b (see Fig. 1). For h > 0 the charge carriers of the *b* type exist in the system. At fixed doping level $\delta = 1 - n = 1 - n_a - n_b$, the occupation numbers, n_a and n_b depend on the value of h. The dependence of the filling of bands a and b on the Lifshitz parameter is non-trivial for strongly correlated bands because the widths of these bands, in turn, depend on the fillings n_a and n_b . We calculate the dependence of n_a and n_b on the Lifshitz parameter h according to the approach developed in Refs. 50,51. The obtained curves for three different doping levels δ are shown in Fig. 2. These dependences are qualitatively similar. Electrons appear in band b if h > 0. Simultaneously, the number of electrons in the a band starts to decrease and it goes to zero at some critical value of the Lifshitz parameter.

We postulated that the ground state of the system is homogeneous when obtaining the above results. The analysis performed in Refs. 50,51 shows, however, that this is not so in general case. Indeed, the energy of the system in the homogeneous state, $E_{\rm hom}$, is the sum of electron energies in all filled bands. We can write $E_{\rm hom}$ in the form⁷⁴

$$E_{\text{hom}} = 2\sum_{\alpha} g_{\alpha}^2 w_{\alpha} \varepsilon_0 \left(\frac{E_F + \Delta E^{\alpha}}{g_{\alpha} w_{\alpha}} \right),$$

$$\varepsilon_0(\mu') = \int_{-1}^{\mu'} dE' E' \rho_0(E').$$
(7)

The analysis of these equations reveals that within a certain n range the system compressibility is negative, $\partial^2 E_{\rm hom} \partial n^2 < 0$,⁷⁴ which means a possibility for the charge carriers to form two phases with different electron concentrations.

The electronic phase separation occurs in a wide range of model parameters and doping levels. At fixed doping, the phase-separated state is the ground state of the

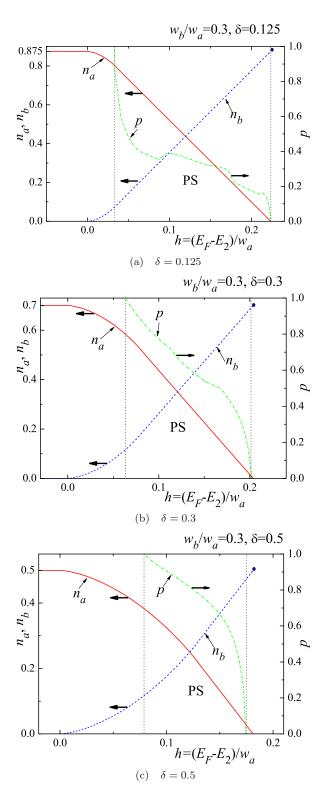


Figure 2: Evolution of the occupation numbers n_a and n_b of the bands a and b at different doping levels $\delta = 1 - n$ in the absence of phase separation. The region of phase separation lies between two vertical dotted lines. There we have two phases: P_a , including mostly a charge carriers and P_b with dominant b carriers. The content of different types of carriers in P_a and P_b is given by the intersections of n_a and n_b curves with left and right dashed vertical curves, respectively. The change in the volume fraction p of phase P_a in the phase separation region is shown by the (green) dot-dashed line. An irregular shape of the p(h) (green) curve in panel (a) is due to small difference between the energies of the homogeneous and the phase separated state at low doping.

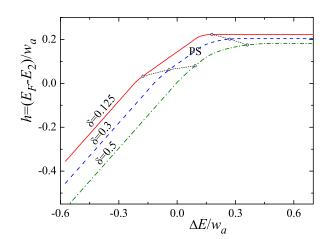


Figure 3: (Color online) Distance h between the Fermi level and the bottom of the upper narrow band (Lifshitz parameter) versus the shift ΔE between two bands at different doping $\delta = 1 - n$.

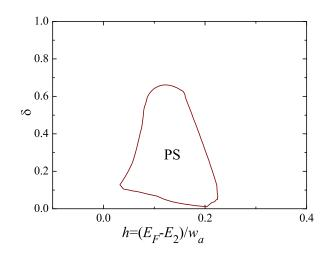


Figure 4: (Color online) The phase separation region for the ratio of the band widths $w_b/w_a = 0.3$.

system if the Lifshitz parameter lies within definite limits $h_1 < h < h_2$ (see vertical lines in Figs. 2a-c). The separated phases are P_a with total (a and b) electron concentration n_1 , and P_b having a different electron concentration n_2 . For the phase a (b) the electrons of a (b) type are dominant, that is, $n_a \gg n_b$ ($n_b \gg n_a$). The volume fraction p of the phase P_a , as well as concentrations n_1 and n_2 , can be found by the minimization of the system's energy, $E_{ps} = pE_{\rm hom}(n_1) + (1-p)E_{\rm hom}(n_2)$ with the condition $1 - \delta = pn_1 + (1-p)n_2$. The value of p decreases from p = 1 down to zero for h changing from h_1 to h_2 as shown in Fig. 2.

The Lifshitz parameter depends both on the doping δ (via the position of the Fermi level) and the energy shift between the centers of two bands ΔE . At fixed doping level, there is one-to-one correspondence between ΔE and h. Typical curves $h(\Delta E/w_a)$ are shown in Fig. 3 for different δ . The phase separation exists in the region

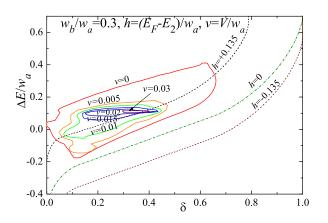


Figure 5: The phase separation region in the phase diagram of model Eq. (1) at the ratio of band widths $w_b/w_a = 0.3$. The charge neutrality breaking in the phase separated state substantially reduces this region. It shrinks with the growth of $v = V/w_a$, that is, with the growth of the long-range Coulomb interaction.

restricted by two black dotted curves. In Ref. 51, the phase diagram of the two-band Hubbard model (1) in the plane $(n,\Delta E)$ has been obtained in the limit of large U. Using these results and the relation between h and ΔE for different doping levels, we can rebuild this phase diagram in the plane (h,δ) . The result is shown in Fig. 4. The phase separation exists within the region restricted by the (red) solid contour.

The phase separation discussed above gives rise to the breaking of the local charge neutrality since the charge carrier concentration is different in different phases. Thus, we should take into account an additional electrostatic contribution in the free energy, E_C , which is governed by the long-range Coulomb interaction (this contribution has been neglected in the above discussion). This term in the Wigner–Seitz approximation was calculated in Refs. 51,74,78. If p < 0.5, it can be written as $E_C = V(n_1 - n_2)^2(R/d)^2u(p)$, where $u(p) = 2\pi p(2 - 2p^{1/3} + p)/5$, $V = e^2/\varepsilon d$ is the characteristic energy of the intersite Coulomb interaction, e is the elementary charge, ε is the long-range permittivity, and R is the radius of the spherical droplet of the phase P_a surrounded by the shell of the phase P_b . In the case p > 0.5, we should replace $n_1 \leftrightarrow n_2$ and $p \leftrightarrow 1 - p$.

The value of E_C decreases with decreasing a spatial scale of the inhomogeneous state. However, the smaller is the characteristic size of inhomogeneity, the higher is the energy of the phase interface E_S . We assumed above that the phase with lower volume fraction p forms spheres of the radius R located in the matrix of another phase. In this case, the energy of the phase interface E_S can be written as $E_S = 3p\sigma d/R$, where σ is the interface tension, which we calculate using the Balian–Bloch perturbative approach⁷⁹. Such calculations are described in detail in Ref. 51. Minimizing $E_{CS} = E_C + E_S$ with respect to R, we obtain the characteristic scale of the phase-separated state and get more realistic estimate for the free energy

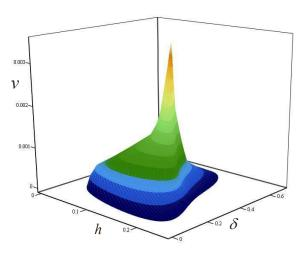


Figure 6: The three-dimensional phase diagram of model (1) generalizing the data presented in the previous figures.

of the inhomogeneous system^{49,78}. The optimized value of E_{CS} is given by the following relation⁵¹:

$$E_{CS} = \frac{3}{2} \left[18p^2 \sigma^2 (n_1 - n_2)^2 u(p) V \right]^{1/3} .$$
 (8)

As follows from this formula, the new contribution to the total free energy depends on the long-range Coulomb repulsion parameter as $E_{CS} \propto V^{1/3}$. The region of parameters, where the phase separation is favorable, shrinks with the increase of E_{CS} , that is, with the growth of the long-range Coulomb repulsion V and disappears if this value is above some threshold.

In other words, the long-range Coulomb interaction induces a shrinkage of the phase separation region together with the scale of the phase separation. Hence we can say that here we deal with the frustrated (or arrested) phase separation. Note that the term "frustrated phase separation" was first introduced by Emery and Kivelson⁸⁰ for strongly correlated electron systems and is rather widely used in this field (see, e.g. Refs. 49,81,82), whereas the synonym of this term, namely, "arrested phase separation" has been used long before but mainly in relation to colloidal solutions and gels (see, e.g. Refs. 83–85) and now it is used in a more general context.^{86,87} We believe that the word "arrested" is more adequate here and prefer to use it.

The phase separation region is shown in Fig. 5 in the plane $(\delta, \Delta E/w_a)$ for different values of $v = V/w_a$. The long-range Coulomb repulsion affects significantly the phase separation region (if $v > 10^{-3}$ for the chosen range of parameters). The area of the inhomogeneous state rapidly shrinks (if v > 0.005 in Fig. 5) and totally disappears if $v > v_c$ ($v_c \approx 0.03$ in Fig. 5). The values V/w in Fig. 5 are realistic for high- T_c cuprates.⁷⁵

The phase separation in the two-band model is possible only in the vicinity of the Lifshitz transition, that is, in definite range of parameter h. In Fig. 5 the lines of constant h are shown by dotted lines. The phase separation is evidently possible only if h > 0. In Fig. 6, the region of the phase separation is shown in three-dimensional phase diagram in the space (h, δ, v) . This figure summarizes the results of our calculations. The inhomogeneous state exists in a definite region of doping and Lifshitz parameter. This region decreases with the increase of the long-range Coulomb repulsion parameter $v = V/w_a$ and shrinks to zero if $v > v_c$. We can say that the shrinkage of the phase-separation region allow the charge carrier densities in the phase-separated state to be closer to the line of Lifshitz transition.

IV. DISCUSSION

Now the point is where high T_c occurs in a two-band scenario. The detailed discussion of this issue is given in Refs. 60 and 61. Let us move the bottom E_2 of the second band relative to the Fermi level and we shall deal with the following two regimes.

1. The system is boson-fermion regime with a low T_c , where a first "BCS condensate" resonates with a "BEC condensate", for the negative Lifshitz parameter, $-w_0/w_a < h < 0$, where $h = (E_F - E_2)/w_a$, w_0 is the cutoff energy for the pairing interaction, and w_a is the width of the first band.

2. At the "shape resonance" in an optimum regime, where a first "BCS condensate" in an electron-rich band resonates with a second "condensate at the BEC-BCS crossover" occurring for a positive values of h, the critical temperature starts increasing and attains maximum at h of the order of w_0/w_a .

Now the problem is that in this range of the tuning of the chemical potential, the phase separation also occurs. Moreover, in oxygen doped system we have identified, where the critical point for phase separation appears and it is quite near to the $w_0/w_a = h$ range. Therefore the distance in energy (h in our notation) of the critical point from the band edge could be a measure of the unknown energy cutoff for the pairing interaction in cuprates. These ideas are illustrated by the figures presented in the previous section. The undoped state of the cuprates corresponds to one electron per site (n = 1) in the model used in Ref. 51. The number of itinerant holes δ is related to n as $\delta = 1 - n$. In general, the relationship between n and δ could be more complicated⁷, however, for the present considerations such corrections are not of principal importance.

In conclusion, we can say that our simplified model provides a good illustration for general ideas that high- T_{c} superconductivity is an inherent feature of functional "heterostructures at atomic limit" made of atomic units, where four essential ingredients are well tuned. (1) Two or more electronic components give multiple Fermi surface spots with different symmetry so that (a) single electron interband hopping is forbidden while (b) interband exchange-like pair transfer is allowed. (2) The Fermi energy of one of the components is close to the band edge so the system is close to the 2.5 order Lifshitz (metal-tometal) transition. (3) The lattice and electronic structure show the complex granular "superstripes" matter: a nanoscale phase separation made of superconducting puddles coexisting with normal stripes with charge order (CDW) and/or magnetic puddles with spin order (SDW), which does not suppress but enhances the stability of the macroscopic quantum order. (4) Intragrain high- T_c superconductivity is controlled by the "shape resonances" between a first BCS condensate and a second condensate in the BEC-BCS crossover. Therefore, further essential details are needed to investigate in the scenario of multicondensates superconductivity in the regime of percolation superconductivity corresponding to establishing the long-range coherence in scale-free networks.^{13,14}

In this work, we have shown that the synthesis of a twoband strongly correlated "multi-condensate superconductor", where a first BCS condensate in a large Fermi surface coexists with a second condensate at the BEC-BCS crossover in a new appearing small Fermi surface (like in cuprates and iron-based superconductors)^{56–63} should also exhibit an intrinsic arrested nanoscale phase separation. In fact, this type of complex superconductivity appears in a two-band metal at a critical distance from the topological Lifshitz transition. Moreover, the control of long-range Coulomb interaction^{74,75}, determined by the screening in the different materials surrounding metal units, is a needed key parameter to bring the system to a self-similar phase^{32–34}, which will also promote^{13,14} the high- T_c superconductivity.

Acknowledgments

The work was supported by Superstripes Institute, Dutch FOM and NWO foundations, and Russian Foundation for Basic Research, project Nos. 12-02-00339 and 14-02-00276. N.P. acknowledges support from the Marie Curie Intra-European Fellowship.

- $^1\,$ Bednorz J G and Müller K A 1988Rev. Mod. Phys. 68 585
- ² Bianconi A, Castellano A, De Santis M, Rudolf P, Lagarde P, Flank A M and Marcelli A 1987 Solid State Commun.
 63 1009
- $^{3}\,$ Bianconi A, De Santis M, Di Cicco A, Flank A, Fontaine A,

Lagarde P, Katayama-Yoshida H, Kotani A and Marcelli A 1988 *Phys. Rev. B* **38** 7196

⁴ Bianconi A, Budnick J, Chamberland B, Clozza A, Dartyge E, Demazeau G, De Santis M, Flank A M, Fontaine A, Jegoudez J, Lagarde P, Lynds L L, Michel C, Otter F A, Tolentino H, Raveau B and Revcolevschi A 1988 Physica C 153-155 113

- ⁵ Bianconi A, De Santis M, Di Cicco A, Clozza A, Congiu Castellano A, Della Longa S, Gargano A, Delogu P, Dikonimos M T, Giorgi R, Flank A M, Fontaine A, Lagarde P and Marcelli A 1988 Physica C 153-155 115
- ⁶ Pellegrin E, Nücker, Fink J, Molodtsov S, Gutiérrez A, Navas E, Strebel O, Hu Z, Domke M, Kaindl G, Uchida S, Nakamura Y, Markl J, Klauda M, Saemann-Ischenko G, Krol A, Peng J, Li Z and Greene R 1993 Phys. Rev. B 47 3354
- $^7\,$ Gor'kov L P and Teitelbaum G B 2006 Phys. Rev. Lett. $97\,$ 247003
- Aruta C, Ghiringhelli G, Dallera C, Fracassi F, Medaglia P, Tebano A, Brookes N, Braicovich L, Balestrino G 2008 Phys. Rev. B 78 205120
- ⁹ Chen C C, Sentef M, Kung Y F, Jia C J, Thomale R, Moritz B, Kampf A P and Devereaux T P 2013. Phys. *Rev. B* 87 165144
- 10 Bianconi A 2013 Nature Phys.
 ${\bf 9}$ 536
- 11 de Mello E V L 2012 $Europhys.\ Lett.$ 98 57008.
- 12de Mello E V L and Kasal R B 2012 Physica C $\mathbf{472}$ 60
- 13 Bianconi G 2013 Europhys. Lett. 101 26003
- ¹⁴ Bianconi G 2012 Phys. Rev. E **85** 061113
- ¹⁵ Littlewood P 2011 Nature Mater. **10** 726
- ¹⁶ Müller K A 2007 J. Phys.: Condens. Matter **19** 251002
- 17Müller K A and Bussmann-Holder A, eds. 2005 Superconductivity in Complex Systems (Springer, Berlin / Heidelberg)
- 18Kresin V, Ovchinnikov Y and Wolf S 2006 Phys. Rep. 431 231
- 19Bianconi A and Missori M 1994 Solid State Commun. 91 287
- 20Bianconi A, Missori M, Ovanagi H, Yamaguchi H, Nishiara Y and Della Longa S 1995 Europhys. Lett. **31** 411
- 21Lanzara A, Saini N, Brunelli M, Valletta A and Bianconi A 1997 J. Supercond. Nov. Magn. 10 319
- 22Bianconi A, Saini N, Lanzara A, Missori M, Rossetti T, Oyanagi H, Yamaguchi H, Oka K and Ito T 1996 Phys. Rev. Lett. 76 3412
- 23Bianconi A, Di Castro D, Bianconi G, Pifferi A, Saini N L, Chou F C, Johnston D C, Colapietro M 2000 Physica C 341-348 1719
- 24 Bianconi A 2000 Int. J. Mod. Phys. B
 ${\bf 14}$ 3289
- Fratini M, Poccia N and Bianconi A 2008 J. Phys.: Conf. Ser. 108 012036
- 26Geballe T H and Marezio M 2009 Physica C 469 680
- 27Poccia N, Fratini M, Ricci A, Campi G, Barba L, Vittorini-Orgeas A, Bianconi G, Aeppli G and Bianconi A 2011 Nature Mater. 10 733
- 28Poccia N, Chorro M, Ricci A, Xu W, Marcelli A, Campi G and Bianconi A 2014 Appl. Phys. Lett. 104 221903
- 29Caivano R, Fratini M, Poccia N, Ricci A, Puri A, Ren Z-A, Dong X-L, Yang J, Lu W, Zhao Z-X, Barba L and Bianconi A 2009 Supercond. Sci. Techn. 22 014004
- 30 Ricci A, Poccia N, Campi G, Joseph B, Arrighetti G, Barba L, Reynolds M, Burghammer M, Takeya H, Mizuguchi Y, Takano Y, Colapietro M, Saini N L and Bianconi A 2011 Phys. Rev. B 84 060511
- ³¹ Bendele M, Barinov A, Joseph B, Innocenti D, Iadecola A, Bianconi A, Takeya H, Mizuguchi Y, Takano Y, Noji T, Hatakeda T, Koike Y, Horio M, Fujimori A, Ootsuki D, Mizokawa T and Saini N L 2014. Sci. Rep. 4 5592
- 32 Fratini M, Poccia N, Ricci A, Campi G, Burghammer M,

Aeppli G and Bianconi A 2010 Nature 466 841

- ³³ Poccia N, Ricci A, Campi G, Fratini M, Puri A, Di Gioacchino D, Marcelli A, Reynolds M, Burghammer M, Saini N L, Aeppli G and Bianconi A 2012 Proc. Natl. Acad. Sci. 109 15685
- 34 Ricci A, Poccia N, Campi G, Coneri F, Caporale A S, Innocenti D, Burghammer M, Zimmermann M and Bianconi A 2013 Sci. Rep. 3 2383
- 35 Hirsch J and Marsiglio F 1991 Phys. Rev. B ${\bf 43}$ 424
- 36 Kresin V and Wolf S 1992 Phys. Rev. B $\mathbf{46}$ 6458
- 37 Bussmann-Holder A, Genzel L, Simon A and Bishop A R 1993 Z. Phys. B 91 271; ibid. 92 149
- ³⁸ Konsin P, Kristoffel N and Örd T 1993 Ann. Phys. (Berlin) **505** 209
- $^{39}\,$ Golubov A A, Dolgov O V, Maksimov E G, Mazin I I and Shulga S V 1994 Physica C 235-240 2383
- 40Yamaji K, Shimoi Y and Yanagisawa T 1994 Physica C 235-240 2221
- 41Eskes H and Sawatzky G 1991 Phys. Rev. B 44 9656
- ⁴² Bang Y, Kotliar G, Raimondi R, Castellani C and Grilli M 1993 Phys. Rev. B 47 3323
- 43Wagner J, Hanke W and Scalapino D 1991 Phys. Rev. B **43** 10517
- 44Bulut N, Scalapino D and Scalettar R 1992 Phys Rev. B **45** 5577
- 45Yu R, Trinh K T, Moreo A, Daghofer M, Riera J A, Haas S and Dagotto E 2009 Phys. Rev. B 79 104510
- 46 Maier T 2012 J. Supercond. Nov. Magn. 25 1307
- 47Su S-Q, Summers M S and Maier T A 2012 APS March Meeting Abstracts B23.00005
- ⁴⁸ Grilli M, Raimondi R, Castellani C, Di Castro C and Kotliar G 1991 Phys. Rev. Lett. 67 259
- 49Lorenzana J, Castellani C and Di Castro C 2002 Europhys. Lett. 57 704
- 50 Kugel K I, Rakhmanov A L and Sboychakov A O 2005 Phys. Rev. Lett. 95 267210
- Sboychakov A O, Kugel K I and Rakhmanov A L 2007 Phys. Rev. B 76 195113
- 52Lifshitz I M 1960 Zh. Eksp. Teor. Fiz. 38 1569 [Sov. Phys. - JETP 11 1130]
- 53 Kaganov M I and Lifshitz I M 1960 $\mathit{Uspekhi}$ Fiz. Nauk $\mathbf{129}$ 487 [Sov. Phys. - Uspekhi 2 831]
- Novikov S P and Mal'tsev A Y 1998 Uspekhi Fiz. Nauk **168** 249 [*Phys. - Uspekhi* **41** 231]
- 55
- Bianconi A and Missori M 1994 J. Phys. I (France) 4 361 56
- Bianconi A 1994 Solid State Commun. 89 933 57
- Bianconi A 1994 Solid State Commun. 91 1
- 58Bianconi A, Valletta, A, Perali A and Saini N L 1997 Solid State Commun. 102 369
- 59Bianconi A 2005 J, Supercond. Nov. Magn 18 625
- 60 Innocenti D, Poccia N, Ricci A, Valletta A, Caprara S, Perali A and Bianconi A 2010 Phys. Rev. B 82 184528
- 61Innocenti D, Caprara S, Poccia N, Ricci A, Valletta A and Bianconi A 2011 Supercond. Sci. Techn. 24 015012
- 62 Perali A, Innocenti D, Valletta A and Bianconi A 2012 Supercond. Sci. Techn. 25 124002
- 63 Liu C, Palczewski A D, Dhaka R S, Kondo T, Fernandes R M, Mun E D, Hodovanets H, Thaler A N, Schmalian J, Bud'ko S L, Canfield P C and Kaminski A 2011 Phys. Rev. B 84 020509
- ⁶⁴ Borisenko S V, Zabolotnyy V B, Kordyuk A A, Evtushinsky D V, Kim T K, Morozov I V, Follath R and Büchner B 2012 Symmetry 4 2514
- ⁶⁵ Kordyuk A A 2012 Fiz. Niz. Temp. 38, 1119 [Low Temp.

Phys. (Kharkov) 38 888]

- ⁶⁶ Kordyuk A A, Zabolotnyy V B, Evtushinsky D V, Yaresko A N, Büchner B and Borisenko S V 2013 J. Supercond. Nov. Magn. 26 2837
- ⁶⁷ Ideta S, Yoshida T, Nishi I, Fujimori A, Kotani Y, Ono K, Nakashima Y, Yamaichi S, Sasagawa T, Nakajima M, Kihou K, Tomioka Y, Lee C, Iyo A, Eisaki H, Ito T, Uchida S and Arita R 2013 *Phys. Rev. Lett.* **110** 107007
- ⁶⁸ Ideta S, Yoshida T, Nakajima M, Malaeb W, Kito H, Eisaki H, Iyo A, Tomioka Y, Ito T, Kihou K, Lee C H, Kotani Y, Ono K, Mo S K, Hussain Z, Shen Z X, Harima H, Uchida S and Fujimori A 2014 Phys. Rev. B 89 195138
- ⁶⁹ Laliberté F, Chang J, Doiron-Leyraud N, Hassinger E, Daou R, Rondeau M, Ramshaw B J, Liang R, Bonn D A, Hardy W N, Pyon S, Takayama T, Takagi H, Sheikin I, Malone L, Proust C, Behnia K and Taillefer L 2011 Nature Commun. 2 432
- ⁷⁰ LeBoeuf D, Doiron-Leyraud N, Vignolle B, Sutherland M, Ramshaw B J, Levallois J, Daou R, Laliberté F, Cyr-Choinire O, Chang J, Jo Y J, Balicas L, Liang R, Bonn D A, Hardy W N, Proust C, Taillefer L, 2011 *Phys. Rev. B* 83 054506
- ⁷¹ Bianconi A, Saini N L, Agrestini S, Castro D D and Bianconi G 2000. Int. J. Mod. Phys. B 14 3342
- ⁷² Bianconi A, Agrestini S, Bianconi G, Di Castro D and Saini N L 2001 J. Alloys Comp. **317-318** 537
- ⁷³ Poccia N, Ricci A and Bianconi A 2010 Adv. Condens.

Matter Phys. 2010 261849

- ⁷⁴ Kugel K I, Rakhmanov A L, Sboychakov A O, Poccia N and Bianconi A 2008 Phys. Rev. B 78 165124
- ⁷⁵ Kugel K I, Rakhmanov A L, Sboychakov A O, Kusmartsev F V, Poccia N and Bianconi A 2009 Supercond. Sci. Techn. 22 014007
- 76 Sboychakov A O 2013 Physica B
 $\mathbf{417}$ 49
- ⁷⁷ Fernandes R M and Schmalian J 2010 Phys. Rev. B 82 014512
- ⁷⁸ Lorenzana J, Castellani C and Di Castro C 2001 Phys. Rev. B 64 235127
- 79 Balian R and Bloch C 1970 Ann. Phys. (N.Y.) $\mathbf{60}$ 401
- 80 Emery V J and Kivelson S A 1993 Physica C $\mathbf{209}$ 597
- ⁸¹ Jamei R, Kivelson S and Spivak B 2005 Phys. Rev. Lett. 94 056805
- ⁸² Ortix C, Lorenzana J and Di Castro C 2006 Phys. Rev. B 73 245117
- 83 Halperin A 1991 Macromolecules $\mathbf{24}$ 1418
- ⁸⁴ Foffi G, De Michele C, Sciortino F and Tartaglia P 2005 J. Chem. Phys. **122** 224903
- ⁸⁵ Zaccarelli E, Lu P J, Ciulla F, Weitz D A and Sciortino F 2008 J. Phys.: Condens. Matter 20 494242
- ⁸⁶ Poccia N, Campi G, Fratini M, Ricci A, Saini N L and Bianconi A 2011 Phys. Rev. B 84 100504
- ⁸⁷ Poccia N, Campi G, Ricci A, Caporale A S, Di Cola E, Hawkins T A and Bianconi A 2014 Sci. Rep. 4 05430