ON THE ROLE OF GRBS ON LIFE EXTINCTION IN THE UNIVERSE

TSVI PIRAN¹ AND RAUL JIMENEZ^{2,3}

Draft version November 18, 2021

ABSTRACT

As a copious source of gamma-rays, a nearby Galactic Gamma-Ray Burst (GRB) can be a threat to life. Using recent determinations of the rate of GRBs, their luminosity function and properties of their host galaxies, we estimate the probability that a life-threatening (lethal) GRB would take place. Amongst the different kinds of GRBs, long ones are most dangerous. There is a very good chance (but no certainty) that at least one lethal GRB took place during the past 5 Gyr close enough to Earth as to significantly damage life. There is a 50% chance that such a lethal GRB took place during the last 500 Myr causing one of the major mass extinction events. Assuming that a similar level of radiation would be lethal to life on other exoplanets hosting life, we explore the potential effects of GRBs to life elsewhere in the Galaxy and the Universe. We find that the probability of a lethal GRB is much larger in the inner Milky Way (95\% within a radius of 4 kpc from the galactic center), making it inhospitable to life. Only at the outskirts of the Milky Way, at more than 10 kpc from the galactic center, this probability drops below 50%. When considering the Universe as a whole, the safest environments for life (similar to the one on Earth) are the lowest density regions in the outskirts of large galaxies and life can exist in only $\approx 10\%$ of galaxies. Remarkably, a cosmological constant is essential for such systems to exist. Furthermore, because of both the higher GRB rate and galaxies being smaller, life as it exists on Earth could not take place at z > 0.5. Early life forms must have been much more resilient to radiation.

Subject headings: galaxies: evolution — galaxies: statistics — galaxies: stellar content — gamma-ray burst: general

1. INTRODUCTION

Gamma Ray bursts (GRBs), short and intense bursts of γ -rays, are the brightest explosions known. The copious flux of γ -ray photons with energies above 100keVfrom a galactic GRB could destroy the ozone layer making them potentially damaging to life on Earth. This has led to the suggestion⁴ (Thorsett 1995; Dar & De Rujula 2001; Scalo & Wheeler 2002; Melott et al. 2004; Thomas et al. 2005a,b) that events of massive life extinction were caused by galactic GRBs. This issue depends of course on the rate of galactic GRBs in the Earth neighborhood. Once it was realized that long GRBs are preferentially located at low-metallicity environments it was claimed (Stanek et al. 2006) that nearby Galactic GRB are rare and GRBs are unlikely to play any role in life extinction on Earth (see however, (Melott 2006) who claims that metallicity won't protect life on Earth from GRBs). Given the recent significant progress in quantifying the main ingredients that determine whether GRBs have any effect on Earth: their rate, luminosity function and dependence on metallicity it is therefore timely to re-asses this issue, extending the discussion to GRBs effects on life in the whole Milky Way and in the whole Universe.

GRBs are traditionally divided in two groups according to their duration: long (> 2s) GRBs (LGRBs) and short (< 2s) GRBs (sGRBs). This division follows to a

large extend⁵ the origin of these events. LGRBs are associated with the death of massive stars (see e.g. Woosley & Bloom 2006, for a review) while sGRBs have a different origin, most likely compact binary mergers (Eichler et al. 1989). Recently, it was realized that there is a third group characterized by low luminosity ($L \approx 10^{46-48}$ erg s^{-1}) and denoted llGRBs. These events are also associated with the death of massive stars, but they originate from a different physical mechanism (Bromberg et al. 2011). A fourth type of a related explosion - giant SGR flares might also relevant. Such a flare took place in the Milky Way on 27 Dec 2004, releasing $\approx 4 \times 10^{46}$ ergs (Palmer et al. 2005). This flare, that was sufficiently powerful to disturb the Earth magnetosphere, is the only known object outside the solar system to have a direct clear impact on Earth. Giant SGR flares are different phenomenon than GRBs but as their rates could be as high as once per thirty years in the Galaxy we explore their possible role as well.

Wanderman & Piran (2010) have recently reconstructed, in a model independent way, the rate of LGRBs as a function of redshift and their luminosity function. One of their most interesting findings is that the LGRB rate is not reproduced by the star formation rate of the global galaxy population. This discrepancy is statistically highly significant, particularly at low (< 3) redshifts, which is relevant here. This is, at first, surprising as there is ample evidence that long duration GRBs originate from the collapse of very massive stars and one would expect that LGRB follow the SFR. Jimenez &

¹ Racah Institute of Physics, The Hebrew University, Jerusalem 91904, Israel; tsvi.piran@huji.ac.il

³ ICREA & ICC, University of Barcelona, Marti i Franques 1, Barcelona 08024, Spain; raul.jimenez@icc.ub.edu

⁴ Institute for Applied Computational Science, Harvard University, MA 02138, USA.

⁴ See (Ruderman 1974) for an earlier discussion of nearby Supernovae as the cause of life extinction.

 $^{^5}$ We note in passing that some GRBs that are shorter than 2s do arise from collapsing massive stars Bromberg et al. (2013). However this is unimportant for this work.

Piran (2013) have shown that the LGRB rate and the galaxy derived SFR agree for a special class of galaxies: low mass (stellar mass $<10^{10}~M_{\odot})$ and low metallicity $(\leq 1/10 \text{ solar})$. This is, of course, done in a statistical sense and does not exclude that few outliers to this trend exist. But it is clear that the LGRB host population is a special subclass of the general galaxy population. These results are in agreement with earlier observations that indicate that LGRBs take place in dwarf (Natarajan et al. 1997), low metallicity (Fynbo et al. 2003) galaxies. They are also consistent with direct observations of LGRBs host metallicities (e.g. Savaglio 2013; Levesque 2014; Cucchiara et al. 2014) and with the findings of Fruchter et al. (2006) who have shown that the local SFR in the vicinity of LGRBs is much higher than expected if they simply follow the SFR (see also Svensson et al. 2010).

Short GRBs have very different host environments and they clearly arise from different progenitors (see e.g. Nakar 2007; Berger 2013, for reviews). They are significantly weaker than LGRBs and as such are observed to much shorter distances than LGRB. sGRBs are believed to originate in compact binary mergers (Eichler et al. 1989) but a direct proof for that is still lacking. As sGRBs are weaker, fewer GRBs have been observed than LGRBs. However their current overall rate is about five times larger than the rate of LGRBs. In the following we use a recent determination of the sGRBs global rate and luminosity function by Wanderman & Piran (2014), (see Cohen & Piran 1995; Ando 2004; Guetta & Piran 2005, 2006; Nakar et al. 2006; Guetta & Stella 2009; Coward et al. 2012; Siellez et al. 2013, for earlier work).

llGRBs are significantly weaker with energies of 10^{47-49} erg (as well as smoother and softer) than both LGRBs and sGRBs. Like LGRBs they are associated with the death of massive stars but they arise due to a different physical mechanism (Bromberg et al. 2011). While less than half a dozen llGRBs have been observed so far they are more numerous than both LGRBs or sGRBs (Soderberg et al. 2006). Because of their low luminosities they are observed only up to relatively short (but still cosmological) distances.

We use the very recent determination of GRB rates and luminosity function to estimate the flux of Galactic GRBs on Earth and compare it with the flux needed to destroy the ozone layer. Given that LGRBs are the most powerful and hence most dangerous, and given their dependence on metallicity we begin with an exposition of the Milky Way metallicity distribution. We continue estimating the life threatening effect of LGRBs, turning later, using the same formalism to sGRBs, llGRBs and giant SGR flares. We conclude summarizing the results and their implication to life extinction on Earth. We also explore the implications to life extinction on exoplanets elsewhere in the Milky Way and in the whole Universe.

2. THE MILKY WAY METALLICITY DISTRIBUTION

LGRB rate estimates derive the expected rates of LGRBs per unit volume per unit time. When translating this volumetric rates to event rate per galaxy and more specifically to the rate within the Milky Way, one has to consider the type of galaxies in which the events take place. Our earlier analysis (Jimenez & Piran 2013) shows that LGRB hosts are dwarf low metallicity galax-

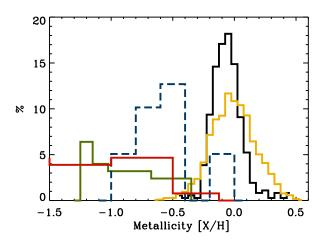


Figure 1. The percentage of stars as a function of metallicity in the Milky Way disk with ages $1 < \mathrm{Gyr} < 5$ (solid orange line) and with ages < 1 Gyr (solid black line) as obtained by Casagrande et al. (2011). The distribution of LGRBs metallicity as obtained by Jimenez & Piran (2013) from matching the RGB global rate to the global star formation rate of galaxies (solid green line) and that from direct metallicity determinations of LGRBs (dashed line) (Savaglio 2013) and Cucchiara et al. (2014) from DLA (solid red line). The overlap between the LGRB and Milky Way stars distributions is only at the few % level.

ies that are very different from the Milky Way. There are outliers and some LGRBs has been found in higher metallicity galaxies (Savaglio 2013; Levesque 2014).

Casagrande et al. (2011, and references therein) determine the ages and metallicities of stars in the Milky Way disk. Fig. 1 depicts the percentage distribution of stars in the Milky Way for ages < 1 Gyr (solid black line) and stars older than 1 Gyr but younger than 5 Gyr (solid orange line). Stars that are older than the Sun and that therefore trace the chemical conditions of the star forming gas at earlier epochs are not relevant for the question of life destruction on Earth. In the same plot we also show (solid green line) the percentage distribution of LGRB hosts derived from Jimenez & Piran (2013) using the mass metallicity relation from Panter et al. (2008). Note that due to the metallicity bias for the LGRB host galaxies, there is very little overlap with the distribution of stars in the Milky Way disk. In fact they only overlap at the 10% level.

Also shown in Fig. 1 are the distributions of LGRB hosts with direct metallicity determinations (dashed blue lines) as compiled by Savaglio (2013) and those of GRB hosts metallicities derived from Damped Lyman- α measurements (red line) as reported by Cucchiara et al. (2014). The percentage of overlap of direct hosts metallicities with those of stars in the Milky Way is 10%. We conclude that the metallicity bias will reduce the probability for LGRB within the last 5 Gyrs in the Milky Way by a percentage between 5% (from the metallicity determination by Jimenez & Piran (2013)) and 10% (from direct metallicity determinations (e.g. Savaglio 2013; Levesque 2014; Cucchiara et al. 2014), resulting in a reduction factor between 10 and 20 as compared to the volumetric rate of LGRBs. In what follows we will assume a conservative 10% value for a metallicity bias for LGRB above solar.

3. LIFE THREATENING GRBS IN THE MILKY WAY

Following Wanderman & Piran (2010, 2014) we write the current (z = 0) luminosity function as:

$$\phi(L) = n_0 \begin{cases} (L/L^*)^{-\hat{\alpha}} & L_{\min} < L < L^* \\ (L/L^*)^{-\hat{\beta}} & L^* < L < L_{\max}. \end{cases}$$
 (1)

The parameters of the luminosity functions⁶ are given in table 3 and the functions are shown in Fig. 2. This luminosity and rate are the isotropic equivalent (namely disregarding the poorly constrained beaming), which are the quantities needed for our estimates here. In the following we need the total energy and not the peak luminosity. A good but rough estimate is obtained by assuming a typical duration of 20s (1s) for LGRBs (sGRBs). Multiplying by the average (\sim half) of the peak flux we obtain $E_{LGRB}=10L$ and $E_{sGRB}=0.5L$. In what follows we adopt the cosmological volume occupied by a Milky Way type galaxy as 10^{-7} Gpc³ (see e.g. Panter et al. (2007) Fig. 3 where we use 6×10^{10} M $_{\odot}$ as the stellar mass of the Milky Way (McMillan 2011)).

Assuming that GRBs follow the stellar distribution, they are distributed in the exponential disk of the Milky Way with a radial density profile given by $\rho \propto \exp(-r/r_d)$, with $r_d = 2.15 \pm 0.14$ kpc (a number that, surprisingly, has only been accurately determined recently (Bovy & Rix 2013)). Using this density profile we calculate p[d,R], the fraction of the Galaxy within a distance d from a position R (see Fig. 2). The expected number of GRBs, with a fluence exceeding \mathcal{F} at a location at distance R from the Galactic center is:

$$\langle N \rangle = \int_{L_{min}}^{L_{max}} \phi(L) \ p[d(E, \mathcal{F}), R] \ dL.$$
 (2)

To estimate the effect of a GRB on life on Earth we need to know what the dangerous radiation doses are. Ruderman (1974), who considered at the time the effect of a nearby SNe on Earth, realized that the most damaging effect would be the depletion of the Earth protective Ozone layer for a period of months. This would happen via formation of stratospheric nitric oxide that destroys the Ozone. The Ozone depletion would lead to enhancement of UBV solar radiation that, in turn, would be harmful to life. Note that the UBV fluence on the surface of the ocean will destroy surface marine life (as described in detail in Thomas et al. 2005b) among them plankton, which will deprive (marine) life of their main nutrient. In 1995, after it was realized that GRBs are cosmological and their rate was estimated, Thorsett (1995) applied these ideas to Galactic GRBs. A decade later Thomas et al. (2005a,b) carried out the most extensive, to date, calculation of the effects of the gamma-ray flux on the Earth atmosphere. They find that a fluence of $10kJ/m^2$ will cause a depletion of -68% of the ozone layer on a time scale of a month. Fluences of $100kJ/m^2$ and $1000kJ/m^2$ will cause depletions of -91% and -98% respectively. One has to realize that these are average quantities. The exact amount of depletion depends on the direction of the GRB as well as on the season when the GRB takes place and may vary from one latitude to

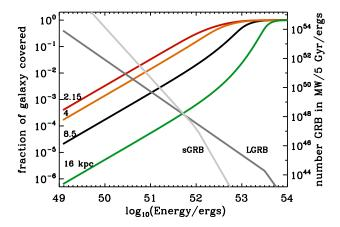


Figure 2. The fraction of stars in the Galaxy within a distance d form Earth for an exponential disc with scale-length of 2.15 kpc (left y-axis) as a function of energy of a life-extinction GRB for different locations of the life harbouring planet (2.15, 4, 8.5 and 16kpc). Also plotted (right y-axis) are the luminosity functions as a function of energy for LGRB and sGRB.

another. Following Thomas et al. (2005a,b) we estimate that a fluence of $10kJ/m^2$ will cause some damage to life, while $1000kJ/m^2$ will wipe out nearly the whole atmosphere causing a catastrophic life extinction event; we consider $\mathcal{F}=100kJ/m^2$ as our canonical life threatening fluence. We don't consider here other sources of damage, such as cosmic rays associated with the GRBs that could lead to enhanced radioactivity in the atmosphere (Dar & De Rujula 2001).

Integrating over the luminosity functions in eq. 2 we estimate $\langle N \rangle$, for both long and short GRBs. These values are listed in Table. 2. To estimate the significance of these numbers taking into account the errors in the luminosity function, burst duration and the Milky Way disk scale length, we carry out a Monte Carlo simulation of 1000 realizations for both long and short GRBs. We calculate the distribution of $\langle N \rangle$ and the overall probability of more than one life threatening GRB taking place within the last 5 Gyr, 1 Gyr and 500Myr.

Inspection of Fig. 2 reveals that the maximal danger arises from weak but not extremely weak events, namely those around $0.01L_*$. Lower luminosity bursts are more abundant but their covering fraction of the Galaxy is too small. Higher luminosity bursts can destroy life on a large fraction of the Galaxy but those are extremely rare. From the point of view of computational certainty these results are reassuring as the confidence in our determination of the rate of events around L_* is good. This is also important from another point of view. Spatially GRBs are concentrated within regions of the highest SFR (Fruchter et al. 2006; Svensson et al. 2010). The dominance of strong GRBs whose radius of influence is a few kpc implies that we can ignore this spatial inhomogeneity and the approximation that the distribution of LGRBs follow the distribution of matter in the galaxy holds.

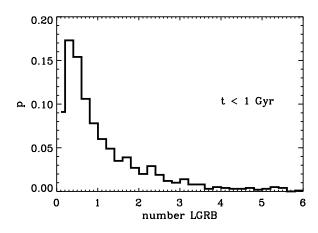
We find that the probability of a LGRB, in the past 5 Gyr, with fluence 100kJ/m^2 on Earth to be higher than 90% and in the last 0.5 Gyr this probability is 50%. It is somewhat surprising that this result (50% chance of a biospherically important event in a half Gyr) is so similar to the original calculation in Thorsett (1995). At lower

⁶ The luminosity function defined here, $\phi(L)$, is per dL/L*. As such it differs from that given in (Wanderman & Piran 2010, 2014) that is per $d\log_{10}(L)$. The power law indices are marked by $\hat{}$ to denote this difference. Clearly, $\hat{\alpha}=\alpha+1$ and $\hat{\beta}=\beta+1$.

Table 1

Parameters of the LGRBs and sGRBs luminosity functions from Wanderman & Piran (2010, 2014). Note that the upper and lower limits are not well determined but this is unimportant for our estimates here.

	n_0	$\hat{\alpha}$	β	L_*	L_{\min}	L_{max}
	$\mathrm{Gpc^{-3}yr^{-1}}$			${ m ergs~s^{-1}}$	${ m ergs~s^{-1}}$	${ m ergs~s^{-1}}$
LGRB	$0.15^{+0.7}_{-0.8}$	$1.2^{+0.2}_{-0.1}$	$2.4^{+0.3}_{-0.6}$	$10^{52.5\pm0.2}$	10^{49}	10^{54}
sGRB	$0.04^{+0.023}_{-0.019}$	1.9 ± 0.12	$3.0^{+1}_{-0.8}$	$10^{52.3\pm0.2}$	$5 imes 10^{49}$	10^{53}



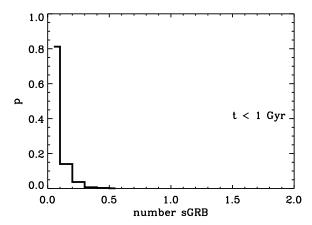


Figure 3. The probability distribution function, p, of the average number of lethal LGRBs (top panel) and sGRBs (bottom panel) that irradiated Earth in the past Gyr with enough flux to cause severe life extinction (100 kJ/m²). For LGRBs we show the case where we applied a 10% metallicity bias.

fluence, $10 \mathrm{kJ/m^2}$, these probabilities are higher than 99.8% (95%) for 5 Gyr (0.5 Gyr) and thus nearly certain. However, the chances of a truly catastrophic event with a fluence of $1000 \mathrm{kJ/m^2}$, are at most 25% thus making it unlikely. These probabilities are of course much larger (see Table. 2) if we ignore suppression of GRBs in the Milky Way due to large metallicity.

sGRBs are weaker and as such, even though their rate is larger than the rate of LGRBs (and particularly so in the Milky way, because of the metallicity bias) their life threatening effect is negligible as can be seen from Table 2. As llGRBs are even weaker their effect is completely negligible. For completeness we mention that a giant SGR flare would have to be within $\sim 1-2\,\mathrm{pc}$ from Earth to produce a $100\mathrm{kJ/m^2}$ fluence. This is compa-

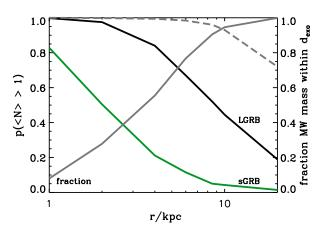


Figure 4. The probability, $\langle N \rangle$, of having on average more than one lethal GRB in the past Gyr for an exoplanet at a distance r from the centre of the Milky Way. The grey line shows the fraction of mass in the Milky encompassed within a radius r. The dashed line is for LGRB assuming no metallicity correction.

Table 2

Probability, in %, of at least one GRB having occurred in the past time t with enough flux to produce significant life extinction. For LGRB we show in parenthesis the probability when we use a 10% metallicity bias. We consider three cases of the GRB fluence on Earth $(10,100 \text{ and } 1000 \text{ kJ/m}^2)$.

	t < 5 Gyr	t < 1 Gyr	$t < 0.5 \; \mathrm{Gyr}$
$10 \mathrm{kJ/m^2}$			
LGRBs	99.8 (99.95)	98.7 (99.90)	95 (99.80)
sGRBs	80	37	22
$ll \mathrm{GRBs}$	< 1	< 1	< 1
$100 \mathrm{kJ/m^2}$			
LGRBs	90 (99.8)	60 (96)	50 (90)
sGRBs	14	3	2
llGRBs	< 1	< 1	< 1
$1000 {\rm kJ/m^2}$			
LGRBs	25 (80)	7 (40)	4 (25)
sGRBs	10^{-2}	2×10^{-3}	10^{-3}
$ll \mathrm{GRBs}$	0	0	0

rable to the distances between stars in the solar neighbourhood. Consequently giant SGR flares are unlikely to cause any significant damage to life.

4. GRBS AND LIFE IN THE GALAXY

We turn now to explore the possible threat caused by GRBs to life elsewhere in the Milky Way, turning to the whole Universe in the next section. Clearly to do so one must assume the lethal radiation dose that will be threatening to life elsewhere. While life can take numerous other forms and could be much more resilient

to radiation than on earth, we make here the conservative assumption that life is rather similar to the one on Earth. This common assumption is the basis for searches of Earth like exoplanets as places that harbour life. Under this assumption, we explore what is the likelihood that a nearby GRB results in a dose of 100 as well as 10 and $1000~\rm kJ/m^2$ in various regions of the Milky Way.

The stellar density is significantly larger towards the center of the Galaxy and hence the threat to life on most exoplanets, that reside in this region, are much larger. Fig. 4 depicts the probability of having one life threatening event within the last⁷ 1 Gyr as a function of the distance r of an exoplanet from the Galactic center. Also shown is the fraction of the stellar population of the Milky Way within this radius. A lethal GRBs, for $100 {\rm kJ/m^2}$, would be more likely than 95% up to a distance of 2 kpc from the Galactic center in which 25% of the MW stars reside. When considering $\mathcal{F} = 10$ and 1000kJ/m^2 we find 12 and 0.5 kpc respectively. In agreement with the specific estimates for Earth, events around the Solar distance from the Galactic could be significant but rare and only at a distance > 10kpc the threat from GRBs becomes small. Therefore, life can be preserved with certainty only in the outskirts of our Galaxy. Overall GRBs would destroy life on 40%, 90% and 5% of the Milky Way exoplanets for $\mathcal{F} = 100, 10$ and 1000kJ/m^2 respectively.

Finally, given the LGRBs luminosity function there are practically no lethal events with a distance larger than 30kpc. This implies that nearby small satellite galaxies with a large SFR, like the LMC, are too far to influence life in the Milky Way. The fact that the local group is such a low density region containing only two large galaxies (Andromeda and the Milky Way) and with the nearest cluster of galaxies, Virgo, at 16 Mpc, i.e. much farther away than the typical inter-galactic distance of 1 Mpc, seems to provide the required environment to preserve life on Earth. There is no threat from nearby extragalactic bursts.

5. GRBS AND LIFE IN THE UNIVERSE

Before concluding we turn now to consider the conditions elsewhere in the Universe. We already mentioned that the local neighbourhood of the Milky Way has a lower density of star forming dwarf galaxies making the Milky Way a more friendly neighbourhood for life. We can take our calculation one step further and compute the effective volume in the Universe protected from GRB explosions for life proliferation. This happens for galaxies that produce enough metals so that their metallicity is at least 1/3 solar and their stellar disks are larger than 4 kpc. Using the mass-metallicity relation in Panter et al. (2008, their Fig. 6) such galaxies must have stellar masses larger than $10^{10} M_{\odot}$. This corresponds to a comoving abundance of 10^{-3} galaxies per Mpc^3 (see Fig. 3 of Panter et al. (2007)). This is a factor 10 less than the abundance of most common galaxies. Galaxies friendly to harbor and preserve life will preferably inhabit low density regions in voids and filaments of the cosmic web.

Turning to earlier epochs we may wonder whether life

could have existed in the earlier universe? We recall that the age of the Universe at z=1 is about 6 Gyr so in principle there was enough time for life to evolve even before this redshift; here we note that the LGRB rate is significantly larger in the past making the GRB threat much more significant. Furthermore, galaxies at high-z are smaller than current ones by a factor of 2-4 in radius and as such have less room for isolated safe regions like the outskirts of the Milky Way. We conclude that it is impossible to harbor life at z > 0.5 as LGRBs will always be sufficiently nearby to life-harboring planets and thus cause life extinctions. It seems the survival of life, as we know it on Earth, was only a recent phenomenon in the history of the Universe caused by the growth of large galaxies. Life forms that might have existed earlier or that exist today in other regions of the Universe that are much more susceptible to significant GRB bombardment must have been much more resilient to radiation than life on Earth.

6. CONCLUSIONS

We have used the latest determination of GRB rates and luminosities to estimate the likelihood of them being the source of life extinction on Earth. Using also the latest determinations of metallicity of stars in the Milky Way and those of LGRB hosts, we concluded that the likelihood of a GRB producing life extinction on Earth is high. Taking the same lethal dose for extraterrestrial life as for life on Earth we have found that GRBs and in particular LGRBs are life threatening in a large part of the Milky Way as well as in many other locations in the Universe. The safest environments to preserve life are the outskirts of large galaxies in low density regions (so that these galaxies don't have "dangerous" low metallicity dwarf satellites). It is curious to point out that a cosmological constant is essential for the Universe to grow large galaxies and also preserve low density regions at late times z < 0.5.

TP thanks the Institut Lagrange de Paris for hospitality while this work was being completed. This research was supported by the ERC grant GRBs, by the ISF I-Core center of excellence and by an Israel-China grant. RJ thanks the Royal Society and the ICIC at Imperial College for financial support and hospitality while this work was being completed. We thank Chris Flynn and Luca Casagrande for discussions on the age-metallicity relation of stars in the Milky Way.

REFERENCES

Ando S., 2004, Journal Cosmology and Astroparticle Physics, 6, 7
Berger E., 2013, arXiv, arXiv:1311.2603
Bovy, J., & Rix, H.-W. 2013, ApJ, 779, 115
Bromberg, O., Nakar, E., & Piran, T. 2011, ApJ, 739, L55
Bromberg O., Nakar E., Piran T., Sari R., 2013, ApJ, 764, 179
Casagrande L., Schönrich R., Asplund M., Cassisi S., Ramírez I., Meléndez J., Bensby T., Feltzing S., 2011, A&A, 530, A138
Cohen E., Piran T., 1995, ApJ, 444, L25
Coward D. M. et al., 2012, MNRAS, 425, 2668
Cucchiara, A., Fumagalli, M., Rafelski, M., et al. 2014, arXiv:1408.3578
Dar A., De Rujula A., 2001, astro, arXiv:astro-ph/0110162
Eichler D., Livio M., Piran T., Schramm D. N., 1989, Nature, 340, 126
Fruchter A. S., et al., 2006, Natur, 441, 463

Fruchter A. S., et al., 2006, Natur, 441, 463 Fynbo, J. P. U., Jakobsson, P., Möller, P., et al. 2003, A&A, 406, L63

⁷ We use 1 Gyr as a round number to estimate life extinctions that could have cause a massive extinction that terminated life and thus made it unlikely that we find signs of life today.

Guetta D., Piran T., 2005, A&A, 435, 421 Guetta D., Piran T., 2006, A&A, 453, 823

Guetta D., Stella L., 2009, A&A, 498, 329

Jimenez R., Piran T., 2013, ApJ, 773, 126

Levesque, E. M. 2014, PASP, 126, 1

McMillan, P. J. 2011, MNRAS, 414, 2446

Melott, A. L., Lieberman, B. S., Laird, C. M., et al. 2004, International Journal of Astrobiology, 3, 55

Melott A. L., 2006, astro, arXiv:astro-ph/0604440

Nakar E., Gal-Yam A., Fox D. B., 2006, ApJ, 650, 281

Nakar E., 2007, PhR, 442, 166

Natarajan, P., Bloom, J. S., Sigurdsson, S., et al. 1997, New $Astronomy,\ 2,\ 471$

Palmer, D. M., Barthelmy, S., Gehrels, N., et al. 2005, Nature, $434,\,1107$

Panter, B., Jimenez, R., Heavens, A. F., & Charlot, S. 2007, $MNRAS,\,378,\,1550$

Panter B., Jimenez R., Heavens A. F., Charlot S., 2008, MNRAS,

Ruderman M. A., 1974, Sci, 184, 1079

Savaglio, S. 2013, EAS Publications Series, 61, 381

Scalo, J., & Wheeler, J. C. 2002, ApJ, 566, 723

Siellez K., Boer M., Gendre B., 2013

Soderberg, A. M., Kulkarni, S. R., Nakar, E., et al. 2006, Nature, 442, 1014

Stanek K. Z., et al., 2006, AcA, 56, 333

Svensson K. M., Levan A. J., Tanvir N. R., Fruchter A. S., Strolger L.-G., 2010, MNRAS, 405, 57

Thomas, B. C., Jackman, C. H., Melott, A. L., et al. 2005, ApJ, 622, L153

Thomas B. C., et al., 2005, ApJ, 634, 509

Thorsett S. E., 1995, ApJ, 444, L53

Wanderman D., Piran T., 2010, MNRAS, 406, 1944 Wanderman D., Piran T., 2014, arXiv, arXiv:1405.5878

Woosley S. E., Bloom J. S., 2006, ARA&A, 44, 507