Open clusters: probes of galaxy evolution and bench tests of stellar models

Maurizio Salaris

Abstract Open clusters are the only example of single-age, single initial chemical composition populations in the Galaxy, and they play an important role in the study of the formation and evolution of the Galactic disk. In addition, they have been traditionally employed to test theoretical stellar evolution models. A brief review of constraints/tests of white dwarf models/progenitors, and rotating star models based on Galactic open clusters' observations is presented, introducing also recent contributions of asteroseismic analyses.

1 Introduction

Star clusters had traditionally played –and continue to play– a fundamental role as tools to both investigate the mechanisms of galaxy formation and evolution, and test theoretical stellar evolution models. For example, the timescale for the formation of the different Galactic populations can be investigated by means of stellar age dating. The most reliable stellar ages are obtained for the globular clusters in the halo, thick disk and bulge, and the open clusters (OCs) in the thin disk. In case of OCs, it is possible to employ techniques like gyrochronology or the lithium depletion boundary on young OCs, in addition to classical methods based on isochrone and colour-magnitude-diagrams (CMD).

Given the recent 'downgrading' of individual globular clusters from SSPs to ensembles of almost coeval stellar populations with a largely varying abundances of specific elements (C, N, O, Na, Mg, Al and He), OCs remain the only example of pure SSP in the Galaxy. There are about 1500 known Galactic OCs, distributed at galactocentric distances (R_{GC}) between $\sim \! 5$ and 20 kpc, and ages between a few Myr up to $\sim \! 10$ Gyr. The old-age tail of this distribution is particularly important

Maurizio Salaris

Astrophysics Reaserch Institute, Liverpool John Moores University, IC2, Liverpool Science Park, 146 Brownlow Hill, Liverpool L3 5RF, United Kingdome-mail: M.Salaris@ljmu.ac.uk

for Galaxy formation studies. In general, OCs are expected to be disrupted easily by encounters with massive clouds in the disk; however, the most massive OCs or those with orbits that keep them far away from the Galactic plane for most of their lifetimes are expected to survive for longer periods of time. These old objects are therefore test particles - in analogy to the GCs - probing the earliest stages of the formation of the Galactic disk.

Besides the use of OCs to study the Galaxy, their CMDs provide a snapshot of magnitudes and colours of coeval and uniform initial composition stars of different masses at different evolutionary stages. CMD analyses plus star counts and spectroscopic studies along the various evolutionary sequences provide strong tests/constraints on stellar physics and evolutionary predictions.

The next sections will review briefly some OC-based constraints/tests of white dwarf models/progenitors, and rotating stellar models, introducing also the recent constributions of asteroseismic observations.

2 White Dwarfs

White dwarfs (WDs) are the last evolutionary phase of stars with initial mass smaller than about $10\text{-}11M_{\odot}$. The large majority of WDs, i.e. those with progenitor mass below $6\text{-}7M_{\odot}$ are made of an electron degenerate core of carbon and oxygen. More massive WDs have a oxygen and neon cores. Given that most stars are or will become WDs, plus the existence of a relationship between their cooling time and luminosity, and their long timescales, WDs are attractive candidates to unveil the star formation history of the Galaxy. Due to their proximity compared to globular clusters, and their large range of ages, Galactic OCs are perfect systems to employ WDs as cosmochronometers, and study their properties.

2.1 Initial-final mass relation

The initial-final mass relation (IFMR) for low- and intermediate-mass stars is an important input for many astrophysical problems. Given the initial main sequence mass of a formed star, the IFMR provides the expected mass during its final WD cooling stage, and is an estimate of the total mass lost by the star during its evolutionary history. A correct assessment of the IFMR is very important when predicting, for example, the chemical evolution history of stellar populations, or their mass-to-light ratio (defined as the ratio of the mass of evolving stars plus remnants—WDs, neutron stars and black holes—to the integrated luminosity of the population), and in general for any problem related to the origin and evolution of gas in stellar populations.

The IFMR depends on the competition between surface mass loss, growth of the CO core due to shell He-burning during the asymptotic giant branch phase, and the mixing episodes between envelope and intershell region, that limit the outward (in mass) movement of the He-burning shell. Due to our imperfect knowledge of mass loss processes during the asymptotic giant branch and post asymptotic giant branch phases, and details of the mixing during the thermal pulses, we cannot predict accurately the mass of a WD produced by a progenitor with a given initial mass. Observational constraints are therefore absolutely necessary.

OCs have traditionally provided the observational data to determine semiempirically the IFMR, starting from Weidemann (2000). These determinations based on cluster WDs work as follows: after detection, spectroscopic estimates of the WD surface gravity g and T_{eff} are needed. For a fixed g- T_{eff} pair, interpolation within a grid of theoretical WD models covering a range of masses provides the final WD mass and the cooling age of the WD. Independent theoretical isochrone fits to the turn-off luminosity in the cluster CMD provide an estimate of the cluster age. The difference between cluster and WD cooling ages is equal to the lifetime of the WD progenitor from the main sequence until the start of the WD cooling (that is essentially the same as the lifetime at the end of central He-burning). Making use of mass-lifetime relationships from theoretical stellar evolution models (wihout including the short-lived asymptotic giant branch phase), the initial progenitor mass is derived.

An important issue here is the knowledge of the initial chemical composition of the cluster, given the strong dependence of the derived ages on the assumed metallicity of the models. The recent detailed analysis by Salaris et al. (2009) based on 10 OCs, have shown that the uncertainty in the final WD mass is dominated by observational errors, whilst the uncertainty in the initial mass has multiple reasons. On the one hand cluster chemical composition and isochrone details influence the cluster age and thus the progenitor mass; but also the uncertainty in the WD cooling age can sometimes be the dominant factor. None of the WDs employed in current IFMR determinations is close to the Chandrasekhar mass, not even the progeny of the more massive intermediate mass stars. Figure 1 displays the empirical IFMR determined by Salaris et al. (2009) employing BaSTI stellar isochrones with and without main sequence core overshooting from Pietrinferni et al. (2004). Overimposed are predicted relationships from BaSTI synthetic AGB models by Cordier et al. (2007), with and without main sequence convective core overshooting. Clearly, stellar models without convective overshooting during core hydrogen burning lead to internal inconsistencies in the semiempirical IFMR.

2.2 WD ages

There are two main age indicators for stellar populations: the main sequence turn-off and the termination of the WD cooling sequence. Open clusters provide the ideal environment for the test/calibration of these two clocks. Although generally WD and turn-off ages are consistent within the error bars for the OCs where both indicators have been applied (von Hippel, 2005), observations of the WD cooling sequence of the old open cluster NGC6791 has revealed a few surprises.

A deep CMD by Bedin et al. (2008a) has provided a well populated WD luminosity function (LF) that reaches the end of the cluster cooling sequence. The LF, displayed in Fig. 2, displays a peak and sharp cut-off at low luminosities, caused by the finite age of the cluster (hence the finite WD cooling time), plus an unexpected secondary peak at higher luminosities, never observed in any other OC cooling sequence so far.

The cluster age derived from the magnitude of the cut-off of the LF appeared to be about \sim 2 Gyr younger than the turn-off age, when calculated with standard WD cooling models. As shown conclusively by García-Berro et al. (2010) the inclusion of 22 Ne diffusion in the core, in the liquid phase –a physical process never included before in standard WD model calculations– slows down the cooling and can explain the discrepancy with the turn-off ages. The 22 Ne mass fraction in the core of NGC6791 WDs should be about 4% by mass, essentially equal to the total mass fraction Z of this metal rich OC ([Fe/H] \sim 0.3-0.4). At the solar metallicities typical of the Galactic OCs, the amount of 22 Ne is not large enough to cause appreciable delays in the WD cooling, hence the lack of discrepancy between turn-off and WD

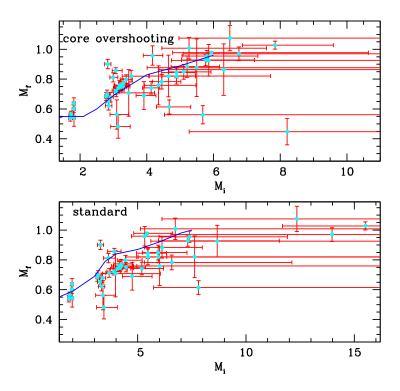


Fig. 1 Semiempirical IFMR determined with models with and without main sequence convective core overshooting, as labelled. The solid lines display theoretical IFMRs obtained from synthetic AGB models (see text for details)

ages for other OCs. This result highlights very clearly the power of using OCs as tools to test and improve stellar evolution calculations.

The secondary peak at higher luminosities is more puzzling, and it could be produced by a population of unresolved binary white dwarfs. As shown by Bedin et al. (2008b) $\sim\!30\%$ of unresolved WD+WD systems arising from a $\sim\!50\%$ initial fraction of binary systems can reproduce both height and magnitude of the secondary peak (see Fig. 2). An alternative explanation put forward by Hansen (2005) is the presence of massive He-core WDs (mass essentially equal to the core mass at the He-flash along the RGB). This idea is supported by the fact that NGC 6791 contains a non-negligible number of blue He-burning stars that have very little mass in their envelopes, having lost nearly all of the envelope during their red giant branch evolution. This explanation requires a certain fine-tuning of the initial-final mass relation for these He-core objects, and an overall very large amount of mass lost along the red giant branch.

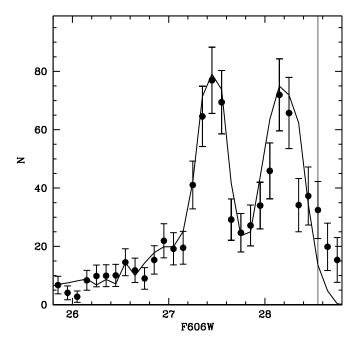


Fig. 2 WD luminosity function of NGC6791 (filled circles), and the best-match theoretical counterpart (solid line) with a \sim 30% fraction of WD+WD binaries (see text for details)

3 Rotation

In the regime of solar-like stars, it is long known that stellar rotation periods increase approximately as the square root of age, due mainly to mass and angular momentum loss in a magnetized wind, see e.g., Skumanich (1972). Theoretical predictions of the rotational evolution of stars are however difficult, because the theory of angular momentum evolution in stars is very complex, for one has to understand not only the initial distribution of angular momentum, but also its transport in stellar interiors and wind losses.

Observations of the evolution of rotational periods in nearby OCs provide important clues about how to use the evolution of rotational properties as a clock for low mass main sequence field stars, whose ages would be extremely difficult if not impossible to measure from their position in CMDs. These empirical results, in turn, can be used to calibrate the rotational evolution of stellar models.

Figure 3 shows measurements of Period (P) against colour (B-V) of samples of main sequence stars (in the range between \sim 0.6 and \sim 1.4M $_{\odot}$) in the \sim 600 Myr old Hyades, and in the \sim 120 Myr old M35 OCs. It is easy to appreciate the large period spread of P values at fixed colour in M35, with two well defined sequences. One sequence of fast rotators with period P < 1 day, independent of colour –denoted as sequence C in Barnes (2007)— or convective sequence, in the assumption that these objects lack large scale dynamos and are inefficient at slowing down their rotation; a diagonal sequence of faster rotating/warmer stars and slower rotating/cooler stars (sequence I, or interface, given the theoretical expectation that these stars are producing their magnetic flux near the convective-radiative interface). A comparison of the two clusters suggests that by the age of the Hyades almost all stars along sequence C have moved onto sequence I. The stars populating the gap between these two sequences in the younger cluster are interpreted as objects in transition from the C to the I sequence. The colour-P diagrams also suggest that the dependence of P on colour along the I sequence is the same in both clusters, hence the value of the rotation period P along this sequence can be expressed as:

$$P = f(B - V) g(t) \tag{1}$$

with $f(B-V) = a [(B-V)_0 - c]^b$ and $g(t) = t^n$, as proposed by Barnes (2007). The recent determinations of the coefficients a,b,c,n by Meibom et al. (2009) provide $a = 0.770 \pm 0.014$, $b = 0.553 \pm 0.052$, $c = 0.472 \pm 0.027$, based on the I sequence in M35. The exponent n is determined by ensuring that the colour dependence gives the solar rotation period at the solar age, that gives $n = 0.519 \pm 0.007$. Age determinations based on this so-called 'gyrochronology' rely on fitting the I sequence rotational isochrone determined by Eq. 3 with age as a free parameter, to individual field stars —or clusters, where one can determine the position of the I sequence even in the presence of fast rotators— in the colour-period diagram. This calibration is based on OCs younger than 1 Gyr, with a time dependence covering ages up to \sim 5 Gyr, based just on the Sun. Very recently Meibom et al. (2011) have used photometry from the *Kepler* mission, and ground based spectroscopy to deter-

mine the colour-P diagram of the \sim 1 Gyr old OC NGC 6811, that shows clearly the I sequence. This improves the calibration of gyrochronology by extending the age baseline of the reference clusters.

These results are not only important for gyrochronology, but can be used also to constrain the rotational evolution of cool stars during the main sequence phase. Let's remember that rotation plays a crucial role in stellar structure and its evolution, for it influences the evolutionary tracks in the CMD through transport processes which induce rotational mixing of chemical species and the redistribution of angular momentum. In turn, stellar evolution affects the rotational properties.

Additional information on the rotational properties of the deep interior would also help to better understand the effect of rotation on stellar evolution, and recently rotational splittings of dipole mixed modes were measured by Mosser et al. (2012) in about 300 red giants observed during more than two years with *Kepler*. The measured splittings provide an estimate of the mean core rotation period, and reveal that along the red giant branch the period increases more slowly than expected in case of homologous spinning down at constant total angular momentum. Angular momentum is transferred from the core to the envelope, but a strong differential ro-

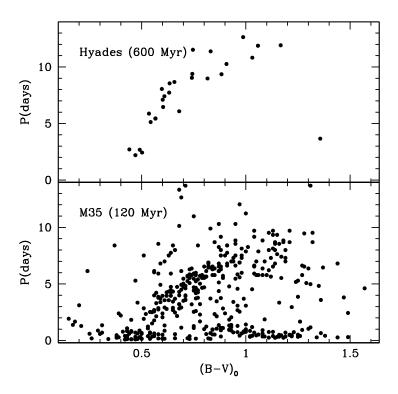


Fig. 3 Colour-P diagram for a sample of main sequence stars in the Hyades and M35 OCs (see text for details)

tation profile takes place during the red giant branch ascent. Rotation periods are larger for red clump stars compared to red giant branch objects, implying a transfer of angular momentum from the rapidly rotating core to the slowly rotating envelope, however the mechanism responsible for the redistribution of angular momentum spins down the mean core rotation with a time scale too long for reaching a solid body rotation.

Acknowledgements I wish to thank the organizers for their kind invitation and the organization of the workshop in such an enchanting place.

References

Page: 8

Barnes, S. A. 2007, ApJ, 669, 1167
Bedin, L. R., King, I. R., Anderson, J., et al. 2008a, ApJ, 678, 1279
Bedin, L. R., Salaris, M., Piotto, G., et al. 2008b, ApJ, 679, L29
Cordier, D., Pietrinferni, A., Cassisi, S., & Salaris, M. 2007, AJ, 133, 468
García-Berro, E., Torres, S., Althaus, L. G., et al. 2010, Nature, 465, 194
Hansen, B. M. S. 2005, ApJ, 635, 522
Meibom, S., Barnes, S. A., Latham, D. W., et al. 2011, ApJ, 733, L9
Meibom, S., Mathieu, R. D., & Stassun, K. G. 2009, ApJ, 695, 679
Mosser, B., Goupil, M. J., Belkacem, K., et al. 2012, A&A, 548, A10
Pietrinferni, A., Cassisi, S., Salaris, M., & Castelli, F. 2004, ApJ, 612, 168
Salaris, M., Serenelli, A., Weiss, A., & Miller Bertolami, M. 2009, ApJ, 692, 1013
Skumanich, A. 1972, ApJ, 171, 565
von Hippel, T. 2005, ApJ, 622, 565
Weidemann, V. 2000, A&A, 363, 647