Columnar order and Ashkin-Teller criticality in mixtures of hard-squares and dimers

Kabir Ramola,¹ Kedar Damle,² and Deepak Dhar²

¹Laboratoire de Physique Théorique et Modèles Statistiques, UMR 8626,

Université Paris-Sud 11 and CNRS, Bâtiment 100, Orsay F-91405, France

² Tata Institute of Fundamental Research, 1 Homi Bhabha Road, Mumbai, India 400005

We show that critical exponents of the transition to columnar order in a *mixture* of 2×1 dimers and 2×2 hard-squares on the square lattice *depends on the composition of the mixture* in exactly the manner predicted by the theory of Ashkin-Teller criticality, including in the hard-square limit. This result settles the question regarding the nature of the transition in the hard-square lattice gas. It also provides the first example of a polydisperse system whose critical properties depend on composition. Our ideas also lead to some interesting predictions for a class of frustrated quantum magnets that exhibit columnar ordering of the bond-energies at low temperature.

PACS numbers: 75.10.Hk, 64.60.De, 64.60.F-, 05.70.Jk

Introduction: In materials which exhibit a continuous transition from a low-density fluid to an ordered high-density crystalline state with spontaneous symmetry breaking, critical properties in the vicinity of the transition are generally independent of microscopic details such as chemical composition and precise form of the interactions. Indeed, in the standard theory of such critical phenomena, these properties are generally expected to depend only on the symmetries of the ordered state. This *universality* of critical properties makes it possible to understand such behaviours in terms of simple models. Lattice-gas models of hard-core particles, with different sizes and shapes of the excluded-volume region around each particle, provide many paradigmatic examples of such continuous transitions from a low-density fluid to a high-density ordered state [1–9].

One such simple lattice-gas model, of 2×2 hard-squares on the square lattice, has long been of special interest and some controversy. Here, the crystalline state has a sliding instability that leads to long-range columnar (stripe) order in the high-density phase [10–18]. General symmetry arguments [19, 20] suggest that the transition to this columnar ordered phase should provide an example of "Ashkin-Teller" (AT) critical behaviour [21–38]. Such Ashkin-Teller transitions are interesting exceptions to universality, since the correlation length for columnar order is expected to grow with a power-law exponent ν that depends on microscopic details. In light of this, it is surprising that several large-scale Monte-Carlo simulations [15–17] found critical properties that are very close to those of a two-dimensional Ising model. Some of these [15] favoured an Ising critical point, while others identified small deviations from Ising behaviour [16, 17].

In this Letter, we show that critical exponents of the transition to columnar order in a more general *mixture* of 2×1 dimers and 2×2 hard-squares on the square lattice (Fig 1 a) *depends on the composition of the mixture* in exactly the manner predicted by the theory of Ashkin-Teller criticality, including in the hard-square limit. This result settles the question regarding the nature of the

transition in the hard-square lattice gas. It also provides the first example of a polydisperse system whose critical properties depend on composition. Our ideas also lead to some interesting predictions for a class of frustrated quantum magnets that exhibit columnar ordering of the bond-energies at low temperature.

The original hard-square lattice-gas corresponds to the boundary-line VS in the phase-diagram (Fig 1 b) of this more general model, while line VD is the well-studied monomer-dimer model [39–46]. For the vacancy-free mixure along line DS (Fig. 1 b), we show that the powerlaw columnar order present in the dimer limit D is enhanced by adding hard-squares. This eventually leads to a Kosterlitz-Thouless (KT) phase transition from this power-law ordered phase to a hard-squares-rich phase with long-range columnar order (Fig. 1 c). Noting that the power-law ordered phase and the KT point are both characterized by an emergent U(1) symmetry, we show that correlations of the two-sublattice order parameter of hard-squares decay in this regime with the same power law exponent as those of the nematic order parameter. With vacancies allowed, we establish that the phase boundary (Fig. 1 b) between this columnar ordered phase and the low-density fluid is in the Ashkin-Teller (AT) universality class with a fixed anomalous exponent $\eta = 1/4$ for the columnar order parameter, and a continuously varying correlation length exponent ν . We also demonstrate that the anomalous exponent η_2 for *nematic* order obeys an Ashkin-Teller relation $\eta_2 = 1 - 1/(2\nu)$ along the phase boundary, including at the hard-square transition, thus settling the original question of critical properties at the hard-square transition. These results are made possible by our identification of a detailed correspondence between the microscopic hard-square and dimer variables measured in our Monte-Carlo simulations and the XY(Ising) order-parameter fields of a long-wavelength description of KT (AT) criticality.

Model: Our analysis begins by defining a latticegas (Fig. 1 a) of hard-squares that occupy the four elementary plaquettes of a square lattice, dimers that occupy two plaquettes, and vacant single plaquettes (vacancies/monomers). We consider a $L \times L$ square lattice with periodic boundary conditions and associate activities z_s, z_d and z_v with each square, dimer and vacancy respectively. The grand partition function of the system is then given by

$$Z_{dsv} = \sum_{\mathcal{C}_{dsv}} z_s^{N_s} z_d^{N_d} z_v^{N_v} .$$
⁽¹⁾

Here, the sum is over all allowed configurations C_{dsv} that respect the hard-core constraints (Fig. 1 a), and N_s , N_d and N_v , the total numbers of squares, dimers and vacancies, obey the constraint $4N_s + 2N_d + N_v = L^2$, allowing us to parametrize results in terms of two independent parameters: $v = z_v z_s^{-1/4}$, and $w = z_d / \sqrt{z_s}$.

Line DS: At v = 0, Z_{dsv} reduces to Z_{ds} , the partition function of a vacancy-free mixture of squares and dimers. In the $z_s \rightarrow 0$ limit, Z_{ds} further reduces to $Z_{\rm dimers}$, the partition function of the fully-packed dimer model. Z_{dimers} is characterized by a power-law tendency to columnar order manifested in the connected correlation function of horizontal (vertical) dimers, which decays as $(-1)^l/l^2$ for large separation l along the x (y) axis [42]. For small but non-zero w^{-1} , Z_{ds} involves configurations with a small density of squares. Regarding each square as a length-four loop and each dimer as a length-two loop on the dual lattice allows us to use the recursive procedure of Ref. [47] to map Z_{ds} to an interacting dimer-model with k-dimer interactions (k = 2, 3...). The leading interaction is a two-body attraction V_2 of strength $\log[1 + 1/(2w^2)]$ between two adjacent dimens whose long sides touch fully. As seen in earlier work [35-37], this interaction enhances the power-law columnar order present in the dimer-limit, with power-law exponent $\eta(w)$ decreasing from $\eta(w = \infty) = 2$ as V_2 increases in strength. Furthermore, the net effect of the k > 2 interaction terms also favours columnar ordering. Therefore, for w less than a critical value $w_c^{(0)}$, we expect a phase with long-range columnar order. In this columnar state, the symmetry of $\pi/2$ rotations is broken and the unit-cell is doubled in the direction perpendicular to the stripes that form (Fig. 1 c).

This four-fold symmetry-breaking is conveniently characterized in terms of a complex order parameter $\psi(\vec{r})$ defined on plaquettes \vec{r} in terms of microscopic variables as follows: $\psi(\vec{r})$ vanishes at \vec{r} if plaquette \vec{r} is vacant. Otherwise, it takes on the values depicted in Fig. 1 a). These values are specified based on the coordinate $\vec{R} \equiv (m, n)$ of the bottom, left corner of the tile covering \vec{r} as follows:

$$\psi_1 = (-1)^m, \ \psi_2 = -i(-1)^n, \ \psi_3 = [(-1)^m - i(-1)^n]/\sqrt{2}.$$
(2)

With this definition, $\langle \psi \rangle$ takes on values $\pm a, \pm ia$ in the four symmetry-related columnar-ordered states (the magnitude a > 0 depends on the composition of the mix-

ture), while $\langle \psi^*(\vec{r})\psi(0)\rangle$ falls off as $1/r^{\eta(w)}$ for large r in the power-law columnar-ordered phase.

To understand the nature of the transition at $w_c^{(0)}$ along DS (Fig. 1 b), we use the fact that Z_{ds} admits a height representation, *i.e.* the microscopic configurations are uniquely specified in terms of a single-valued scalar height $H(\vec{R})$ defined on lattice sites \vec{R} as follows: Set $\eta_{mn} \equiv (-1)^{m+n}$ and the height at the origin $H(\vec{O}) = 0$. To construct the height field $H(\vec{R})$, traverse any sequence of links of the square lattice to go from \vec{O} to $\vec{R} \equiv (m, n)$. When traversing a vertical link from (m, n) to (m, n+1)(horizontal link from (m+1, n) to (m, n)), H increases by $3\eta_{mn}/4$ if this link is fully covered by a dimer, by $\eta_{mn}/4$ if fully covered by a square, and by $-\eta_{mn}/4$ otherwise. When there are no squares, this reduces to the wellknown height representation for the fully-packed dimer model [37, 48–55].

In the $w > w_c^{(0)}$ power-law ordered phase, longwavelength fluctuations of the height-field are welldescribed by the effective action [37, 48–51, 53, 55]:

$$S_{\text{eff}} = \int_{\Lambda} d^2 x \left[\pi g(\nabla h)^2 + \sum_{n=4,8,12...} u_n \cos(2\pi nh) \right].$$
(3)

Here h is a coarse-grained version of the microscopic height field $H(\vec{R})$, the values of the stiffness g and nfold anisotropy terms u_n at the coarse-graining scale Λ are phenomenological parameters, and the form of the cosine terms in the action are fixed [37, 53, 55] by the transformation properties of h under lattice-symmetries of the original partition function.

The utility of S_{eff} lies in two observations: First, since $e^{2\pi i h(\vec{r})}$ transforms [37, 53, 55] under lattice-symmetries in the same way as $\psi(\vec{r})$, we expect long-distance properties of correlators of $\psi(\vec{r})$ in Z_{dsv} to correspond to those of $e^{2\pi i h(\vec{r})}$ in the coarse-grained theory S_{eff} . Second, S_{eff} with all u_n set to zero represents a line of critical fixed-points parameterized by a variable stiffness g. All allowed cosine terms u_n are irrelevant perturbations of this fixed line for g < 4 [24]. Along this fixed line [24], $\langle e^{2\pi i (h(\vec{r}) - h(0))} \rangle$ falls off as $1/r^{1/g}$. This implies powerlaw columnar order with exponent $\eta = q^{-1}$, since correlations of $\psi(\vec{r})$ and $e^{2\pi i h(\vec{r})}$ have the same long-distance behaviour. Therefore, we may identify the $w \to \infty$ limit of Z_{ds} with the point [37] g = 1/2 on this fixed line, consistent with $\eta(\infty) = 2$. Since we have already argued that $\eta(w)$ reduces as w^{-1} is increased from 0, we expect that the corresponding value of q increases on this fixed line until it hits q = 4, corresponding to $\eta = 1/4$. At this point, u_4 becomes marginally relevant, driving a Kosterlitz-Thouless (KT) transition to a fourfold symmetry-breaking state with long range order for $e^{2\pi i h(\vec{r})}$, *i.e.* a columnar ordered state with nonzero $\langle \psi \rangle$.

This irrelevance of all cosine terms in the power-law ordered phase implies that the phase of $\Psi_L \equiv \sum_r \psi(\vec{r})$ for

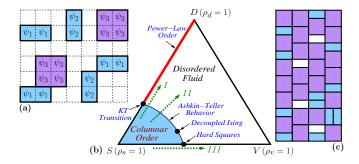


FIG. 1: (Color online) (a) Part of a low-density configuration of 2×1 tiles (dimers) and 2×2 tiles (hard-squares) on the square-lattice, also showing values of the columnar order parameter field $\psi(\vec{r})$ (see Eqn 2). (b) Schematic phase diagram of Z_{dsv} . ρ_s , ρ_d , and ρ_v are the densities of squares, dimers, and vacancies respectively, with $\rho_s + \rho_d + \rho_v = 1$. Monte-Carlo results along the cuts *I*, *II* and *III* are discussed in text. (c) Columnar ordered high-density configuration, with stripes running in the vertical direction.

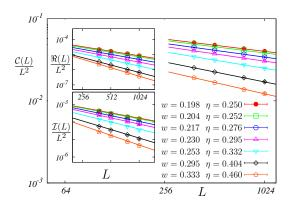


FIG. 2: (Color online) $C(L)/L^2 \sim L^{-\eta(w)}$ with variable exponent $\eta(w)$ in the power-law ordered phase at full-packing. Insets: $\Re(L)/L^2$ and $\mathcal{I}(L)/L^2$ both scale as $L^{-4\eta(w)}$ with the same $\eta(w)$.

large L will be uniformly distributed in $(0, 2\pi)$ throughout the power-law ordered phase and at the KT point, reflecting the presence of an emergent U(1) symmetry. From their microscopic expressions, we note that $\operatorname{Re}(\psi^2(\vec{r}))$ measures nematic order in terms of orientations of dimers, while $\operatorname{Im}(\psi^2(\vec{r}))$ is the two-sublattice order-parameter of hard-squares. This U(1) symmetry implies that η_s , the anomalous exponent governing the power-law correlations of $\operatorname{Im}(\psi^2(\vec{r}))$, equals η_2 , the corresponding exponent for $\operatorname{Re}(\psi^2(\vec{r}))$. The Gaussian nature of height-fluctuations further ensures that both η_2 and η_s equal 4η throughout this power-law phase and at the KT point.

The AT phase-boundary: The KT transition at $(w = w_c^{(0)}, v = 0)$ represents the beginning of an Ashkin-Teller (AT) critical line in the phase-diagram of Z_{dsv} (Fig. 1 b), at whose other end $(w = 0, v = v_c^*)$ lies the density-driven transition of the hard-square lattice gas. To es-

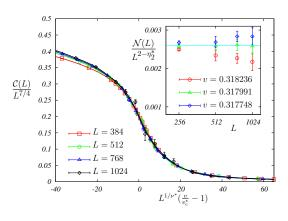


FIG. 3: (Color online) Scaling collapse of $C(L)/L^{7/4}$ for various L at the hard square transition yields the estimate $\nu^* = 0.92(3)$ and $v_c^* = 0.31799(30)$. Inset: $\mathcal{N}(L)/L^{2-\eta_2^*}$ is a constant for $v = v_c^*$ with $\eta_2^* \approx 0.46(3)$.

tablish this, we first note that it is enough to keep a non-zero u_4 and set all other u_n in S_{eff} to zero in the vicinity of this KT transition at q = 4 [24]. Thus, the v = 0 KT transition can be thought of as a transition to long-range order in a vortex-free XY model with fourfold anisotropy. Next, we note that an isolated vacancy on plaquette $\vec{r} = (m + 1/2, n + 1/2)$ causes the phase of the XY order parameter $\psi(\vec{r})$ to wind by $2\pi \times (-1)^{m+n}$ along a circuit that encloses the vacant plaquette once. On the vacant plaquette itself, $\psi = 0$, as befits the core of a vortex in an XY order parameter. Thus, a non-zero density of vacancies in Z_{dsv} corresponds to perturbing this vortex-free, four-fold anisotropic XY model with a non-zero density of vortices and anti-vortices. As is wellknown from the work of Kadanoff and others on such XYmodels with four-fold anisotropy [24–28, 30, 31, 35–37], vorticity and four-fold anisotropy "balance" each other along a line of fixed points that starts at this vortex-free KT point. This fixed line describes the continuouslyvarying critical properties of the Ashkin-Teller (AT) universality class [21–38], *i.e.* the critical behaviour of two Ising models coupled via their energy-densities. For Z_{dsv} , this implies that the $(w = w_c^{(0)}, v = 0)$ KT transition represents the start of an AT critical line that separates a square-rich columnar-ordered phase from a low-density fluid phase (Fig. 1 b). The density-driven transition at $(w = 0, v = v_c^*)$ in the hard-square lattice gas thus represents the other end of this AT line. The two real scalar fields σ and τ of this alternate Ashkin-Teller description are defined in terms of the XY order parameter ψ (defined in Fig. 1 a) by the equation

$$\psi(\vec{r}) \equiv \frac{\sigma(\vec{r}) + \tau(\vec{r})}{2} + i \frac{\sigma(\vec{r}) - \tau(\vec{r})}{2}.$$
 (4)

From their expressions in terms of microscopic variables, it is clear that lattice symmetries only guarantee

$$\langle \sigma(\vec{r}_1)\tau(\vec{r}_2)\rangle = 0$$
, $\langle \sigma(\vec{r})\sigma(0)\rangle = \langle \tau(\vec{r})\tau(0)\rangle.$ (5)

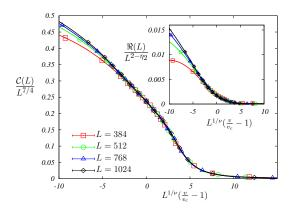


FIG. 4: (Color online) Scaling collapse of $C(L)/L^{7/4}$ for various L along a cut that crosses the AT boundary at an intermediate point $w_c = 0.1600(1)$, $v_c = 0.0623(1)$ yields the estimate $\nu = 1.70(5)$. Inset: Scaling collapse of $\Re(L)/L^{2-\eta_2}$ yields the estimate $\eta_2 \approx 0.70(5)$.

In particular, $\langle \sigma^2(\vec{r})\tau^2(0) \rangle$ is not constrained to vanish even in the pure hard-square limit, and there is no symmetry reason to expect that the Ising fields σ and τ are asymptotically decoupled.

Numerics: These ideas, in conjunction with our knowledge [24–28, 30, 31, 35–37] of the long-wavelength physics of the Ashkin-Teller universality class, lead to three key predictions that can be tested via numerical simulations: All along the AT phase boundary, $\langle \psi^*(\vec{r})\psi(0) \rangle$ is predicted to falls off as $1/r^{1/4}$, while $\langle \operatorname{Re}(\psi^2(\vec{r}))\operatorname{Re}(\psi^2(0)) \rangle$ is expected to decay as $1/r^{\eta_2(v)}$, where $\eta_2(v)$ varies continuously, starting from the v = 0value $\eta_2(v = 0) = 1$. Thus η_2 is a natural coordinate in terms of which one can specify the position along the AT phase-boundary. Moreover, the correlation-length exponent ν is related to η_2 via an Ashkin-Teller relation:

$$\eta_2 = 1 - 1/(2\nu). \tag{6}$$

In the power-law ordered phase at full-packing, our earlier results imply, via finite-size scaling, that $\mathcal{C}(L) = \langle |\Psi_L|^2 \rangle / L^2$ scales as $L^{2-\eta(w)}$, while $\Re(L) =$ $\langle [\sum_{\vec{r}} \operatorname{Re}(\psi^2(\vec{r}))]^2 \rangle / L^2$ and $\mathcal{I}(L) = \langle [\sum_{\vec{r}} \operatorname{Im}(\psi^2(\vec{r}))]^2 \rangle / L^2$ scale as $L^{2-4\eta(w)}$. In the vicinity of the AT phase boundary, finite-size scaling implies that $\mathcal{C}(L)$ and $\Re(L)$ are expected to satisfy the scaling forms $L^{7/4} f_{\mathcal{C}}(\delta L^{1/\nu})$ and $L^{2-\eta_2(\nu)} f_{\Re}(\delta L^{1/\nu})$ respectively, where δ denotes the deviation from criticality and the f are finite-size scaling functions. Close to the density-driven hard-square transition, it is more convenient to measure η_2 using an alternate nematic order parameter $T(\vec{r})$ which keeps track of the orientations of vacancy-pairs and dimers adjacent to hard-squares: $T(\vec{r}) = 0$ when \vec{r} is not covered by a hardsquare. Otherwise $T(\vec{r}) \equiv T_H(\vec{r}) - T_V(\vec{r})$, where $T_H(\vec{r})$ $(T_V(\vec{r}))$ equals one-quarter the total number of horizontal (vertical) vacancy-pairs or dimers immediately adjoining the hard square that covers \vec{r} . $T(\vec{r})$ transforms in the

same way as $\operatorname{Re}(\psi^2(\vec{r}))$, and $\langle T(\vec{r})T(0)\rangle$ is predicted to also decay as $1/r^{\eta_2}$ at criticality. By finite-size scaling, this implies that $\mathcal{N}(L) \equiv \langle (\sum_{\vec{r}} T(\vec{r}))^2 \rangle / L^2$ is expected to have the scaling form $L^{2-\eta_2} f_{\mathcal{N}}(\delta L^{1/\nu})$ in the vicinity of the hard-square transition.

To test these predictions, we have performed Monte-Carlo simulations of Z_{dsv} on $L \times L$ periodic lattices (with L up to 1024) using a variation [56] of an algorithm [57] which generates, in a single move, an equilibrium configuration of an entire row (or column), given the configuration of the rest of the system. Our method does not suffer from jamming even at full-packing, and can be generalized to a large class of similar problems. More details are provided in the Supplemental Material [56]. For $w > w_c^{(0)} \approx 0.198(2)$ along DS, we find clear evidence of a v = 0 power-law ordered phase, in which $\mathcal{C}(L)/L^2$ decays as $1/L^{\eta(w)}$, while $\Re(L)/L^2$ and $\mathcal{I}(L)/L^2$ both decay as $1/L^{4\eta(w)}$, with $\eta(w_c^{(0)}) = 1/4$ (Fig. 2). For the hardsquare lattice gas, we estimate that the transition point is located at $v_c^* = 0.3180(3)$. Our data for $\mathcal{C}(L)$ is well-fit by $\eta = 1/4$, and $\nu^* \approx 0.92(3)$, consistent with some of the earlier studies [16, 17], while $\mathcal{N}(L)$ diverges as $L^{2-\eta_2^*}$ at criticality, with $\eta_2^* \approx 0.46(3)$ (Fig 3), consistent with the Ashkin-Teller relation, providing conclusive evidence of the AT nature of the hard-square transition, and emphasizing that the hard-square transition lies beyond the decoupled Ising point (Fig. 1 b) on the AT phase boundary. Additionally, at an intermediate point (Fig. 1 b) on the phase-boundary, our data for $\mathcal{C}(L)$ is fit well by $\eta = 1/4$ and $\nu \approx 1.70(5)$, while $\Re(L)$ grows as $L^{2-\eta_2}$ at criticality, with $\eta_2 \approx 0.70(5)$ (Fig. 4), consistent with the Ashkin-Teller relation. This provides the first test of this relation in a microscopic lattice model with continuously varying exponents.

Outlook: Given that columnar ordering is ubiquitous in a wide variety of strongly-correlated systems [58–63], the ideas discussed here are of immediate relevance in a variety of other contexts. For instance, the emergent U(1) symmetry at full-packing is closely related to the U(1) symmetry that is expected to emerge in the zero temperature limit [64, 65] of the thermal AT transition [58] to columnar valence-bond solid (VBS) order in a class of frustrated square-lattice antiferromagnets that have been the focus of many recent studies [66– 76]. The ideas developed here predict that this emergent U(1) symmetry constrains the behaviour of certain subdominant orders at this "deconfined' quantum critical point [64, 65]. More precisely, with $\psi(\vec{r})$ now representing the complex VBS order parameter, we predict that correlations of $\operatorname{Re}(\psi^2(\vec{r}))$, the valence-bond nematic order parameter, decay with power-law exponent $\eta_{\rm VBN}$ that equals the power-law decay exponent for correlations of $\operatorname{Im}(\psi^2(\vec{r}))$, the wavevector (π,π) component of the next-nearest-neighbour bond-energy, at this quantum critical point. Additionally, we predict that $\eta_{\rm VBN}$ and ν ,

the correlation length exponent for VBS order parameter correlations, are related all along the AT phase boundary via the Ashkin-Teller relation discussed here.

Acknowledgements We gratefully acknowledge useful comments by M. Barma on an earlier draft of our manuscript. This research was supported by the Indo-French Centre for the Promotion of Advanced Research (IFCPAR/CEFIPRA) under Project 4603-3 (DD), and by the Indian DST via grant DST-SR/S2/JCB-24/2005 (DD). We gratefully acknowledge use of computational resources funded by DST grant DST-SR/S2/RJN-25/2006 (KD), in addition to departmental computational resources of the Dept. of Theoretical Physics of the TIFR. Some of our results on the hard-square latticegas were summarized earlier in the doctoral thesis [77] of K. Ramola at the TIFR.

- [1] R. J. Baxter, J. Phys. A 13, L61 (1980).
- [2] A. Verberkmoes and B. Nienhuis, Phys. Rev. Lett. 83, 3986 (1999).
- [3] R. Dickman, J. Chem. Phys. **136**, 174105 (2012).
- [4] B. C. Barnes, D. W. Siderius, and L. D. Gelb, Langmuir 25 (12), 6702 (2009).
- [5] A. Ghosh and D. Dhar, Europhys. Lett. 78, 20003 (2007).
- [6] J. Kundu, R. Rajesh, D. Dhar, and J. F. Stilck, Phys. Rev. E 87, 032103 (2013).
- [7] J. Kundu and R. Rajesh, Phys. Rev. E 89, 052124 (2014).
- [8] T. Nath and R. Rajesh, Phys. Rev. E **90**, 012120 (2014).
- [9] S. Pankov, R. Moessner, and S. L. Sondhi, Phys. Rev. B 76, 104436 (2007).
- [10] A. Bellemans and R. Nigam, Phys. Rev. Lett. 16, 23 (1966).
- [11] F. H. Ree and D. A. Chestnut, Phys. Rev. Lett. 18, 5 (1967).
- [12] R. M. Nisbet and I. E. Farquhar, Physica 76, 283 (1974).
- [13] E. Aksenenko and Y. Shulepov, J. Phys. A Math. Gen. 17, 2109 (1984).
- [14] L. Lafuente and J. Cuesta, J. Chem. Phys. **119**, 10832 (2003).
- [15] H. C. M. Fernandez, J. J. Arenzon, and Y. Levin, J. Chem. Phys. **126**, 114508 (2007).
- [16] M. E. Zhitomirsky and H. Tsunetsugu, Phys. Rev. B 75, 224416 (2007).
- [17] X. Feng, H. W. J. Blote, and B. Nienhuis, Phys. Rev. E 83, 061153 (2011).
- [18] K. Ramola and D. Dhar, Phys. Rev. E 86, 031135 (2012).
- [19] E. Domany and E. K. Riedel, Phys. Rev. Lett. 40, 561 (1978).
- [20] E. Domany, M. Schick, J. S. Walker, and R. B. Griffiths, Phys. Rev. B 18, 2209 (1978).
- [21] J. Ashkin and E. Teller, Phys. Rev. 64, 178 (1943).
- [22] R. J. Baxter, Phys. Rev. Lett. 26, 832 (1971).
- [23] L. P. Kadanoff and F. J. Wegner, Phys. Rev. B 4, 3989 (1971).
- [24] J. V. Jose, L. P. Kadanoff, S. Kirkpatrick and D. R. Nelson, Phys. Rev. B 16, 1217 (1977).
- [25] L. P. Kadanoff Phys. Rev. Lett. 39, 903 (1977).
- [26] L. P. Kadanoff, J. Phys. A Math. Gen. 11, 1399 (1978).

- [27] L. P. Kadanoff, Annals of Physics **120**, 39 (1979).
- [28] L. P. Kadanoff and A. C. Brown, Annals of Physics 121, 318 (1979).
- [29] S. Elitzur, R. B. Pearson, and J. Shigemitsu, Phys. Rev. D 19, 3698 (1979).
- [30] J. L. Cardy, J. Phys. A Math. Gen. 13, 1507 (1980).
- [31] P. Ruján, G. O. Williams, H. L. Frisch, and G. Forgacs, Phys. Rev. B 23, 1362 (1981).
- [32] M. Kohmoto, M. den Nijs, and L. P. Kadanoff, Phys. Rev. B 24, 5229 (1981).
- [33] D. Boyanovsky, J. Phys. A Math. Gen. 22, 2601 (1989).
- [34] G. Delfino, Phys. Lett. B **450**, 196 (1999).
- [35] F. Alet et. al., Phys. Rev. Lett. 94, 235702 (2005).
- [36] S. Papanikolaou, E. Luijten, and E. Fradkin, Phys. Rev. B 76, 134514 (2007).
- [37] F. Alet, Y. Ikhlef, J. L. Jacobsen, G. Misguich, and V. Pasquier, Phys. Rev. E 74, 041124 (2006).
- [38] A. Taroni, S. T. Bramwell, and P. C. W. Holdsworth, J. Phys. Cond. Mat. 20, 275233 (2008).
- [39] P. W. Kasteleyn, Physica 27, 1209 (1961); *ibid* J. Math. Phys. 4, 287 (1963).
- [40] H. N. V. Temperley and M. E. Fisher, Phil. Mag. 6, 1061 (1961).
- [41] M. E. Fisher, Phys. Rev. 124, 1664 (1961).
- [42] M. E. Fisher and J. Stephenson, Phys. Rev. 132, 1411 (1963).
- [43] O. J. Heilmann and E. H. Lieb, Comm. Math. Phys.25, 190-232 (1972).
- [44] J. F. Nagle, C. S. O. Yokoi, and S. M. Bhattacharjee, Phase Transitions 13, 236 (1989).
- [45] D. A. Huse, W. Krauth, R. Moessner, and S. L. Sondhi, Phys. Rev. Lett. 91, 167004 (2003).
- [46] R. Kenyon, A. Okounkov, and S. Sheffield, Annals of Math. 163, 1019 (2006).
- [47] K. Damle, D. Dhar, and K. Ramola, Phys. Rev. Lett. 108, 247216 (2012).
- [48] R. W. Youngblood, J. D. Axe, and B. M. McCoy, Phys. Rev. B 21, 5212 (1980).
- [49] R. W. Youngblood and J. D. Axe, Phys. Rev. B 23, 232 (1981).
- [50] H. W. J. Blote and H. J. Hillhorst, J. Phys. A 15, L631 (1982).
- [51] B. Nienhuis, H. W. J. Blote, and H. J. Hillhorst, J. Phys. A 17, 3559 (1984).
- [52] J. Kondev and C. L. Henley, Phys. Rev. B 52, 6628 (1995); Nucl. Phys. B 464, 540 (1996).
- [53] C. Zeng and C. L. Henley, Phys. Rev. B 55, 14935 (1997).
- [54] R. Raghavan, C. L. Henley, and S. L. Arouh, J. Stat. Phys. 86, 517 (1997).
- [55] E. Fradkin, D. A. Huse, R. Moessner, V. Oganesyan, and S. L. Sondhi, Phys. Rev. B 69, 224415 (2004).
- [56] Supplemental Material is available at xxx.aps.org.
- [57] J. Kundu, R. Rajesh, D. Dhar, and J. Stilck, Solid State Phys. Proc. 57, DAE Solid State Phys. Symposium 2011, AIP Conf. Proc. 1447, 113 (2012).
- [58] S. Jin and A. W. Sandvik, Phys. Rev. B 87, 180404(R) (2013).
- [59] S. Wenzel, T. Coletta, S. E. Korshunov, and F. Mila, Phys. Rev. Lett. **109**, 187202 (2012).
- [60] A. Sen, K. Damle, and T. Senthil, Phys. Rev. B 76, 235107 (2007).
- [61] E. Edlund and M. N. Jacobi, Phys. Rev. Lett. 105, 137203 (2010).
- [62] S. Jin, A. Sen, and A. W. Sandvik, Phys. Rev. Lett. 108,

045702 (2012).

- [63] A. Ralko, D. Poilblanc, and R. Moessner, Phys. Rev. Lett. 100, 037201 (2008).
- [64] T. Senthil, A. Vishwanath, L. Balents, S. Sachdev, and M. P. A. Fisher, Science 303, 1490 (2004).
- [65] T. Senthil, L. Balents, S. Sachdev, A. Vishwanath, and M. P. A. Fisher, Phys. Rev. B 70, 144407 (2004).
- [66] A. W. Sandvik, Phys. Rev. B 85, 134407 (2012).
- [67] A. W. Sandvik, Phys. Rev. Lett. **104**, 177201 (2010).
- [68] A. W. Sandvik, Phys. Rev. Lett. 98, 227202 (2007).
- [69] A. Banerjee, K. Damle, and F. Alet, Phys. Rev. B 82, 155139 (2010).
- [70] A. Banerjee, K. Damle, and F. Alet, Phys. Rev. B 83, 235111 (2011)
- [71] R. K. Kaul, Phys. Rev. B 84, 054407 (2011)
- [72] J. Lou, A. W. Sandvik, and N. Kawashima, Phys. Rev. B 80, 180414 (2009)
- [73] R. K. Kaul and A. W. Sandvik, Phys. Rev. Lett. 108, 137201 (2012).
- [74] R. G. Melko and R. K. Kaul, Phys. Rev. Lett. 100, 017203 (2008).
- [75] F. J. Jiang, M. Nyfeler, S. Chandrasekharan, and U. J. Wiese, J. Stat. Mech.: Theory Exp. (2008) P02009.
- [76] K. Chen et. al., Phys. Rev. Lett. 110, 185701 (2013).
- [77] K. Ramola, TIFR thesis, unpublished (2012); available online at http://theory.tifr.res.in/Research/Thesis/

Supplemental Material for "Columnar order and Ashkin-Teller criticality in mixtures of hard-squares and dimers"

In this document we present details of our Monte Carlo algorithm and additional results from our simulations which support the key findings highlighted in the main text.

Transfer-Matrix Based Algorithm

Update Scheme

To simulate the system of dimers and squares on the square lattice, we use the following transfer-matrix based Monte Carlo algorithm which is a variant of the technique developed in Refs. [6–8, 57, 77]. Our variant is designed to ensure that we can work directly in the full-packing limit if needed. In our scheme, we update all objects fully contained in a $2 \times N$ track (two adjacent rows/columns of plaquettes) at once, with the correct weights in the partition function. The steps involved in each update are as follows:

- We empty out all objects that are fully contained within a randomly chosen $2 \times N$ track (horizontal or vertical).
- The remaining objects either lie outside the chosen track (this includes objects which share an edge with the long boundary of the track) or protrude partially into the track. The latter class of objects, which protrude partially into the track, provide excluded-volume constraints that need to be respected when the track is refilled.
- To refill the track with objects lying entirely within the track, we compute the partition function of the track subject to the constraints imposed by objects that protrude into the track. This is done using a standard transfer matrix technique.
- Using this partition function, we generate a configuration with the correct Botzmann weight consistent with the constraints, and re-populate the track. We summarize these steps in Fig. 5 below.

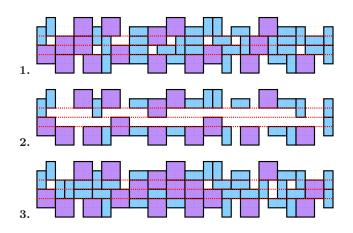


FIG. 5: Steps in the transfer-matrix based algorithm. **1.** The initial configuration of the randomly chosen $2 \times N$ track (red dashed lines), showing objects lying completely within it, objects lying immediately outside it (but sharing an edge with the track), and objects protruding into the track. **2.** All objects lying fully within the track are evaporated. We leave unchanged all objects that lie completely outside the track (not shown) or objects lying immediately outside the track (sharing an edge with the track without protruding into the track), as well as objects that protrude into the track. **3.** The track is re-populated with a new configuration of objects lying entirely within the track, subject to the excluded volume constraints imposed by objects protruding into the track.

To evaluate the weights of the allowed configurations for the purpose of refilling a track, we need to calculate the restricted partition function of this track subject to constraints imposed by objects protruding into the track. We do this by using a standard transfer matrix technique. Below we provide details of this update for a horizontal track.

Details of the Transfer Matrices

We break up the track into a sequence of two-plaquette "rungs", defined as two vertically adjacent plaquettes. After the track is emptied of all objects lying completely within it, these rungs still have areas covered by objects protruding into the track from above and below (as shown in 2. of Fig. 5). These protrusions preclude the occupation of some objects on the rung, and thereby provide constraints on which objects can be re-populated. The four possible types of protrusions (represented by shaded areas) on a given rung are shown in Fig. 6. Based on this underlying "morphology", we assign an index σ to each rung, with $\sigma = 1, 2, 3, 4$ chosen with the convention of Fig. 6.

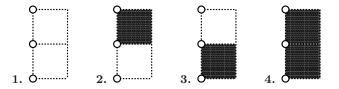


FIG. 6: The four possible underlying morphologies $\sigma = 1, 2, 3, 4$ of a two-plaquette rung, arising from objects protruding into the track from above and below (represented by the shaded areas). $\sigma = 4$ corresponds to a complete blockade.

Next, in order to fill the rung with objects, we focus on the "state" C of a rung, the ways in which objects can be placed on this rung. When the underlying morphology is ignored, there are **six** possible ways of filling a two-plaquette rung, as shown in Fig. 7.

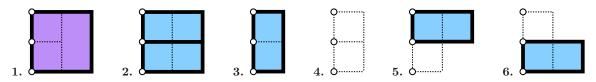


FIG. 7: The six possible states of a two-plaquette rung.

To unambiguously assign objects to each rung, we use the convention that objects are on the rung, if their left edge coincides with the left edge of the rung (represented by open circles in Fig. 7). Our convention is also designed to ensure that the allowed states are influenced *only* by the morphology of the given rung and the one immediately to the right. When the underlying morphology is considered, not all states are allowed. For example, state C = 3 is disallowed if the morphology of the rung is $\sigma = 2, 3, 4$, the state C = 6 is disallowed if the morphology of the rung OR of the rung immediately to the right is $\sigma = 3, 4$, and so on.

We next construct the partition function of the track subject to these constraints and also the excluded volume constraints provided by the objects on the track. Our transfer matrix formalism transfers the state of a two-plaquette rung to the next two-plaquette rung to its *left*, subject to these constraints. So, let $Z_n(C', \sigma')$ be the partition function of an *n*-rung track, where the leftmost rung is filled with the state C', and has an underlying morphology σ' . Then, the partition function of the (n + 1)-rung track, $Z_{n+1}(C, \sigma)$ is given by the recursion relation:

$$Z_{n+1}(C,\sigma) = \sum_{C'} T_{\sigma,\sigma'}(C,C') Z_n(C',\sigma'),$$

$$\tag{7}$$

where $T_{\sigma,\sigma'}(C,C')$ is a 6×6 transfer matrix, consistent with the excluded volume constraints of C and C' and also with the constraints provided by the underlying morphology σ, σ' . We therefore have 16 possible transfer matrices, based on these indices σ, σ' . However, we note that if there is a complete disruption in the track ($\sigma = 4$), the partition function of the track breaks up into a product over partition functions of open chains. We deal with these cases separately since, as we show later, the computational cost is greatly reduced in this case.

Hence, based on the possible combinations $\sigma, \sigma' = 1, 2, 3$ (shown in Fig. 8), there are **nine** possible transfer matrices. We list them below:

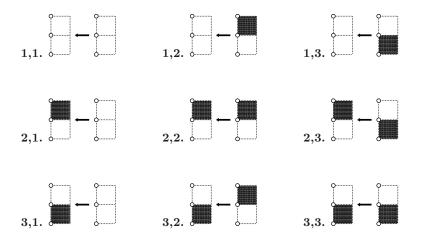


FIG. 8: The nine possible transfers between two rungs, based on the combinations $\sigma, \sigma' = 1, 2, 3$.

It is useful to note that our convention of assigning objects to the rungs, leads to factors of z_v appearing asymmetrically in various entries of the transfer matrices. For example $\mathcal{T}_{1,1}(4,5) = z_v$, since this leaves a vacancy at the bottom of the rung transferred from.

Partition Function

If there are no complete blockades on the track, the partition function is that of a closed chain given by

$$Z_{\text{track}}^{closed} = \text{Tr}(\mathcal{T}_L....\mathcal{T}_3\mathcal{T}_2\mathcal{T}_1).$$
(9)

where L is the size of the lattice and the matrices \mathcal{T}_i are chosen according to the underlying morphology as described above. Here $\mathcal{T}_1 = \mathcal{T}_{\sigma_2,\sigma_1}, \mathcal{T}_2 = \mathcal{T}_{\sigma_3,\sigma_2}, \mathcal{T}_L = \mathcal{T}_{\sigma_1,\sigma_L}$.

If one or more of the rungs on the track is completely blocked ($\sigma = 4$), then the partition function of the track is given by a product of partition functions of open chains. For an open chain where N < L consecutive rungs are allowed for occupation, the partition function is given by

$$Z_{\text{track}}^{open} = \langle \mathcal{L}_{\sigma_N} | \mathcal{T}_{N-1} \mathcal{T}_3 \mathcal{T}_2 \mathcal{T}_1 | \mathcal{R}_{\sigma_1} \rangle, \tag{10}$$

where σ_1 and σ_N represent the morphology of the first and N-th rung respectively. The three right vectors are given by (formally $\mathcal{R}_{\sigma}(C) = \mathcal{T}_{\sigma,4}(C,4)$)

$$|\mathcal{R}_{1}\rangle = \begin{pmatrix} 0\\ 0\\ z_{d}\\ 1\\ 0\\ 0 \end{pmatrix}, \qquad |\mathcal{R}_{2}\rangle = \begin{pmatrix} 0\\ 0\\ 0\\ 1\\ 0\\ 0 \end{pmatrix}, \qquad |\mathcal{R}_{3}\rangle = \begin{pmatrix} 0\\ 0\\ 0\\ 1\\ 0\\ 0 \end{pmatrix}, \qquad (11)$$

and the three left vectors are given by (formally $\mathcal{L}_{\sigma}(C) = \mathcal{T}_{4,\sigma}(4,C)$)

$$\langle \mathcal{L}_1 | = \left(1 \ 1 \ 1 \ z_v^2 \ z_v \ z_v \right), \qquad \langle \mathcal{L}_2 | = \left(0 \ 0 \ 0 \ z_v \ 0 \ 1 \right), \qquad \langle \mathcal{L}_3 | = \left(0 \ 0 \ 0 \ z_v \ 1 \ 0 \right). \tag{12}$$

Choosing a New Configuration

In order to choose a new configuration of objects on this track, we use the following recursive technique.

Open Chain

For an open chain, the state C_N of the leftmost rung is chosen with the probability

$$p(C_N = i) = \frac{\langle \mathcal{L}_{\sigma_N} | i \rangle \langle i | \mathcal{T}_{N-1} \dots \mathcal{T}_3 \mathcal{T}_2 \mathcal{T}_1 | \mathcal{R}_{\sigma_1} \rangle}{\sum_i \langle \mathcal{L}_{\sigma_N} | i \rangle \langle i | \mathcal{T}_{N-1} \dots \mathcal{T}_3 \mathcal{T}_2 \mathcal{T}_1 | \mathcal{R}_{\sigma_1} \rangle},\tag{13}$$

where $|i\rangle$ are the standard 6 × 1 basis vectors. Given this state $|i\rangle$ of the leftmost rung, the state C_{N-1} of the next rung to the right, is then chosen with the probability

$$p(C_{N-1} = j) = \frac{\langle \mathcal{L}' | j \rangle \langle j | \mathcal{T}_{N-2} \dots \mathcal{T}_3 \mathcal{T}_2 \mathcal{T}_1 | \mathcal{R}_{\sigma_1} \rangle}{\sum_j \langle \mathcal{L}' | j \rangle \langle j | \mathcal{T}_{N-2} \dots \mathcal{T}_3 \mathcal{T}_2 \mathcal{T}_1 | \mathcal{R}_{\sigma_1} \rangle},\tag{14}$$

where $\langle \mathcal{L}' | = \langle i | \mathcal{T}_{N-1} \rangle$, acts as the new left vector. We can then recursively populate the entire track using this procedure. Clearly, starting from a given right vector $|\mathcal{R}_{\sigma_1}\rangle$ depending on the morphology of the rightmost rung, one only needs to store the partial products $\mathcal{T}_k \dots \mathcal{T}_3 \mathcal{T}_2 \mathcal{T}_1 | \mathcal{R}_{\sigma_1} \rangle$, of 6×1 vectors at each rung in this algorithm.

Closed Chain

For a closed chain, the state C_L of the first rung is chosen with the probability

$$p(C_L = i) = \frac{\langle i | \mathcal{T}_L \dots \mathcal{T}_3 \mathcal{T}_2 \mathcal{T}_1 | i \rangle}{\sum_i \langle i | \mathcal{T}_L \dots \mathcal{T}_3 \mathcal{T}_2 \mathcal{T}_1 | i \rangle}.$$
(15)

Given this state $|i\rangle$ of the first rung, the state C_{L-1} of the next rung to the right is then chosen with the probability

$$p(C_{L-1} = j) = \frac{\langle i | \mathcal{T}_L | j \rangle \langle j | \mathcal{T}_{L-1} \dots \mathcal{T}_3 \mathcal{T}_2 \mathcal{T}_1 | i \rangle}{\sum_j \langle i | \mathcal{T}_L | j \rangle \langle j | \mathcal{T}_{L-1} \dots \mathcal{T}_3 \mathcal{T}_2 \mathcal{T}_1 | i \rangle},$$
(16)

and similarly for the rest of the chain (as for the open chain), until the entire track is filled. Thus, in the case of a closed chain, one needs to store the partial products of 6×6 matrices at each rung.

We note that the algorithm described above *does not reject* any configurations. This is particularly useful when studying high density phases, where local algorithms often encounter "jamming". This algorithm is naturally extendable to updates of wider tracks, where the size and the number of the transfer matrices grows with the number of rows/columns considered. We also note that this algorithm is quite computationally efficient. For large lattice sizes and high densities, the probability of encountering a periodic track falls rapidly. To update a single open track, only storage of order 6L numbers is required in an $L \times L$ system. In the rare cases when we encounter a periodic track, we

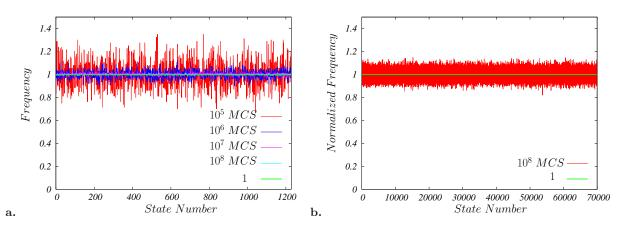


FIG. 9: Frequency of occurrence of states in a Monte Carlo simulation of a 4×4 periodic lattice **a**. at full-packing **b**. for a general $v \neq 0$ (normalized by its weight in the partition function). All states are sampled with a frequency approaching 1 as the number of Monte Carlo steps (MCS) are increased.

need storage of order 36L to update it. Naturally, the rarity of periodic tracks also implies that the algorithm does not change winding sectors (defined exactly as in the usual dimer model) easily for a large system. This is in principle a draw-back compared to loop algorithms or pocket-algorithms, both of which can be readily generalized for use in the present problem, and may change sectors more easily (we have not explored this in any detail).

In our simulations, we always start in the zero-winding sector, and our results for the larger values of L shown in the main text are therefore averages over the zero-winding sector. However, as is well-known in the context of interacting dimer models, the restriction to zero-winding in the microscopic model simply corresponds to periodic boundary conditions for the coarse-grained heights. Therefore, it does not change our conclusions. Finally, we note that a full Monte-Carlo sweep, requiring us to randomly choose $\mathcal{O}(L)$ different tracks and update their interior configurations, requires of order $\mathcal{O}(L^2)$ operations, making the time required comparable to that of other available schemes, while being rejection-free.

Detailed Balance and Ergodicity

Since the new configurations are chosen with the correct weights from the "restricted" partition function, this algorithm trivially satisfies the detailed balance criterion. The question of ergodicity is more subtle. To check that the algorithm samples all available states of the system, we have performed the following numerical check.

We enumerate all possible states on a 4×4 lattice with periodic boundary conditions. For the full-packing case (no vacancies), there are 1228 possible configurations of squares and dimers. Using this explicit knowledge of all the states, we monitor the frequency with which each state is sampled in our simulations. We choose activities such that all fully-packed states have unit Boltzmann weight and states with vacancies have zero weight. In this case, we have checked that for a large enough number of Monte Carlo steps, all allowed states are sampled with equal frequency. In addition we have checked that the variance of this frequency decreases as $\frac{1}{N_{MC}}$, where N_{MC} represents the number of Monte Carlo steps. In Fig. 9 a. we plot this frequency table for different numbers of Monte Carlo samplings.

We have also enumerated all possible states for this small sample when $v \neq 0$. In this case there are 69941 configurations of dimers, squares and vacancies available to the system. We check explicitly that each one of these states is sampled with the correct probability given by

$$p(\mathcal{C}_{dsv}^{*}) = \frac{w^{N_{d}^{*}} v^{N_{v}^{*}}}{\sum_{\mathcal{C}_{dsv}} w^{N_{d}} v^{N_{v}}},$$
(17)

where N_d^* and N_v^* are the number of dimers and vacancies in the configuration C_{dsv}^* , and N_d and N_v are the number of dimers and vacancies in the configuration C_{dsv} . The sum is over all possible configurations of the system. In Fig. 9 **b**., we plot the frequency of the occurrence of each of the 69941 configurations in our simulations, normalized by the above probability. We find that the normalized frequency of each of these states converges to 1, confirming the ergodicity of our algorithm (for small lattice sizes).

Additional Numerical Evidence

Finally, we use our Monte Carlo update scheme to perform large scale simulations on the lattice gas of dimers and squares on the square lattice. Recent simulations of the hard-square lattice gas have shown the necessity of simulations on large system sizes to fully understand the nature of scaling in such hard-core systems with columnar ordering [17, 77]. The columnar ordered state is relatively unstable to the presence of vacancies, as compared to sublattice ordering, and is characterised by large correlation lengths. We therefore perform simulations on lattices of sizes up to 1024×1024 in order to fully elucidate the phase diagram of this system.

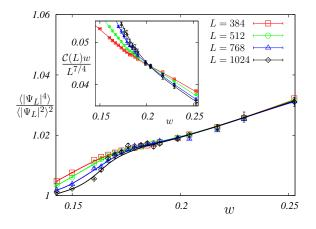


FIG. 10: Phase transition along I, the fully-packed boundary SD, (v = 0) corresponding to the pure squares and dimers mixture. The above figure shows the Binder-ratio $\langle |\Psi_L|^4 \rangle / \langle |\Psi_L|^2 \rangle^2$ ($\Psi_L \equiv \sum_{\vec{r}} \psi(\vec{r})$) sticking for $w > w_c^{(0)} \approx 0.198(2)$ signalling a v = 0 power-law columnar ordered phase for $w > w_c^{(0)}$. Inset shows $C(L) = \langle |\sum_{\vec{r}} \psi(\vec{r})|^2 \rangle / L^2$ scaled by $L^{7/4}/w$ for various L. The curves cross at $w_c^{(0)}$, consistent with $\eta(w_c^{(0)}) = 1/4$.

We use the convention $v = z_v/\sqrt{z_s}$, $w = z_d/z_s^{1/4}$ and $z_s + z_d^2 + z_v^4 = 1$. In our simulations, we focus on three cuts through the phase diagram (Fig. 2 of main text) enumerated below.

I: The fully-packed boundary SD, (v = 0) corresponding to the pure squares and dimers mixture. We find that the system exhibits a KT transition from the square-rich columnar ordered phase to a power-law ordered dimer-rich phase above the critical point $w_c^{(0)} = 0.198(2)$. The details of the power law correlations are provided in Fig. 2 of the main text. In Fig. 10 we display the sticking of the Binder ratio $\langle |\Psi_L|^4 \rangle / \langle |\Psi_L|^2 \rangle^2$ ($\Psi_L \equiv \sum_{\vec{r}} \psi(\vec{r})$) for $w > w_c^{(0)}$ along I, signalling a power-law ordered phase in this region.

II: A trajectory passing through a generic point on the phase boundary separating the square-rich columnar ordered phase from the disordered squares-dimers-vacancy fluid phase. In our simulations, we move along the trajectory

$$z_d = \alpha z_v,\tag{18}$$

where $\alpha \approx 2.54947$. This corresponds to the trajectory $w = \alpha v(1 + w^2 + v^4)^{1/4}$. We find that in this case the transition is of second order, with a critical point at $P \equiv (w_c, v_c) = (0.1600(1), 0.0623(1))$. In Fig. 11 (a), we display the critical crossing of the columnar order parameter $C(L) = \langle |\sum_{\vec{r}} \psi(\vec{r})|^2 \rangle / L^2$ scaled by $L^{2-\eta_2}$ at this critical point P, consistent with Ashkin-Teller behaviour with $\eta = \frac{1}{4}$. We find a good collapse of these curves with the scaling exponent $\nu = 1.70(5)$ (displayed in Fig. 4 of main text). In Fig. 11 (b) we display the critical crossing of the real part of the order parameter $\Re(L) = \langle |\sum_{\vec{r}} \operatorname{Re}(\psi^2(\vec{r}))|^2 \rangle / L^2$ scaled by $L^{2-\eta_2}$, with $\eta_2 = 0.70(5)$, at this point P. Once again, these curves show a good collapse with the scaling exponent $\nu = 1.70(5)$ (displayed in Fig. 4 of the scaling exponent $\nu = 1.70(5)$ (displayed in the inset of Fig. 4 of the scaling exponent $\nu = 1.70(5)$ (displayed in the scaling collapse of the Binder ratio (as displayed in the main text. We also estimate $\nu = 1.70(5)$ from the scaling collapse of the Binder ratio (as displayed in Fig. 11 (c)). The error estimates are obtained by varying ν until the quality of the collapse deteriorates appreciably.

III: The boundary VS, (w = 0) corresponding to the hard-square lattice gas. Once again, we find that the system displays a second order phase transition to a columnar ordered state as the density of squares is increased. We display numerical results in the vicinity of this transition in Fig. 12. The first of these figures shows the columnar order parameter $C(L) = \langle |\sum_{\vec{r}} \psi(\vec{r})|^2 \rangle / L^2$ scaled by $L^{7/4}$ vs. v for different values of the system size L. The curves display a sharp-crossing, which is consistent with $\eta = \frac{1}{4}$ at this transition. Using this as a prior, we obtain the precise location

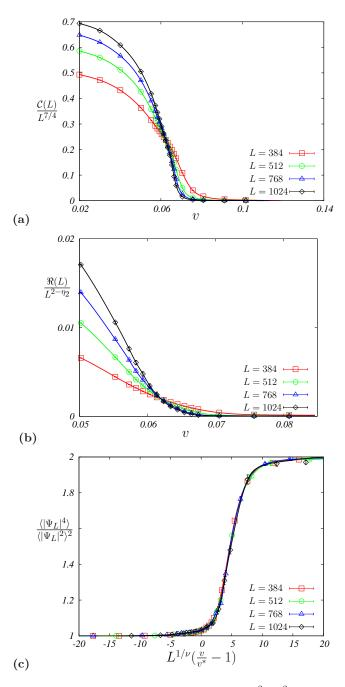


FIG. 11: Phase transition along II, defined in Eq. 18. (a) $C(L) = \langle |\sum_{\vec{r}} \psi(\vec{r})|^2 \rangle / L^2$ scaled by $L^{7/4}$ plotted as a function of v, for different values of the system size L. The curves show a sharp crossing, allowing us to estimate the location of the critical point at $v_c = 0.0623(1)$ (the corresponding value of w_c is therefore $w_c = 0.1600(1)$). (b) $\Re(L) = \langle [\sum_{\vec{r}} \operatorname{Re}(\psi^2(\vec{r}))]^2 \rangle / L^2$ scaled by $L^{2-\eta_2}$ as a function of v for different values of the system size L. The curves again cross at the value of v_c estimated above when η_2 is chosen as $\eta_2 = 0.70(5)$. (Inset) Scaling collapse of $\Re(L)/L^{2-\eta_2}$ using the value $\nu = 1.70$ for the correlation length exponent. Note that these estimates of η_2 and ν satisfy the Ashkin-Teller relation $\eta_2 = 1 - 1/(2\nu)$ within errors. (c) Scaling collapse with $\nu = 1.70(5)$ of Binder-ratio $\langle |\Psi_L|^4 \rangle / \langle |\Psi_L|^2 \rangle^2$ ($\Psi_L \equiv \sum_{\vec{r}} \psi(\vec{r})$) for various L.

of the critical point from the data displayed in the second figure. This gives us the estimate $v_c^* = 0.3180(3)$. This is fed back into our analysis of the data shown in the first figure, and used to collapse this data into a scaling collapse with ν as an adjustible parameter (displayed in Fig. 3 of main text). This yields the estimate $\nu^* = 0.92(3)$ quoted in the main text. The error-estimate is obtained by varying ν until the data collapse deteriorates appreciably. Finally, in the third figure, we show the L dependence of the alternate two-fold order parameter T defined in the main text for

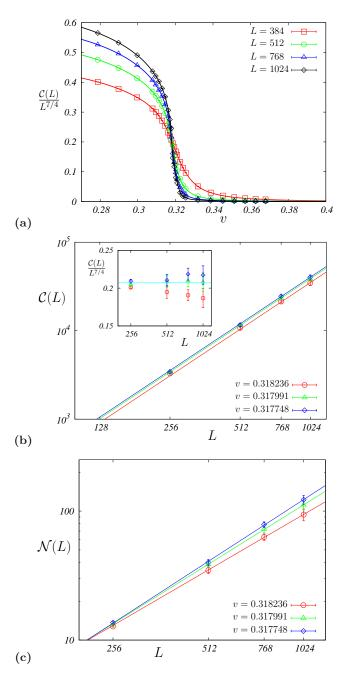


FIG. 12: Phase transition along *III* (the boundary VS with w = 0), corresponding to the hard-square lattice gas. (a) The figure shows the columnar order parameter $C(L) = \langle |\sum_{\vec{r}} \psi(\vec{r})|^2 \rangle / L^2$ scaled by $L^{7/4}$ plotted as a function of v for different values of the system size L. The sharp crossing seen is consistent with the fact that $\eta = \frac{1}{4}$ at this transition. Our estimate of the transition point is $v_c^* = 0.3180(3)$ (see data in next figure). (b) A precise estimate of the phase transition point v_c^* along *III* (the boundary VS with w = 0), is obtained by comparing the quality of power-law fits of C(L) to the form $aL^{7/4}$ for various v in the critical region. The figure shows the data at three values of v along with the best power-law fit curves. The inset shows the L dependence of $\frac{C(L)}{L^{7/4}}$ at these three values. From this we see that the power-law fit to $aL^{7/4}$ works best at $v_c^* = 0.317991$ (this corresponds to $z_s = 97.8$, $z_v = 1$, $z_d = 0$ in the original parametrization of Z_{dsv}). The value quoted in the main text, *i.e.* $v_c^* = 0.3180(3)$, rounds off this value to four decimal places and includes an error estimate that corresponds to the spacing between the values of v at which we have measured this L dependence. (c) The figure shows the L dependence of $\mathcal{N}(L) = \langle (\sum_{\vec{r}} T(\vec{r}))^2 \rangle / L^2$ (with $T(\vec{r})$ defined in main text) at three values of v in the critical region, along with the best-fit power-law curves $bL^{2-\eta_2}$ at these values of v. The best-fit values of the power-law exponent η_2 depends sensitively on the value of v in this critical region. We find that the postulated power-law fit works appreciably better at $v_c^* = 0.317991$ (identified in previous figure the power-law form $aL^{7/4}$) as compared to neighbouring values of v. The corresponding best-fit estimate of η_2 is $\eta_2^* = 0.46$.

the hard-square lattice gas. Fitting the *L* dependence of $\mathcal{N}(L) = \langle (\sum_{\vec{r}} T(\vec{r}))^2 \rangle / L^2$ to a power-law form $bL^{2-\eta_2^*}$ yields the estimate $\eta_2^* = 0.46(3)$ quoted in the main text. The error-bar on η_2^* is relatively large because of the sensitive dependence of the best-fit η_2 on the estimated value of v_c^* .