Iron based superconductors: A brief overview

Haranath Ghosh and Smritijit Sen

Indus Synchrotron Utilization Division, Raja Ramanna Centre for Advanced Technology, Indore – 452013.

Fe-based superconductors were discovered in 2008. This discovery with T_c values up to 56 K, generated a new belief in the field of superconductivity. Till its discovery, high temperature superconductivity in cuprates, created a prejudice that Cu-oxides are essential building blocks for a high temperature superconducting material. These Fe based superconductors do not contain Cu-O planes (some of the materials are even O free). It will be argued in this review, that these iron pnictide and chalcogenide (FePn/Ch) superconductors have Fe electrons at the Fermi surface together with an unusual Fermiology that can change rapidly with doping. This may lead to very different normal and superconducting state properties compared to electron-phonon coupled "conventional" those in standard superconductors. There are a large number of evidences showing that superconductivity, magnetism, orbital fluctuations are intimately related and coexist in these materials although the mechanism of superconductivity in these compounds is still unknown. The electronic specific heat, $2\Delta/$ k_BT_c ratio, phase diagrams, isotope effect, crystal structures and there correlation to T_c from various available experimental data are main inputs of this review to show the above.

INTRODUCTION

As iron has strong local magnetic moment, it is usually considered deleterious to superconductivity, the recent discovery of high temperature superconductivity at 26 K in LaFeAsO doped with F on the oxygen site in 2008 is one of the exceptions [1]. Other such examples of exceptions are Th_7Fe_3 ($T_c = 1.8$ K)[2], U_6Fe ($T_c = 3.9$ K)[3], $Lu_2Fe_3Si_5$ ($T_c = 6.1$ K)[4]. Furthermore, Fe itself under pressure is a superconductor with $T_c=1.8$ K at 20 Gpa [5]. Fe based superconductors do not have any copper-oxide layers which are thought to be essential ingredient for high T_c cuprates. In fact some of the Fe-based superconductors with record T_c of around 56 K, neither contains Cu nor O, e.g., $Gd_{0.8}Th_{0.2}FeAsO$, $Sr_{0.5}Sm_{0.5}FeAsF$ and $Ca_{0.4}Nd_{0.6}FeAsF$ [6]. Fe based superconductors also known as Fepnictides ("FePn" where Pn is As or P) have extended its family to include iron chalcogenides ("FeCh" where Ch includes S, Se and Te). We

shall firstly discuss about structural aspects and its correlation to T_c in these compounds below. Strikingly, more than 3000 papers have already been published about Fe-based superconductors. These suggest that the superconductivity may be related to the coexistent magnetism, orbital fluctuation and primarily not due to phonon. The properties of the FePn/Ch superconductors are fundamentally different both from those of a conventional electron-phonon coupled superconductor and from those of the high T_c cuprates. It is accepted (by now) that the superconducting pairing symmetry in high T_c cuprates is $d_{x^2-y^2}$ kind corresponding to l=2orbital angular momentum. Such type of unconventional order parameter allows finite electronic excitations remaining even at $T \rightarrow 0$. This is in contrast to a clean conventional superconductor, where the electronic excitations are suppressed (exponentially) below T_c by opening a gap in the electronic spectrum. Such existence of finite electronic excitations well below T_c is also found from numerous experimental studies in Fe-based superconductors. While superconducting order parameter symmetry and the mechanism responsible are still unknown, it is apparently not conventional s wave symmetry. Neutron scattering measurements provide convincing evidence for a sign change in the superconducting energy gap on different parts of the Fermi surface in a number of compounds. Thus Febased superconductors are not only unconventional but also different from high- T_c cuprates. We shall argue that Fe-based superconductors are different from others in a number of ways; (a) coupling of magnetism, superconductivity and orbital degrees of freedom --- possible connection of structural transition to orbital degree than lattice. In a number of cases structural and magnetic transition temperatures are identical. (b) The specific heat jump scales very differently than other conventional as well as unconventional superconductors. (c) They have very different Fermi-ology made of Fe-d electrons than other classes of superconductors which changes drastically with electron or hole doping. (d) Although numerous theoretical/experimental data suggest to multiband Fermi surface and multi-gap, there are strong spectroscopic evidences of two –gaps (i) one large and (ii) small gaps giving rise to two sets of $2\Delta/k_BT_c$ ratios, averaging about 7 and 3 respectively. (d) Unlike conventional superconductors Fe-based superconductors do not exhibit any O istope effect but Fe istope effect instead. (e) The spin susceptibility in a large number of compounds produces linear temperature dependencies. (f) Spin resonance energy which is also observed in high T_c cuprates, scales with T_c linearly. We shall follow in the rest of the article providing support to the above directions from available theoretical and experimental studies.

STRUCTURAL ASPECTS AND CORRELATION TO \boldsymbol{T}_c

There are a large number of Fe-based compounds (see Fig. 1) which may broadly be classified into two categories viz, Fe-pnictides (*FePn*) and Fe-

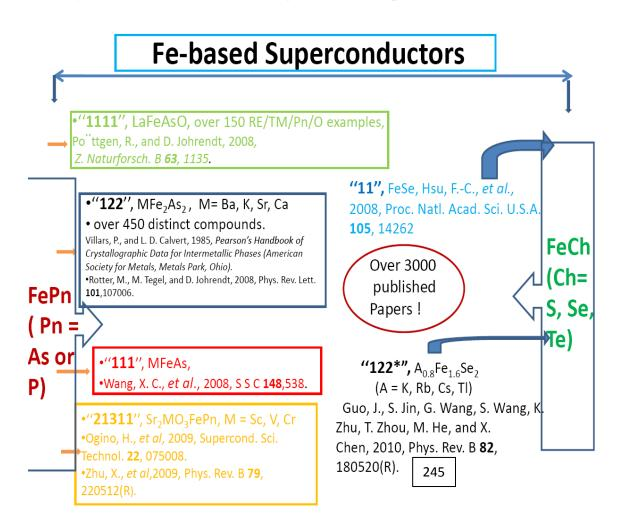


Figure1.*Families of Fe-based superconductors along with discoverers and associated references.*

chalcogenides (*FeCh*). The former can further be classified into four categories whereas the later into two, giving rise to a total of six categories of Fe-based materials as presented in Fig.1. First category of Fe-based materials, known as 1111 compounds, is made up of the combinations of elements, rare-earth (*La*, *Sm*, *Gd* etc.)-transition metal (*Fe*, *Co*, *Ni*....)-pnictogen (*As*, *P*)-oxygen; more than 150 such compounds are possible [7] out of which several are superconductors. In Fig. 2 we present crystal structure of *LaOFeAs* which is representative of 1111 family. They have the tetragonal, *tP*8 ("t" means tetragonal, "*P*" means "primitive" or no atoms in either the body or face centre, 8 atoms per unit cell) *ZrCuSiAs* (prototypical compound) structure with 2D layers of *FeAs*. They belong to space group *P*4/*nmm* with space group number 129 (tetragonal). These

materials undergo tetragonal to orthorhombic structural transition and have space group Cmma or P112/n or P2/c in the orthorhombic phase.

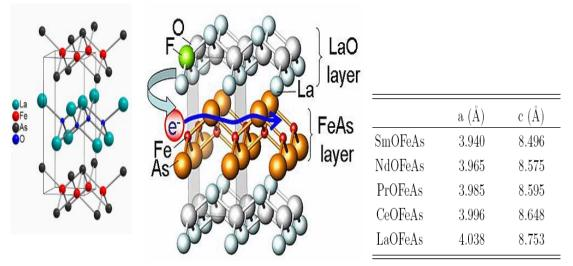


Figure2. Crystal structures of LaOFeAs compound a representative of 1111 family with lattice parameters on the right ($c/a \sim 2.16$).

The most studied and probably the largest numbers of superconductors are in the 122 family which are made up of combinations of metallic alkaline earth (Ba, K, Ca, Sr, ...)-transition metal (Fe, Co, Ni...)-pnictogen (As,P). More than 450 compounds are possible within these combinations (see the reference in Fig.1). Crystal structure of $BaFe_2As_2$ is presented in Fig. 3. These materials do not have any oxygen; hence instead of *LaO* layer that

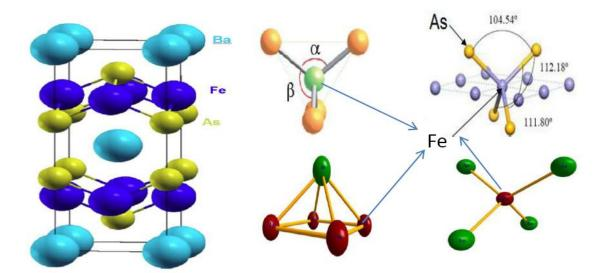


Figure3. Crystal structure of $BaFe_2As_2$ and others in the 122 family. FeAs₄ tetrahedron in different orientations, various As - Fe - As bond angle, Fe - As - Fe bond angle, pnictogen height from the Fe-plane is shown. These parameters strongly influence superconducting properties.

separates FeAs layers in 1111 compounds are replaced by a single *Ba* atom. Similar to the 1111 compounds they are also in tetragonal structure (with 2D FeAs planes common to all the Fe-based materials) with tI10, standard $ThCr_2Si_2$ structure. Here `t' stands for tetragonal, "I 10" refer to the fact that there is an atom at the centre of the 10 atom unit cell. They have the same structure as that of the first discovered heavy fermion superconductor, $CeCu_2Si_2$ [8]. $BaFe_2As_2$ has T_c of 38 K on potassium (K) doping and was discovered by Rotter *et al.*,[9].

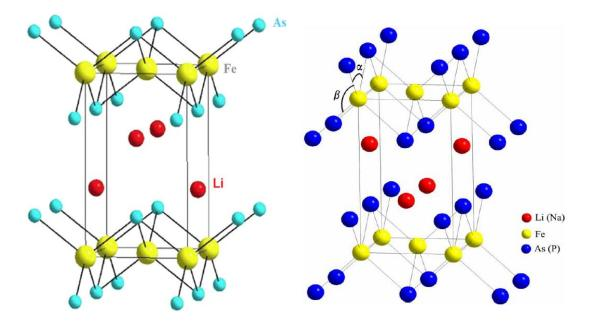


Figure4. Typical crystal structures of 111 LiFeAs. The left Figure is taken from [10] whereas the right figure from [11].

The "111"-type iron-based superconductors crystallize into a Cu_2Sb -type structure with P4/nmm symmetry, as shown in Figure 4. In the layered structure, iron pnictide and a *Li* or *Na* layer are stacked alternately. Fe atoms are in a four-fold coordination, forming a *FeAs* (*P*)₄ tetrahedron (see right hand side figure of Fig. 3). Table 1 shows the parameters of these crystal structures. These compounds have varied c/a ratio compared to other classes discussed above, *e.g.*, c/a = 1.684 for *LiFeAs*, =1.782 for *NaFeAs* and 1.634 for *LiFeP* respectively. The crystal lattice parameters of *LiFeP* are the smallest among the three "111" compounds. The bond angle for a regular tetrahedron (cf. Fig.3) is about 109.47°. From Table 1, we can see that for both *NaFeAs* and *LiFeP*, the *FeAs*(*P*)₄ tetrahedron approaches the regular one, while the *FeAs*₄ tetrahedron for *LiFeAs* shows elongation along the *c*-axis, which leads to a much smaller *As*–*Fe*–*As* (two-fold) angle and a larger anion height from *As* atom to *Fe* plane than

	a (Å)	c (Å)	α^a	β^{a}	Anion height (Å)
LiFeAs	3.776	6.358	102.8	112.9	1.51
NaFeAs	3.949	7.039	108.3	110.1	1.43
LiFeP	3.692	6.031	108.6	109.9	1.33

that of *NaFeAs*. Correlations of various angles of As-Fe-As tetrahedron, anion height from As atom to Fe plane (pnictide height) with T_c is discussed below.

Note: * α and β denote the two-fold and four-fold bond angle of the FeAs(P)₄ tetrahedron, respectively.

Table 1. Crystal structure parameters for "111"-type superconductors under ambient pressure and room temperature.

The rest family of *FePn* materials, 21311 (sometimes also called the 42622) is shown in Fig. 5. The structure in Fig. 5 can be visualized as layers of 122, $SrFe_2P_2$ alternating with perovskite $Sr_3Sc_2O_6$ layers (so $SrFe_2P_2$ together with $Sr_3Sc_2O_6$ making it to $Sr_4Sc_2O_6Fe_2O_2$ and hence the name 42622). Intercalation of further layers of atoms between the *FeAs* layers to try to increase T_c by expanding the *c* axis has so far [12] resulted in T_c s up to 47 K. This family has same space group, P4/nmm, space group number 129. The symbol *nmm* means symmetric about mirror planes perpendicular to the two equal tetragonal axes (*a* and *b*) and that for the third, unequal tetragonal axis (*c* -axis) the symmetry operations that

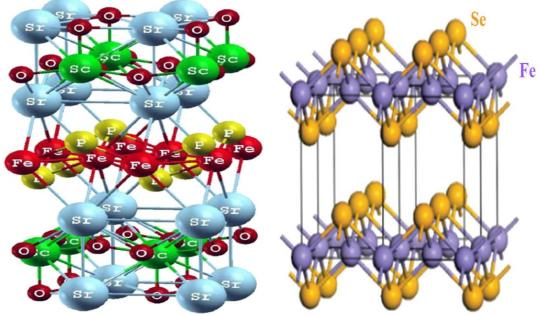


Figure 6. Lattice structure of Sr_2ScO_3FeP taken from [12] (left side). Lattice structures of 11 structure (first category on the right hand side of Fig.1) FeSe taken from [13]. For details see text.

bring the crystal back to itself are called glide plane symmetry, where the n glide involves reflecting about a mirror plane parallel to the c -axis followed by a translation along 1/2 of the face diagonal.

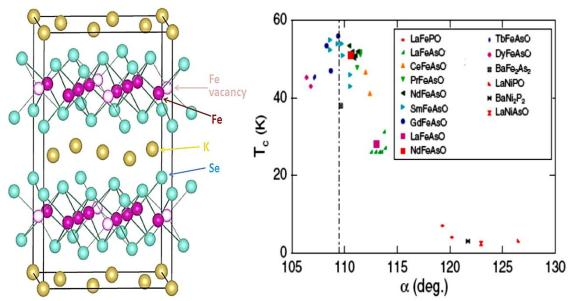


Figure 7. (*left*) Typical crystal structure of 122^* materials, has reduced symmetry due to ordered Fe vacancies (compare with Fig. 3). (Right) Variation of superconducting transition temperature (T_c) with angle As - Fe - As defined in Fig.3 and Table-I, taken from [13].

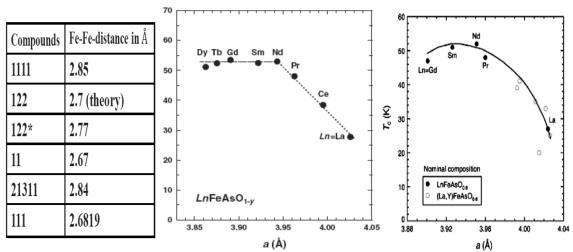


Figure.8 (left) Typical Fe - Fe distances in various Fe-based compounds. They are small indicating that the Fermi surface would principally be made of Fe - 3d. The right hand side figures present variation of T_c with lattice constants. The extreme right figure presents the same as the middle figure but includes results for Y replacing La in1111 compounds.

The most recent FePn/Ch structure discovered (Fig. 7, left) with superconductivity ($T_c = 32 K$) is an ordered defect alteration of the 122 $BaFe_2As_2$ structure (called the "122*" structure herein), written as $A_{0.8}Fe_{1.6}Se_2$ or sometimes $A_xFe_{2-y}Se_2$ (A = K, Rb, Cs, Tl), where the

ordered arrangement of *Fe* vacancies below structural transition on the inequivalent Fe sites (in the ideal case Fe2 sites are fully occupied, Fe1 sites are fully unoccupied) has important influence [15,16] on the measured properties, including superconductivity. These materials have exceptionally high Neel temperature ($T_N > 500 K$) and magnetic moment ($\sim 3 \mu_B/\text{Fe-}$ This family is often called "245" because of its parent atom). compound $A_{0.8}Fe_{1.6}Se_2 \equiv A_2Fe_4Se_5$. This structure may alternatively be viewed as *FeSe* intercalated with *K*, *Rb*, *Cs*, *Tl*, or combinations thereof. The unit cell for the tetragonal 122* ordered defect structure is larger than that for the tetragonal 122 by $\sqrt{5} \times \sqrt{5} \times 1$ in the *a*, *b*, and *c* axis directions, respectively; see [15,16] for further diagrams. The 122* (or the 245) structure has the reduced I4/m symmetry (space group 87) below the defect ordering transition $T_{\rm s}$ (vs I4/mmm of the 122 structure at higher temperatures) the ordered-defects cause loss of mirror plane symmetries in the x and y directions of the 122 structure when the Fe1 sites are empty (compare Fig. 3 with Fig. 7). Therefore, four of the six structures belong to P4/nmm, space group number 129. The other two MFe_2As_2 (122) and (122*/245) have I4/mmm (space group number 139) and I4/m (space group number 87) respectively.

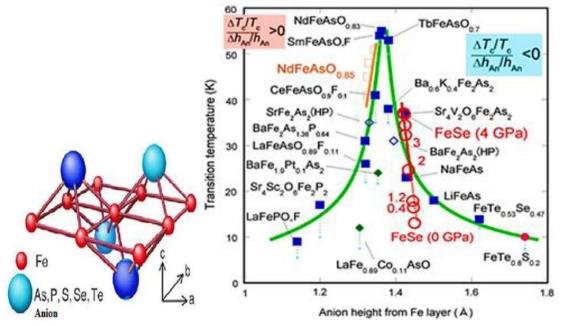


Figure 9. Variation of T_c as a function of anion height of all Fe-based materials (some of the results presented are under pressure see [17] for details). When the pnictide height (see the left figure) approaches 1.4 Å highest T_c is obtained.

Fig. 9 shows a symmetric curve with a peak around 1.38Å. The zeroresistivity temperatures at ambient pressure are indicated by small lightblue circle. Filled diamonds indicate the data at ambient pressure. This dependency of anion height with T_c is an important correlation with structural aspects as it may help search for new Fe-based superconductors with higher T_c and also shed light on the mechanism of Fe-based superconductors. We shall come back to the discussion of figure 9 when presenting isotope effect in these materials. Correlation of superconducting T_c with various structural parameters are demonstrated in Fig. 7 (right), Fig. 8 and 9 respectively. It is clear that irrespective of mechanism of superconductivity highest T_c are attained only for $\alpha \sim 110^\circ$ (Fig.7), lattice parameter 3.96 Å (Fig.8) and anion height 1.38 Å (Fig.9) respectively close structural indicating correlation between aspects and superconductivity in these materials.

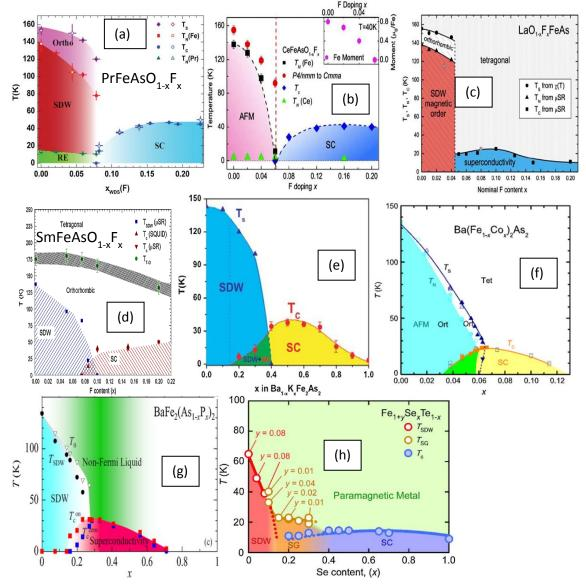


Figure 10. *Phase diagrams of Fe-based materials: 1111 (a-d), 122 (e-g), 245(h) (taken from [18,19,20]).*

PHASE DIAGRAMS

Phase diagrams of different classes of Fe-based superconductors are presented in Fig. 10. Phase diagrams (a) to (d) correspond to various 1111 materials. Figures 10 (e to f) correspond to various 122 materials whereas 10 (h) is for 245 materials for details of these phase diagrams see various references in [18,19,20]. Out of all these, phase diagrams of 122 materials are well established due to availability of good quality samples. These materials (122) are also most extensively studied and very large number of materials exists in this family, as one can dope on any of the three sites M (e), Fe (f) or As (g). These phase diagrams are obtained through resistivity, spin susceptibility, μ SR measurements etc.; see for example various references in [18, 19, 20]. These materials have well established magnetism and superconductivity coexistence. The magnetism is caused by spin density wave (SDW) type transition seen in resistivity, spin susceptibility and neutron scattering measurements. It is worth noting that there exists structural transition (T_s) together with the SDW transition and for M-site doped materials they are identical or nearly identical whereas for Fe-site doping (with Co) it differs as doping increases. The trend is also similar in case of As-site doped materials. These constitute the central theoretical and experimental studies of Fe-based materials. In 1111 materials while SDW and structural (tetragonal to orthorhombic) transitions are present but there are no significant coexistence between the SDW and superconductivity (SC) is observed. While structural transition is always slightly higher than the SDW transition, phase diagram for the Sm-compound came as a surprise, the T_s is way above SDW transition, casting doubt about earlier understanding that the structural, magnetic and superconducting transitions are intertwined. Below is a detailed comparison of T_{s} and T_{sDW} among 1111 and 122 alongwith other Fe-based compounds. It is noticeable that for 122, 11 un-doped compounds they are identical whereas the difference between them decreases as sample quality improves for 1111 compounds $(2^{nd} rows)$.

Material	TS(K)	TSDW(K)	Reference
LaFeAsO	158	134	Luetkens et al.,[18]
PrFeAsO	154	135	Rotundu et al.,[18]
CeFeAsO	155 151	140 145	Zhao et al., [18] [20]
NdFeAsO	150 143	141 137	Qiu et al., [21], Chen et al., [21] Tian et al. [21].
SmFeAsO	175	135	Martinelli et al. [18], Drew et al., [18].

GdFeAsO	135	???	C. Wang et al., [22].
SrFeAsF	180	133	Xiao et al.,[22]
CaFeAsF	134	114	Xiao et al.,[22].
BaFe ₂ As ₂	142	142	Huang et al.,[23]
SrFe ₂ As ₂	205	205	Krellner et al. [23]
CaFe ₂ As ₂	171	171	Ronning et al.,[23]
EuFe ₂ As ₂	190	190	Tegel et al., [23]
FeTe	72	72	Mater. Res. Bull. 10 , 169; Phys. Rev. B 81 , 094115.
FeSe	90		Phys.Rev. Lett. 103, 057002.
LiFeAs			X.C. Wang et al., SSC 148 , 538.
$Na_{1-\delta}$ FeAs	50	40	Phys. Rev. B 80, 020504(R).
$K_{0.8}Fe_{2-y}Se_2$	578/551	559/540	arXiv:1102.3674 ;EPL 94 , 27008
$Rb_{0.8}Fe_{\{2-y\}}Se_2$	540	534	Liu et al. (2011) EPL 94 , 27008.
$Cs_{0.8}Fe_{\{2-y\}}Se_2$	525	504	Liu et al. (2011) EPL 94 , 27008.
Sr ₂ VO ₃ FeAs	Sample sensitive	155 K	Cao et al., Phys. Rev. B 82, 104518.

Landau theory states that two simultaneous phase transitions that interact with each other (*i.e.*, are not simultaneous due to coincidence) and break different symmetries result in a first order transition. Wilson et al. (2009), in their neutron scattering experiments on a high quality single crystal of $BaFe_2As_2$, found that both the structural and magnetic transitions at 136 K are second order. Tegel et al., (2008) [23] argued from their measurements of the lattice order parameter [$P = \frac{a-b}{a+b}$, where a and b are the orthorn orthorn bar in the sector of the orthorhombic axes' lengths] in $M = Sr(T_s = 203 K)$ and $Eu(T_s = 203 K)$ 190 K) that, despite their measured cell volume discontinuity at T_S in $SrFe_2As_2$, all of the MFe_2As_2 starting compounds undergo in fact second order structural phase transitions. In light of the prediction of Landau theory, then either the simultaneity of T_S and T_{SDW} are coincidental or there should be some higher temperature precursor of one of the transitions that breaks that transition's symmetry at a higher temperature. Ghosh et al., (2012) [24] showed that if T_S is due to orbital modulations and T_{SDW} is interorbital in origin due to nesting of Fermi Surface then they can occur simultaneously. Before we conclude to this section we shall describe

isotope effect in these materials which is known as diagnostics of electronphonon mediated BCS superconductivity.

ISOTOPE EFFECT

superconductivity Co-existence of and magnetism in FePn superconductors, show a strong sensitivity to the crystal lattice, suggesting the possibility of unconventional electron-phonon coupling. Liu et al., reported the effect of oxygen and iron isotope exchange on T_c and the spindensity wave (SDW) transition temperature (T_{SDW}) in the SmFeAsO_{1-x}F_x and $Ba_{1-r}K_rFe_2As_2$ systems [25] (see fig. 11). They also conclude that the impact of oxygen isotope effect on T_c and T_{SDW} is very small whereas iron isotope effect exponent α_c is about 0.35 (for full isotope effect α_c = 0.5). Another important thing is that exchange of iron isotope affect T_c and T_{SDW} same way. So electron-phonon interaction plays a significant role in these FePn superconductors but strong magnon-phonon coupling creels conventional electron-phonon coupling and makes it unconventional.

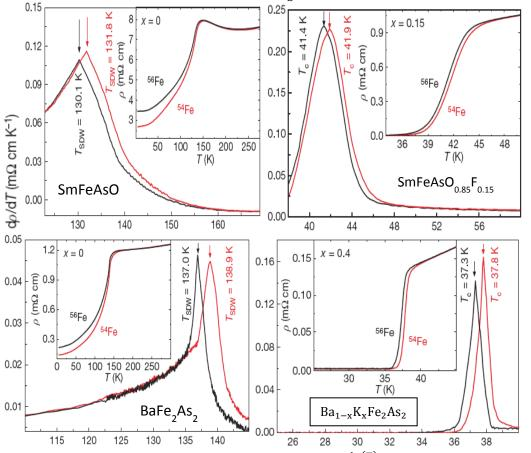


Figure. 11 Temperature dependence of $\rho(T)$ and $\frac{d\rho(T)}{dT}$ with Fe istope ⁵⁶Fe & ⁵⁴Fe substitutions (reproduced from ref [25]).

Isotope effect in Fe-based superconductors is currently controversial. It has been found that value of isotope effect exponent α for Fe-based

superconductors may be negative as well as positive and in few cases it exceeds BCS value $\alpha_{BCS} = 0.5$. Associated with Fe-isotope substitution structural changes occur simultaneously (causing changes in α defined in Fig. 3 and pnictogen height defined in Fig. 9 and hence the associated change in T_c). As a result, Fe isotope exponent contains two parts, $\alpha_{Fe} = \alpha_{Fe}^{int} + \alpha_{Fe}^{str}$; one is related to structural changes and other one is intrinsic. A table below provides estimation of various parameters like T_c of natural Fe isotope $\alpha_{Fe}, \alpha_{Fe}^{int}, \alpha_{Fe}^{str}$, relative shift of the c-axis lattice constant due to isotope substitution [17, 26-29].

Sample	$T_c(^{\rm nat}{\rm Fe})$	$\alpha_{\rm Fe}$	c-axis(^{light} Fe)	c-axis(^{heavy} Fe)	$\Delta c/c$	$\alpha_{\rm Fe}^{\rm str}$	$\alpha_{\rm Fe}^{\rm int}$	Reference
	(K)		(Å)	(Å)				
FeSe_{1-x}	8.21(4)	0.81(15)	5.48683(9)	5.48787(9)	> 0	$\simeq 0.4$	$\simeq 0.4$	R.Khasanov et.al 2010
$\mathrm{Ba}_{0.6}\mathrm{K}_{0.4}\mathrm{Fe}_{2}\mathrm{As}_{2}$	37.30(2)	0.37(3)	13.289(7)	13.288(7)	~ 0	~ 0	~ 0.35	R.H. Liu et.al 2009
$\mathrm{Ba}_{0.6}\mathrm{K}_{0.4}\mathrm{Fe}_{2}\mathrm{As}_{2}$	37.78(2)	-0.18(3)	13.313(1)	13.310(1)	< 0	~ -0.5	-	P.M. Shirage et.al 2009
$SmFeAsO_{0.85}F_{0.15}$	41.40(2)	0.34(3)	8.490(2)	8.491(2)	~ 0	~ 0	~ 0.35	R.H. Liu et.al 2009
$SmFeAsO_{1-y}$	54.02(13)	-0.024(15)	8.4428(8)	8.4440(8)	$\gtrsim 0$	< 0	-	P.M. Shirage et.al 2010

Resistivity & Susceptibility: Since the phase diagrams are obtained mostly from resistivity and susceptibility measurements we provide a very brief review of the same in this subsection. Resistivity and susceptibility measurement provide clue about the progression of these parameters with doping via various anomalies (structural, magnetic) in these parameters. In addition, the residual resistivity ratio $\rho/\rho_0(RRR)$ is the indicator of sample quality as impurity scattering increases the residual resistivity ρ_0 . Temperature dependence of resistivity also provides important perception about the nature of the normal state as well as superconductivity of these FePn/Ch superconductors. For example, in case of high T_c cuprates resistivity linearly vary with T indicating very unconventional normal state. Typical behaviour of resistivity is shown in Fig.12. In general, FePn/Ch superconductors have metallic behaviour $d\rho/dT > 0$. For undoped and Co doped $SrFe_2As_2$ and FeSe, the temperature dependence of resistivity is presented in Fig. 12. But evidence of non-metallic behaviour is reported by Mizuguchi *et al.*,(2009) in FeSe_{1-x}Te_x, x > 0.25. It was believed that, all recently discovered A (= K, Rb etc.) intercalated iron selenide superconductors share the common crystalline and magnetic structure, which very different from previous families are of Fe-based superconductors [32] and constitute a distinct new 245 family. But more recently, ⁷⁷Se and ⁸⁷Rb nuclear magnetic resonance (NMR) study in the iron-Selenide $Rb_{0.74}Fe_{1.6}Se_2$ reveal clearly distinct spectra originating from a majority antiferromagnetic (AF) and a minority metallic superconducting (SC) phase. Their findings show that the SC phase in the

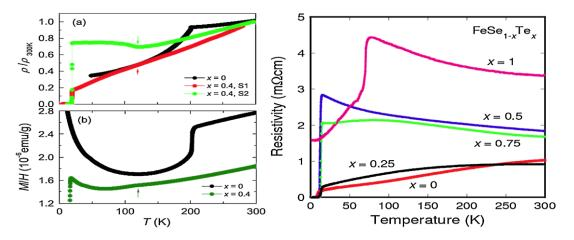


Figure 12. (*left*)*Temperature dependence of resistivity* (*a*) and susceptibility (*b*) of $SrFe_{2-x}Co_xAs_2$ single crystals (taken from [30]). (**Right**) Temperature dependence of resistivity (taken from [31]) of $FeSe_{1-x}Te_x$ (polycrystalline).

bulk single crystals of 245 iron-selenides has the composition $Rb_{0.3(1)}Fe_2Se_2$, *i.e.*, FeSe layers with a doping of 0.15 electrons per Fe. At such a doping level, most Fe-pnictide compounds are known to exhibit superconductivity. The coexistence of superconductivity and strong local moment antiferromagnetism in the 245 iron-selenide was taken as evidence in favor of a strongly correlated Mott-insulator scenario and against a more weak-coupling approach based on an itinerant nesting picture. But it is demonstrated in ref. [32] that the AF and SC phases segregate, and that the SC phase in the 245 compounds has nothing very specific, but is merely an electron doped iron-selenide layer without any Fe vacancies and with no local Fe moments. Thus, the Mott picture cannot be argued to explain superconductivity in the 245 iron selenide family. These compounds remain however original and interesting as they display a natural hetero-structure where superconducting layers alternate with a peculiar AF state containing ordered Fe vacancies.

In FePn/Ch magnetic susceptibility χ , displays large anomaly at T_{SDW} see Fig.13, showing $\chi \sim T$ above T_{SDW} indicating magnetic fluctuations in the normal state. Earlier studies suggested that, the structural transition is due to a fluctuating magnetic state without long range order [33]. More recent research reveals that the structural transition (breaking of tetragonal a - b

axis symmetry) is due to nematic magnetic fluctuations. Apart from these a number of other theories are also available in the literature, which put forward the idea that orbital ordering plays an important role in structural transition. Five *d*-orbitals of Fe among which two in the directions that are asymmetric in xy –plane and could play an important role in the structural transition (follow sections below).

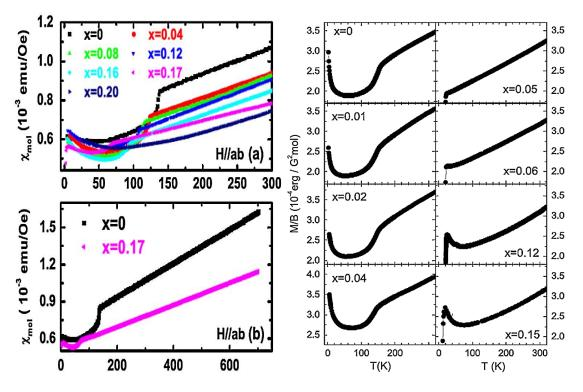


Figure 13. (left) Magnetic susceptibility $(\chi(T))$ for $BaFe_{2-x}Co_xAs_2$. The linearity of $\chi(T)$ with *T* disappears abruptly for x = 0.20 (courtesy X. F. Wang *et al.*, 2009). $\chi(T)$ for $LaFeAsO_{1-x}F_x$, 0 < x < 15. The large anomalies at T_{SDW} up to x = 0.04 (taken from Klingeler *et al.*, 2010).

Specific Heat:

Specific heat studies of FePn/Ch superconductors reveal informations regarding higher temperature transitions, like structural and magnetic (SDW) transitions along with SC transition. Because of higher T_c s, phonon contribution to specific heat (C) is too large to find specific heat jump accurately. This may be achieved in two ways (a) by applying large enough magnetic field successively to cause suppression in SC and extrapolating it to the normal state, (b) by using a neighbouring composition (for example, replacing Fe by Co as they have almost same molar mass) that is not superconducting. Such contribution to the specific heat below T_c . In the first case (a) C/T extrapolated to T=0 from normal state data gives

Sommerfeld constant $\gamma_n = \lim_{T\to 0} C_{normal}/T$, which is proportional to the renormalized bare electronic density of states at the Fermi level N(0). $\gamma_n \sim (1 + \lambda)N(0)$, where λ is contribution due to electron-phonon as well as electron-electron interactions present in a material. It is a useful parameter that can be related to band structure calculations of N(0) & de Has van Alphen measurement of effective masses of various Fermi surface orbits ($\gamma_n \propto m^*$) (m^* being effective mass). Following methods (a,b) typical electronic specific heat data are presented in Fig. 14. The difficulty in measuring the specific heat jump may be appreciated from right side Fig.

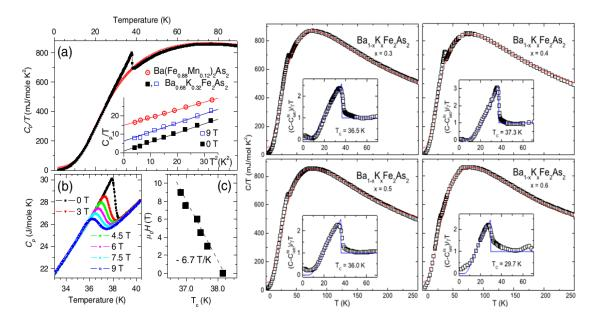


Figure 14 (left)(a) Temperature dependence of the specific heat C_p/T of $Ba_{0.68}K_{0.32}Fe_2As_2$ (squares) and $Ba(Fe_{0.88}Mn_{0.12})_2As_2$ (circles). The inset shows a plot of C_p/T vs T^2 at low T for both samples. The lines represent the best fit to $C_p(T)/T = \gamma(0) + \beta T^2$. (b,c) Temperature dependence of C_p of $Ba_{0.68}K_{0.32}Fe_2As_2$ near T_c measured at different external magnetic fields applied perpendicular to the ab plane [36].(**Right**) C/T as a function of T of $Ba_{1-x}K_xFe_2As_2$ for x=0.3, 0.4, 0.5, 0.6. Dashed (red) line is the extrapolation of the fit in lower temperature. Insets describe the difference between C/T and modelled phonon contribution (normalised by the normal-state Sommerfeld coefficient γ)[37].

of Figure 14. Higher $T_c s$ and sample quality issues make it difficult to estimate γ_n for most 1111 materials. Low T_c compounds, such as FeSe_{0.88}, $(\gamma_n = 9.2 \text{mJ/moleK}^2)$ [37] $T_c \approx 8 \text{K}$, LaFePO, $(\gamma_n = 7 \text{mJ/moleK}^2)$ [38], $T_c \approx 5-6 \text{ K}$, and KFe_2As_2 , $(\gamma_n = 69 \text{ mJ/moleK}^2)$ and RRR=67) [39], $T_c=3.4 \text{ K}$, have $\gamma_n s$ that are more easily determined. There are evidences on the sample dependence of γ_n in FePn/Ch compounds. $\gamma_n =$ 69mJ/moleK^2 for sample with RRR=67 of polycrystalline KFe_2As_2 [40]. Hashimoto et al., referenced an unpublished result for γ_n of 93 mJ/moleK² with RRR>1200 and for a single crystal KFe_2As_2 with RRR=650, $\gamma_n = 102 \text{ mJ/moleK}^2$ [41]. Table-III & Table-IV shown below provide estimations of γ_n and reached conclusions of various authors of the references indicated.

X	T_c in(K)	γ_n mJ/mole-K ²	Ref.	Conclusion
0-0.6	23 <i>K</i>	50 – 65	[37]	Simple BCS, single band picture
0.32	38.5 <i>K</i> 50		[36]	Strong coupling, two band model
0.4	-	63	[42]	Multi-gap effect, complex FS

Table-III: γ_n for $Ba_{1-x}K_xFe_2As_2$

Table-IV: Specific heat γ_n and T_c for unannealed and annealed* $BaFe_{2-x}Co_xAs_2$

X	T _c in (K)	γ_n (mJ/moleK ²)	Reference
0.08/0.09	5.8/5.6,8.0*	14.9/13.7,14*	[43] [44] [45]
0.10	19.5	17.2	[43]
0.11	21.5	19	[43]
0.115	24.3	21.3	[43]
0.15/0.16	22.1/18,22*	22.1/18,22*	[43] [44] [45]
0.18	20	20	[43]
0.22/0.21	17/23,20*	17/23.2,20*	[43] [44] [45]
0.24	14.6	14.6	[43]
0.31	16	16	[43]

Comparison of these measured values of γ_n with those obtained from band structure calculations may provide information about DOS near Fermi

surface and may provide partial clue on mechanism of superconductivity etc. Measured low temperature γ_n is lower than the calculated values. Due to magnetic order/SDW transitions in the 21311, 122^{*}, 1111, 122 parent compounds there is depletion of DOS at the FS which may be the reason for such discrepancies. Thus, the band structure calculations may be compared with experimental values of γ_n only for a non-magnetic doped system or for a non-magnetic 111 or 11 compound. $\gamma_n = \frac{1}{3}\pi^2 k_B^2 N(0)(1 + 1)$ λ) which implies, $N(0)(1 + \lambda) = \frac{0.42\gamma_n}{n}$ where n = 5 for 122 compound (a mole of 122 contains 5 atoms). Therefore, in principle by obtaining N(0) from band structure calculation accurately, one can find the value of effective coupling constant λ . For example, using n = 2, $\lambda \sim 1$ when calculated from the data [38]. On the other hand, following the data of Kant et al., [37], $\gamma_n = 54mJ/moleK^2$ and n = 5, leads to a $\lambda \sim 3.1$ which is very large perhaps indicative of the fact that N(0) has been underestimated, for the reason mentioned above. If $(1 + \lambda)$ (known as the mass renormalization) were solely due to electron-phonon interaction (for FeSe_{1-x}, LaFePO) it require $\lambda_{el-ph} \sim 0.8$ and 0.6 [38][46] respectively. In fact it is consistent with the calculated values of $(1+\lambda) \sim 2.05/1.7$ [38]. However from calculation of Subedi et al., (2008) ($\lambda_{el-ph} = 0.17$ for FeSe) [47] and Boeri *et al.* (2008) ($\lambda_{el-ph} = 0.21$ for LaFeAsO) [48] it is clear that even these low T_c FeAS/Ch are not conventional BCS type electron-phonon pairing superconductors. Spin fluctuation, electronelectron interactions possibly others are important in these cases.

The specific heat jump at T_c , $\Delta C/T_c$ is a well-known parameter, historically, to be compared with other conventional as well as other classes of materials. Bud'ko, Ni & Canfield (2009) (BNC) [49] provides such a data for 14 different doped samples of 122 compounds that scales $\Delta C/T_c = aT_c^2$ with $a \sim 0.056 \text{mJ/moleK}^4$ for all those 122 superconductors. Based on the work of J. S. Kim et al., a modified BNC plot may be drawn that includes other FePn/Ch superconductors other than 122 only along with conventional electron-phonon superconductors (elements with $T_c>1$ K and Several A-15 superconductors). unconventional heavy fermion superconductors are also included [50]. The modified BNC plot with $\frac{\Delta C}{T_c} \approx T_c^{1.89}$ and a = 0.083 mJ mol⁻¹K⁻¹ is presented in figure 15. Both the conventional and heavy fermion superconductors show different behaviour

 $\left(\frac{\Delta C}{T_c} \approx T_c^{0.9}\right)$ than that of the FePn/Ch superconductors. This unconventional behaviour of FePn/Ch superconductors compared to other classes of superconductors clearly indicates that the mechanism of superconductivity is different in these materials may be different.

There are different source of errors in the determination of intrinsic $\Delta C/T_c$. Depending on the sample quality transitions can be quite broadened in temperature to determine the T_c accurately. One can analyse such broadened transitions by so-called "equal area construction"; see the right side figure of Fig. 15. In this method, the low temperature superconducting state data up to the initial bend over in C/T at T_c^{low} are extrapolated linearly further as C_{sc}^{ex}/T ; similarly, the normal state data are extrapolated linearly as C_n^{ex}/T to lower temperature. Then ΔC is constructed at a temperature around midway between T_c^{onset} and T_c^{low} at T_c^{mid} with the area (entropy) between the linearly extrapolated C_{sc}^{ex}/T and the actual measured data below T_c^{mid} equal to the area (entropy) between the measured data above T_c^{mid} and the extrapolated C_n^{ex}/T from above T_c^{onset} . This gives the correct

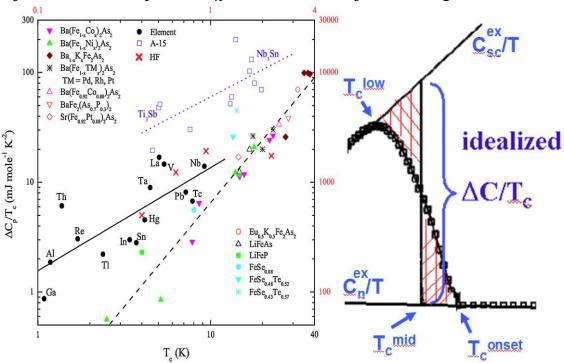


Figure15. Expanded BNC plot based on the work by J. S. Kim et al. 2011(left)[50].Equal are construction method for calculating $\Delta C/T_c$ in a broadened transition squares indicate data points and crosshatching are equal area (entropy)(right).

estimation of the superconducting state entropy at T_c . There are many samples of the FePn/Ch superconductors which have finite γ in the superconducting state that is likely not intrinsic.

Other variants of similar kinds of studies are presented in Fig. 16. The left side figure is a log-log plot of $\frac{\Delta C}{T_c}$ vs T_c showing $\frac{\Delta C}{T_c} \propto T_c^2$ whereas the right hand side figure of Fig. 16 is a simple plot of $\frac{\Delta C}{T_c}$ vs T_c for various Fe-based superconductors. The slope of the curve clearly indicates $\frac{\Delta C}{T_c} \propto T_c^2$.

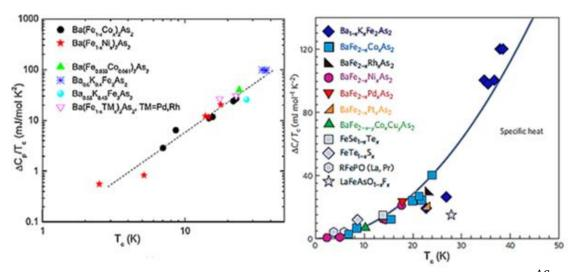


Figure 16. A log-log plot showing $\Delta C/T_c \propto T_c^2$ for doped BaFe₂As₂ (left)[51]. $\frac{\Delta C}{T_c}$ vs. T_c plot of different Iron based superconductors(right) [52].

Fermi-ology

An atomically flat sample is illuminated by a beam of monochromatic light in angle resolved photoemission (ARPES) experiments. Due to the photoelectric effect, the sample emits electrons. The kinetic energy and direction of these electrons are measured by the apparatus. The flat surface of the sample has translational symmetry. Therefore, as electrons escape from the solid, linear momentum is conserved parallel to the surface. The photon momentum is smaller than that of electrons by 2 orders of magnitude and can be neglected. ARPES thus directly measures the components of electron momentum that are parallel to the surface. As a result, ARPES is almost an ideal tool for imaging the Fermi surface of solids (especially low dimensional systems). In this section we shall reproduce a glimpse of ARPES results available in literature and its possible impacts. Ding *et al.*, observed two superconducting gaps with different values: a large gap ($\Delta \sim 12 \text{ meV}$) on the two small hole-like and electron-like Fermi surface (FS) sheets, and a small gap ($\sim 6 \text{ meV}$) on the large hole-like Fermi surface for 122 compound ($Ba_{0.6}K_{0.4}Fe_2As_2$ at 15 K), Fig.17 [53]. Both the

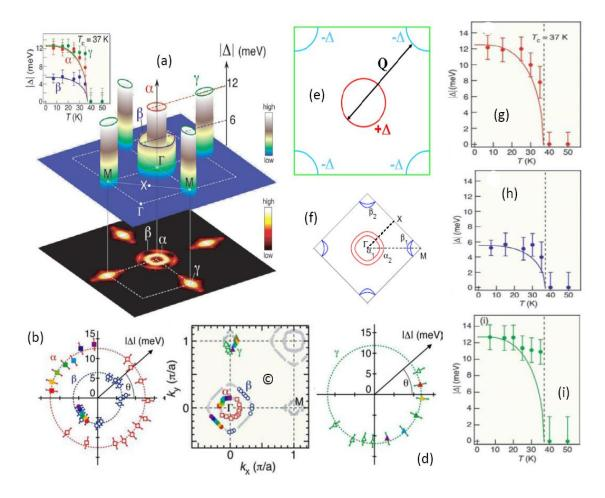


Figure 17. ARPES image of Fermi surface (FS) showing Fermi-ology of Fe-based superconductors for 122 systems. There are two hole-like concentric pockets α , β around the Γ -point (a, c) and electron-like Fermi-pockets around M-points. The outer hole like Fermi pockets have smaller gap (b, h) whereas the inner hole like α and electron-like γ –Fermi pockets have same but larger gap magnitudes (b, d, g, i). (e, f) Schematic two dimensional FS in full and folded magnetic Brillouin zone respectively.

gaps, terminating simultaneously at the bulk transition temperature (T_c) , are node less and nearly isotropic around their respective Fermi surface sheets. Similar Fermi-ology is also applicable to 1111 compounds. However, there are some compounds that have only either hole like FS or electron-like FS but not both, such examples are produced in Fig. 18. In general evaluation of the FS with doping electron and/or hole is quite complicated and variation of T_c with electron or hole doping is not completely symmetric. Fermi-ology of FePn/Ch superconductors plays a major role in the pairing mechanism, symmetry and structure of the superconducting energy gap. There are theoretical predictions and experimental evidences of s_+ state [54] and prediction of other pairing mechanism like s_{++} state mediated by orbital fluctuations [55, 56] or coexistence of both. Here s_+ and s_{++} pairing symmetry implies l = 0 angular momentum state of the cooper pair wave function which changes sign and does not change sign from one sheet of the FS to other respectively. If the pairing is due to exchange of spin fluctuations then even if the pairing coupling interaction turns to be repulsive it can still lead to attractive pairing if the excitation is being exchanged between parts of the Fermi surface with opposite signs of the order parameter (see Fig. 17 e). Observed coexistence of SDW which occurs due to FS nesting and superconductivity in (122) $BaFe_{2-x}Co_xAs_2$ s_+ pairing symmetry is a very strong possibility. Detailed discussions on pairing symmetry and related mechanisms are beyond the scope of this review (see for example [57]). 122* materials have large local moment [58] and with no hole pocket [59]. There are also materials like KFe_2As_2 having very small or no electron like Fermi surface present (Fig. 18) [60] exactly contrary to the FS topology of 122* materials [61]. These materials thus would favour s_{++} pairing symmetry (issue of pairing symmetry is far from being settled).

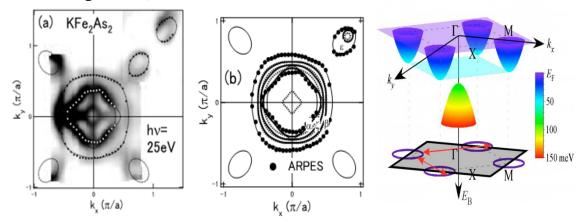


Figure18. Fermi surface of KFe_2As_2 obtained by ARPES shows absence of electron like Fermi surface (reproduced from [60]). Absence of hole-like Fermi surface in superconducting $K_{0.8}Fe_{1.7}Se_2$ revealed by ARPES [61].

$2\Delta/k_BT_c$ ratio:

 $2\Delta/k_BT_c$ ratio represents the fundamental coupling strength of superconductivity. $2\Delta/k_BT_c$ ratios of Fe-based superconductors are summarized by Evtushinsky *et al.*, [62]. Although there are evidences that many of the Fe-based materials are multi-band materials, there exist two kinds of gaps one larger gap and the other small gap. In hole doped $Ba_{1-x}K_xFe_2As_2$ the large gap opens on the inner Γ -barrel and the propeller-like structure around the X point, while the small gap opens only on the outer Γ-barrel [53, 62, 63]. It is noted from a recent ARPES studies of the electron-doped compound $BaFe_{1.85}Co_{0.15}As_2$ that the smaller gap opens on the bands in the vicinity of X point, while the large one opens on the bands around Γ [64]. $2\Delta/k_BT_c$ ratio of Fe-based superconductors extracted from various experimental studies is presented in Fig. 17. First we present the expansion of abbreviations of various experimental studies used in the x-axis of Fig. 17. PCAR abbreviated for Andreev reflection spectroscopy [65-72], ARPES [68,53,73-76,64], SI as surface impedance [82], critical magnetic field (H_{c1}) [77], muon spin rotation (μ SR) [78-81], scanning tunnelling spectroscopy (STS) [85-88]. It is evident that the gap is small ($2\Delta_{small}/k_BT_c < 3$) on the outer Γ-barrel, and large on the other parts of the Fermi surface ($2\Delta_{large}/k_BT_c \sim 7.0$). This makes these compounds very different from other classes of superconductors.

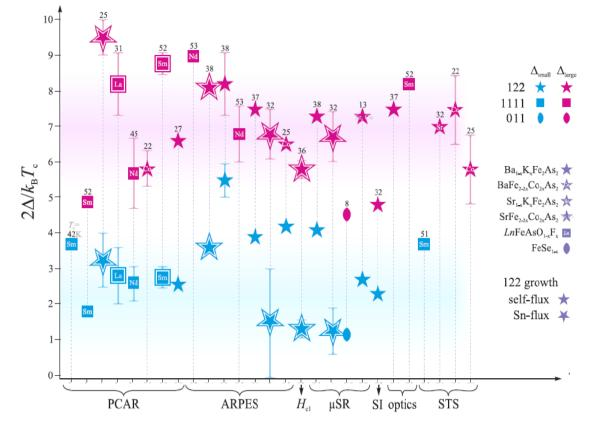


Figure 17. $2\Delta/k_BT_c$ ratio of various Fe-based superconductors as concluded from various experimental studies, taken from ref. [62]. See text for expansion of the abbreviations and symbol explanations. It is evident that the gap is small $(2\Delta_{small}/k_BT_c < 3)$ on the outer Γ -barrel, and large on the other parts of the Fermi surface $(2\Delta_{large}/k_BT_c \sim 7.0)$. For sources of experimental data see text.

In conventional superconductors, the electron-phonon interaction responsible for electron pairing and superconductivity was established by tunnelling and neutron scattering experiments, where dips in the second derivative of the tunneling current correspond to phonon modes observed by inelastic neutron scattering experiments [89-91]. To obtain the equivalent information for high- T_c Fe-based superconductors, it is important to identify the electron-boson coupling [92] and its connections bosonic "pairing glue" superconductivity. For mediated to superconductors, the "glue" may arise from the usual electron-phonon interactions or the exchange of particle-hole spin fluctuations characterized by the imaginary part of the dynamic susceptibility, which is seen in inelastic magnetic neutron scattering measurements [93-96]. In one of the leading theories, superconductivity arises from quasi-particle excitations between the electron and hole pockets near M and Γ points of the Brillouin zone, respectively. One of the consequences of opening up electronic gaps in the superconducting state is that there should be a neutron spin resonance. The energy of the resonance should be coupled to the addition of the hole and electron superconducting gap energies ($\hbar \omega = |\Delta_{k+Q}| +$ $|\Delta_k|$), and the intensity of the mode should follow the superconducting order parameter [97,98]. Below is a table containing various Fe-based compounds, corresponding T_c in K, the resonance energy obtained from the resonance peak in inelastic neutron scattering experiments, the scaling of resonance energy with $k_B T_c$ and references from which the data is obtained.

Compound	$T_c(\mathbf{K})$	$\Omega_{res}(meV)$	Ω_{res}/k_BT_c	Reference
$BaFe_{2-x}Co_xAs_2$,	11	4.5	4.9	[99]
x = 0.08				
x = 0.094	17	~4.5	3.2	[100]
x = 0.13	23	~10	5.2	[101]
x = 0.148	22.2	8.3	4.5	[102]
x = 0.15	25	9.5	4.6	[103]
	25	9.6, 10.5a	4.6, 5.0	[104]
x = 0.16	22	8.6	4.7	[105]
$BaFe_{2-x}Ni_xAs_2$	12	5, 7a	5.0, 7.0	[106]
x = 0.075				
x = 0.09	18	6.5, 8.8a	4.3, 5.9	[107]
x = 0.1	20	7.0, 9.1a	4.2, 5.5	[108]
x = 0.15	14	6, 8a	5.1, 6.9	[106]
$FeSe_{0.4}Te_{0.6}$	14/14.6	6.5/7.1	5.6	[109]
$FeSe_{0.5}Te_{0.5}$	14	6/6.5	~5.6	[110]
$LaFeAsO_{1-x}F_x$	25/29	11	5.3/4.6	[111]
x = 0.057/0.082				
$Ba_{0.6}K_{0.4}Fe_2As_2$	38	14	4.4	[112]
$BaFe_2(As_{0.65}P_{0.35})_2$	30	12	4.8	[113]
LiFeAs	17	8	~5–6	[114]

It is evident that the Ω_{res} scales with the corresponding T_c which may thus signify spin fluctuation mechanism of superconductivity in Fe-based materials.

Summary

This is a transcript of the invited talk delivered at the Advances in Material Sciences and Technology, November 2012 held at the Kakatiya University, India. Materials used in this review have already been published in different journals and reviews [115]. This no way represents a complete story of this still very fast emerging field but merely part of the directions covered in the talk. In case any of the data presented in this review are not cited with reference is merely accidental and do not intend to represent authors personal data.

Fe-based superconductors are fundamentally *different* from other classes of superconductors in a number of ways; (a) coupling of magnetism, superconductivity and orbital degrees of freedom --- possible connection of structural transition to orbital degree than lattice. This is evidenced by presenting a number of phase diagrams in the PHASE DIAGRAM section. In a number of cases structural and magnetic transition temperatures are identical, a unique feature to these systems. (b) The specific heat jump scales very differently than other conventional as well as unconventional superconductors. This feature is established in detail in the SPECIFIC HEAT section. (c) They have very different Fermi-ology made of Fe-delectrons than other classes of superconductors which changes drastically with electron or hole doping as discussed in detail in the Fermi-ology subsection. (d) Although numerous theoretical/experimental data suggest to multiband Fermi surface and multi-gap, there are strong evidences from various experimental studies of two -gaps (i) one large and (ii) small gaps giving rise to two sets of $2\Delta/k_BT_c$ ratios, average about 7 and 3 respectively (see Fig.17). (d) Unlike conventional superconductors Febased superconductors do not exhibit any O istope effect but Fe istope effect instead. (e) The spin susceptibility in a large number of compounds produces linear temperature dependencies. (f) Spin resonance energy which is also observed in high T_c cuprates, scales with T_c linearly. Finally, there are many exotic theories, which are kept outside the purview of this review --- mere facts are accumulated. This review in no way covers all the aspects of this class of superconductors and many important works of many authors are left out. The review includes a large number of references; we hope will provide sufficient platform for beginners.

References:

[1] Y. Kamihara, T. Watanabe, M. Hirano and H. Hosono, J. Am. Chem. Soc. **130**, 3296 (2008).

[2] B. T. Matthias, V. B. Compton, and E. Corenzwit, J. Phys. Chem. Solids **19**, 130 (1961).

[3] B. S. Chandrasekhar, and J. K. Hulm, J. Phys. Chem. Solids 7, 259 (1958).

[4] H. F. Braun, Phys. Lett. A75, 386 (1980).

[5] K. Shimizu, T. Kimura, S. Furomoto, K. Takeda, K. Kontani, Y.Onuki, and K. Amaya, Nature (London) **412**, 316 (2001).

[6] C. Wang, *et al.*, Euro. Phys. Lett. **83**, 67006 (2008); G. Wu, *et al.*, J. Phys. Condens. Matter **21**, 142203 (2009); P. Cheng, *et al.*, Euro. Phys. Lett.**85**, 67003(2009).

[7] R. Pöttgen, and D. Johrendt, Z. Naturforsch. B 63,1135(2008).

[8] F. Steglich, J. Aarts, C. D. Bredl, W. Lieke, D. Meschede, W. Franz,

and H. Schaefer, Phys. Rev. Lett.43,1892 (1979).

[9] M. Rotter, M. Tegel and D. Johrendt, Phys. Rev. Lett. **101**, 107006 (2008).

[10] Z. Deng, X. C. Wang, Q. Q. Liu, S. J. Zhang, Y. X. Lv, J. L. Zhu,

R. C. Yu, and C. Q. Jin, Europhys. Lett. 87, 37004 (2009).

[11] X. C. Wang, S. J. Zhang, Q. Q. Liu, Z. Deng, Y. X. Lv, J. L. Zhu, S. M. Feng, C. Q. Jin, High Pressure Research **31**, 7(2011).

[12] H. Ogino, Y. Shimizu, K. Ushiyama, N. Kawaguchi, K. Kishio, and

J.-I. Shimoyama, Appl. Phys. Express 3, 063103 (2010).

[13] I. R. Shein and A. L. Ivanovskii, Phys. Rev. B **79**, 245115 (2009); P.M. Shirage et al., Physica C **469** 355 (2009).

[14] Hsu, F.-C., et al., Proc. Natl. Acad. Sci. U.S.A. 105, 14262 (2008).

[15] Bao, W., G.N. Li, Q. Huang, G. F. Chen, J. B. He, M. A. Green, Y.

Qiu, D. M. Wang, J. L. Luo, and M. M. Wu, arXiv:1102.3674 (2011).

[16] F. Ye, S. Chi, Wei Bao, X. F. Wang, J. J. Ying, X. H. Chen, H. D. Wang, C. H. Dong, and M. Fang, Phys. Rev. Lett. **107**, 137003 (2011).

[17] Y. Mizuguchi, Y. Hara, K. Deguchi, S. Tsuda, T. Yamaguchi, K. Takeda, H. Kotegawa, H. Tou and Y. Takano, Supercond. Sci. Technol.23, 054013 (2010).

[18] C. R. Rotundu, *et al.*, Phys. Rev. B **80**, 144517(2009); H. Luetkens *et al.*, Nature Mater. **8**, 305 (2009); Zhao, J., *et al.*, Nature Mater. **7**, 953 (2008); H. Luetkens, H. -H. Klauss, M. Kraken, *et al.*, arXiv:0806.3533; Martinelli *et al.*, Phys. Rev. Lett. **106**, 227001 (2011); Drew *et al.*, Nature Mater. **8**, 310 (2009); Sanna *et al.*, Phys. Rev. B **82**, 060508(R) (2009).

[19]H. Chen, Y. Ren, Y. Qiu, Wei Bao *et al*, Euro. Phys. Lett. **85**, 17006 (2008); S. Nandi *et al.*, Phys. Rev. Lett. **104**, 057006 (2010); S. Kasahara *et al.*, Phys. Rev. B **81**, 184519 (2010).

[20] Naoyuki Katyama *et al.*, J. Phys. Soc. Japan **79**, 113702 (2010); Jesche *et al.*, Phys. Rev. B **81**, 134525 (2010).

[21] Qiu *et al.*, Phys. Rev. Lett. **101**, 257002(2008); Y. Chen *et al.*, Phys. Rev. B **78**, 064515 (2008); Tian *et al.*, Phys. Rev. B **82**, 060514 (R) (2010).

[22] C. Wang *et al.*, Euro. Phys. Lett. **83**, 67006(2008); Xiao *et al.*, Phys. Rev. B **81**, 094523(2010); Xiao *et al.*, Phys. Rev. B **79**,060504 (R) (2009).

[23] Huang *et al.*, Phys. Rev. Lett. **101**, 257003 (2008); Krellner *et al.*(2008) Phys. Rev. B **78**, 100504(R); Ronning *et al.*, J. Phys. Condens.
Matter **20**, 322201 (2008); Tegel *et al.*, J. Phys. Condens.Matter **20**, 452201 (2008).

[24] Haranath Ghosh and H. Purwar, Euro. Phys. Lett. 98, 57012 (2012).

[25] R. H. Liu, T. Wu, G. Wu, H. Chen, X. F. Wang, Y. L. Xie, J. J. Ying, Y. J. Yan, Q. J. Li, B.C. Shi, W. S. Chu, Z. Y. Wu, and X. H. Chen., Nature 459, 64 (2009).

[26] R. Khasanov, M. Bendele, A. Bussmann-Holder and H. Keller, Phys. Rev. B **82**, 212505 (2010).

[27] R. Khasanov, M. Bendele, K. Conder, H. Keller, E. Pom-jakushina, and V. Pomjakushin, New J. Phys. **12**, 073024 (2010).

[28] P. M. Shirage, K. Kihou, K. Miyazawa, C.-H. Lee, H. Kito, H. Eisaki, T. Yanagisawa, Y. Tanaka and A. Iyo, Phys. Rev. Lett. **103**, 257003 (2009).

[29] P. M. Shirage, K. Miyazawa, K. Kihou, H. Kito, Y. Yoshida, Y. Tanaka, H. Eisaki, and A. Iyo, Phys. Rev. Lett. **105**, 037004 (2010).

[30] J. S. Kim, S. Khim, L. Yan, N. Manivannan, Y. Liu, I. Kim, G. R.Stewart, and K. H. Kim, J. Phys. Condens. Matter **21**, 102203 (2009).

[31]**Y.** Mizuguchi, F. Tomioka, S. Tsuda, T. Yamaguchi, and Y. Takano, J.Phys. Soc. Jpn. **78**, 074712 (2009).

[32] F. Ye, S. Chi, Wei Bao, X. F. Wang, J. J. Ying, X. H. Chen, H. D. Wang, C. H. Dong, and Minghu Fang, PRL **107**, 137003 (2011).

[32] Y. Texier, J. Deisenhofer, V. Tsurkan, A. Loidl, D. S. Inosov, G. Friemel, and J. Bobroff, Phys. Rev. Lett.**108**, 237002 (2012).

[33] T. Yildirim, Phys. Rev. Lett. 101, 057010 (2008); I. I. Mazin and M.
D. Johannes, Nature Phys. 5, 141(2009). D. J. Singh, Physica C (Amsterdam) 469, 418 (2009).

[34] X. F. Wang, T. Wu, G. Wu, R. H. Liu, H. Chen, Y. L. Xie, and X. H. Chen, New J. Phys. **11**, 045003 (2009).

[35] R. Klingeler, N. Leps, I. Hellmann, A. Popa, U. Stockert, C. Hess, V. Kataev, H.-J. Grafe, F. Hammerath, G. Lang, S. Wurmehl, G. Behr, L. Harnagea, S. Singh, and B. Büchner, Phys. Rev. B **81**, 024506 (2010).

[36] P.Popovich, A. V. Boris, O. V. Dolgov, A. A. Golubov, D. L. Sun, C. T. Lin, R.K. Kremer, and B. Keimer, Phys. Rev. Lett. **105**, 027003 (2010).

[37] Ch. Kant, J. Deisenhofer, A. Günther, F. Schrettle, and A. Loidl, Phys. Rev. B **81**, 014529 (2010).

[38] F.-C.Hsu, et al., Proc. Natl. Acad. Sci. U.S.A.105, 14262 (2008).

[39] Analytis, J. G., J.-H. Chu, A. S. Erickson, C. Kucharczyk, A. Serafin, A. Carrington, C. Cox, S.M. Kauzlarich, H. Hope, and I. R. Fisher, arXiv:0810.5368

[40] Hideto Fukazawa, Yuji Yamada, Kenji Kondo, Taku Saito, Yoh Kohori, Kentarou Kuga, Yosuke Matsumoto, Satoru Nakatsuji, HijiriKito, Parasharam M. Shirage, Kunihiro Kihou, Nao Takeshita, Chul-Ho Lee, Akira Iyo, and Hiroshi Eisaki, J. Phys. Soc. Jpn.**78**, 083712 (2009).

[41] J. S. Kim, G. R. Stewart, K. Gofryk, F. Ronning, A. S. Sefat, K. Y.Choi, and K. H. Kim, 2011 (unpublished).

[42] G. Mu, H. Luo, Z. Wang, L. Shan, C. Ren, and H.-H. Hu, Phys. Rev. B **79**, 174501 (2009).

[43] F. Hardy, F. Hardy, P. Burger, T. Wolf, R. A. Fisher, P. Schweiss, P. Adelmann, R. Heid, R. Fromknecht, R. Eder, D. Ernst, H. v. Löhneysen and C. Meingast, Europhys. Lett. **91**, 47008 (2010).

[44] K. Gofryk, A. S. Sefat, M. A. McGuire, B. C. Sales, D. Mandrus, T. Imai, J. D. Thompson, E. D. Bauer, F. Ronning, J. Phys. Conf. Ser. 273, 012094 (2011).

[45] K. Gofryk, A. B. Vorontsov, I. Vekhter, A. S. Sefat, T. Imai, E. D. Bauer, J. D. Thompson, and F. Ronning, Phys. Rev. B **83**, 064513 (2011).

[46] S. Suzuki, S. Miyasaka, S. Tajima, T. Kida, and M. Hagiwara, J. Phys. Soc. Jpn. **78**, 114712 (2009).

[47] A. Subedi, L. Zhang, D. J. Singh, and M. H. Du, Phys. Rev. B 78, 134514 (2008).

[48] L. Boeri, O. V. Dolgov and A. A. Golubov, Physica C (Amsterdam) **469**, 628 (2009).

[49] S. L. Bud'ko, N. Ni, and P. C. Canfield, Phys. Rev. B 79, 220516 (2009).

[50] J. S. Kim, P. J. Hirschfeld, G. R. Stewart, S. Kasahara, T. Shibauchi, T. Terashima and Y. Matsuda, J. Phys. Condens. Matter 23, 222201 (2011).
[51] S. L. Bud'ko, N. Ni, and P. C. Canfield, Phys. Rev. B 79,220516 (2009).

[52] Johnpierre Paglione, Richard L. Greene, Nature Physics, doi:10.1038/nphys1759. (2010)

[53] H. Ding, P. Richard, K. Nakayama, K. Sugawara, T. Arakane, Y. Sekiba, A. Takayama, S. Souma, T. Sato, T. Takahashi, Z. Wang, X. Dai, Z. Fang, G. F. Chen, J. L. Luo and N. L. Wang, Europhys. Lett. **83**, 47001 (2008).

[54] I. I. Mazin, D. J. Singh, M. D. Johannes and M. H. Du, Phys. Rev. Lett. **101**, 057003 (2008).

[55] H. Kontani and S. Onari, Phys. Rev. Lett. 104, 157001 (2010).

[56] Y. Yanagi, Y. Yamakawa and Y. Ono, Phys. Rev. B **81**, 054518 (2010).

[57] M. Mitra, Haranath Ghosh, S. N. Behera, Euro. Phys. Jr. B **2**, 371 (1998); Haranath Ghosh, Europhysics Letters **43**(6), 707 (1998); Haranath Ghosh, Physical Review B **59** (5), 3357 (1999); Haranath Ghosh, S. Sil, S.

N. Behera, Physica C **316** (1-2), 34 (1999); Haranath Ghosh, J. Phys. C (Lett.) **11** (30) L371-L377 (1999); Haranath Ghosh, Physical Review B **60** (9), 6814 (1999); Haranath Ghosh, Physical Review B **60** (5), 3538 (1999).

[58] W. Bao, Q. Huang, G. F. Chen, M. A. Green, D.M. Wang, J. B. He, X. Q. Wang, and Y. Qiu, Chin. Phys. Lett. **28**, 086104 (2011).

[59] Liu et al., Phys. Rev. B 83, 140508(R) (2011).

[60] T. Yoshida, I. Nishi, A. Fujimori, M. Yi, R. G. Moore, D.-H. Lu, Z.-X. Shen, K. Kihou, P. M. Shirage, H. Kito, C.H. Lee, A. Iyo, H. Eisaki, H. Harima, arXiv: 1007.2698v2.

[61] T. Qian, X.-P. Wang, W.-C. Jin, P. Zhang, P. Richard, G. Xu, X. Dai,Z. Fang, J.-G. Guo, X.-L. Chen, and H. Ding, Phys. Rev. Lett. **106**, 187001 (2011).

[62] D. V. Evtushinsky et al., New Journal of Physics 11, 055069 (2009).

[63] D. V. Evtushinsky et al., Phys. Rev. B 79 054517 (2009).

[64] K. Terashima et al., arXiv:0812.3704 (2008).

[65] T. Y. Chen *et al.*, Nature **453**, 1224 (2008).

[66] Y. Wang et al., Supercond. Sci. Technol. 22 015018 (2009).

- [67] P. Szabo et al., Phys. Rev. B 79 012503 (2009).
- [68] R. S. Gonnelli et al., arXiv:0807.3149 (2008)
- [69] P. Samuely et al., Supercond. Sci. Technol. 22 014003 (2009)
- [70] P. Samuely P et al., arXiv:0902.2667 (2009)
- [71] R. S. Gonnelli et al., arXiv:0902.3441(2009)

[72] G. Goll et al., http://www.dpgverhandlungen.de/2009/dresden/tt.pdf

- [73] C. Liu et al., arXiv:0806.2147 (2008).
- [74] L. Zhao et al., Chin. Phys. Lett. 25, 4402 (2008).
- [75] T. Kondo et al., Phys. Rev. Lett. 101, 147003(2008).
- [76] L. Wray et al., arXiv:0808.2185 (2008).
- [77] C. Ren et al., Phys. Rev. Lett. 101 257006 (2008).
- [78] M. Hiraishi et al., J. Phys. Soc. Japan 78 023710 (2009).
- [79] R. Khasanov et al., Phys. Rev. Lett. 102 187005 (2009).
- [80] R. Khasanov et al., Phys. Rev. B 78 220510 (2008).
- [81] R. Khasanov et al., arXiv:0903.1270 (2009).
- [82] K. Hashimoto et al., arXiv:0810.3506 (2008).

[83] G. Li et al., Phys. Rev. Lett. 101,107004 (2008).

[84] A. Dubroka *et al.*, Phys. Rev. Lett. **101**, 097011(2008).
[85] O. Millo *et al.*, Phys. Rev. B **78**, 092505 (2008).

[86] M. C. Boyer et al., arXiv:0806.4400 (2008).

[87] F. Massee et al., arXiv:0812.4539v2 (2008).

[88] Y. Yin et al., Phys. Rev. Lett. 102 097002 (2009).

[89]G. M. Eliashberg, Sov. Phys. JETP 11, 696 (1960).

[90] J. R. Schrieffer, D. J. Scalapino, and J.W. Wilkins, Phys. Rev. Lett. **10**, 336 (1963).

[91] W. L. McMillan and J. M. Rowell, Phys. Rev. Lett. 14, 108 (1965).

[92] T. A. Maier, D. Poilblanc and D. J. Scalapino, Phys. Rev. Lett. **100**, 237001 (2008).

[93] P. Monthoux, D. Pines, and G. G. Lonzarich, Nature (London) **450**, 1177 (2007).

[94] T. Moriya and K. Ueda, Rep. Prog. Phys. 66, 1299 (2003).

[95] M. Eschrig, Adv. Phys. 55, 47 (2006).

[96] J. P. Carbotte, T. Timusk, and J. Hwang, Rep. Prog. Phys. **74**, 066501 (2011).

[97] T. A. Maier and D. J. Scalapino, Phys. Rev. B 78, 020514(R) (2008).
[98] T. A. Maier, S. Graser, D. J. Scalapino, and P. Hirschfeld, Phys. Rev. B 79, 134520 (2009).

[99] A. D. Christianson, M. D. Lumsden, S. E. Nagler, G. J. MacDougall, M. A. McGuire, A. S. Sefat, R. Jin, B. C. Sales, and D. Mandrus, Phys. Rev. Lett. **103**, 087002 (2009).

[100] D. K.. Pratt, W. Tian, A. Kreyssig, J. L. Zarestky, S. Nandi, N. Ni, S. L. Bud'ko, P. C. Canfield, A. I. Goldman and R. J. McQueeney, Phys. Rev. Lett. **103**, 08700 (2009).
[101] C. Lester, J. H. Chu, J. G. Analytis, T. G. Perring, I. R. Fisher and S. M. Hayden, Phys. Rev. B **81**, 064505 (2010).
[102] H. F. Li *et al.*, Phys. Rev. B **82**, 140503(R) (2010).
[103] D. S. Inosov *et al.*, Nature Phys. **6**, 178 (2010).
[104] J. T. Park *et al.*, Phys. Rev. B **82**, 134503 (2010).
[105] M. D. Lumsden *et al.*, Phys. Rev. Lett. **102**, 107005 (2009).
[106] M. Wang *et al.*, Phys. Rev. B **81**, 174524 (2010).

[107] J. T. Park, Phys. Rev. B 82, 134503 (2010).

[108] S. Chi et al., Phys. Rev. Lett. 102, 107006 (2009).

[109] Y. Qiu et al., Phys. Rev. Lett. 103, 067008 (2009); W. Bao, A. T.

Savici, G. E. Granroth, C. Broholm, K. Habicht, Y. Qiu, J. Hu, T. Liu and Z. Q. Mao, arXiv:1002.1617 (2010).

[110] J. Wen, G. Xu, Z. Xu, Z. W. Lin, Q. Li, Y. Chen, S. Chi, G. Gu and

J. M. Tranquada, Phys. Rev. B **81**, 100513(R) (2010); H. A. Mook *et al.*, Phys. Rev. Lett. **104**, 187002 (2010).

[111] S. Wakimoto *et al.*, J. Phys. Soc. Jpn. **79**, 074715 (2010).

[112] A. D. Christianson *et al.*, Nature (London) **456**, 930 (2008).

[113] M. Ishikado *et al.*, Physica C (Amsterdam) **471**, 639 (2010).

[114] A. E. Taylor, M. J. Pitcher, R. A. Ewings, T. G. Perring, S. J. Clarke, and A. T. Boothroyd, Phys. Rev. B 83, 220514(R) (2011).

[115] G. A., Sawatzky, I. S. Elfimov, J. van den Brink, and J. Zaanen,

Europhys. Lett. 86, 17006 (2009); I. I. Mazin and M. D. Johannes, Nature

Phys. 5, 141 (2009); G. R. Stewart, Rev. Mod. Phys. 83, 1589 (2011).