Maximum Entropy Principle and the Higgs Boson Mass

Alexandre Alves^a, Alex G. Dias^b, Roberto da Silva^c

^aUniversidade Federal de São Paulo, Departamento de Ciências Naturais e da Terra, Diadema - SP, Brasil ^bUniversidade Federal do ABC, Centro de Ciências Naturais e Humanas, Santo André - SP, Brasil ^cUniversidade Federal do Rio Grande do Sul, Departamento de Física, Porto Alegre - RS, Brasil

Abstract

A successful connection between Higgs boson decays and the Maximum Entropy Principle is presented. Based on the information theory inference approach we determine the Higgs boson mass as $M_H = 125.04 \pm 0.25$ GeV, a value fully compatible to the LHC

A successful connection between Higgs boson decays and the Maximum Entropy Principle is presented. Based on the information theory inference approach we determine the Higgs boson mass as $M_{II} = 125.04 \pm 0.25$ GeV, a value fully compatible to the LHC measurement. This is straightforwardly obtained by taking the Higgs boson branching ratios as the target probability distributions of the inference, without any extra assumptions beyond the Standard Model. Yet, the principle can be a powerful tool in the construction of any model affecting the Higgs sector. We give, as an example, the case where the Higgs boson has an extra invisible decay channel within a Higgs portal model. *Keywords:* Higgs boson decays, maximum entropy principle, dark matter **1. Introduction**The mechanism of mass generation [1] via spontaneous electroweak symmetry breaking, as realized in the Standard Model GSM [2], is essential to understand the electroweak interactions of the sevier particles of the SM spectrum [3]. In the form with the discovery of of the heavier particles of the SM spectrum [3]. In the form with wit, electroweak symmetry breaking is able to generate the GSM the SM Higgs branching ratios is a distribution with a peak lose on the sevier particle soft the Higgs boson mass from extensions of the SM. It was also suggested in Ref. [8] that some fundamental principle might be responsible for the maximization of the gas branching ratio to photons, a fact that cores to make fundamental principle might be responsible for the maximization of the sub servations are consequences of MEP. Our findings suggest further that entropy production in Higgs franching ratio to photons, a fact that the ordy to physical interpretions are consequences of MEP. Our findings suggest further that entropy production in the gas to proces it a higher hevel of evidence for a more fundamental principle might be responsible for the maximization of the set sub estrutions are consequences of MEP. Our findings suggest further that entropy production in Higgs

usual thermodynamical entropy [4].

In this Letter we show that the Maximum Entropy Principle (MEP) is a powerful inference tool which provides us with the most accurate theoretical determination to date of the Higgs mass. The principle also naturally leads us to assign a theoretical probability density function (PDF) for the Higgs boson mass parameter. It does not assume any beyond the Standard Model hypothesis nor untested physical principles, rather it does only assume the present status of physical knowledge encoded in SM.

Based on this successful mass parameter inference, we propose using MEP in order to furnish further pieces of evidence to favor or not a given theory affecting the Higgs sector. Ac-

2. MEP inference on the Higgs boson mass

Maximum-entropy distributions are the best estimates that can be made from partial knowledge about the PDF of a given set of random variables. The goal of MEP inference is to determine the least-biased probability density function involved in the evolution of a given system from the computation of the Gibbs-Shannon entropy measure where the partial knowledge is coded as a list of constraints. It is universal in its scope and is known, for example, to lead to the same computation rules of the statistical mechanics, without any further assumptions beyond the usual laws of mechanics (quantum or classical) [4].

Suppose, however, we can compute a parametric family of PDFs from first principles (as the Higgs branching ratios). In this situation, the partial knowledge reflects all the prior information available encoded in the model (the SM, for example) from which one calculates those PDFs. The correspondence between MEP and the Maximum Likelihood Estimate (MLE) is particularly crucial for the inference of the PDF parameters [6].

We are going to show that a physically well motivated entropy measure for an ensemble of Higgs bosons naturally leads us to a MLE for the Higgs mass parameter and the assignment of a PDF for the Higgs mass as well. For that purpose, consider an ensemble of *N* non-interacting Higgs bosons which decay to SM particles according to their respective branching ratios BR_i , $i = \gamma\gamma$, gg, $Z\gamma$, $q\bar{q}$, $\ell^+\ell^-$, WW^* , ZZ^* , where q = u, d, s, c, b, tand $\ell = e, \mu, \tau$. There are 14 primary SM decay modes.

The probability that a system evolves from the N Higgs bosons to a bath of final state SM particles due m energetically accessible decay modes is given by a multinomial distribution

$$P(\{n_k\}_{k=1}^m) \equiv \frac{N!}{n_1! \cdots n_m!} \prod_{k=1}^m (p_k)^{n_k}$$
(1)

where

$$p_k(M_H|\boldsymbol{\theta}) \equiv BR_k(M_H, \boldsymbol{\theta}) = \frac{\Gamma_k(M_H, \boldsymbol{\theta})}{\Gamma_H(M_H, \boldsymbol{\theta})}$$
(2)

are the Higgs branching ratios as a function of the Higgs boson mass M_H and the remaining SM parameters $\boldsymbol{\theta}$ related to the electroweak symmetry breaking. The partial decay width to the *k*-th primary channel is denoted as Γ_k , and Γ_H is the total width of the Higgs boson given by the sum $\Gamma_H = \sum_{k=1}^{m} \Gamma_k$. Form this definition, $\sum_{k=1}^{m} p_k = 1$, and $\sum_{k=1}^{m} n_k = N$ where n_k is the number of Higgs bosons decaying to the *k*th mode.

The partial decay widths of the Higgs boson can be easily computed at leading order in the Standard Model, however, a precise prediction must include higher order corrections of the perturbative series. At leading order, the partial widths are given by

$$\Gamma_{f\bar{f}} = \frac{N_c G_F m_f^2 M_H}{4\pi \sqrt{2}} \beta_f^3 \Theta(M_H - 2m_f)$$
(3)

$$\Gamma_{VV} = \frac{\delta_V G_F M_H^3}{16\pi \sqrt{2}} \beta_V \left[1 - \frac{4m_V^2}{M_H^2} + \frac{3}{4} \left(\frac{4m_V^2}{M_H^2} \right)^2 \right] \\ \times \Theta(M_H - 2m_V)$$
(4)

$$\Gamma_{\gamma\gamma} = \frac{G_F m_Z^2}{2\pi \sqrt{2} M_H} F_{\gamma\gamma}(M_H, \theta)$$
(5)

$$\Gamma_{gg} = \frac{\alpha_s^2 G_F M_H^3}{36\pi^3 \sqrt{2}} F_{gg}(M_H, \boldsymbol{\theta})$$
(6)

$$\Gamma_{Z\gamma} = \frac{G_F m_Z^4}{\pi \sqrt{2} M_H} \beta_{Z\gamma}^2 F_{Z\gamma}(M_H, \boldsymbol{\theta}) \Theta(M_H - m_Z)$$
(7)

Here, $N_c = 3(1)$ for quarks(leptons), $\delta_V = 2(1)$ for $W^{\pm}(Z)$, m_f is the fermion mass, m_V a W or Z mass and G_F is the Fermi constant. The velocities β are defined as $\beta_f = \sqrt{1 - 4m_f^2/M_H^2}$, $\beta_V = \sqrt{1 - 4m_V^2/M_H^2}$, and $\beta_{Z\gamma} = \sqrt{1 - m_Z^2/M_H^2}$, moreover $\Theta(x) = 1$

if x > 0, and zero otherwise. Higher order corrections and the loop functions of the partial widths to photons, gluons and Z+photon denoted as $F_{\gamma\gamma}$, $F_{\gamma\gamma}$, and $F_{Z\gamma}$, respectively, in the formulas above, can be found in Ref. [9] and references therein.

We point out that higher order corrections include, beyond the leading $1 \rightarrow 2$ Born amplitude, $1 \rightarrow 2$ loop amplitudes, and $1 \rightarrow 3$ amplitudes involving additional real emissions. This is the only way to consistently compute finite higher order corrections after renormalizing ultraviolet divergences.

The total entropy is now given by the sum of the multinomial distribution of N Higgs bosons decaying to each possible partition of n_1 particles of type 1, n_2 of type 2, and so on until the *m*-th mode

$$S_{N} = \sum_{\{n\}}^{N} -P(\{n_{k}\}_{k=1}^{m}) \ln \left[P(\{n_{k}\}_{k=1}^{m})\right]$$

= $\langle -\ln(P) \rangle$ (8)

where $\sum_{n=0}^{N} (\bullet) \equiv \sum_{n=0}^{N} \cdots \sum_{n_m=0}^{N} (\bullet) \times \delta \left(N - \sum_{i=1}^{m} n_i \right)$. The number of possible configurations involved in the sum

The number of possible configurations involved in the sum of Eq. (8) is huge for large N. Recently, an asymptotic formula up to order 1/N has been derived [10] and is given right below at Eq. (9)

$$S_{N} = \frac{1}{2} \ln \left((2\pi N e)^{m-1} \prod_{k=1}^{m} p_{k} \right) + \frac{1}{12N} \left(3m - 2 - \sum_{k=1}^{m} \frac{1}{p_{k}} \right) + O\left(\frac{1}{N^{2}}\right)$$
(9)

We checked the formula up to $N = 10^9$ using an importance sampling Monte Carlo technique. In practice, for $N \gtrsim 10^7$, the O(1/N) term is negligible for the SM Higgs branching ratios p_k .

An important remark about S_N for the multinomial distribution is due. Calculating the entropy of a system with elementary states grouped into macrostates, with consequent loss of information, is the essence of coarse-graining [11]. The physically motivated entropy S_N gathers each type of decay into subgroups counting their occurrence numbers and nothing more. Any additional information about their identities is lost. This way, S_N naturally comprises the concept of irreversibility, in obeisance to the second law of thermodynamics [12].

The most important feature of the asymptotic formula of Eq. (9) is the term involving the product of probabilities p_k in the thermodynamic limit $N \to \infty$. This is, up to a normalization factor, a joint PDF to observe a fraction p_1 of decays of type 1, and so on until a fraction p_m to observe decays of type m. With fixed probabilities, the normalized product is the like-lihood function of the parameter M_H . This induces the assignment of the normalized product $\prod_{k=1}^{m} p_k(M_H|\boldsymbol{\theta})$ to a theoretical Higgs mass PDF. Moreover, requiring that the Higgs mass parameter maximizes S_N in the thermodynamic limit is equivalent to a MLE of the Higgs boson mass. In this respect, the physically motivated multinomial distribution is fundamental, once the asymptotic limit of its the entropy (Eq. 9) equals the logarithm of the likelihood function $\prod_{k=1}^{m} p_k(M_H|\boldsymbol{\theta})$.

A maximum of S_N (a concave function in M_H), in the thermodynamic limit, is a solution of the equation

$$\lim_{N \to \infty} \frac{\partial S_N}{\partial M_H} = \frac{\partial S_\infty}{\partial M_H} = 0$$
(10)

where

$$S_{\infty}(M_H|\boldsymbol{\theta}) \equiv \ln\left(\prod_{k=1}^m p_k(M_H|\boldsymbol{\theta})\right)$$
(11)

The mass parameter that maximizes $S_{\infty}(M_H|\theta)$, a solution of Eq. (10) that we call \hat{M}_H , is distributed according to some PDF $P_H(\hat{M}_H)$ which is obtained after marginalizing over all θ taking into account their current experimental uncertainties. This should not be confused with the theoretical Higgs mass PDF that Eq. (9) suggests. We calculate P_H just to access the theoretical error on the inferred \hat{M}_H from uncertainties on the remaining SM parameters.

We adopted the SM parameters values, θ_{SM} , recommended by the Higgs Working Group [13] and calculated the SM branching ratios with HDECAY [14] taking into account all the leading EW and QCD corrections available. We do not take double off-shell top quark decays into account as its contribution is expected to be a negligible next-to-leading order correction to W^+W^- production in the mass region of interest [9], so we effectively have m = 13 decay modes. We checked our results against those quoted in the Higgs Working Group report within less than 1% for the whole mass range from 10 GeV to 1 TeV. The P_H PDF was estimated by randomly choosing 2000 points in the SM parameter space, calculating \hat{M}_H for each point, and fitting the resulting histogram to a gaussian function.

After marginalizing over $\boldsymbol{\theta}$,

$$P_H(\hat{M}_H) = \int_{\Omega_{SM}} P_H(\hat{M}_H | \boldsymbol{\theta}) d\boldsymbol{\theta}$$
(12)

where Ω_{SM} represents the SM ameters space, we obtained the results shown in Fig. (1). The solid black line (P_H) is the distribution of the masses that lead to a maximum of S_{∞} of Eq. (11) while the dashed blue line represents the combination of the most recent CMS and ATLAS measurement of the Higgs mass. The theoretical determination based on MEP inference is

$$\hat{M}_H = (125.04 \pm 0.25) \text{ GeV}$$
 (13)

to be compared with the latest Higgs mass measurements from CMS [15] and ATLAS [16]

$$M_H = (125.03 \pm 0.30) \text{ GeV} \text{ CMS}$$

$$M_H = (125.36 \pm 0.41) \text{ GeV} \text{ ATLAS}$$
(14)

A crude weighted-averaged combination of both results is $M_H = (125.14 \pm 0.24)$ GeV.

In Fig. (1) we also show the evolution of the measured Higgs mass since its discovery in 2012 until its most recent determination. We observe an steady decrease in the value of the mass

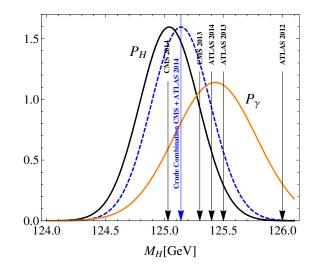


Figure 1: Theoretical and experimental Higgs mass distributions. The solid black line represents the mass distribution obtained from the maximum of the Higgs entropy marginalized over $\boldsymbol{\theta}$, $P_H(\hat{M}_H)$. The dashed line is a crude combination of the most recent ATLAS+CMS results on the Higgs mass. The vertical lines show the experimental evolution of M_H towards the theoretical determination. The solid orange line is the Higgs mass PDF obtained from the maximum of the photons decay entropy also marginalized over $\boldsymbol{\theta}$, $P_{\gamma}(\hat{M}_H)$.

as the measurements get more accurate converging to the theoretical MEP determination. As far as we know, this is the first time an underlying principle is used to determine accurately the Higgs boson mass, without assuming any beyond the Standard Model scenario or untested physical assumptions.

As discussed above, we can interpret the joint PDF given by the normalized product of branching ratios as a theoretical Higgs mass PDF. What kind of distribution should we expect? Under weak conditions, which we checked that all the branching ratios fulfill, a normalized likelihood function *L* of a parameter ξ asymptotically converges to the normal distribution $\mathcal{N}\left(\hat{\xi}, 1/\sqrt{-L''(\hat{\xi})}\right)$ in the mass rehion around the maximum $\hat{\xi}$ in the limit of a large number of PDFs in the product [17]. The mean and the standard deviation (s.d.) of the normalized product of the Higgs branching ratios is given by $\hat{M}_H = 125.04$ GeV and 6.13 GeV, respectively.

In fact, the reduced number of branching ratios in the product leads to a strong departure from the gaussian regime as the Higgs mass gets away from the point of maximum as we can see in Fig. (2). Furthermore, S_{∞} , the mass dependent term of the multinomial entropy in the thermodynamic limit of Eq. (11), shows the remarkable feature of a fast decreasing in its magnitude at the production thresholds of W and Z pairs as displayed in the shaded red area of Fig. (2). This can be understood in terms of an energy reorganization. In the mass region before the WW and ZZ thresholds, the energy condensed in the Higgs mass is spread away by relativistic light particles, by the way, b-quarks are the heavier decay products of the Higgs in the region $M_H < 2M_W$. If the Higgs mass was large enough to produce two W or Z on-shell, the branching ratios to WW and ZZ would rise steeply and dominate the decays. In that case, the energy stored in the Higgs mass would be just reorganized in

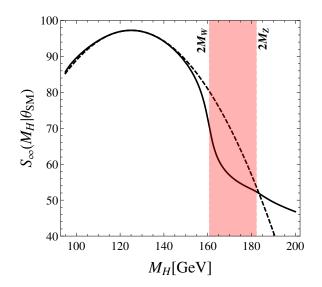


Figure 2: The mass dependent term of the multinomial entropy in the thermodynamic limit, Eq. (11), as a function of the Higgs mass. The red shaded area emphasizes the threshold region of W and Z pair production where S_{∞} drops fast. The dashed line shows a gaussian function with mean 125.04 and s.d. 6.13.

their masses making a rapid fall of the entropy.

The nearly gaussian shape of $\prod_{k=1}^{m} p_k(M_H)$ near the maximum was firstly observed in Ref. [7] with very similar mean and standard deviation (see dashed line in Fig. (2)). It was argued that the maximum of this distribution (in the sense of MLE), which is close to the experimental mass value, could be due some kind of entropy argument and that the Higgs mass is placed in a window of "maximum opportunity" for its experimental observation. In fact, an information theoretic interpretation can be offered: the log-likelihood is the sum of the information content of the Higgs decays, defined by $\sum_{k=1}^{m} - \ln(p_k)$, which is maximized precisely for the observed Higgs mass. An estimate of the Higgs mass based on the maximum of the photons branching ratio has also been presented in [8].

3. MEP inferences on a new physics scenario

Several beyond the Standard Model scenarios add particles the Higgs boson might decay into. Any channel representing a new Higgs decay might potentially move the Higgs mass that maximizes its entropy. In this respect, imposing that \hat{M}_H remains unaltered, or within certain confidence region around the measured Higgs mass, might narrow the parameters space of the model. Consider then a new channel whose partial width is $\Gamma_{\chi\chi}$, a function of M_H , m_{χ} the mass of the new particle, and λ its coupling to the Higgs boson.

The branching ratios after including the contribution of the new channel are given by

$$\tilde{p}_k = \frac{p_k}{1 + p_{\chi\chi}} \quad , \quad \tilde{p}_{\chi\chi} = \frac{p_{\chi\chi}}{1 + p_{\chi\chi}} \tag{15}$$

where $p_k = \Gamma_k / \Gamma_{SM}$ and $p_{\chi\chi} = \Gamma_{\chi\chi} / \Gamma_{SM}$.

Now, the mass dependent part of the entropy of the Higgs decays is calculated with these new branching ratios

$$\tilde{S}_{\infty}(M_{H}|\boldsymbol{\theta}_{SM}, m_{\chi}, \lambda) = \ln\left(\tilde{p}_{\chi\chi}\prod_{k=1}^{m}\tilde{p}_{k}\right)$$

$$= S_{\infty}(M_{H}|\boldsymbol{\theta}_{SM}) + \ln\left(\frac{p_{\chi\chi}}{(1+p_{\chi\chi})^{m+1}}\right)$$
(16)

where $S_{\infty}(M_H|\boldsymbol{\theta}_{SM})$ is given by Eq. (11).

Deriving both sides of this equation and requiring that $\frac{d\hat{S}}{dM_H} = 0$ give us the following differential equation

$$\frac{dS_{\infty}}{dM_H} + \left(\frac{1}{p_{\chi\chi}} - \frac{m+1}{1+p_{\chi\chi}}\right)\frac{dp_{\chi\chi}}{dM_H} = 0$$
(17)

Now we can seek for solutions of this equation in a mass region around the experimental Higgs mass for a given point in the plane m_{χ} versus λ .

Let us present now an specific example of application of MEP inference in a new physics scenario. A class of interesting models are those where the Higgs boson gains an extra invisible mode, in special, those ones where dark matter couples to the Higgs field as the Higgs-portal models [18]. In Ref. [19], several experimental constraints are used to determine a viable portion of the parameters space for a real scalar dark matter χ interacting with the SM Higgs boson doublet H according to $\mathcal{L}_{int} = \frac{\lambda}{2} \chi^2 H^{\dagger} H$. The dark matter mass m_{χ} is constrained to lie in a small region of 55–62 GeV, and a coupling λ in the range 10^{-2} - 10^{-3} in order to evade direct detection and relic abundance bounds plus the LHC bound on an invisible Higgs decay ($\tilde{p}_{\chi\chi} = BR_{inv} < 0.19$). In order to place constraints on the model, we mapped the allowed region found in Ref. [19] and searched for \hat{M}_H including the new dark matter decay channel $p_{14} = \tilde{p}_{\chi\chi} = BR(H \rightarrow \chi\chi).$

In Fig. (3) we show the region allowed by direct detection and relic density measurements inside the solid green quadrilateral [19], the shaded areas represent the Higgs branching ratio to scalar dark matter in this model, and region between the dashed red curves are those points respecting $\hat{M}_H \in [124.67, 125.61]$ GeV, the 95% CL region of our combined LHC results of the Higgs mass. The yellow dotted lines represent the solution to the Eq. (17) for the central Higgs mass of 125.14 GeV.

This result can be seen as prediction of MEP actually. If an invisible decay channel is found in the Run2 of LHC, for example, and an scalar dark matter is confirmed, the experimental result on the coupling to the Higgs and the dark matter mass can be compared to MEP inference. Moreover, as the Higgs mass measurement gets more accurate, the region between lines will shrink to a narrower area leading to a more sharply prediction. On the other, if MEP is correct, no scalar dark matter from a Higgs portal can exist inside the green quadrilateral but outside the dashed lines. We see, by the way, that nearly half the current allowed region would be already ruled out by MEP.

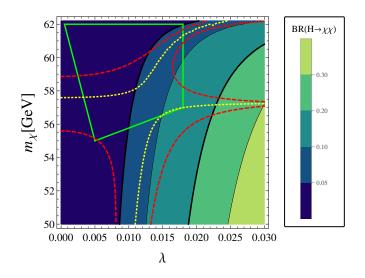


Figure 3: The allowed region by direct and indirect (relic density) as found in Ref. [19] is inside the green quadrilateral. Also shown are the isocontours of the Higgs branching ratio to dark matter. The points inside the region between the dashed red lines are those which maximize the Higgs decays entropy within the 95% CL experimental region. The yellow dotted lines represent the solution to the Eq. (17) for the central Higgs mass of 125.14 GeV.

4. Entropy production in Higgs decays to massless quanta

From the thermodynamic point of view, each decay of the Higgs boson increases the entropy of the bath consisting of SM particles as the energy concentrated in the Higgs boson mass is dissipated into an increased number of quanta. In this respect, photons and gluons can be considered the more efficient channels to increase entropy once they are massless particles [20, 21]. In Fig. (1) we show $P_{\gamma}(\hat{M}_H)$, obtained exactly as P_H , but maximizing the Gibbs-Shannon entropy of the photons channel decay S_{γ} . The maximum points of both PDFs are very close. In fact, the gluonic peak is also near, ~ 119 GeV, which lead us to hypothesize that the massless channels play an important role in the explanation of why S_H displays a maximum in first place. As a function of the Higgs mass, S_H is small wherever the Higgs decays to photons and gluons are negligible and strongly increases around the peaks of $p_{\gamma\gamma} = BR(H \rightarrow \gamma\gamma)$ and $p_{gg} = BR(H \rightarrow gg)$. The creation of massive quanta in a co-moving volume of space is less effective in increasing entropy as they organize part of the released energy in their own masses. This is, in part, why entropy is taken as the photon density when we consider the thermodynamic evolution of the Universe: radiation is the best way to spread energy across the space and increase entropy.

To confirm these intuitions, we calculated $\ln \left(\prod_{k=1}^{11} p_k\right)$ taking into account all channels but the massless ones (photons and gluons) multiplying the remaining branching ratios by $1/(1 - p_{\gamma\gamma} - p_{gg})$. The maximum point of the total entropy barely changes to $\hat{M}_H = 125.02$ GeV, a negligible shift compared to the value obtained with the full product.

Withdrawing just the gluonic decay channel, consistently changing the remaining ones, not only marginally changes the point of maximum, now at $\hat{M}_H = 125.00$ GeV, but it shortens the distance to the point of maximum of the entropy created in

photons decays which now is given by 124.85 GeV.

From the observations made above we conclude that: (1) an experimentally compatible inference on the Higgs mass can be made considering only tree-level Higgs couplings; (2) entropy creation from decays to massless gauge bosons, especially the photon, is maximized close to the same Higgs mass of the full collectively determined entropy; (3) if photons were the only massless fields the Higgs could decay into, the agreement of the maximal points would improve considerably.

All these findings suggest that the decay of a system of scalar particles participating an electroweak symmetry breaking mechanism, as in SM, respects MEP concerning the scalars mass in two independent ways: collectively including all particles the Higgs couples to generate masses and individually for the massless gauge bosons related to the unbroken symmetries. Nevertheless, the interplay between massive and massless modes is necessary to accurately determine the Higgs mass.

5. Discussions and perspectives

The reason why the massless modes peak around the measured Higgs mass might be due the interplay of all the other SM parameters and perhaps by the structure of its symmetry group and the form of the Higgs sector [8]. Different parameters, for example, lead to another Higgs mass according to the MEP constraint. Removing a channel of the product of branching ratios may perturb \hat{M}_H . In particular, the light fermion decays, whose observation is beyond the LHC capabilities, cannot be neglected and the inference $\hat{M}_H = 125.04$ GeV would change a lot if they were withdrawn.

From the point of view of the information theory, MEP inference applies to any new model affecting the Higgs boson decays apart from physical considerations. Its scope of applications is wide, for example, extended Higgs sectors, beyond the Standard Model scenarios predicting new SM Higgs decays and/or deviations of SM Higgs couplings, models for electroweak baryogenesis and Higgsogenesis, Higgs-inflaton proposals and new physics solutions to absolute stabilization of the vacuum. By the way, it is worthy mentioning that MEP should apply to any new Higgs boson from a new physics scenario. Requiring maximization of entropy might bring information about decay rates and its mass as we have delineated in this work.

Testing the validity of MEP in Higgs decays is also straightforward. Any new information that could be related to the Higgs sector can be checked to keep the maximum of S_H compatible with the measured Higgs mass. We expect that as the experimental errors on the SM parameters get smaller, the gaussian PDFs of Fig. (1) get narrower with aligned means.

We conclude this Letter stating that the Maximum Entropy Principle seems to be an innate inference tool for a system composed of a large number of Higgs bosons undergoing a collective decay into SM particles. According to this interpretation, such a system can be placed amongst the most fundamental ones where MEP applies.

Acknowledgments

This research was partially supported by the Conselho Nacional de Desenvolvimento Científico e Tecnológico (CNPq), by grants 303094/2013-3 (A.G.D.) and 11862/2012-8 (R.S.). The work of A.A. and A.G.D. was supported by Fundação de Amparo à Pesquisa do Estado de São Paulo (FAPESP), under the grant 2013/22079-8. We also want to thank Adriano Natale, Yan Levin and David D'Enteria for helpful discussions and suggestions.

References

References

- F. Englert and R. Brout, Phys. Rev. Lett. 13, 321 (1964); P. W. Higgs, Phys. Lett. 12 (1964) 132; P. W. Higgs, Phys. Rev. Lett. 13, 508 (1964); G. S. Guralnik, C. R. Hagen and T. W. B. Kibble, Phys. Rev. Lett. 13 (1964) 585; P. W. Higgs, Phys. Rev. 145 (1966) 1156; T. W. B. Kibble, Phys. Rev. 155 (1967) 1554.
- [2] S. Weinberg, Phys. Rev. Lett. 19, 1264 (1967).
- [3] G. Aad *et al.*, Phys. Lett. B716, 1 (2012); S. Chatrchyan *et al.*, Phys. Lett. B716, 30 (2012).
- [4] E. T. Jaynes, Phys. Rev. 106, 620 (1957).
- [5] P. F. Fougre (editor), *Maximum Entropy and Bayesian Methods*, Fundamental Theories of Physics Series, vol. 39, Kluwer Academic Publishers, 1989.
- [6] T. M. Cover and J. A. Thomas, *Elements of Information Theory*, Second Edition, Wiley-Interscience, 2006.
- [7] D. d'Enteria, arXiv:1208.1993 [hep-ph].
- [8] A. Alves, A. G. Dias, E. R. Barreto, arXiv:1312.5333 [hep-ph].
- [9] A. Djouadi, Phys. Rept. 459, 1 (2008) [hep-ph/0503173].
- [10] J. Cichon and Z. Golebiewski, 23rd International Meeting on Probabilistic, Combinatorial and Asymptotic Methods for the Analysis of Algorithms, http://luc.devroye.org/AofA2012-CfP.html.
- [11] A. Lesne, Mathematical Structures in Computer Science 24, 4 (2014).
- [12] H. E. Kandrup, Phys. Rev. D37, 3505 (1988).
- [13] The Higgs Working Group, arXiv:1310.8361 [hep-ex].
- [14] A. Djouadi, J. Kalinowski and M. Spira, Comput. Phys. Commun. 108, 56 (1998) [hep-ph/9704448].
- [15] The CMS Collaboration, CMS-PAS-HIG-14-009.
- [16] The ATLAS Collaboration, ATLAS-HIGGS-2013-12, arXiv:1406.3827 [hep-ex].
- [17] D. A. S. Fraser and P. McDunnough, The Canadian Journal of Statistics, 12, 183 (1984).
- [18] A. Djouadi et al, Phys. Lett. B709, 65 (2012).
- [19] J. M. Cline, P. Scott, K. Kainulainen, and C. Weniger, Phys. Rev. D88, 055025 (2013). See Figure 6, left panel.
- [20] S. Frautschi, Science **217**, 593 (1982).
- [21] J. D. Bekenstein, Phys. Rev. 23, 287 (1981).