

Available online at www.sciencedirect.com



Nuclear Physics A 00 (2021) 1-4

Nuclear Physics A

Transverse energy (E_T) distributions at mid-rapidity in p+p, d+Au and Au+Au collisions at $\sqrt{s_{_{NN}}} = 200$ GeV and implications for particle production models

M. J. Tannenbaum (for the PHENIX Collaboration)¹

Physics Department, Brookhaven National Laboratory, Upton, NY 11973-5000, USA

Abstract

Measurements of the mid-rapidity transverse energy distribution $dE_T/d\eta$ are presented for p+p, d+Au, and Au+Au collisions at $\sqrt{s_{NN}} = 62.4-200$ GeV. The E_T distributions are compared with the number of participants, N_{part} , the number of constituent-quark participants, N_{qp} , and the number of color-strings (Additive Quark Model — AQM) calculated from a Glauber model. For Au+Au, $\langle dE_T/d\eta \rangle / (0.5N_{part})$ increases with N_{part} , while $\langle dE_T/d\eta \rangle / N_{qp}$ is approximately constant vs. centrality for $\sqrt{s_{NN}} \ge 62.4$ GeV. This indicates that the two component ansatz, $dE_T^{AA}/d\eta = (dE_T^{pp}/d\eta) [(1 - x)N_{part}/2 + xN_{coll}]$, which has been used to represent E_T distributions, is simply a proxy for N_{qp} , and that the N_{coll} term does not represent a hard-scattering component in E_T distributions. The $dE_T/d\eta$ distributions of d+Au, and Au+Au are calculated from the measured $p+p E_T$ distribution using two models (AQM and N_{qp}) that both reproduce the Au+Au data. For the asymmetric d+Au system, the N_{qp} model reproduces the data while the AQM does not.

Keywords: Transverse energy, Constituent-quarks, RHIC

1. Introduction

Recent PHENIX measurements of mid-rapidity transverse energy distributions $dE_T/d\eta$ (more properly $dE_T/d\eta|_{\eta=0}$, measured in an electromagnetic calorimeter and corrected to total hadronic E_T within a reference acceptance of $\Delta \eta = 1.0, \Delta \phi = 2\pi$ [1]) are presented for p+p, d+Au and Au+Au collisions at $\sqrt{s_{NN}} = 200$ GeV and Au+Au collisions at $\sqrt{s_{NN}} = 62.4$ and 130 GeV. The transverse energy E_T is a multiparticle variable defined as the sum

$$\mathbf{E}_T = \sum_i E_i \, \sin \theta_i \qquad d\mathbf{E}_T(\eta)/d\eta = \sin \theta(\eta) \, dE(\eta)/d\eta, \tag{1}$$

where θ is the polar angle, $\eta = -\ln \tan \theta/2$ is the pseudorapidity, E_i is by convention taken as the kinetic energy for baryons, the kinetic energy + 2 m_N for antibaryons, and the total energy for all other particles, and the sum is taken over all particles emitted into a fixed solid angle for each event.

The transverse energy, E_T , was introduced by high energy physicists [2, 3] as an improved method to detect and study the jets from hard-scattering compared to high p_T single particle spectra by which hard-scattering was discovered in p+p collisions and used as a hard-probe in Au+Au collisions at RHIC. However, it didn't work as expected: E_T distributions are dominated by soft particles near $\langle p_T \rangle$ [4].

¹A list of members of the PHENIX Collaboration and acknowledgements can be found at the end of this issue.

The significance of systematic measurements of mid-rapidity $dE_T/d\eta$ and the closely related charged particle multiplicity distributions, $dN_{ch}/d\eta$, in A+B collisions is that they provide excellent characterization of the nuclear geometry (hence centrality) of the reaction on an event-by-event basis, and are also sensitive to the underlying reaction dynamics. For instance, measurements of $dN_{ch}/d\eta$ in Au+Au collisions at the Relativistic Heavy Ion Collider (RHIC), as a function of centrality expressed as the number of participating nucleons, N_{part} , do not depend linearly on N_{part} but have a nonlinear increase of $\langle dN_{ch}/d\eta \rangle$ with increasing N_{part} . The nonlinearity has been explained by a two component model [5, 6] proportional to a linear combination of N_{coll} and N_{part} , with the implication that the N_{coll} term represents a contribution from hard-scattering. Alternatively, it has been proposed that $dN_{ch}/d\eta$ is linearly proportional to the number of constituent-quark participants (NQP) model [7], without need to introduce a hard-scattering component. For symmetric systems such as Au+Au, the NQP model is identical to another model from the 1980s, the Additive Quark Model (AQM) [8], which is actually a model of particle production by color-strings in which only one colorstring can be attached to a constituent-quark participant. The models can be distinguished for asymmetric systems such as d+Au, since in the AQM the maximum number of color-strings is limited to the number of constituent-quarks in the lighter nucleus, or six for d+Au, while the NQP allows all the quark participants in both nuclei to emit particles. The two-component ansatz, the NQP model and the AQM will be tested with the present data.

2. Extreme independent models

The models mentioned above are examples of Extreme Independent Models in which the effect of the nuclear geometry of the interaction can be calculated independently of the dynamics of particle production which can be taken directly from experimental measurements. The nuclear geometry is represented by the relative probability, w_n per B+A interaction for a given number n of fundamental elements, in the present case, number of collisions (N_{coll}), number of nucleon participants (wounded nucleon model — WNM [10]), number of constituent-quark participants (N_{qp}), number of color-strings (AQM). The dynamics of particle production, the N_{ch} or E_T distribution of the fundamental element, is taken from the measured p+p data in the same detector: e.g. the measured N_{ch} distribution for a p+p collision represents: 1 collision; 2 participants (WNM); a predictable convolution of constituent-quark participants (NQP), or projectile-quark participants (AQM). Glauber calculations of the nuclear geometry (w_n) and the p+p measurement provide a prediction for the B+A measurement in the same detector as the result of particle production by multiple independent fundamental elements.

I became acquainted with these models in my first Quark Matter talk (QM1984), in which I presented measurements of E_T distributions from p+p and $\alpha+\alpha$ interactions at $\sqrt{s_{NN}} = 31$ GeV at the CERN-ISR (Fig. 1a [11, 12]). It was claimed at the meeting that the deviation from the WNM was due to jets [13], but in both proceedings [12, 13] it was demonstrated that "there is no ... sign of jets. This indicates that soft processes are still dominant, and that we are still legimately testing the WNM at these high values of E_T ." [13]. As shown in Fig. 1a, the WNM did not follow the data but the AQM did [9]. Jets do appear in E_T distributions as a break $\leq 10^{-5}$ down in cross section (Figs. 1b,c).

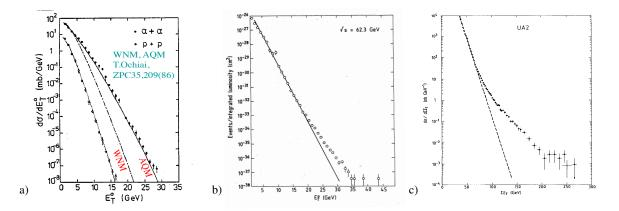


Figure 1. (a) E_T distributions in p+p, $\alpha+\alpha$ [11] at $\sqrt{s_{NN}} = 31$ GeV, with AQM and WNM calculations [9]. (b),(c) E_T distributions with breaks indicating jets: (b) p+p $\sqrt{s} = 62.3$ GeV [14]; (c) $d\sigma/dE_T$ (nb/GeV) vs. E_T for $\bar{p}+p$ $\sqrt{s} = 540$ GeV [15].

3. E_T and N_{ch} distributions cut on centrality

At RHIC, following the style of the CERN SpS rather than the BNL-AGS fixed target heavy ion program, E_T and N_{ch} distributions were not generally shown. The measurements were presented cut in centrality in the form $\langle dN_{ch}^{AA}/d\eta \rangle/(\langle N_{part} \rangle/2)$ vs. $\langle N_{part} \rangle$ (Fig. 2), which would be a constant equal to $\langle dN_{ch}^{pp}/d\eta \rangle$ if the WNM worked. The measurements clearly deviate from the WNM (Fig. 2a) [16]; so the PHENIX collaboration, inspired by the

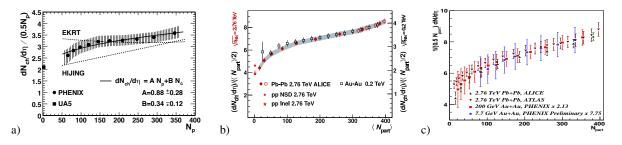


Figure 2. (a) PHENIX, Au+Au, $\sqrt{s_{NN}} = 130$ GeV [16]; (b) ALICE, Pb+Pb, $\sqrt{s_{NN}} = 2.76$ TeV [17]; (c) PHENIX preliminary Au+Au, $\sqrt{s_{NN}} = 7.7$ GeV compared to the data at larger $\sqrt{s_{NN}} = 130$.

preceding article in the journal [5], fit their data to the two-component ansatz:

$$dN_{\rm ch}{}^{AA}/d\eta = (dN_{\rm ch}{}^{pp}/d\eta) \left[(1-x) \langle N_{\rm part} \rangle / 2 + x \langle N_{\rm coll} \rangle \right]$$
(2)

where the N_{coll} term implied a hard-scattering component for E_T and N_{ch} , known to be absent in p-p collisions ² (recall Fig. 1). A decade later, the first measurement from Pb+Pb collisions with $\sqrt{s_{NN}} = 2.76$ TeV at the LHC Fig. 2b [17], showed exactly the same shape vs. N_{part} as the RHIC Au+Au data at $\sqrt{s_{NN}} = 200$ GeV, although $\langle N_{\text{coll}} \rangle$ is a factor of 1.6 larger and the hard-scattering cross section is more than a factor of 20 larger. This strongly argued against a hard-scattering component and for a nuclear geometrical effect, which was reinforced by a PHENIX preliminary measurement in Au+Au at $\sqrt{s_{NN}} = 7.7$ GeV (Fig. 2c) [18] which also showed the same shape for the evolution of $\langle dN_{\text{ch}}^{AA}/d\eta \rangle/(\langle N_{\text{part}} \rangle/2)$ with N_{part} as the $\sqrt{s_{NN}} = 200$ and 2760 GeV measurements. It had previously been proposed that the number of constituent-quark participants provided the nuclear geometry that could explain the RHIC Au+Au data without the need to introduce a hard-scattering component [7]. However an asymmetric system is necessary in order to distinguish the NQP model from the AQM so the two models were applied to the RHIC *d*+Au data.

4. The number of constituent-quark participant model (NQP)

The massive constituent-quarks [19], which form mesons and nucleons (e.g. a proton=*uud*), are relevant for static properties and soft physics with $p_T < 2$ GeV/c. They are complex objects or quasiparticles [21] made of the massless partons (valence quarks, gluons and sea quarks) of DIS [20] such that the valence quarks acquire masses $\approx 1/3$ the nucleon mass with radii ≈ 0.3 fm when bound in the nucleon. With smaller resolution one can see inside the bag to resolve the massless partons which can scatter at large angles according to QCD. At RHIC, hard-scattering is distinguishable from soft (exponential) particle production only for $p_T \ge 2$ GeV/c at mid-rapidity, where $Q^2 = 2p_T^2 = 8$ (GeV/c)² which corresponds to a distance scale (resolution) < 0.07 fm.

A standard Monte Carlo Glauber calculation is used to assemble the initial positions of all the nucleons. Then three quarks are distributed around the center of each nucleon according to the proton charge distribution $\rho(\vec{r}) \propto e^{-\sqrt{12} r/r_{\rm rms}}$, where $r_{\rm rms} = 0.81$ fm is the rms charge radius of the proton [22]. The q-q inelastic scattering cross section is adjusted to 9.36 mb at $\sqrt{s} = 200$ GeV to give the correct p+p inelastic cross section (42 mb) and then used in the B+A calculations. Fig. 3a shows the deconvolution of the $p+p E_T$ distribution to the sum of 2–6 constituent-quark participants from which the E_T distribution of a constituent-quark is determined and applied to d+Au (Fig. 3b) and

²It was noted in Ref. [16] that hard-scattering was not a unique interpretation. The shape of the centrality dependences of $dE_T^{AA}/d\eta$ parameterized as N_{part}^{α} were the same for Pb+Pb at $\sqrt{s_{NN}} = 17.6$ GeV at the CERN SpS and Au+Au at $\sqrt{s_{NN}} = 130$ GeV, with $\alpha = 1.1$ and $\alpha = 1.16 \pm 0.04$, respectively. The LHC data 10 years later [17] gave $\alpha = 1.19 \pm 0.02$ for Pb+Pb at $\sqrt{s_{NN}} = 2760$ GeV, again the same shape.

Au+Au (Fig. 3c) reactions in the same detector. The NQP calculations closely follow the measured d+Au and Au+Au E_T distributions in shape and magnitude over a range of more than 1000 in cross section. A complete calculation was also done for the AQM which fails to describe the d+Au data (Fig. 3b). The conclusion is that it is the number of constituent-quark participants that determine the N_{ch} and E_T distributions and that the AQM calculation which describes the α - α data at $\sqrt{s_{_{NN}}} = 31$ GeV (Fig. 1a) is equivalent to the NQP in the symmetric system.

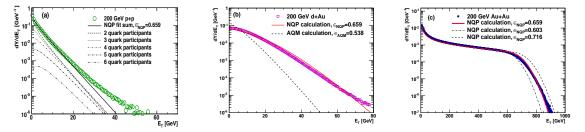


Figure 3. PHENIX NQP calculations [1] for (a) p+p, (b) d+Au (also AQM), (c) Au+Au E_T distributions at $\sqrt{s_{NN}} = 200$ GeV.

The NQP model was also applied to the centrality cut PHENIX data with the result that $dE_T/d\eta$ is strictly proportional to N_{qp} (Fig 4a) so that $dE_T/d\eta/(N_{qp}/2)$ vs. N_{qp} is a constant for $\sqrt{s_{_{NN}}} \gtrsim 27$ GeV (Fig 4b). As a final touch, the ratio of the two-component ansatz with x = 0.08 to the N_{qp} as a function of centrality was found to be constant to better than 1% at $\sqrt{s_{_{NN}}} \approx 200$ GeV (Fig 4c), which indicates that the ansatz works because the particular linear combination of N_{part} and N_{coll} turns out to be an empirical proxy for N_{qp} and not because the N_{coll} term implies hard-scattering.

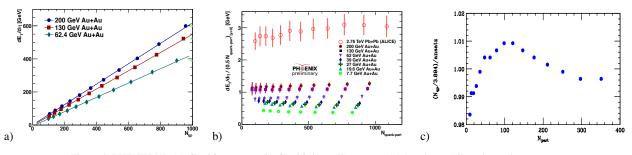


Figure 4. PHENIX [1]: (a) $dE_T/d\eta$ vs. N_{qp} ; (b) $dE_T/d\eta/(N_{qp}/2)$ vs. N_{qp} ; (c) $(N_{qp}/\text{ansatz})/\langle N_{qp}/\text{ansatz} \rangle$ vs. N_{part} .

References

- [1] PHENIX Collaboration, S.S.Adler et al., Phys. Rev. C 89 (2014) 044905 .
- [2] W. J. Willis, Report CRISP-72-15, BNL-16841, Upton, NY, 1972.
- [3] J.D.Bjorken, Phys. Rev. D 8 (1973) 4098.
- [4] E.g. see Jan Rak and Michael J. Tannenbaum, High p_T Physics in the Heavy Ion Era, Cambridge University Press, Cambridge, 2013.
- [5] X.-N. Wang and M. Gyulassy, Phys. Rev. Lett. 86 (2001) 3496.
- [6] D. Kharzeev and M. Nardi, Phys. Lett. B 507 (2001) 121 .
- [7] S. Eremin and S. Voloshin, Phys. Rev. C 67 (2003) 064905
- [8] A. Bialas, W. Czyz, and L. Lesniak, Phys. Rev. D 25 (1982) 2328 .
- [9] T. Ochiai, Z. Phys. C 35 (1987) 209.
- [10] A. Białas, M. Bleszyński, and W. Czyż, Nucl. Phys. B 111 (1976) 461.
- [11] BCMOR Collaboration, A.L.S. Angelis et al., Phys. Lett. B 141 (1984) 140 .
- [12] BCMOR Collaboration, Michael J. Tannenbaum et al., Lect. Notes Phys. 221 (1985) 174 .
- [13] AFS Collaboration, Bruce Callen et al., Lect. Notes Phys. 221 (1985) 133.
- [14] CMOR Collaboration, A.L.S. Angelis et al., Nucl. Phys. B 244 (1984) 1.
- [15] L. DiLella, Annu. Rev. Nucl. Part. Sci. 35 (1985) 107.
- [16] PHENIX Collaboration, K. Adcox et al., Phys. Rev. Lett. 86 (2001) 3500.
- [17] ALICE Collaboration, K. Aamodt et al., Phys. Rev. Lett. 106 (2011) 032301 .
- [18] PHENIX Collaboration J. T. Mitchell et al., PoS CPOD2013 (2013) 003.
- [19] M. Gell-Mann, Phys. Lett. 8 (1964) 214.
- [20] M. Breidenbach et al., Phys. Rev. Lett. 23 (1969) 935 .
- [21] E. V. Shuryak, Nucl. Phys. B 203 (1982) 116.
- [22] R. Hofstadter, F. Bumiller, and M. R. Yerian, Rev. Mod. Phys. 30 (1958) 482 .